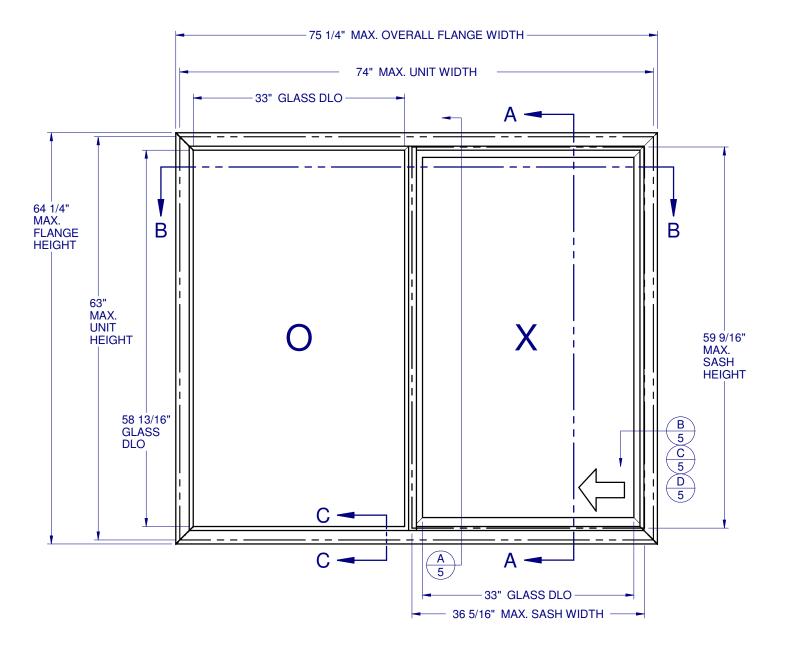
HORIZONTAL SLIDER - LARGE MISSILE IMPACT



GENERAL NOTES:


- 1. THE PRODUCT SHOWN HEREIN IS DESIGNED AND MANUFACTURED TO COMPLY WITH THE FLORIDA BUILDING CODE (FBC), CURRENT EDITION INCLUDING THE HIGH VELOCITY HURRICANE ZONE (HVHZ) AND IS RATED FOR WIND ZONE 4 MISSILE LEVEL D IMPACT USE AS DEFINED IN ASTM E 1996 PER THE FBC.
- 2. GLAZING OPTIONS: (SEE SHEET 2)
- 3. CONFIGURATIONS: "OX", "XO".
- 4. DESIGN PRESSURE RATING:
 -NEGATIVE DESIGN LOADS BASED ON, TESTED PRESSURE AND
 GLASS TABLES ASTM E-1300-04.
 -POSITIVE DESIGN LOADS BASED ON, TESTED PRESSURE, WATER
 - -POSITIVE DESIGN LOADS BASED ON, TESTED PRESSURE, WATER
 INFILTRATION TEST PRESSURE AND GLASS TABLES
 ASTM E-1300-04.
- 5. ANCHORAGE: THE 33 1/3% STRESS INCREASE HAS NOT BEEN USED IN THE DESIGN OF THIS PRODUCT. SEE SHEET 5 FOR ANCHOR DETAILS. WINDLOAD DURATION FACTOR Cd=1.6 WAS USED FOR WOOD ANCHOR CALCULATIONS.
- 6. PRODUCT APPROVED FOR IMPACT RESISTANCE. SHUTTERS ARE NOT REQUIRED. THE IMPACT ROTARY LOCKS ARE INTENDED TO BE LEFT UNLATCHED DURING NORMAL OPERATION OF THIS PRODUCT, BUT MUST BE ENGAGED PRIOR TO EXPOSURE TO HURRICANE WINDS AND FLYING DEBRIS.
- 7. ALL FRAMES AND VENTS FULLY WELDED. SMALL JOINT SEAM SEALANT USED AT FIXED MEETING RAIL AND HEAD/SILL.
- 8. SERIES / MODEL DESIGNATION HS-8200.
- 9. THE DESIGNATION X AND O STAND FOR THE FOLLOWING: X = OPERABLE SASH, O = FIXED SASH
- 10. SECTION CALLOUTS APPLY TO ALL ELEVATIONS IN A SIMILAR LOCATION.
- 11. EXTERNAL WEEP SLOT = 1/4" x 1" LOCATED 4" FROM BOTH ENDS.



1900 SW 44TH AVE. OCALA, FLORIDA 34474 WWW.CWS.CC

8200 PVC HORZ. SLIDER IMPACT

			EMK 04/07/15	ADE 02/24/14	DATE:	
			EMK	ADE	BY:	
			UPDATED PER 2014 FBC	A CHANGED EDGE DIST.	NO.: DESCRIPTION:	REVISIONS
			В	⋖	S 0 0 0	



LUCAS A. TURNER, P.E. FL PE # 58201 1239 JABARA AVE. NORTH PORT, FL 34288 PH. 941-380-1574

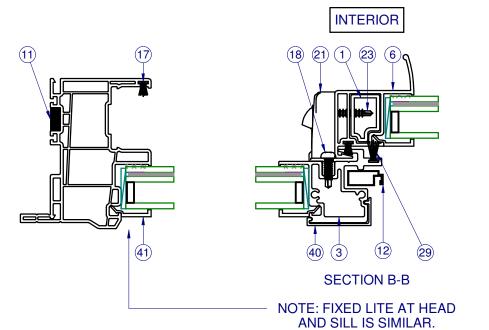
SHEET DESCRIPTION:

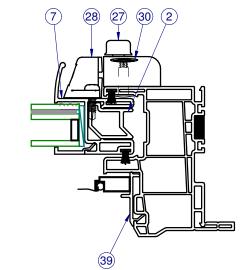
GENERAL NOTES AND ELEVATIONS

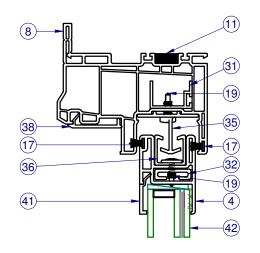
DRAWN BY:	DATE:
ADE	10/10/13
DWG #:	REV.:
CWS-871	В
SCALE:	SHEET
1:15	1 OF 5

TABLE OF CONTENTS

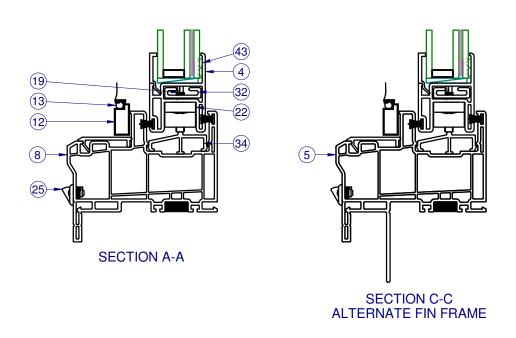
MAX. UNIT SIZE	DESIGN PRESSURE RATING	IMPACT RATING
74" x 63"	+/- 60 PSF	LARGE MISSILE IMPACT

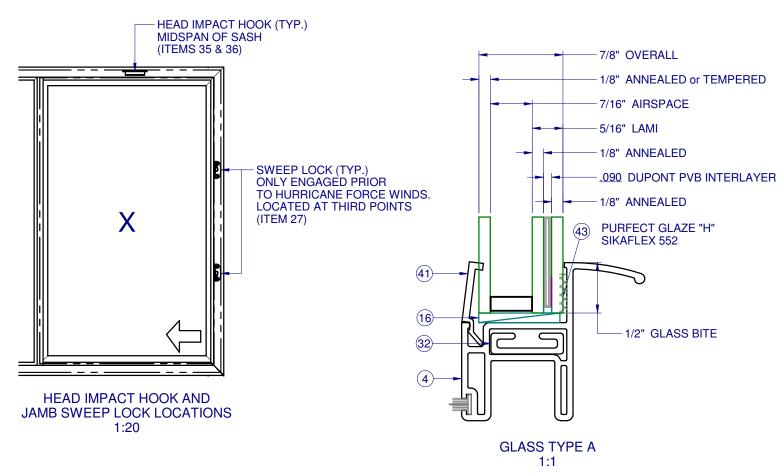















8200 PVC HORZ. SLIDER IMPACT

			EMK 04/07/15	ADE 02/24/14	DATE:		
			EMK	ADE	BY:		
			UPDATED PER 2014 FBC	CHANGED EDGE DIST.	NO.: DESCRIPTION:	REVISIONS	
			В	⋖	N 0		



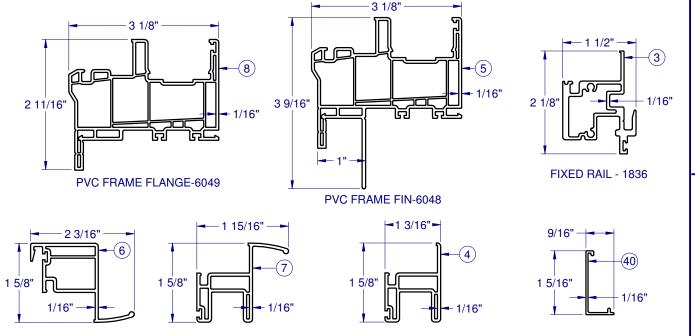
LUCAS A. TURNER, P.E. FL PE # 58201 1239 JABARA AVE. NORTH PORT, FL 34288 PH. 941-380-1574

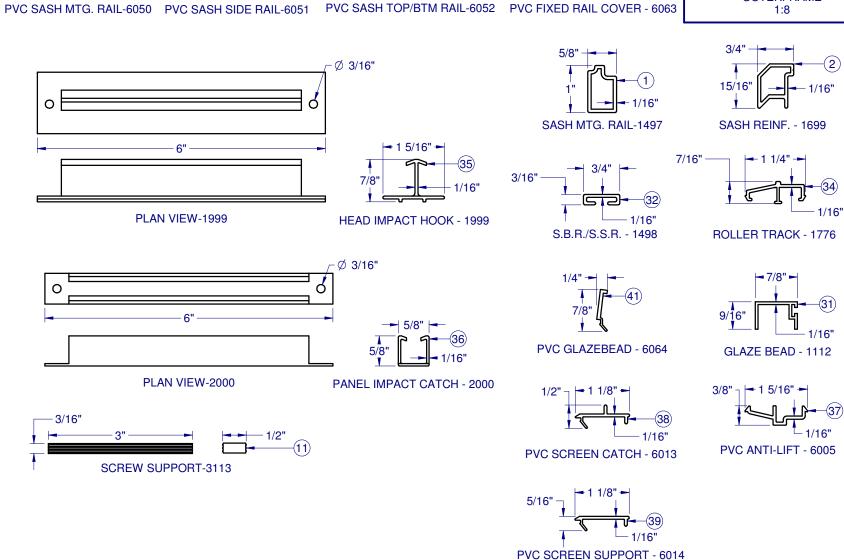
SHEET DESCRIPTION:

SECTION VIEWS AND GLAZING DETAIL

DRAWN BY:	DATE:
ADE	10/10/13
DWG #:	REV.:
CWS-871	В
SCALE:	SHEET
1:2	2 OF 5









8200 PVC HORZ. SLIDER IMPACT

CORNER WELD


(ALL SIDES)

FIXED MEETING RAIL

SCREWED TOGETHER WITH

OUTERFRAME

			EMK 04/07/15	ADE 02/24/14	DATE:	
			EMK	ADE	BY:	
			B UPDATED PER 2014 FBC	A CHANGED EDGE DIST.	NO.: DESCRIPTION:	REVISIONS
		 1111		988		

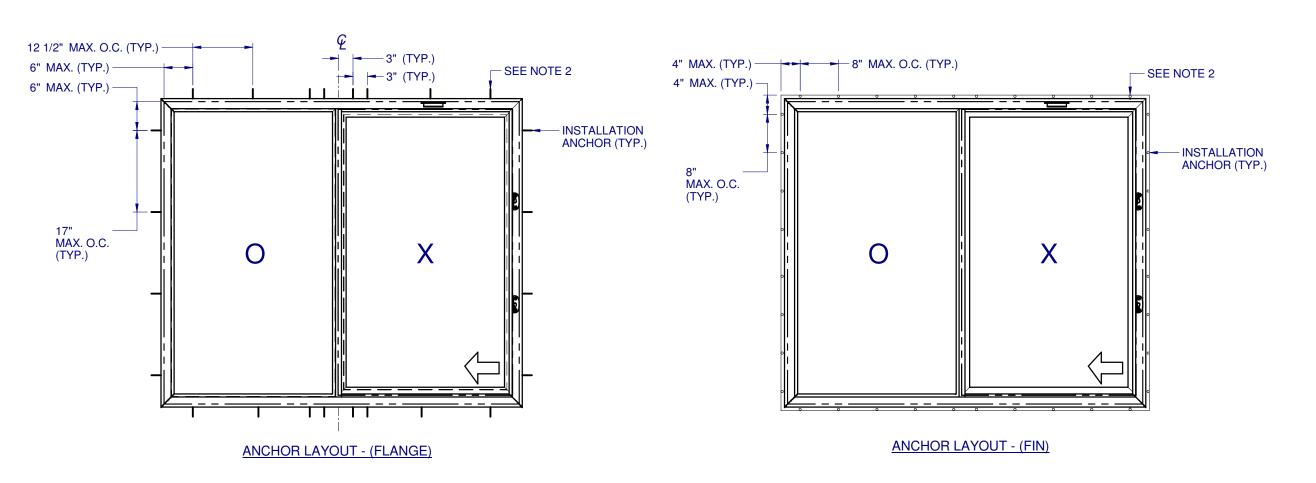


LUCAS A. TURNER, P.E. FL PE # 58201 1239 JABARA AVE. NORTH PORT, FL 34288 PH. 941-380-1574

SHEET DESCRIPTION:

BOM AND EXTRUSIONS

DRAWN BY:	DATE:
ADE	10/10/13
DWG #:	REV.:
CWS-871	В
SCALE:	SHEET
1:2	3 OF 5



NOTES:


- 1. INSTALL ONE ANCHOR AT EACH INSTALLATION LOCATION. SILL ANCHOR SPACING SAME AS HEAD.
- 2. SHIM AS REQ AT EACH INSTALLATION ANCHOR USING LOAD BEARING SHIMS. MAX. ALLOWABLE SHIM STACK TO BE 1/4". USE SHIMS WHERE SPACE GREATER THAN 1/16" IS PRESENT. LOAD BEARING SHIMS SHALL BE CONSTRUCTED OF HIGH DENSITY PLASTIC OR BETTER. WOOD SHIMS ARE NOT ALLOWED.
- 3. ANCHOR TYPE, SIZE, SPACING AND EMBEDMENT SHALL BE AS SPECIFIED IN THESE DRAWINGS, SEE TABLE 1, SHEET 5.
- 4. ALL INSTALLATION ANCHORS MUST BE MADE OF OR PROTECTED WITH A CORROSION RESISTANT MATERIAL OR COATING. DISSIMILAR METALS OR MATERIALS IN CONTACT WITH PRESSURE TREATED WOOD MUST BE PROTECTED TO PREVENT REACTION.
- 5. INSTALLATION ANCHORS SHALL BE IN ACCORDANCE WITH ANCHOR MANUFACTURER'S INSTALLATION INSTRUCTIONS, AND ANCHORS SHALL NOT BE USED IN SUBSTRATES WITH STRENGTHS LESS THAN THE MINIMUM SPECIFIED IN TABLE 1, SHEET 5.
- 6. ANCHOR EMBEDMENT TO SUBSTRATE SHALL BE BEYOND WALL DRESSING OR STUCCO. FOR CONCRETE/CMU OPENINGS, EMBEDMENT SHALL BE BEYOND WOOD BUCKS, IF USED, INTO SUBSTRATE.
 INSTALLATIONS TO SOLID CONCRETE OR GROUT-FILLED CMU MAY INCLUDE BUT DO NOT REQURE 1X WOOD BUCKS BETWEEN THE PRODUCT AND SUBSTRATE.
 INSTALLATIONS TO HOLLOW CMU REQUIRE THE USE OF 1X BUCKS BETWEEN THE PRODUCT AND SUBSTRATE.
- 7. A MINIMUM CENTER-TO-CENTER SPACING SHALL BE MAINTAINED BETWEEN ALL FASTENERS: 3" FOR MASONRY, 1" FOR WOOD AND METAL.
- 8. WOOD OR MASONRY OPENINGS, BUCKS AND BUCK FASTENERS SHALL BE PROPERLY DESIGNED BY THE ARCHITECT OR ENGINEER OF RECORD AND INSTALLED TO TRANSFER WIND LOADS TO THE STRUCTURE. SUBSTRATES SHALL MEET THE MINIMUM STRENGTH REQUIREMENTS AS SHOWN IN TABLE1, SHEET 5. CONCRETE AND MASONRY SUBSTRATES MAY NOT BE CRACKED.
- 9. SEALING AND FLASHING STRATEGIES FOR OVERALL WATER RESISTANCE OF INSTALLATION SHALL BE DONE BY OTHERS FOLLOWING THE CURRENT VERSION OF THE REFERENCE DOCUMENTS: FMA/AAMA 100(FIN WINDOWS), FMA/AAMA 200(FLANGE WINDOWS), FMA/WDMA 250(BOX WINDOWS), FMA/AAMA/WDMA 300(EXTERIOR DOORS)



WWW.CWS.CC

8200 PVC HORZ. SLIDER IMPACT

			EMK 04/07/15	ADE 02/24/14	DATE:	
			EMK	ADE	BY:	
			UPDATED PER 2014 FBC	CHANGED EDGE DIST.	NO.: DESCRIPTION:	REVISIONS
			В	⋖	9	

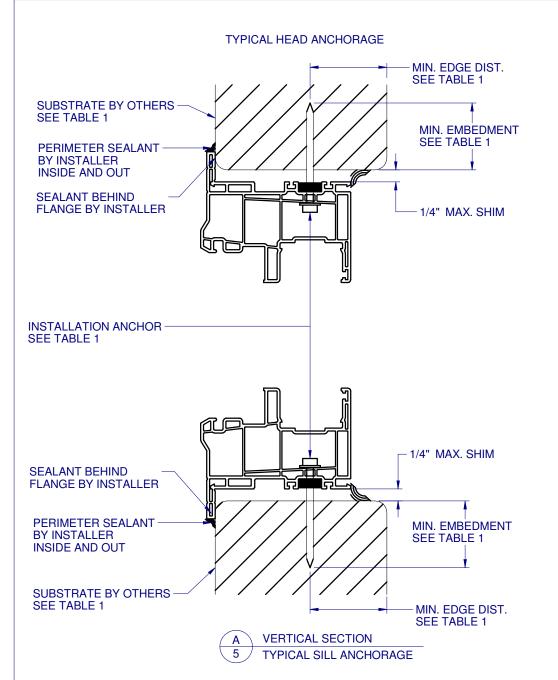


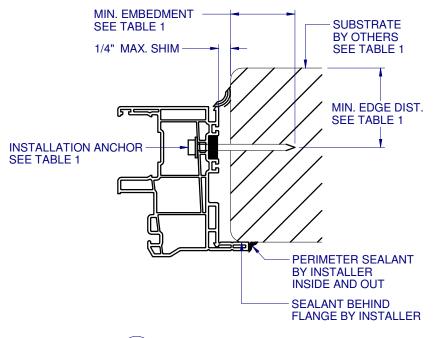
LUCAS A. TURNER, P.E. FL PE # 58201 1239 JABARA AVE. NORTH PORT, FL 34288 PH. 941-380-1574

SHEET DESCRIPTION:

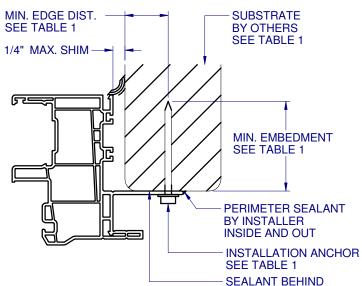
ANCHOR SCHEDULE AND NOTES

DRAWN BY:	DATE:
ADE	10/10/13
DWG #:	REV.:
CWS-871	В
SCALE:	SHEET
1:20	4 OF 5





B HORIZONTAL SECTION
5 TYPICAL JAMB ANCHORAGE

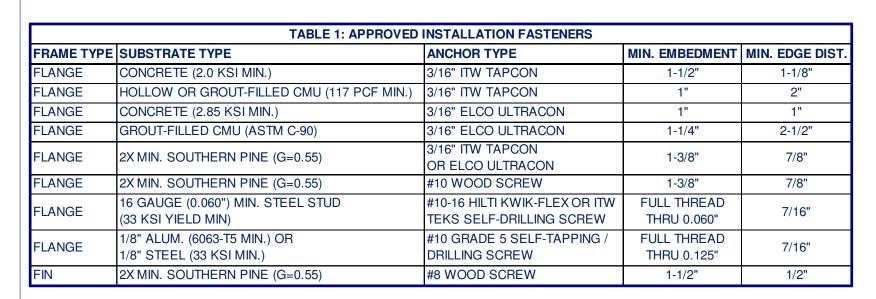


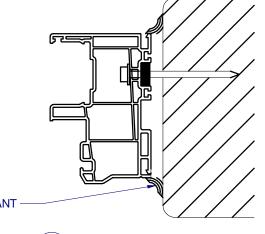
C HORIZONTAL SECTION

5 TYPICAL FIN ANCHORAGE

HEAD AND SILL SIMILAR FOR FIN INSTALLATION

FIN BY INSTALLER





PERIMETER SEALANT BY INSTALLER INSIDE AND OUT

D HORIZONTAL SECTION

BOX FRAME INSTALLATION
HEAD AND SILL SIMILAR FOR BOX INSTALLATION

FLANGE REMOVAL NOTE: PARTIALLY OR FULLY REMOVING THE FLANGE, UP TO AND INCLUDING A BOX-FRAME APPLICATION IS ACCEPTABLE PROVIDED:


- MIN. 1/4" FILLET OF CONSTRUCTION-GRADE ADHESIVE CAULK IS APPLIED INSIDE AND OUT, FULL PERIMETER, BY INSTALLER.
- PRODUCT ANCHORAGE IS IN ACCORDANCE WITH REQUIREMENTS AS SHOWN FOR FLANGE WINDOWS.



1900 SW 44TH AVE. OCALA, FLORIDA 34474 WWW.CWS.CC

8200 PVC HORZ. SLIDER IMPACT

			EMK 04/07/15	ADE 02/24/14	DATE:	
			EMK	ADE	BY:	
			UPDATED PER 2014 FBC	CHANGED EDGE DIST.	NO.: DESCRIPTION:	REVISIONS
			ш	⋖	N 0	
	114	 				



LUCAS A. TURNER, P.E. FL PE # 58201 1239 JABARA AVE. NORTH PORT, FL 34288 PH. 941-380-1574

SHEET DESCRIPTION:

INSTALLATION DETAILS

D:	DRAWN BY:	DATE:				
υ.	ADE	10/10/13				
	DWG #:	REV.:				
	CWS-871	В				
	SCALE:	SHEET				
	1:2	5 OF 5				