# NORTHWESTERN MEN'S BASKETBALL

GAME 32: VS. MINNESOTA • MARCH 12 • 2:30 P.M. CT • INDIANAPOLIS, IND. • GAINBRIDGE FIELDHOUSE (17,274)

#### THE MATCH-UP



MINNESOTA GOLDEN GOPHERS 15-16, 7-13 (BIG TEN)

**NORTHWESTERN WILDCATS** 16-15, 7-13 (BIG TEN)



» TV PEACOCK: Paul Burmeister, Robbie Hummel, Nicole Auerbach » RADIO WGN 720: Dave Eanet, Billy McKinney

OPENING TIP: No. 13-seed Northwestern will meet No. 12-seed Minnesota for the second time in 15 days as it opens the 2025 Big Ten Tournament in Indianapolis on Wednesday afternoon. The Wildcats and Golden Gophers are meeting for the ninth time in the Big Ten Tournament and the third time in the last six tournaments, all in the 12-seed vs. 13-seed game. Junior forward Nick Martinelli leads the Big Ten Conference in scoring and places 13th nationally, averaging 20.2 points per game this season (More on Page 3). The Glenview, Ill. product, who played high school basketball 10 miles away from Welsh-Ryan Arena at Glenbrook South HS, is attempting to become just the fourth Wildcat to lead the league in scoring, joining John Shurna (2011-12, 20.0), Joe Ruklick (1958-59, 23.0), and Ray Ragelis (1950-51, 19.1). He is the first Wildcat to average at least 20 points per game while shooting at least 46% from the field since Evan Eschmeyer in 1997-98 (21.7 ppg, 61.0%). The Wildcats will be forced to play the remainder of the season without two of their top three scorers in quards Brooks Barnhizer (foot) and Jalen Leach (ACL), the two combined to average 31.4 points, 10.9 rebounds, 6.5 assists and 3.3 steals per game. Since 2024, the Wildcats have played 31 of their 53 games (54%) without their full compliment of projected starters due to injury. This season, the Wildcats have played 13 games decided by five or fewer points (5-8), which is the most in school history, trailing 12 games in 1962-63 (4-8), 1961-62 (5-7) and 1958-59 (9-3).

NOTABLE NUMBERS: As a team, the Wildcats are averaging 9.8 turnovers lost per game, which is the fewest in the Big Ten, and ranks 21st fewest nationally. Northwestern ranks second in the Big Ten and 20th nationally with a turnover margin of +3.6. Over the last three seasons combined, Northwestern is tied for second in the country averaging 9.4 turnovers lost per game (Virginia 8.9, Houston 9.4). The Wildcats are forcing an average of 13.5 turnovers per game, which ranks fourth in the conference.

- The 'Cats rank fifth in the Big Ten in steals, averaging 7.1 per game. NU has averaged over 7+ steals per game in each of the last three seasons (first time since 2006-09).
- Northwestern is averaging 11.9 offensive rebounds per game, which ranks fourth in the Big Ten. It is the program's highest average in a season since 1996-97 (11.9).
- Head coach Chris Collins has won 193 games in his career at Northwestern, which ranks second by a head coach in program history (Table Page 4). Over the last four seasons from 2021-25, Northwestern has won 38 Big Ten games, equaling the stretch from 1930-34 (38) as the most over a four-season period in school history.
- Nick Martinelli has scored in double figures in 24 straight games, which is the longest streak by a Wildcat since 2000. Martinelli has scored 15+ points in 16 straight games, the longest active streak by a major conference player in the country, and the longest by a Wildcat since at least 1996. Martinelli has scored 626 points this season, which is 3rd-most in a single-season in school history and his 232 field goals are the most in school history. The junior has scored 978 points in his career and is looking to become the 43rd player in school history to reach 1,000 career points. Jalen Leach, Ty Berry and Brooks Barnhizer also reached 1,000 career points earlier this season.
- Matthew Nicholson ranks 8th in the Big Ten, swatting 1.3 shots per game this year. He is the first player in school history to record three seasons of 40 or more blocks.
- Northwestern is 10-0 this season when holding its opponent to 65 or fewer points.

| OVERALL<br>HOME: 12 |                         | STREAK: L2<br>NEUTRAL: 2-1              |
|---------------------|-------------------------|---|
| DATE                | OPPONENT 1              | TIME/RESULT                             |
| OCT. 30             | LEWIS (EX.) (B1G+)      | W, 89-62                                |
| NOV. 4              | LEHIGH (PEACOCK)        | W, 90-46                                |
| NOV. 9              | at Dayton (ESPN+)       | L, 71-66                                |
| NOV. 12             | UIC (BTN)               | W, 83-74                                |
| NOV. 15             | EASTERN ILLINOIS (PEAC  |   |
| NOV. 19             | MONTANA STATE (B)       | * * * * * * * * * * * * * * * * * * *   |
| NOV. 22             | PEPPERDINE (B1G+)       | W, 68-50                                |
| NOV. 28             | vs. Butler^ (CBSSN)     | L, 71-69                                |
| NOV. 29             | vs. UNLV^ (CBSSN)       | W, 66-61                                |
| DEC. 3              | at Iowa* (Peacock)      | L, 80-79                                |
| DEC. 6              | #19 ILLINOIS* (BTN)     |   |
| DEC. 15             | vs. Georgia Tech\$ (BTN |   |
| <b>DEC. 21</b>      | DEPAUL (BTN)            | W, 84-64                                |
| <b>DEC. 29</b>      | NORTHEASTERN (PEAC      |   |
| JAN. 2              | at Penn State* (Peacoc  | •                                       |
| JAN. 5              | at #20 Purdue* (BTN)    | L, 79-61                                |
| JAN. 12             | #16 MICHIGAN STATE      | * · · · · · · · · · · · · · · · · · · · |
| JAN. 16             | MARYLAND* (BTN)         | W, 76-74 (OT)                           |
| JAN. 19             | at #20 Michigan* (BTN)  |   |
| JAN. 22             | INDIANA* (BTN)          | W, 79-70                                |
| JAN. 26             | at #17 Illinois* (BTN)  | L, 83-74                                |
| JAN. 29             | RUTGERS* (BTN)          | L, 79-72                                |
| FEB. 1              | #17 WISCONSIN* (F       | *                                       |
| FEB. 4              | USC* (BTN)              | W, 77-75                                |
| FEB. 8              | at Washington* (BTN)    | L, 76-71                                |
| FEB. 11             | at Oregon* (BTN)        | L, 81-75                                |
| FEB. 16             | NEBRASKA* (BTN)         | L, 68-64                                |
| FEB. 20             | at Ohio State* (FS1)    | W, 70-49                                |
| FEB. 25             | at Minnesota* (Peacock  |   |
| FEB. 28             | IOWA* (FS1)             | W, 68-57                                |
| MAR. 3              | UCLA* (FS1)             | L, 73-69                                |

» 2024-25 SCHEDULE/RESULTS

All times Central Home games in BOLD

MAR.8

MAR. 12

^ Arizona Tip-Off (Tempe, Ariz.)

\$ MKE Tip-Off (Milwaukee, Wis.)

! Big Ten Tournament (Indianapolis, Ind.)

\* Conference game

Opponent rankings from AP Poll

#### **SOME HOUSEKEEPING ITEMS:**

· PLEASE REFER TO US AS "NU," NOT "NW"

· OUR CORRECT LOGO IS THE BLOCK N. OUR FORMER LOGO, AFFECTIONATELY CALLED THE "N-CAT," IS RETIRED. IF YOU NEED THE CORRECT FILE.

at #13 Maryland\* (Peacock)

vs. Minnesota! (Peacock)

L, 74-61

2: 30 p.m.

PLEASE EMAIL JACOB.PAVILACK@NORTHWESTERN.EDU · NORTHWESTERN UNIVERSITY REFERS TO ITS NEWCOM-ERS AS FIRST-YEARS, WHICH IS ABBREVIATED BY "FY."

### » 2024-25 NORTHWESTERN WILDCATS

### **NUMERICAL ROSTER**

| NO. | NAME              | POS. | HT.  | WT. | CL.   | HOMETOWN/PREVIOUS SCHOOL                           |
|-----|-------------------|------|------|-----|-------|--|
| 1   | Jalen Leach       | G    | 6-4  | 200 | Gr.   | Nyack, N.Y. / Fairfield                            |
| 2   | Nick Martinelli   | F    | 6-7  | 220 | Jr.   | Glenview, Ill. / Glenbrook South HS                |
| 3   | Ty Berry          | G    | 6-3  | 190 | Gr.   | Newton, Kan. / Sunrise Christian                   |
| 4   | Blake Barkley     | F    | 6-7  | 220 | R-Fy. | Morgantown, W.Va. / Putnam Science Academy (Conn.) |
| 5   | Keenan Fitzmorris | С    | 7-0  | 260 | 6th   | Overland Park, Kan. / Stony Brook                  |
| 11  | Jordan Clayton    | G    | 6-2  | 190 | So.   | Medford, Mass. / Bradford Christian Academy        |
| 13  | Brooks Barnhizer  | G    | 6-6  | 230 | Sr.   | Lafayette, Ind. / Jefferson HS                     |
| 20  | Justin Mullins    | G    | 6-6  | 200 | Jr.   | Oak Park, Ill. / Denver                            |
| 24  | K.J. Windham      | G    | 6-3  | 190 | Fy.   | Indianapolis, Ind. / Ben Davis HS                  |
| 33  | Luke Hunger       | F    | 6-10 | 260 | R-So. | Montreal, Quebec / Northfield Mount Hermon (Mass.) |
| 34  | Matthew Nicholson | С    | 7-0  | 280 | Gr.   | Clarkston, Mich. / Clarkston                       |
| 43  | Blake Smith       | G    | 6-6  | 190 | Jr.   | Blue Bell, Pa. / Germantown Academy                |
| 44  | Angelo Ciaravino  | G    | 6-6  | 195 | Fy.   | Chicago, Ill. / Mount Carmel HS                    |
| 54  | Gus Hurlburt      | F    | 6-9  | 225 | R-So. | Enderlin, N.D. / Enderlin HS                       |

#### **COACHES & STAFF**

| NAME            | POSITION • YEAR AT NU        | ALMA MATER • YEAR        |
|-----------------|------------------------------|--------------------------|
| Chris Collins   | Head Coach • 12th            | Duke • 1996              |
| Chris Lowery    | Assistant Coach • 3rd        | Southern Illinois • 1995 |
| Bryant McIntosh | Assistant Coach · 6th        | Northwestern • 2018      |
| Shane Southwell | Assistant Coach • 1st        | Kansas State • 2014      |
| Brian James     | Spec. Asst. to the HC · 12th | Illinois State • 1977    |
| Chris Lauten    | Director of Ops. • 12th      | Duke • 2008              |
| John Martinez   | Asst. Director of Ops · 3rd  | St. John's • 2021        |

### **PRONOUNCIATIONS**


| PRUNUUNCIALIUNS     |                 |  |  |  |
|---------------------|-----------------|--|--|--|
| NAME                | HOW YA SAY IT   |  |  |  |
| 13 Brooks Barnhizer | Barn-HIZE-er    |  |  |  |
| 44 Angelo Ciaravino | Share-uh-VEE-no |  |  |  |
|                     |                 |  |  |  |

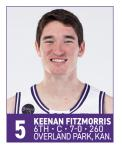
### **RADIO/TV ROSTER**









































### » QUICK FACTS

| LOCATION Evanston, Ill.                                   |
|---|
| <b>FOUNDED</b>  |
| <b>ENROLLMENT</b> 8,194                                   |
| PRESIDENT Michael Schill                                  |
| COMBE FAMILY V.P. FOR ATHLETICS & RECREATION Mark Jackson |
| SENIOR WOMAN ADMINISTRATOR Janna Blais                    |
| FACULTY ATHLETICS REPRESENTATIVE Wes Burghardt            |
| <b>HOME FACILITY</b> Welsh-Ryan Arena (7,039)             |
| NICKNAMEWildcats  |
| <b>COLOR</b> Purple (#59118e)                             |
| CONFERENCE Big Ten  |

| 2002 AL OVERALL BEACER                   | 20.10               |
|--|---------------------|
| 2023-24 OVERALL RECORD                   |                     |
| CONFERENCE RECORD (FINISH)               | 12-8 (t-3rd)        |
| STARTERS RETURNING/LOST                  |                     |
| LETTERWINNERS RETURNING/LOST             | 9/3                 |
| FIRST YEAR OF BASKETBALL                 | 1904-05             |
| OVERALL WON-LOST                         | 1,183-1,608-1       |
| NCAA APPEARANCES/LAST                    |                     |
| NIT APPEARANCES/LAST                     | 7/2012              |
| LAST POSTSEASON OPPONENT . UConn, NCAA S | Second Round (2024) |
| RESULT                                   | L, 75-58            |
|  |                     |

| ASSOC. DIRECTOR OF C | OMMUNICATIONS Jacob Pavilack      |
|----------------------|-----------------------------------|
| EMAIL ADDRESS        | . jacob.pavilack@northwestern.edu |
| PHONE                |                                   |
| OFFICIAL HASHTAG     | #GoCats                           |

- Ty Berry ranks fifth in 3-pointers made in a career at Northwestern (246) (Table on Page 5). He has played in 141 career games at Northwestern, which ranks third-most in a career.
- The Wildcats scored 70+ points in 13 conference games this season, their most since 1989-90 (13).

#### **LAST TIME OUT:**

- Northwestern held an early 19-12 lead, but could not hold on, falling at No. 13 Maryland in the regular season finale 74-61 on Saturday evening (March 8) in the regular season finale.
- Nick Martinelli scored a game-high 28 points and went a perfect 11-for-11 from the free throw stripe. He became the first Wildcat to shoot 11-for-11 or better from the free throw line since Michael "Juice" Thompson went 11-for-11 on Feb. 19, 2011, at Indiana. His 28 points were the most by a Northwestern player against a ranked team on the road since Jan. 31, 2016, when Tre Demps scored 30 at lowa.
- The Wildcats forced the Terrapins into a season-high 18 turnovers. It was the first time Northwestern lost when turning an opponent over 18+ times since Jan 1, 2023, at Michigan (18).
- Graduate student Ty Berry, making his 100th career start, scored 10 points, knocking down 2-of-4 threes, and dished out two assists. Berry has scored 10+ points in 12 of his last 15 games and has made 2+ threes in 14 of his last 15 games.

WINNING B1G: Northwestern won back-to-back road games with double-digit margins of victory at Ohio State (70-49, Feb. 20) and Minnesota (75-63, Feb. 25). It is the first time the Wildcats have won back-to-back road games by double digits since 2013, when they defeated Penn State (70-54, Jan. 10) and No. 23 Illinois (68-54, Jan. 17). Additionally, after a 68-57 home win over Iowa on Feb. 28, it is the first time Northwestern has won three straight Big Ten games by double-digits (home or road) since the 2015-16 season when it defeated Rutgers (98-59, Feb. 27), Penn State (71-61, March 3) and Nebraska (65-54, March 6).

**NICKY BUCKETS:** Junior forward Nick Martinelli leads the Big Ten and ranks 13th nationally, averaging 20.2 points per game. Martinelli ranks second in the country in

scoring by high-major forwards, trailing only the nation's scoring leader Eric Dixon (23.6, Villanova). He was named to the Oscar Robertson Trophy Midseason Watch List earlier this season and is a two-time Big Ten Player of the Week this season.

- Martinelli has scored 15+ points 28 times this season, which is tied for the conference lead.
- Martinelli has registered 16 games of 20+ points this season, the most in a season by a Northwestern forward since John Shurna posted 18 such games in 2011-12. Shurna was the last Wildcat to average 20+ points (20.0) in 2011-12 and led the league in scoring.
- He leads the Big Ten (fourth in the nation), playing an average of 37:33 minutes per game. His 2.4 O-boards per game ranks 7th in the league, and his 46.7% field goal percentage ranks 15th in the conference. His average of 6.2 rebounds per game ranks 16th in the conference.
- The last Big Ten forward to average 20+ points and 5+ rebounds per game was Indiana's Trayce Jackson-Davis (20.9 ppg, 10.8 rpg) in 2022-23. In the last 50 seasons, there have only been two other Wildcats to post season numbers of 20+ ppg and 5+ rpg: John Shurna (2011-12, 20.0 ppg, 5.3 rpg) and Evan Eschmeyer (1997-98, 21.7 ppg, 10.7 rpg).
- Martinelli is the first high-major player in the country to average 20+ points, 5+ rebounds and 37.5+ minutes per game since Kemba Walker at UConn in 2010-11, and the first high-major forward to reach those numbers since Hakim Warrick at Syracuse in 2004-05.
- He is the first Big Ten player to average 25+ points and 10+ rebounds over the season's first two games since at least 1996-97.
- Against Dayton (11/9), he had 32 points and 14 rebounds, which were the most points by a Northwestern forward since John Shurna had 32 points against Eastern Illinois on Dec. 18, 2011.
- Martinelli was the first Wildcat to record back-to-back 25+ point and 10+ rebound outings since Evan Eschmeyer in 1998.
- Martinelli scored 25+ points in three straight games (Nov. 4 - Nov. 12), the first for a Wildcat since John Shurna from Dec. 16-21, 2010.

### NORTHWESTERN CONSECUTIVE DD GAMES (SINCE 2000)

| RANK | PLAYER          | GAMES | SEASON  |
|------|-----------------|-------|---------|
| 1.   | Nick Martinelli | 24    | 2024-25 |
| 2.   | Boo Buie        | 22    | 2022-23 |
|      | John Shurna     | 22    | 2011-12 |
| 4.   | Scottie Lindsey | 20    | 2016-17 |

# MAJOR CONF. ACTIVE STREAK 15+ POINT GAMESRANKPLAYERSCHOOLGAMES1.Nick MartinelliNorthwestern162.Josh HubbardMississippi State113.Micah PeavyGeorgetown104.Cooper FlagqDuke9

Villanova

8

Eric Dixon

5.

| NORTHWESTERN SEASON POINTS |                                    |     |  |
|----------------------------|------------------------------------|-----|--|
| RANK                       | PLAYER POINTS                      |     |  |
| 1.                         | John Shurna (2011-12)              | 661 |  |
| 2.                         | Boo Buie (2023-24)                 | 646 |  |
| 4.                         | Nick Martinelli (2024-25)          | 626 |  |
| 3.                         | John Shurna (2009-10)              | 619 |  |
| 5.                         | Boo Buie (2022-23)                 | 588 |  |
| 6.                         | Evan Eschmeyer (1997-98)           | 585 |  |
| 7.                         | Dale Kelley (1969-70)              | 582 |  |
| 8.                         | Evan Eschmeyer (1998-99)           | 568 |  |
| 9.                         | Michael "Juice" Thompson (2007-11) | 553 |  |
| 10.                        | Bryant McIntosh (2016-17)          | 534 |  |
|                            | Vedran Vukusic (2005-06)           | 533 |  |
|                            | Billy McKinney (1975-76)           | 533 |  |

#### **NORTHWESTERN SEASON FIELD GOALS** RANK **PLAYER** FG Nick Martinelli (2024-25) 232 1. John Shurna (2011-12) 228 3. John Shurna (2009-10) 217 4. Boo Buie (2023-24) 215 5. Dale Kelley (1969-70) 209

| NORTHWESTERN 20+ PPG / 5+ RPG SEASONS |                 |             |  |
|---------------------------------------|-----------------|-------------|--|
| YEAR                                  | PLAYER          | PPG / RPG   |  |
| 2024-25                               | Nick Martinelli | 20.2 / 6.2  |  |
| 2011-12                               | John Shurna     | 20.0 / 5.4  |  |
| 1997-98                               | Evan Eschmeyer  | 21.7 / 10.7 |  |
| 1969-70                               | Dale Kalley     | 24.3 / 6.0  |  |
| 1966-67                               | Jim Burns       | 21.5 / 7.3  |  |
| 1965-66                               | Jim Burns       | 20.2 / 8.1  |  |
| 1958-59                               | Joe Ruklick     | 23.0 / 13.0 |  |
| 1955-56                               | Dick Mast       | 21.0 / 5.1  |  |
| 1954-55                               | Frank Ehmann    | 23.9 / 8.3  |  |

#### **LAST TIME VS. MINNESOTA**

- Northwestern completed its last twogame road swing of the season with a wire-to-wire 75-63 win at Minnesota on Tuesday night (Feb. 25).
- Nick Martinelli posted 29 points on 11for-20 shooting, a career-high for points in a Big Ten contest. It was the most points scored in a Big Ten game by a Northwestern forward since John Shurna had 29 against Indiana on Feb. 5, 2012.
- As a team, Northwestern recorded 21 assists, its most in a game this season since the season-opener against Lehigh on Nov. 4 (22).
- K.J. Windham recorded 8 points and career-highs of 7 assists and 3 steals.
- Ty Berry scored 9 points and tied his season-high with 7 rebounds.
- The Wildcats opened the game on a 10-0 run, before Minnesota tied the game at 21 with seven minutes to play in the first half, but the Gophers never took the lead. Northwestern led by as many as 17 points with seven minutes to go in the second half.

#### **NORTHWESTERN VS. MINNESOTA:**

The Wildcats have won two straight and four of the last five games in the series, but trail the all-time series, 110-77.

- Northwestern's last four wins in the series have come by an average of 17.3 points per game.
- Northwestern is 2-6 against Minnesota in eight prior meetings in the Big Ten Tournament.
- Head coach Chris Collins is 11-9 in his career against the Golden Gophers.

### SERIES HISTORY VS. MINNESOTA LAST 10 GAMES

| DATE    | RESULT        | LOCATION     |
|---------|---------------|--------------|
| 2/25/25 | W, 75-63      | Minneapolis  |
| 3/9/24  | W, 90-66      | Evanston     |
| 2/3/24  | L, 75-66 (OT) | Minneapolis  |
| 1/28/23 | W, 81-61      | Evanston     |
| 3/6/22  | W, 75-62      | Evanston     |
| 2/19/22 | L, 77-60      | Minneapolis  |
| 3/10/21 | L, 51-46      | Indianapolis |
| 2/25/21 | W, 67-59      | Minneapolis  |
| 3/11/20 | L, 74-57      | Indianapolis |
| 2/23/20 | L, 83-57      | Evanston     |

#### SERIES HISTORY VS. MINNESOTA - BTT

| DATE    | RESULT        | LOCATION     |
|---------|---------------|--------------|
| 3/10/21 | L, 51-46      | Indianapolis |
| 3/11/20 | L, 74-57      | Indianapolis |
| 3/8/12  | L, 75-68 (OT) | Indianapolis |
| 3/10/11 | W, 75-65      | Indianapolis |
| 3/12/09 | L, 66-52      | Indianapolis |
| 3/13/08 | L, 55-52      | Indianapolis |
| 3/13/03 | W, 76-64      | Chicago      |
| 3/5/98  | L, 64-56      | Chicago      |
|         |               |              |

CHRIS COLLINS, THE PIONEER: Sullivan-Ubben Head Coach Chris Collins is in his 12th season (5th longest tenured B1G Coach) at the helm of the 'Cats and his 193 wins are the second most in a career in program history. His 87 career Big Ten wins are the secondmost in school history, trailing only Naismith Hall of Famer Dutch Lonborg's (1927-50) 138 wins. The consensus 2023 Big Ten Coach of the Year, Collins has guided the team to backto-back 20+ win campaigns. Of the six 20 or more win seasons in school history, Collins has recorded four of them (2015-16, 2016-17, 2022-23, 2023-24). Over the last two complete seasons (2022-23, 2023-24), the Wildcats have won 24 Big Ten Conference games, their most ever in back-to-back seasons in school history, surpassing 20 wins over the 1930-31 and 1931-32 seasons.

## NORTHWESTERN CAREER COACHING WINS RANK COACH WINS 1. Dutch Lonborg (1928-50) 236 2. Chris Collins (2013-Pres.) 193

192

Bill Carmody (2000-13)

**AT THE BUZZER:** When Nick Martinelli hit the game-winning jump shot on Jan. 16 in overtime to beat Maryland 76-74, it marked the fourth time in the last 20 seasons the 'Cats have won a game on a shot with no time remaining.

- Prior to Martinelli's basket, the last time Northwestern won a game on shot at the buzzer was March 1, 2017, on the famous Nathan Taphorn to Dererk Pardon play known as "The Pass."
- On January 26, 2005, Michael Jenkins converted a corner 3-pointer to give the 'Cats a 75-74 win over No. 24 Iowa in overtime as time expired. It was the last OT buzzer-beater in Welsh-Ryan before Martinelli's shot.
- T.J. Parker drained a 3-pointer to defeat Portland 56-53 at the Top of the World Classic in Fairbanks, Alaska on Nov. 19, 2004.

NOT FOR THE FAINT OF HEART: Over the last two seasons, Northwestern has played nine overtime games, which ranks second in the country. The next closest Big Ten team is Ohio State with five games. The Wildcats are 3-0 in home overtime games and 3-1 overall (OT loss at No. 20 Michigan). At home, Northwestern has won five straight overtime games, its longest streak since winning six straight from 2014-17.

#### **MOST OT GAMES PLAYED (SINCE 2023-24)**

| <b>RANK</b> | TEAM               | OT GAMES |
|-------------|--------------------|----------|
| 1.          | Bucknell           | 12 (4-8) |
| 2.          | North Dakota State | 10 (8-2) |
| 3.          | Northwestern       | 9 (6-3)  |
|             | Drake              | 9 (7-2)  |
|             | Oakland            | 9 (7-2)  |
|             | Fresno State       | 9 (1-8)  |
|             |                    |          |

**THE BIG MAN:** Northwestern graduate center Matthew Nicholson is climbing the program's career leaderboards.

- Nicholson became the 7th Wildcat to record 100 blocks in a career, swatting a shot with 39 seconds to play in a win over Illinois (12/6). His average of 1.3 blocks per game ranks 8th in the Big Ten. Over the last three seasons, Nicholson has posted 119 blocks, the second most in the Big Ten over that span behind Maryland's Juian Reese (174).
- Nicholson is shooting 62.1% (228-367) for his career, which ranks as the highest in program history. Dererk Pardon (2016-19) is second with a 60.2% mark. Nicholson's 62.1% field goal percentage is the highest mark by an active player in the Big Ten.

#### **NORTHWESTERN CAREER FG%**

| RANK | PLAYER                        | FG%<br>62.1 |  |
|------|-------------------------------|-------------|--|
| 1.   | Matthew Nicholson (2020-Pres) |             |  |
| 2.   | Dererk Pardon (2015-19)       | 60.2        |  |
| 3.   | Evan Eschmeyer (1995-99)      | 59.5        |  |
| 4.   | Ryan Young (2018-22)          | 55.2        |  |
| 5.   | Paul Schultz (1981-84)        | 54.1        |  |

#### NORTHWESTERN CAREER BLOCKS SINCE NCAA OFFICIAL STAT IN 1986

| <b>RANK</b> | PLAYER BL                     | OCKS |
|-------------|-------------------------------|------|
| 1.          | Alex Olah (2012-16)           | 181  |
| 2.          | Dererk Pardon (2015-19)       | 148  |
| 3.          | John Shurna (2008-12)         | 136  |
| 4.          | Kevin Rankin (1990-94)        | 133  |
| 5.          | Evan Eschmeyer (1995-99)      | 132  |
| 6.          | Matthew Nicholson (2020-Pres. | 123  |

**TB3:** Against Northeastern (Dec. 29), graduate student Ty Berry scored 23 points and became the 41st player in program history to reach 1,000 career points. Coming off the bench for the first time since his sophomore season against Maryland (Jan. 16), Berry logged 15 points, canning 3-of-8 threes, alongside three rebounds. Berry scored his third 15+ point game of the season and the 17th of his career. Berry came off the bench on Jan. 22 in a win over Indiana and scored a game-high 23 points, knocking down a career-high 7 treys. It was the most points scored off the bench by a Wildcat since Boo Buie had 26 against Michigan State on Dec. 18, 2019. Over his last 10 games, Berry is averaging 14.7 points per game, while shooting 40.0% from 3-point distance.

#### **NORTHWESTERN CAREER 3-POINTERS**

| RANK | PLAYER                             | 3FG |
|------|------------------------------------|-----|
| 1.   | Craig Moore (2005-09)              | 320 |
| 2.   | Boo Buie (2019-24)                 | 287 |
| 3.   | Michael "Juice" Thompson (2007-11) | 276 |
| 4.   | John Shurna (2008-12)              | 274 |
| 5.   | Ty Berry (2020-Pres.)              | 252 |

#### **NORTHWESTERN CAREER GAMES PLAYED**

| <b>RANK</b> | PLAYER                  | <b>GAMES</b> |
|-------------|-------------------------|--------------|
| 1.          | Boo Buie (2019-24)      | 149          |
| 2.          | Drew Crawford (2009-14) | 143          |
| 3.          | Ty Berry (2020-Present) | 141          |
| 4.          | Tre Demps (2011-16)     | 132          |
| 5.          | John Shurna (2008-12)   | 130          |

#### **NORTHWESTERN CAREER STEALS**

| RANK | PLAYER                        | <b>STEALS</b> |
|------|-------------------------------|---------------|
| 1.   | Patrick Baldwin (1990-94)     | 272           |
| 2.   | Jitim Young (2000-04)         | 215           |
| 3.   | Mohamed Hachad (2002-06)      | 167           |
| 4.   | Shawn Watts (1983-87)         | 161           |
| 5.   | Chase Audige (2019-23)        | 160           |
| 6.   | Ty Berry (2020-Present)       | 159           |
|      | Michael "Juice" Thompson (200 | 7-11) 159     |

**CAPTAIN BROOKS:** Senior guard Brooks Barnhizer put up staggering numbers before being ruled out for the remainder of the season with a foot injury.

After his final game against Rutgers (Jan. 29), Barnhizer posted season averages of 17.1 points (8th in B1G, rankings as of Jan. 29), 8.8 rebounds (4th), 4.2 assists (10th), 2.3 steals (2nd), 1.1 blocks (4th) and 36:56 (2nd) per game. Barnhizer, who played 96 career games for Northwestern, became the first Big

- Ten player to post career marks of 1000+ points, 500+ rebounds and 200+ assists in 96 or fewer games since Michael Redd at Ohio State from 1997-2000.
- Barnhizer recorded nine double-doubles in 17 games played this season. At the time of his final game against Rutgers (Jan. 29), he led the Big Ten and ranked ninth nationally in double-doubles. Earlier this season, Barnhizer tallied seven straight double-doubles, a first by a Big Ten guard in at least 30 seasons.
- His 21 career double-doubles are the second-most by a Big Ten guard since 2004-05, behind Ohio State's Evan Turner (23, 2007-10).
- Barnhizer had seven straight doubledoubles this season, and it is believed to be the most by a Wildcat all-time and the most since three-time All-Big Ten First Team selection Evan Eschmeyer had six straight in 1997.
- In a win over Indiana on Jan. 22, Barnhizer posted 21 points, 8 rebounds, 6 asists and 6 steals, becoming the first Big Ten player to post those numbers in a conference game since at least 1996-97.
- He flirted with a triple-double at Penn State (Jan. 2), logging 20 points, 11 rebounds, 8 assists, 3 steals and a block. He is the first Wildcat to post that stat line since at least 2005-06 and the first Big Ten player since Michigan State's Draymond Green (23 pts, 11 rebs, 4 stls) in the 2011 NCAA Tournament against UCLA.
- Against Northeastern (Dec. 29), Barnhizer posted 22 points, 10 boards, 7 assists and 5 steals, becoming the first Big Ten player since at least 1996-97 to post those numbers. The most recent high-major player in the country to post those numbers was Dennis Smith Jr. (NC State) against Virginia Tech in 2017. He is the first Northwestern player to post 20+points, 10+ rebounds and 7+ assists since at least 2005-06.
- Barnhizer registered 21 points, 12 rebounds, 6 assists, 4 steals and 3 blocks against DePaul (12/21), becoming the first high-major player in the country to post at least those numbers in a game since LSU's Ben Simmons on Dec. 2, 2015, against North Florida.
- He scored 20+ points in back-to-back games of the Arizona Tip-Off against Butler and UNLV, and was named to

- the all-tournament team. He scored 20+ points in three straight games for the first time in his career after pouring in 21 points against lowa (Dec. 3).
- In 2023-24, the Lafayette, Ind. product pulled down 255 rebounds, the most by a Wildcat since Evan Eschmeyer had 292 in 1998-99.
- His 10 double-doubles in 2023-24 were the most in a campaign by a Northwestern player since Evan Eschmeyer logged 15 in 1998-99.
- Barnhizer has recorded 21 career doubledoubles, which ranks tied for second in school history since 1996-97, and the most by a guard.

### **NU CAREER DOUBLE-DOUBLES (SINCE 1996-97)**

| <b>RANK</b> | PLAYER DOUBLE-DOUI            | BLES |
|-------------|-------------------------------|------|
| 1.          | Evan Eschmeyer (1995-99)      | 42   |
| 2.          | Brooks Barnhizer (2021-Pres.) | 21   |
| 3.          | Dererk Pardon (2015-19)       | 18   |
| 4.          | Tavaras Hardy (1998-02)       | 13   |
| 5.          | Alex Olah (2012-16)           | 12   |

#### **NU SEASON DOUBLE-DOUBLES (SINCE 1996-97)**

| RANK | PLAYER DOUBLE-DOU          | BLES |
|------|----------------------------|------|
| 1.   | Evan Eschmeyer (1997-98)   | 19   |
| 2.   | Evan Eschmeyer (1998-99)   | 15   |
| 3.   | Brooks Barnhizer (2023-24) | 10   |
| 4.   | Brooks Barnhizer (2024-25) | 9    |
|      | Dererk Pardon (2018-19)    | 9    |

**B1G ROAD WIN:** Northwestern went on the road and recorded its largest margin of victory in Columbus in series history as it defeated Ohio State 70-49 on Feb. 20. It was Northwestern's fourth-largest margin of victory in a road conference game since 1950.

#### **ROAD MOV IN BIG TEN GAMES (SINCE 1950)**

| RANK | YEAR | MOV        | OPPONENT   |
|------|------|------------|------------|
| 1.   | 2016 | 77-52 (25) | Minnesota  |
| 2.   | 2022 | 87-63 (24) | Nebraska   |
| 3.   | 2009 | 75-53 (22) | Indiana    |
| 4.   | 2025 | 70-49 (21) | Ohio State |
| 5.   | 1967 | 93-73 (20) | Michigan   |

#### **SPEED LIMIT, 65**

- Northwestern is 42-5 when holding its opponent to 65 or fewer points over the last three seasons. The team is 10-0 when doing so this season.
- During the Chris Collins era, Northwestern is 140-37 (.791) when holding its opponent to 65 or fewer points.

GIMME THAT: Northwestern is averaging 7.2 steals per game, which ranks fifth in the conference, and was led by Brooks Barnhizer's 2.4 per game before it was announced he would miss the remainder of the year due to injury. Ty Berry ranks 10th averaging 1.4 per game. Last year, NU's 7.0 steals per game ranked 4th in the Big Ten in 2023-24. Barnhizer (1.7) was the team's leader ranking 4th in the conference in steals. Since 2022-23, Northwestern's average of 7.7 steals per game ranks third in the Big Ten behind UCLA (9.3) and Rutgers (8.0).

#### **WELSH-RYAN WAYS:**

- Dating back to last season, the Wildcats have won 27 of their last 33 games inside Welsh-Ryan Arena.
- Northwestern sold out five home games in the 2024-25 season, most recently on Feb. 16 against Nebraska.
- During the 2024 calendar year, Northwestern went 16-1 at home.
- Northwestern won a school record 15 home games inside Welsh-Ryan Arena last season, going 15-2 inside the building. The 'Cats went 9-1 in conference play at home last year, which ranked third in the conference behind Purdue and Nebraska who finished with unblemished home Big Ten marks.
- The Wildcats have sold out the building five times in three straight seasons.

RANKED WINS: Head coach Chris Collins has won 17 games against ranked opponents in his career, the most by any head coach in program history. He last defeated a ranked opponent on Dec. 6, 2024 with a 70-66 triumph over No. 19 Illinois inside Welsh-Ryan Arena. Northwestern has won a game over an AP Top 20 team for a program-best sixth straight season and won seven of its last nine overall against AP Top 20 teams.

#### WINS VS. AP TOP 20 (LAST SIX SEASONS) DATE **OPPONENT RESULT** W, 70-66 (OT) 12/6/2024 No. 19 Illinois 1/24/2024 No. 10 Illinois W, 96-91 (OT) 12/1/2023 No. 1 Purdue W, 92-88 (OT) 2/15/2023 No. 14 Indiana W, 64-62 2/12/2023 No. 1 Purdue W. 64-58 1/8/2023 No. 15 Indiana W, 84-83 12/4/2022 No. 20 Michigan State W, 70-63 1/15/2022 No. 10 Michigan State W. 64-62 12/20/2020 No. 4 Michigan State W, 79-65 3/7/2020 No. 20 Penn State W, 80-69

**RECAPPING LAST YEAR:** Northwestern reached the NCAA Tournament for the second straight season, recording a 22-12 overall and a 12-8 in Big Ten Conference record in consecutive seasons. The Wildcats logged consecutive top three Big Ten finishes (t-2nd in 2022-23, t-3rd in 2023-24) for the first time since 1958-59 (t-2nd) and 1959-60 (t-3rd). The Wildcats tied the program record by winning 21 regular season games (2016-17, 2022-23, 2023-24). NU tied its program record for Big Ten wins in a season with 12. NU tallied 10+ league wins in consecutive seasons for the first time in school history and posted a .500 or better conference record for the fourth time in the last 56 years: 1967-68 (8-6), 2016-17 (10-8), 2022-23 (12-8) and 2023-24 (12-8), As a No. 9 seed, NU won its first OT NCAA Tournament game in program history, eliminating No. 8 FAU 77-65 before falling to No. 1 seed and eventual national champion UConn, 75-58.

**BALL SECURITY:** Northwestern was one of the best teams in the country at taking care of the ball in 2023-24, leading the Big Ten and ranking 6th in the country, averaging just 8.8 turnovers per game.

- NU's assist/turnover ratio of 1.77 ranked
   2nd in the Big Ten and 5th in the country.
- NU's turnover margin of +3.6 led the Big Ten and ranked 16th nationally.

**LET THE KIDS PLAY:** First-years Angelo Ciaravino and K.J. Windham have provided a spark to Northwestern's lineup.

- Windham scored 10 points in the season opener against Lehigh (Nov. 4) and Ciaravino tallied 12 points in the second game of the year at Dayton. The two became the first pair of Northwestern first-years to score to each score 10 or more points over the season's first two games since Bryant McIntosh and Vic Law in 2014-15.
- On Jan. 2 against Penn State, both Windham and Ciaravino came off the bench to contribute eight points each. Ciaravino connected on a career-high two 3-pointers.
- Ciaravino scored a career-high 19 points at No. 20 Purdue (Jan. 2), the most by a Northwestern first-year since Boo Buie in 2020.
- Ciaravino became the first Northwestern first-year to start since 2022 on Jan. 16 against Maryland.

**MOST MINUTES BACK:** Northwestern leads the Big Ten returning 62.3% of its minutes from the 2023-24 season:

| <b>RANK</b> | <b>TEAM</b> | MINUTES RETURNING (%) estern 62.3 |      |
|-------------|-------------|-----------------------------------|------|
| 1.          | Northwe     |                                   |      |
| 2.          | Penn Sta    | ate                               | 60.7 |
|             | UCLA        |                                   | 60.7 |
| 4.          | Indiana     |                                   | 59.1 |
| 5.          | lowa        |                                   | 55.1 |

**ELDER STATESMEN:** Northwestern ranks fifth in the Big Ten in terms of average team age (21.6 years old).

| <b>RANK</b> | TEAM         | <b>AVG. ROSTER AGE</b> |
|-------------|--------------|------------------------|
| 1.          | Minnesota    | 22.3                   |
| 2.          | USC          | 22.0                   |
| 3.          | Nebraska     | 21.7                   |
|             | Oregon       | 21.7                   |
| 5.          | Northwestern | 21.6                   |

**THE CAPTAINS:** Seniors Brooks Barnhizer, Ty Berry and Matthew Nicholson were selected as team captains for the 2024-25 season by their teammates. The trio have played the entirety of their careers with the Wildcats, suiting up in purple in 329 combined games. Both Barnhizer and Berry are two-time captains, while Nicholson earns the recognition for the first time in his career.

ROSTER BREAKDOWN: Northwestern returns three starters from last year's team (Brooks Barnhizer, Ty Berry, Matthew Nicholson), and Nick Martinelli, who started the final 11 games of the season. The Wildcats return six of their top eight scorers from last season, while adding two transfers for 2024-25: Graduate guard Jalen Leach from Fairfield and graduate center Keenan Fitzmorris from Stony Brook. NU welcomes two first-years in guards K.J. Windham (Indianapolis, Ind. / Ben Davis HS) and Angelo Ciaravino (Chicago, Ill. / Mount Carmel HS).

#### **THE FUTURE**

Sullivan-Ubben Head Men's Basketball Coach Chris Collins announced the Wildcats' 2025 five-member signing class, which has been ranked No. 10 nationally by 247Sports, the highest class ranking in program history during the modern recruiting era. The lauded class includes Center Cade Bennerman (Nashville, Tenn.), guard Phoenix Gill (Chicago, Ill.), forward Tyler Kropp (Powell, Ohio),

### **CHRIS COLLINS**

SULLIVAN-UBBEN HEAD MEN'S BASKETBALL COACH



The 2022-23 Big Ten Coach of the Year, Sullivan-Ubben Head Men's Basketball Coach Chris Collins has guided Northwestern men's basketball to new heights over his 12 seasons, appearing in the 2017, 2023 and 2024 NCAA Tournaments, the only NCAA appearances in program history. He was named the University's 24th head coach on March 27, 2013. Collins has recorded 193 victories in Evanston, the third-most wins by a head coach in program history.

third-most wins by a head coach in program history. He guided Northwestern to its first back-to-back NCAA Tournament appearances in school history, reaching the Second Round in 2024 by defeating FAU 77-65 in overtime. The 2023-24 team finished with a 22-12 overall record and tied for third in the Big Ten Conference standings with a 12-8 mark. Northwestern placed in the top three of the conference standings in back-to-back seasons for the first time since 1958-59 and 1959-60. The Wildcats tied their program record for most Big Ten wins in a season and claimed 24 league victories over the last two seasons, the most over a two year stretch in school history. Northwestern won two games over AP Top 10 opponents in a season for the first time in program history. The 'Cats took down No. 1 Purdue for the second straight season, earning a 92-88 overtime win on Dec. 1. and defeated No. 10 Illinois 96-91 in overtime on Jan. 24. Boo Buie became the first player in school history to be named a unanimous All-Big Ten First Team selection and broke the school's career scoring record by finishing his career with 2,187 points. Brooks Barnhizer earned All-Big Ten Third Team recognition and All-Defensive team honors. Collins was named a 2024 Jim Phelan National Coach of the Year finalist. In the 2022-23 season. Collins led the team to the school's second NCAA Tournament berth, a 22-12 overall record, and a second-place finish in the Big Ten Conference standings with a 12-8 league ledger. For the first time since 1958-59, Northwestern finished second in the league standings, while also setting a school record for conference wins in a single-season. Collins was named the Big Ten Coach of the Year, the second time in Northwestern history a coach has earned the award. Additionally, he received national recognition as the Jim Phelan National Coach of the Year and a Naismith Coach of the Year Semifinalist. The regular season was highlighted by a school-record four wins over AP ranked opponents and the program's first victory against the nation's No. 1 team, on Feb. 12 against No. 1 Purdue, 64-58, inside Welsh-Ryan Arena. Playing away from home, the team went 7-4 in true road contests, winning the most road games in a season since 1958-59. The 'Cats

captured their first win over a ranked Indiana team since 1988 by downing the No. 15 Hoosiers 84-83 at Assembly Hall on Jan. 8. Northwestern won backto-back road games over ranked opponents for the first time in school history as it defeated No. 20 Michigan State 70-63 in East Lansing. Northwestern earned a No. 7 seed in the NCAA Tournament, the highest in school history, and defeated Boise State 75-67 in the First Round in Sacramento, Calif. The 'Cats improved to 2-0 all-time in NCAA Tournament First Round games. Under his coaching, Northwestern's senior guards of Chase Audige and Boo Buie combined to become one of the best backcourts in the country and in school history. Audige was named Big Ten Defensive Player of the Year, a first at NU since 1994, and an All-Big Ten Second Team selection. Buil posted one of the best seasons by a point guard in program history and became the first Wildcat named All-Big Ten First Team since John Shurna in 2012. Buie was also a finalist for the Bob Cousy Award, which is awarded to the nation's best point guard. The duo became the first Northwestern teammates to earn first and second team All-Big Ten honors since 1963-64. Collins led the Wildcats to accomplishments never before reached during the 2016-17 season. The unforgettable campaign saw Northwestern accumulate a school-record 24 wins while earning the program's first NCAA tournament berth and victory in school history. NU captured the nation's attention with its outstanding start to the season. An 18-4 start, including a sixgame winning streak in Big Ten Conference play — the program's first since 1933 — saw the team crack the top 25 of the Associated Press poll on Jan. 30, the team's first national ranking in seven years. Northwestern went on to record 10 wins in league play, its most since the 1932-33 campaign. Five of the victories came on the road, including a 66-59 triumph at No. 7/5 Wisconsin on Feb. 12. The 'Cats picked up a pair of wins in the Big Ten tournament in Washington D.C., including defeating 25th-ranked Maryland in its own back yard, to give NU its first appearance in the conference tournament semifinal round in school history. NU was rewarded with an NCAA tournament berth on Selection Sunday and the Wildcats earned a 68-66 victory over Vanderbilt in an opening-round contest in Salt Lake City. Northwestern pushed second-ranked and eventual national runner-up Gonzaga to the limits in the second round before eventually suffering a narrow loss. Collins came to Evanston after serving on the coaching staff at Duke since July 22, 2000. He was promoted to Associate Head Coach in the summer of 2008. During Collins' 13 seasons on the Blue Devils' staff, Duke posted an overall record of 385-77 while recording eight ACC tournament championships, four ACC regular season titles, eight in-season tournament titles and national championships in 2001 and 2010. Collins worked primarily with backcourt players during his time at Duke and tutored All-Americans Jason Williams, Mike Dunleavy, Chris Duhon, J.J. Redick, Gerald Henderson, DeMarcus Nelson, Jon Scheyer, Nolan Smith and Austin Rivers, in addition to NBA draft picks Daniel Ewing, Kyrie Irving and Kyle Singler. In the 2005-06 season, Collins watched his star pupil, Redick, rank second in the NCAA with a scoring average of 26.8 points per game, while setting the Duke and

ACC career scoring records and the NCAA career three-point field goals record. He was a consensus National Player of the Year and a unanimous firstteam All-American for the 32-4 Blue Devils. Collins helped lead Duke to its second national championship during his tenure in 2009-10 as the Blue Devils defeated Butler, 61-59, in the NCAA championship game. Collins coached the top-scoring trio in the NCAA as guards Jon Scheyer, Kyle Singler and Nolan Smith combined to score 53.3 points per game. Scheyer was named a second-team All-America, Singler was the NCAA Final Four Most Outstanding Player and Smith was the NCAA Tournament South Region MOP. All three players were also selected All-ACC and to ACC all-tournament teams while leading the Blue Devils to ACC tournament and ACC regular season championships. Collins also served as a court coach and scout for Mike Krzyzewski, assisting the USA Basketball Senior National Team staff with on-court duties as well as game preparation from 2006-12, including during the program's gold-medal performances at the 2008 Beijing Olympics, 2010 FIBA World Championships and 2012 London Olympics. Before returning to his alma mater, Collins served as an assistant coach at Seton Hall for two years with Tommy Amaker. In 1999-2000, Collins was part of a staff that guided the Pirates to a 22-10 record and the Sweet 16 of the NCAA tournament. Prior to Seton Hall. Collins spent the 1997-98 season as an assistant with the WNBA's Detroit Shock. While at Duke, Collins was a team captain as a senior and four-year letterman from 1993-96. He ranks 11th among Duke's all-time leaders in three-point field goals (209) and 10th in three-point field goal attempts (539). Collins averaged 9.1 points, 2.0 rebounds and 2.4 assists as a collegian. He earned second-team All-ACC honors as a senior. Collins is the son of former Naismith Basketball Hall of Famer, NBA All-Star, NBA Head Coach and Olympian, Doug Collins, who also spent many years as a television analyst for ESPN. A native of nearby Northbrook, Ill., Collins is a 1996 graduate of Duke with a bachelor's degree in sociology. Collins and his wife, Kim, have two children: Ryan and Kate. Ryan currently serves as a student-manager for the program.

#### **» THE COLLINS FILE**

| 1998-200<br>2000-08<br>2008-13 | 00 SETON HALL<br>DUKE<br>DUKE  | •   | ASST.<br>ASST.<br>ASST.<br>ASST.  | ON<br>COACH<br>COACH<br>COACH<br>HEAD COACH<br>COACH  |
|--------------------------------|--|---|---|---|
| YEAR                           | SCHOOL   | RECORD  | BIG TEN   | POSTSEASON  |
| 2013-14                        | NORTHWESTERN   | 14-19   | 6-12  |   |
| 2014-15                        | NORTHWESTERN   | 15-17   | 6-12  |   |
| 2015-16                        | NORTHWESTERN   | 20-12   | 8-10  |   |
| 2016-17                        | NORTHWESTERN   | 24-12   | 10-8  | NCAA 2nd Rd.  |
| 2017-18                        | NORTHWESTERN   | 15-17   | 6-12  |   |
| 2018-19                        | NORTHWESTERN   | 13-19   | 4-16  |   |
| 2019-20                        | NORTHWESTERN   | 8-23  | 3-17  |   |
| 2020-21                        | NORTHWESTERN   | 9-15  | 6-13  |   |
| 2021-22                        | NORTHWESTERN   | 15-16   | 7-13  |   |
| 2022-23                        | NORTHWESTERN   | 22-12   | 12-8  | NCAA 2nd Rd.  |
| 2023-24                        | NORTHWESTERN   | 22-12   | 12-8  | NCAA 2nd Rd.  |
| 2024-25                        | NORTHWESTERN   | 16-15   | 7-13  |   |
| TOTALS                         | 12 SEASONS   | 193-189   | 87-142  |   |
|                                | 1997-98<br>1998-201<br>20008-03<br>2008-03<br>2013-PRE<br>2013-14<br>2014-15<br>2015-16<br>2016-17<br>2017-18<br>2019-20<br>2020-21<br>2021-22<br>2022-23<br>2022-23<br>2022-24<br>2024-25 | 1997-98 DETROIT SHOOT 1998-2000 SETON HALL 2008-13 DUKE 2013-PRES. NORTHWESTERN 2014-15 NORTHWESTERN 2015-16 NORTHWESTERN 2016-17 NORTHWESTERN 2017-18 NORTHWESTERN 2019-20 NORTHWESTERN 2020-21 NORTHWESTERN 2020-21 NORTHWESTERN 2021-22 NORTHWESTERN 2022-23 NORTHWESTERN 2023-24 NORTHWESTERN 2024-25 NORTHWESTERN 2024-25 NORTHWESTERN 2024-25 NORTHWESTERN 2024-25 NORTHWESTERN | 1997-98   DETROIT SHOCK (WNBA)   1998-2000   SETON HALL     2000-08   DUKE     2008-13   DUKE     2013-PRES.   NORTHWESTERN | 1997-98         DETROIT SHOCK (WNBA)         ASST.           1998-2000         SETON HALL         ASST.           2008-13         DUKE         ASST.           2013-PRES.         NORTHWESTERN         HEAD           YEAR         SCHOOL         RECORD         BIG TEN           2013-14         NORTHWESTERN         14-19         6-12           2014-15         NORTHWESTERN         15-17         6-12           2015-16         NORTHWESTERN         20-12         8-10           2016-17         NORTHWESTERN         20-12         8-10           2017-18         NORTHWESTERN         13-19         4-16           2019-20         NORTHWESTERN         13-19         4-16           2019-20         NORTHWESTERN         9-15         6-13           2020-21         NORTHWESTERN         15-16         7-13           2022-22         NORTHWESTERN         15-16         7-13           2022-23         NORTHWESTERN         15-16         7-13           2022-24         NORTHWESTERN         15-16         7-13           2024-25         NORTHWESTERN         16-15         7-13 |



29 (2x), last at Mt. St. Mary's (3/9/24)! **FG** 

10 (2x), last at Mt. St. Mary's (3/9/24)! **3PT FG** 

5 (2x), last vs. Wisconsin (2/1/25) **FREE THROWS MADE** 

15, vs. EIU (11/15/24) REBOUNDS

9, vs. Siena (2/25/24)! **ASSISTS** 

7 (3x), last vs. Wisconsin (2/1/25)

5 (2x), last vs. DePaul (12/21/24)
MINUTES

43, vs. Illinois (12/6/24) **BLOCKS** 

3, vs. Medgar Evers (11/16/21)!

### **SEASON HIGHS**POINTS

27, vs. EIU (11/15/24) **FG** 

8 (3x), last vs. Wisconsin (2/1/25) **3PT FG** 

5, vs. Wisconsin (2/1/25) **FREE THROWS MADE** 

15, vs. EIU (11/15/24) **REBOUNDS** 

7, vs. Wisconsin (2/1/25) **ASSISTS** 

7 (2x), last vs. Wisconsin (2/1/25) **STEALS** 

5, vs. DePaul (12/21/24) MINUTES

43, vs. Illinois (12/6/24) **BLOCKS** 

1 (3x), last vs. Maryland (1/16/25)

! at Fairfield

#### » TRACKING Season Career

 10+ points
 17
 52

 10+ rebounds
 0
 0

 5+ assists
 7
 12

 Double-doubles
 0
 0

### 1 JALEN LEACH GR. · G · 6-4 · NYACK, N.Y. / TILTON SCHOOL (N.H.) / FAIRFIELD

#### » NEWS & NOTES

2024-25: Became the first Wildcat to post 10+ points, 5+ rebounds and 5+ assists in a season opener since 2022 vs. Lehigh (11/4) ... Scored 14 of 16 points in second half vs. UIC (11/12) ... Made 15 free throws vs. EIU (11/15), the most by a Wildcat since Evan Eschmeyer in 1999 vs. Minnesota and scored 17 of NU's final 23 points and 7 of 9 points in OT ... Scored 1000th career point from the free throw line in OT in a win over Illinois (12/6) ... Tied career-high with 5 steals against DePaul (12/21) with 13 points, becoming the first Wildcat to post those numbers in a game since Boo Buie against Florida Atlantic in the NCAA Tournament (3/22/24) ... Scored 15 points, all in the second half, and dished out a career-high tying 7 assists against Indiana (1/22) ... Posted 23 points, 7 rebouns, 7 assists without a turnover against Wisconsin (2/1), the first Wildcat to post that stat line since at least 2004-05 ... Left the game due to injury vs. USC (2/4) and will miss the remainder of the season (ACL). 2023-24 (AT FAIRFIELD): All-MAAC First Team ... MAAC All-Tournament Team ... NABC All-District Second Team ... Two-time MAAC Player of the Week ... Led the MAAC shooting 89.5% from the free throw line, and set the Fairfield single-season record ... Ranked 4th in the MAAC in steals per game and 7th in Fairfield history ... Ranked 5th in the MAAC in scoring ... Helped lead Fairfield to a 24 win season and a 14-6 record (2nd place) in the MAAC and reached the MAAC Tournament Championship Game ... Posted 10 or more points 24 times ... Scored 29 points with 4 rebounds, 4 assists and 4 steals vs. Mount St. Marry's (3/9) becoming the first Fairfield player since at least 2004-05 to post those numbers.

2022-23 (AT FAIRFIELD): Scored in double digits four times, all during MAAC play.

2021-22 (AT FAIRFIELD): Missed 15 games due to a lower body injury ... Had six games of 10 or more points.

2020-21 (AT FAIRFIELD): Played in 15 games before missing the remainder of the season due to injury

**PRIOR TO NORTHWESTERN:** All-NEPSAC honors in 2020 after helping Tilton School post 11 wins during the 2019-20 season ... Scored 44 points against Winchendon in the NEPSAC AA Prep Showcase ... Finished the season averaging 24.2 points, 7.1 rebounds and 5.2 assists per game.

|                     |            |    |        | Tota    | I    | 3-Point  | ers   | Free ti | nrows |     | Rebo | unds | 5   |    |    |    |      |     |     |      |
|---------------------|------------|----|--------|---------|------|----------|-------|---------|-------|-----|------|------|-----|----|----|----|------|-----|-----|------|
| Opponent            | Date       | GS | MIN    | FG-FGA  | PCT  | 3FG-3FGA | PCT   | FT-FTA  | PCT   | OFF | DEF  | тот  | AVG | PF | Α  | то | BLK: | STL | PTS | AVG  |
| Lehigh              | 11/04/2024 | *  | 24:41  | 5-11    | .455 | 1-3      | .333  | 1-1     | 1.000 | 2   | 3    | 5    | 5.0 | 0  | 6  | 1  | 0    | 1   | 12  | 12.0 |
| at Dayton           | 11/09/2024 | *  | 23:06  | 1-5     | .200 | 1-4      | .250  | 4-4     | 1.000 | 0   | 0    | 0    | 2.5 | 2  | 2  | 1  | 0    | 0   | 7   | 9.5  |
| UIC                 | 11/12/2024 | *  | 26:33  | 5-8     | .625 | 2-4      | .500  | 4-7     | .571  | 0   | 1    | 1    | 2.0 | 4  | 3  | 2  | 0    | 2   | 16  | 11.7 |
| Eastern III.        | 11/15/2024 | *  | 41:41  | 5-12    | .417 | 2-7      | .286  | 15-16   | .938  | 1   | 0    | 1    | 1.8 | 4  | 1  | 1  | 0    | 1   | 27  | 15.5 |
| Montana St.         | 11/19/2024 | *  | 31:37  | 3-10    | .300 | 1-3      | .333  | 5-6     | .833  | 0   | 2    | 2    | 1.8 | 2  | 2  | 3  | 0    | 1   | 12  | 14.8 |
| Pepperdine          | 11/22/2024 | *  | 26:54  | 7-12    | .583 | 1-2      | .500  | 6-6     | 1.000 | 0   | 4    | 4    | 2.2 | 2  | 0  | 1  | 0    | 0   | 21  | 15.8 |
| vs Butler           | 11/28/2024 | *  | 31:45  | 3-12    | .250 | 1-4      | .250  | 1-2     | .500  | 2   | 1    | 3    | 2.3 | 3  | 1  | 1  | 1    | 2   | 8   | 14.7 |
| vs UNLV             | 11/29/2024 | *  | 21:50  | 5-6     | .833 | 3-3      | 1.000 | 2-2     | 1.000 | 0   | 1    | 1    | 2.1 | 4  | 1  | 1  | 0    | 1   | 15  | 14.8 |
| at Iowa             | 12/03/2024 | *  | 33:17  | 3-9     | .333 | 1-5      | .200  | 2-2     | 1.000 | 0   | 2    | 2    | 2.1 | 3  | 0  | 3  | 0    | 1   | 9   | 14.1 |
| Illinois            | 12/06/2024 | *  | 43:28  | 6-14    | .429 | 0-3      | .000  | 4-5     | .800  | 1   | 2    | 3    | 2.2 | 2  | 5  | 0  | 0    | 0   | 16  | 14.3 |
| vs Georgia Tech     | 12/15/2024 | *  | 29:43  | 5-16    | .313 | 2-7      | .286  | 4-4     | 1.000 | 0   | 1    | 1    | 2.1 | 3  | 2  | 2  | 1    | 1   | 16  | 14.5 |
| DePaul              | 12/21/2024 | *  | 34:40  | 4-10    | .400 | 1-3      | .333  | 4-4     | 1.000 | 0   | 1    | 1    | 2.0 | 1  | 3  | 5  | 0    | 5   | 13  | 14.3 |
| Northeastern        | 12/29/2024 | *  | 32:32  | 4-8     | .500 | 3-5      | .600  | 0-0     | .000  | 0   | 0    | 0    | 1.8 | 2  | 4  | 2  | 0    | 2   | 11  | 14.1 |
| at Penn St.         | 01/02/2025 | *  | 24:18  | 2-5     | .400 | 0-2      | .000  | 4-4     | 1.000 | 2   | 0    | 2    | 1.9 | 4  | 3  | 5  | 0    | 3   | 8   | 13.6 |
| at Purdue           | 01/05/2025 | *  | 21:54  | 4-8     | .500 | 3-7      | .429  | 0-2     | .000  | 0   | 1    | 1    | 1.8 | 2  | 2  | 0  | 0    | 1   | 11  | 13.5 |
| Michigan St.        | 01/12/2025 | *  | 34:58  | 4-10    | .400 | 1-4      | .250  | 8-9     | .889  | 0   | 5    | 5    | 2.0 | 3  | 4  | 2  | 0    | 0   | 17  | 13.7 |
| Maryland            | 01/16/2025 | *  | 39:42  | 3-8     | .375 | 0-1      | .000  | 2-3     | .667  | 1   | 3    | 4    | 2.1 | 4  | 6  | 1  | 1    | 1   | 8   | 13.4 |
| at Michigan         | 01/19/2025 | *  | 26:47  | 8-12    | .667 | 3-5      | .600  | 0-0     | .000  | 1   | 0    | 1    | 2.1 | 3  | 5  | 3  | 0    | 0   | 19  | 13.7 |
| Indiana             | 01/22/2025 | *  | 38:35  | 5-12    | .417 | 3-7      | .429  | 2-2     | 1.000 | 0   | 0    | 0    | 1.9 | 2  | 7  | 2  | 0    | 0   | 15  | 13.7 |
| at Illinois         | 01/26/2025 | *  | 34:38  | 7-15    | .467 | 2-5      | .400  | 1-2     | .500  | 0   | 2    | 2    | 2.0 | 3  | 4  | 1  | 0    | 1   | 17  | 13.9 |
| Rutgers             | 01/29/2025 | *  | 31:02  | 8-12    | .667 | 3-5      | .600  | 4-4     | 1.000 | 0   | 0    | 0    | 1.9 | 3  | 4  | 2  | 0    | 0   | 23  | 14.3 |
| Wisconsin           | 02/01/2025 | *  | 37:12  | 8-14    | .571 | 5-8      | .625  | 2-2     | 1.000 | 2   | 5    | 7    | 2.1 | 2  | 7  | 0  | 0    | 0   | 23  | 14.7 |
| Southern California | 02/04/2025 | *  | 32:09  | 2-10    | .200 | 0-2      | .000  | 2-2     | 1.000 | 2   | 1    | 3    | 2.1 | 3  | 6  | 1  | 0    | 1   | 6   | 14.3 |
| Totals              |            | 23 | 723:04 | 107-239 | .448 | 39-99    | .394  | 77-89   | .865  | 14  | 35   | 49   | 2.1 | 61 | 78 | 40 | 3    | 24  | 330 | 14.3 |

| Games<br>Played | Minutes/<br>game | Points/<br>game | FG Pct | 3FG<br>Pct | FT Pct | Rebounds/<br>game | Assists/<br>game | Turnovers/<br>game | Assist/Turnover ratio | Steals/<br>game | Blocks/<br>game |
|-----------------|------------------|-----------------|--------|------------|--------|-------------------|------------------|--------------------|-----------------------|-----------------|-----------------|
| 23              | 31.4             | 14.3            | 44.8   | 39.4       | 86.5   | 2.1               | 3.4              | 1.7                | 2.0                   | 1.0             | 0.1             |

|         |       |        |           | Field G | oals | 3-Poii   | nt   | F-Thro  | ws   |     | Rebo | unds |     |       |     |     |     |     | Sco  | ring |
|---------|-------|--------|-----------|---------|------|----------|------|---------|------|-----|------|------|-----|-------|-----|-----|-----|-----|------|------|
| SEASON  | TEAM  | GP-GS  | MIN/AVG   | FG-FGA  | FG%  | 3FG-3FGA | 3FG% | FT-FTA  | FT%  | OFF | DEF  | TOT  | AVG | PF-FO | Α   | то  | BLK | STL | PTS  | AVG  |
| 2020-21 | Fairf | 15-1   | 325/21.7  | 32-83   | .386 | 17-50    | .340 | 23-31   | .742 | 5   | 33   | 38   | 2.5 | 16-0  | 15  | 21  | 2   | 9   | 104  | 6.9  |
| 2021-22 | Fairf | 13-0   | 161/12.4  | 18-45   | .400 | 9-30     | .300 | 6-7     | .857 | 4   | 17   | 21   | 1.6 | 15-0  | 12  | 5   | 4   | 1   | 51   | 3.9  |
| 2022-23 | Fairf | 30-26  | 702/23.4  | 58-163  | .356 | 18-70    | .257 | 50-60   | .833 | 19  | 73   | 92   | 3.1 | 55-0  | 35  | 36  | 7   | 17  | 184  | 6.1  |
| 2023-24 | Fairf | 32-29  | 1048/32.7 | 181-371 | .488 | 46-130   | .354 | 111-124 | .895 | 35  | 97   | 132  | 4.1 | 51-0  | 95  | 53  | 3   | 59  | 519  | 16.2 |
| 2024-25 | NU    | 23-23  | 723/31.4  | 107-239 | .448 | 39-99    | .394 | 77-89   | .865 | 14  | 35   | 49   | 2.1 | 61-0  | 78  | 40  | 3   | 24  | 330  | 14.3 |
| TOTAL F | OR NU | 23-23  | 723/31.4  | 107-239 | .448 | 39-99    | .394 | 77-89   | .865 | 14  | 35   | 49   | 2.1 | 61-0  | 78  | 40  | 3   | 24  | 330  | 14.3 |
| TOT     | AL    | 113-79 | 2959/26.2 | 396-901 | .440 | 129-379  | .340 | 267-311 | .859 | 77  | 255  | 332  | 2.9 | 198-0 | 235 | 155 | 19  | 110 | 1188 | 10.5 |



32. at Dayton (11/9/24) FG 12, at Dayton (11/9/24) 3PT FG 3 (3x), last at Minnesota (2/25/25) FREE THROWS MADE 11, at Maryland (3/8/25) REBOUNDS 14, at Dayton (11/9/24) **ASSISTS** 4, vs. Iowa (12/3/24)

**STEALS** 4, vs. Dayton (11/12/23) **MINUTES** 

45 (2x), last at Michigan (1/19/25) BLOCKS

2 (2x), last vs. Illinois (12/6/24)

#### **» SEASON HIGHS**

**POINTS** 

32, at Dayton (11/9/24) FG

12, at Dayton (11/9/24) 3PT FG

3 (3x), last at Minnesota (2/25/25) **FREE THROWS MADE** 

11, at Maryland (3/8/25)

**REBOUNDS** 

14, at Dayton (11/9/24)

**ASSISTS** 

4, at Iowa (12/3/24) **STEALS** 

3 (2x), last vs. Nebraska (2/16/25)

**MINUTES** 

45 (2x), last at Michigan (1/19/25) BLOCKS

2, vs. Illinois (12/6/24)

#### » TRACKING Season Career

| 10+ points     | 30 | 42 |
|----------------|----|----|
| 10+ rebounds   | 5  | 6  |
| 5+ assists     | 0  | 0  |
| Double-doubles | 5  | 6  |

### NICK MARTINELLI JR. · F · 6-7 · GLENVIEW, ILL. / GLENBROOK SOUTH HS

#### » NEWS & NOTES

2024-25: Named Big Ten Player of the Week for the first time in his career (11/11) ... Logged second career double-double with 26 points and 10 boards against Lehigh (11/4) ... Set career-high's with 32 points and 14 rebounds at Dayton (11/9), first Northwestern player to have 30+ points and 10+ rebounds since John Shurna in 2010 ... Scored 27 points, his most in a conference game, in a win over No. 19 Illinois (12/6) ... Scored a game-high 23 points against DePaul (12/21) ... Hit the game-winning shot in OT against Maryland (1/16), the first for Northwestern since 2017 against Michigan ... Tallied 8 games this year of 25+ points ... Recorded 10 offensive rebounds (3rd most by a Wildcat since 1996-97) with 27 points against USC (2/4) and made the game winning shot with 2.4 seconds remaining ... Scored 29 points at Minnesota (2/25) the most by a Northwestern forward in a conference game since 2012 ... Big Ten Player of the Week (3/3), averaging 22.5 points and 7.0 rebounds per game ... Went 11-for-11 at the free throw line at Maryland (3/8), the first time an NU player shot 100% (min. 11) attempts since 2011 ... Only Big Ten player this year to score 25+ points and shoot 100% at the line (min. 10) attempts in a conference game this season.

2023-24: CSC Academic All-District ... Academic All-Big Ten ... One of two sophomore forwards in the Big Ten to shoot 49-percent or better (min. 250 field goal attempts), along with Indiana's Malik Reneau ... Northwestern went 9-3 when he scored in double figures .. Scored 22 points off the bench against Detroit Mercy (12/10), the most points scored by a Northwestern bench player since Boo Buie in 2019 against Michigan State (26) ... Named Fisher-McGrath MVP Award recepient against DePaul, scoring 16 points and grabbing 5 boards (12/16) ... Recorded first career double-double with 13 points and 13 boards at Indiana (2/18) ... As a starter, averaged 11.5 points and 6.7 rebounds per game.

PRIOR TO NORTHWESTERN: Scored 1,331 career points at Glenbrook South HS ... Averaged 22.8 points and 6.6 rebounds per game as a senior. PERSONAL: Both older brothers played college basketball, Dom played his freshman season (2020-21) at Northwestern as a preferred walk-on before transferring to St. Thomas ... Eldest brother Jimmy, was a four-year starter at NYU from 2016-20 ... Originally committed to Elon.

|                     |            |    |         | Tota    | I    | 3-Point  | ers   | Free th | rows  |     | Rebo | ounds |      |    |    |    |     |     |     |      |
|---------------------|------------|----|---------|---------|------|----------|-------|---------|-------|-----|------|-------|------|----|----|----|-----|-----|-----|------|
| Opponent            | Date       | GS | MIN     | FG-FGA  | PCT  | 3FG-3FGA | PCT   | FT-FTA  | PCT   | OFF | DEF  | TOT   | AVG  | PF | Α  | то | BLK | STL | PTS | AVG  |
| Lehigh              | 11/04/2024 | *  | 28:12   | 9-12    | .750 | 2-2      | 1.000 | 6-9     | .667  | 2   | 8    | 10    | 10.0 | 1  | 0  | 0  | 0   | 2   | 26  | 26.0 |
| at Dayton           | 11/09/2024 | *  | 39:08   | 12-16   | .750 | 3-3      | 1.000 | 5-6     | .833  | 4   | 10   | 14    | 12.0 | 4  | 0  | 6  | 0   | 1   | 32  | 29.0 |
| UIC                 | 11/12/2024 | *  | 34:00   | 10-14   | .714 | 2-2      | 1.000 | 5-10    | .500  | 0   | 3    | 3     | 9.0  | 2  | 2  | 1  | 0   | 0   | 27  | 28.3 |
| Eastern III.        | 11/15/2024 | *  | 39:17   | 6-12    | .500 | 0-1      | .000  | 4-5     | .800  | 1   | 3    | 4     | 7.8  | 1  | 2  | 2  | 0   | 2   | 16  | 25.3 |
| Montana St.         | 11/19/2024 | *  | 35:23   | 10-22   | .455 | 0-2      | .000  | 2-3     | .667  | 4   | 3    | 7     | 7.6  | 3  | 0  | 0  | 0   | 3   | 22  | 24.6 |
| Pepperdine          | 11/22/2024 | *  | 34:09   | 6-12    | .500 | 1-2      | .500  | 7-9     | .778  | 2   | 1    | 3     | 6.8  | 2  | 2  | 0  | 0   | 0   | 20  | 23.8 |
| vs Butler           | 11/28/2024 | *  | 35:17   | 3-15    | .200 | 0-0      | .000  | 1-2     | .500  | 5   | 3    | 8     | 7.0  | 2  | 2  | 1  | 0   | 0   | 7   | 21.4 |
| vs UNLV             | 11/29/2024 | *  | 37:28   | 4-11    | .364 | 1-3      | .333  | 3-3     | 1.000 | 2   | 4    | 6     | 6.9  | 4  | 3  | 4  | 0   | 0   | 12  | 20.3 |
| at Iowa             | 12/03/2024 | *  | 38:37   | 9-17    | .529 | 1-2      | .500  | 0-0     | .000  | 3   | 2    | 5     | 6.7  | 1  | 4  | 1  | 0   | 0   | 19  | 20.1 |
| Illinois            | 12/06/2024 | *  | 41:43   | 11-20   | .550 | 2-4      | .500  | 3-6     | .500  | 2   | 4    | 6     | 6.6  | 3  | 1  | 0  | 2   | 1   | 27  | 20.8 |
| vs Georgia Tech     | 12/15/2024 | *  | 38:15   | 7-12    | .583 | 2-3      | .667  | 0-0     | .000  | 0   | 3    | 3     | 6.3  | 2  | 3  | 1  | 0   | 1   | 16  | 20.4 |
| DePaul              | 12/21/2024 | *  | 36:06   | 10-19   | .526 | 0-1      | .000  | 3-5     | .600  | 3   | 1    | 4     | 6.1  | 1  | 2  | 0  | 1   | 0   | 23  | 20.6 |
| Northeastern        | 12/29/2024 | *  | 33:37   | 6-13    | .462 | 1-5      | .200  | 3-6     | .500  | 1   | 1    | 2     | 5.8  | 2  | 1  | 3  | 0   | 0   | 16  | 20.2 |
| at Penn St.         | 01/02/2025 | *  | 38:41   | 5-13    | .385 | 0-3      | .000  | 8-10    | .800  | 2   | 3    | 5     | 5.7  | 2  | 2  | 3  | 0   | 1   | 18  | 20.1 |
| at Purdue           | 01/05/2025 | *  | 34:54   | 2-8     | .250 | 0-2      | .000  | 6-7     | .857  | 2   | 3    | 5     | 5.7  | 1  | 2  | 2  | 0   | 1   | 10  | 19.4 |
| Michigan St.        | 01/12/2025 | *  | 37:39   | 8-18    | .444 | 2-6      | .333  | 9-12    | .750  | 2   | 0    | 2     | 5.4  | 2  | 1  | 1  | 1   | 2   | 27  | 19.9 |
| Maryland            | 01/16/2025 | *  | 45:00   | 9-14    | .643 | 1-2      | .500  | 3-4     | .750  | 0   | 3    | 3     | 5.3  | 3  | 3  | 5  | 1   | 0   | 22  | 20.0 |
| at Michigan         | 01/19/2025 | *  | 44:59   | 5-17    | .294 | 1-3      | .333  | 9-12    | .750  | 2   | 4    | 6     | 5.3  | 3  | 0  | 4  | 0   | 0   | 20  | 20.0 |
| Indiana             | 01/22/2025 | *  | 35:41   | 7-11    | .636 | 2-3      | .667  | 2-2     | 1.000 | 3   | 3    | 6     | 5.4  | 4  | 1  | 3  | 1   | 0   | 18  | 19.9 |
| at Illinois         | 01/26/2025 | *  | 36:16   | 7-19    | .368 | 3-9      | .333  | 0-0     | .000  | 1   | 1    | 2     | 5.2  | 2  | 1  | 0  | 0   | 0   | 17  | 19.8 |
| Rutgers             | 01/29/2025 | *  | 40:00   | 5-16    | .313 | 1-3      | .333  | 5-7     | .714  | 2   | 8    | 10    | 5.4  | 2  | 2  | 3  | 0   | 0   | 16  | 19.6 |
| Wisconsin           | 02/01/2025 | *  | 40:00   | 6-18    | .333 | 1-5      | .200  | 2-3     | .667  | 1   | 6    | 7     | 5.5  | 2  | 2  | 2  | 0   | 2   | 15  | 19.4 |
| Southern California | 02/04/2025 | *  | 40:00   | 11-25   | .440 | 0-2      | .000  | 5-7     | .714  | 10  | 3    | 13    | 5.8  | 2  | 2  | 0  | 0   | 0   | 27  | 19.7 |
| at Washington       | 02/08/2025 | *  | 38:14   | 9-19    | .474 | 2-5      | .400  | 3-3     | 1.000 | 3   | 7    | 10    | 6.0  | 3  | 3  | 3  | 0   | 1   | 23  | 19.8 |
| at Oregon           | 02/11/2025 | *  | 38:44   | 7-18    | .389 | 0-1      | .000  | 2-5     | .400  | 3   | 3    | 6     | 6.0  | 3  | 2  | 2  | 0   | 1   | 16  | 19.7 |
| Nebraska            | 02/16/2025 | *  | 39:00   | 11-25   | .440 | 0-1      | .000  | 1-2     | .500  | 5   | 4    | 9     | 6.1  | 3  | 2  | 4  | 1   | 3   | 23  | 19.8 |
| at Ohio St.         | 02/20/2025 | *  | 32:52   | 7-15    | .467 | 0-3      | .000  | 4-4     | 1.000 | 0   | 5    | 5     | 6.1  | 2  | 0  | 3  | 0   | 0   | 18  | 19.7 |
| at Minnesota        | 02/25/2025 | *  | 34:06   | 11-20   | .550 | 3-5      | .600  | 4-5     | .800  | 2   | 3    | 5     | 6.0  | 3  | 1  | 3  | 0   | 1   | 29  | 20.1 |
| lowa                | 02/28/2025 | *  | 39:20   | 5-14    | .357 | 0-1      | .000  | 6-6     | 1.000 | 3   | 6    | 9     | 6.1  | 1  | 3  | 2  | 0   | 0   | 16  | 19.9 |
| UCLA                | 03/03/2025 | *  | 38:47   | 6-13    | .462 | 0-2      | .000  | 8-10    | .800  | 2   | 4    | 6     | 6.1  | 2  | 3  | 1  | 0   | 1   | 20  | 19.9 |
| at Maryland         | 03/08/2025 | *  | 38:24   | 8-19    | .421 | 1-5      | .200  | 11-11   | 1.000 | 2   | 5    | 7     | 6.2  | 4  | 1  | 4  | 1   | 0   | 28  | 20.2 |
| Totals              |            | 31 | 1163:48 | 232-497 | .467 | 32-91    | .352  | 130-174 | .747  | 74  | 117  | 191   | 6.2  | 72 | 53 | 64 | 8   | 23  | 626 | 20.2 |

| Games<br>Played | Minutes/<br>game | Points/<br>game | FG Pct | 3FG<br>Pct | FT Pct | Rebounds/<br>game | Assists/<br>game | Turnovers/<br>game | Assist/Turnover ratio | Steals/<br>game | Blocks/<br>game |
|-----------------|------------------|-----------------|--------|------------|--------|-------------------|------------------|--------------------|-----------------------|-----------------|-----------------|
| 31              | 37.5             | 20.2            | 46.7   | 35.2       | 74.7   | 6.2               | 1.7              | 2.1                | 0.8                   | 0.7             | 0.3             |

|         |      |       |           | Field G | oals | 3-Poi    | nt   | F-Thro  | ws   |     | Rebo | unds |     |       |    |    |     |     | Sco | ring |
|---------|------|-------|-----------|---------|------|----------|------|---------|------|-----|------|------|-----|-------|----|----|-----|-----|-----|------|
| SEASON  | TEAM | GP-GS | MIN/AVG   | FG-FGA  | FG%  | 3FG-3FGA | 3FG% | FT-FTA  | FT%  | OFF | DEF  | TOT  | AVG | PF-FO | Α  | TO | BLK | STL | PTS | AVG  |
| 2022-23 | NU   | 20-0  | 202/10.1  | 21-41   | .512 | 4-8      | .500 | 6-12    | .500 | 18  | 11   | 29   | 1.5 | 14-0  | 6  | 5  | 0   | 6   | 52  | 2.6  |
| 2023-24 | NU   | 34-11 | 885/26.0  | 124-252 | .492 | 13-48    | .271 | 39-50   | .780 | 46  | 99   | 145  | 4.3 | 59-1  | 36 | 24 | 6   | 18  | 300 | 8.8  |
| 2024-25 | NU   | 31-31 | 1164/37.5 | 232-497 | .467 | 32-91    | .352 | 130-174 | .747 | 74  | 117  | 191  | 6.2 | 72-0  | 53 | 64 | 8   | 23  | 626 | 20.2 |
| TOTA    | AL.  | 85-42 | 2251/26.5 | 377-790 | .477 | 49-147   | .333 | 175-236 | .742 | 138 | 227  | 365  | 4.3 | 145-1 | 95 | 93 | 14  | 47  | 978 | 11.5 |



26, at Nebraska (1/25/22) **FG** 

10, at Nebraska (1/25/22) **3PT FG** 

7, vs. Indiana (1/22/25) **FREE THROWS MADE** 

7, vs. Liberty (11/22/22) **REBOUNDS** 

11 (2x), last at Indiana (1/8/23) **ASSISTS** 

4 (5x), last vs. lowa (2/28/25) **STEALS** 

5 (2x), last at Michigan (1/19/25) **MINUTES** 

MINUTES 39 (2x), last vs. lowa (2/28/25)

2 (3x), last vs. Indiana (1/22/25)

#### **» SEASON HIGHS**

**POINTS** 

**BLOCKS** 

23 (4x), last vs. Nebraska (2/16/25) **FG** 

8 (3x), last at Oregon (2/11/25) **3PT FG** 

7, vs. Indiana (1/22/25) FREE THROWS MADE

4 (2x), last vs. UCLA (3/3/25) **REBOUNDS** 

7 (4x), last vs. UCLA (3/3/25)

**ASSISTS** 4 (2x), last vs. lowa (2/28/25)

STEALS 5, at Michigan (1/19/25) MINUTES

39, vs. lowa (2/28/25)

2, vs. Indiana (1/22/25)

#### » TRACKING Season Career

| 15 | 57 |
|----|----|
| 0  | 3  |
| 0  | 0  |
| 0  | 3  |
|    | 0  |

### 3 TY BERRY GR. · G · 6-3 · NEWTON, KS. / SUNRISE CHRISTIAN

#### » NEWS & NOTES

2024-25: 5th in Northwestern career history in 3-pointers ... Hit 5 3-pointers at lowa (12/3) ... Ranks 9th in school history in career 3-pointers ... Scored season-high 23 points and reached 1,000 career points vs. Northeastern (12/29) ... Scored 15 points off the bench vs. Maryland (1/16), his most since 2022 vs. lowa (19) ... Hit a career-high 7 threes against Indiana (1/22) ... Scored 20+ points in backto-back games for the first time in his career against Oregon (2/11) and Nebraska (2/16).

2023-24: Started 23 games before missing the remainder of the season due to injury ... Shot 43.3-percent from 3-point range (55-for-127) ... Alongside Boo Buie and Ryan Langborg, helped Northwestern become the first team in Big Ten history to have three players shoot at least 40-percent from 3-point range (minimum of five threes per game) ... Posted 21 points in the win over No. 1 Purdue (12/1) including tying for a team-high 7 points in 0T ... Notced first double-double of the season against Arizona State (12/20) ... Scored 22 points in a win over Michigan State (1/7) ... Scored all 14 points in 2nd half or 0T against Illinois (1/24).

**2022-23:** Ranked seventh in the Big Ten averaging 1.4 steals per game ... Third on the team in scoring ... Ranked second on the team in steals and third in rebounding ... Recorded first career double-double against Northern Illinois, tallying 11 points and a career-high 11 rebounds with three steals (11/11) ... Logged second double-double of the season by pouring in 13 points and tying a career-high of 11 rebounds in a win at No. 15 Indiana (1/8) ... Scored a career-high 26 points, with 23 points in the first half, on 10-of-17 shooting at Nebraska (1/25).

**2021-22:** Finished second on the team making 54 3-pointers ... Recorded the second-highest 3-point field goal percentage (38.8%) on the team ... Ranked fifth on the team in scoring ... Started the first 16 games of the season ... Made his first collegiate start scoring 13 points and totaling six rebounds against Eastern Illinois (11/9) ... Led the team with 23 points while grabbing six rebounds against Ohio State (1/9).

2020-21: Led the team among players with at least 20 three-point attempts shooting 36.5% from behind the arc

|                     |            |    |        | Tota    | I .  | 3-Pointe | ers  | Free th | irows |     | Rebo | unds | ;   |    |    |    |     |     |     |      |
|---------------------|------------|----|--------|---------|------|----------|------|---------|-------|-----|------|------|-----|----|----|----|-----|-----|-----|------|
| Opponent            | Date       | GS | MIN    | FG-FGA  | PCT  | 3FG-3FGA | PCT  | FT-FTA  | PCT   | OFF | DEF  | тот  | AVG | PF | Α  | то | BLK | STL | PTS | AVG  |
| Lehigh              | 11/04/2024 | *  | 20:53  | 4-7     | .571 | 2-4      | .500 | 0-0     | .000  | 0   | 2    | 2    | 2.0 | 3  | 0  | 1  | 0   | 2   | 10  | 10.0 |
| at Dayton           | 11/09/2024 | *  | 20:42  | 0-5     | .000 | 0-3      | .000 | 0-0     | .000  | 0   | 2    | 2    | 2.0 | 0  | 0  | 2  | 0   | 1   | 0   | 5.0  |
| UIC                 | 11/12/2024 | *  | 28:26  | 3-9     | .333 | 3-5      | .600 | 4-6     | .667  | 1   | 5    | 6    | 3.3 | 1  | 1  | 2  | 0   | 3   | 13  | 7.7  |
| Eastern III.        | 11/15/2024 | *  | 32:57  | 3-11    | .273 | 3-8      | .375 | 1-3     | .333  | 1   | 2    | 3    | 3.3 | 1  | 1  | 2  | 1   | 0   | 10  | 8.3  |
| Montana St.         | 11/19/2024 | *  | 32:44  | 3-7     | .429 | 2-5      | .400 | 0-0     | .000  | 1   | 4    | 5    | 3.6 | 1  | 1  | 1  | 1   | 0   | 8   | 8.2  |
| Pepperdine          | 11/22/2024 | *  | 10:34  | 0-3     | .000 | 0-1      | .000 | 0-0     | .000  | 0   | 2    | 2    | 3.3 | 2  | 1  | 2  | 0   | 1   | 0   | 6.8  |
| vs Butler           | 11/28/2024 | *  | 28:55  | 2-7     | .286 | 1-5      | .200 | 2-3     | .667  | 0   | 2    | 2    | 3.1 | 5  | 2  | 0  | 0   | 2   | 7   | 6.9  |
| vs UNLV             | 11/29/2024 | *  | 28:45  | 0-5     | .000 | 0-4      | .000 | 1-2     | .500  | 0   | 2    | 2    | 3.0 | 1  | 0  | 0  | 0   | 1   | 1   | 6.1  |
| at Iowa             | 12/03/2024 | *  | 29:13  | 6-12    | .500 | 5-9      | .556 | 3-4     | .750  | 0   | 1    | 1    | 2.8 | 4  | 4  | 1  | 0   | 2   | 20  | 7.7  |
| Illinois            | 12/06/2024 | *  | 23:48  | 0-3     | .000 | 0-2      | .000 | 0-0     | .000  | 0   | 1    | 1    | 2.6 | 4  | 0  | 0  | 0   | 0   | 0   | 6.9  |
| vs Georgia Tech     | 12/15/2024 | *  | 36:15  | 4-8     | .500 | 3-5      | .600 | 0-0     | .000  | 0   | 5    | 5    | 2.8 | 0  | 2  | 0  | 0   | 3   | 11  | 7.3  |
| DePaul              | 12/21/2024 | *  | 29:57  | 1-6     | .167 | 1-4      | .250 | 0-0     | .000  | 0   | 3    | 3    | 2.8 | 2  | 1  | 0  | 1   | 2   | 3   | 6.9  |
| Northeastern        | 12/29/2024 | *  | 32:03  | 8-10    | .800 | 5-7      | .714 | 2-2     | 1.000 | 2   | 1    | 3    | 2.8 | 2  | 2  | 0  | 0   | 3   | 23  | 8.2  |
| at Penn St.         | 01/02/2025 | *  | 14:13  | 1-6     | .167 | 1-6      | .167 | 0-0     | .000  | 0   | 1    | 1    | 2.7 | 4  | 1  | 0  | 0   | 0   | 3   | 7.8  |
| at Purdue           | 01/05/2025 | *  | 12:31  | 0-3     | .000 | 0-1      | .000 | 0-0     | .000  | 0   | 1    | 1    | 2.6 | 1  | 0  | 0  | 0   | 1   | 0   | 7.3  |
| Michigan St.        | 01/12/2025 | *  | 16:22  | 1-4     | .250 | 0-3      | .000 | 0-0     | .000  | 0   | 0    | 0    | 2.4 | 4  | 0  | 1  | 0   | 2   | 2   | 6.9  |
| Maryland            | 01/16/2025 |    | 32:34  | 5-13    | .385 | 3-8      | .375 | 2-2     | 1.000 | 1   | 2    | 3    | 2.5 | 1  | 2  | 1  | 0   | 0   | 15  | 7.4  |
| at Michigan         | 01/19/2025 |    | 37:32  | 5-12    | .417 | 2-8      | .250 | 0-0     | .000  | 0   | 7    | 7    | 2.7 | 3  | 0  | 0  | 0   | 5   | 12  | 7.7  |
| Indiana             | 01/22/2025 |    | 32:10  | 8-13    | .615 | 7-10     | .700 | 0-0     | .000  | 3   | 4    | 7    | 2.9 | 3  | 1  | 0  | 2   | 1   | 23  | 8.5  |
| at Illinois         | 01/26/2025 |    | 30:19  | 4-10    | .400 | 2-4      | .500 | 0-0     | .000  | 1   | 5    | 6    | 3.1 | 2  | 2  | 0  | 0   | 2   | 10  | 8.6  |
| Rutgers             | 01/29/2025 |    | 26:04  | 3-9     | .333 | 2-7      | .286 | 0-0     | .000  | 0   | 0    | 0    | 3.0 | 1  | 1  | 0  | 0   | 1   | 8   | 8.5  |
| Wisconsin           | 02/01/2025 | *  | 27:17  | 4-10    | .400 | 4-8      | .500 | 2-2     | 1.000 | 0   | 4    | 4    | 3.0 | 4  | 1  | 1  | 0   | 1   | 14  | 8.8  |
| Southern California | 02/04/2025 | *  | 32:20  | 3-13    | .231 | 2-8      | .250 | 1-1     | 1.000 | 1   | 5    | 6    | 3.1 | 3  | 3  | 2  | 0   | 1   | 9   | 8.8  |
| at Washington       | 02/08/2025 | *  | 34:11  | 6-12    | .500 | 2-7      | .286 | 0-0     | .000  | 0   | 3    | 3    | 3.1 | 2  | 0  | 0  | 0   | 2   | 14  | 9.0  |
| at Oregon           | 02/11/2025 | *  | 38:14  | 8-10    | .800 | 4-5      | .800 | 3-3     | 1.000 | 0   | 2    | 2    | 3.1 | 3  | 0  | 1  | 0   | 0   | 23  | 9.6  |
| Nebraska            | 02/16/2025 | *  | 35:42  | 7-18    | .389 | 6-15     | .400 | 3-3     | 1.000 | 1   | 1    | 2    | 3.0 | 4  | 2  | 3  | 0   | 0   | 23  | 10.1 |
| at Ohio St.         | 02/20/2025 | *  | 38:08  | 6-12    | .500 | 0-4      | .000 | 3-3     | 1.000 | 2   | 4    | 6    | 3.1 | 3  | 1  | 1  | 0   | 1   | 15  | 10.3 |
| at Minnesota        | 02/25/2025 | *  | 31:15  | 3-7     | .429 | 2-4      | .500 | 1-1     | 1.000 | 0   | 7    | 7    | 3.3 | 1  | 3  | 1  | 0   | 0   | 9   | 10.2 |
| Iowa                | 02/28/2025 | *  | 38:50  | 3-8     | .375 | 2-6      | .333 | 0-0     | .000  | 1   | 5    | 6    | 3.4 | 1  | 4  | 0  | 0   | 2   | 8   | 10.1 |
| UCLA                | 03/03/2025 | *  | 34:28  | 7-13    | .538 | 4-9      | .444 | 4-4     | 1.000 | 0   | 7    | 7    | 3.5 | 4  | 2  | 2  | 0   | 3   | 22  | 10.5 |
| at Maryland         | 03/08/2025 | *  | 35:17  | 3-7     | .429 | 2-4      | .500 | 2-4     | .500  | 1   | 0    | 1    | 3.4 | 3  | 2  | 0  | 0   | 0   | 10  | 10.5 |
| Totals              |            | 26 | 902:40 | 111-273 | .407 | 70-179   | .391 | 34-43   | .791  | 16  | 90   | 106  | 3.4 | 73 | 40 | 24 | 5   | 42  | 326 | 10.5 |

| I | Games  | Minutes/ | Points/ | FG Pct | 3FG  | FT Pct  | Rebounds/ | Assists/ | Turnovers/ | Assist/Turnover | Steals/ | Blocks/ |
|---|--------|----------|---------|--------|------|---------|-----------|----------|------------|-----------------|---------|---------|
| L | Played | game     | game    | ru PCL | Pct  | I I FCC | game      | game     | game       | ratio           | game    | game    |
| ſ | 31     | 29.1     | 10.5    | 40.7   | 39.1 | 79.1    | 3.4       | 1.3      | 0.8        | 1.7             | 1.4     | 0.2     |

|         |      |        |           | Field Go | als  | 3-Poi    | nt   | F-Thro  | ws   |     | Rebo | unds |     |       |     |     |     |     | Scor | ing  |
|---------|------|--------|-----------|----------|------|----------|------|---------|------|-----|------|------|-----|-------|-----|-----|-----|-----|------|------|
| SEASON  | TEAM | GP-GS  | MIN/AVG   | FG-FGA   | FG%  | 3FG-3FGA | 3FG% | FT-FTA  | FT%  | OFF | DEF  | TOT  | AVG | PF-FO | Α   | то  | BLK | STL | PTS  | AVG  |
| 2020-21 | NU   | 22-0   | 320/14.5  | 37-92    | .402 | 23-63    | .365 | 15-25   | .600 | 4   | 29   | 33   | 1.5 | 24-0  | 19  | 11  | 3   | 18  | 112  | 5.1  |
| 2021-22 | NU   | 31-16  | 688/22.2  | 78-201   | .388 | 54-139   | .388 | 20-30   | .667 | 4   | 66   | 70   | 2.3 | 59-1  | 34  | 21  | 4   | 21  | 230  | 7.4  |
| 2022-23 | NU   | 34-34  | 962/28.3  | 95-278   | .342 | 50-172   | .291 | 48-59   | .814 | 27  | 135  | 162  | 4.8 | 70-1  | 37  | 28  | 5   | 47  | 288  | 8.5  |
| 2023-24 | NU   | 23-23  | 686/29.8  | 89-198   | .449 | 55-127   | .433 | 34-38   | .895 | 12  | 78   | 90   | 3.9 | 49-0  | 33  | 26  | 0   | 31  | 267  | 11.6 |
| 2024-25 | NU   | 31-26  | 903/29.1  | 111-273  | .407 | 70-179   | .391 | 34-43   | .791 | 16  | 90   | 106  | 3.4 | 73-1  | 40  | 24  | 5   | 42  | 326  | 10.5 |
| TOTA    | AL   | 141-99 | 3558/25.2 | 410-1042 | .393 | 252-680  | .371 | 151-195 | .774 | 63  | 398  | 461  | 3.3 | 275-3 | 163 | 110 | 17  | 159 | 1223 | 8.7  |



#### **» CAREER HIGHS**

**POINTS** 

2 (2x), last at Purdue (1/5/25) FG

1 (2x), last at Purdue (1/5/25)

3PT FG

N/A

**FREE THROWS MADE** 

N/A

**REBOUNDS** 

4, vs. Lehigh (11/5/24)

**ASSISTS** 

N/A

**STEALS** 

N/A

**MINUTES** 7, vs. Lehigh (11/5/24)

**BLOCKS** 

N/A

### 4 BLAKE BARKLEY R-FY. · F · 6-7 · MORGANTOWN, W.VA. / PUTNAM SCIENCE ACADEMY (CONN.)

#### **» NEWS & NOTES**

2024-25: Played in first career game and scored in the season opener against Lehigh (11/4) ... Played end of first half minutes in back-to-back Big Ten games against Maryland (1/16) and at Michigan (1/19).

2023-24: Did not see game action and redshirted.

PRIOR TO NORTHWESTERN: Rated as a three-star prospect by 247Sports ... Played postgrad year at Putnam Science Academy in Connecticut ... At PSA, helped secure the Mustangs' fourth National Prep championship and second straight title ... Before Putnam Science, prepped at University High School in West Virginia and Scotland Campus in Pennsylvania ... Named OVAC First-Team All-Conference at University ... Competed on the Adidas 3SSB circuit in 2022, averaging 13.5 points and 8.2 rebounds per game.

PERSONAL: Son of Mike and Sara Barkley.

|             |            |    |       | Tot    | al    | 3-Point  | ers  | Free th | rows |     | Rebo | und | 5   |    |   |    |     |     |     |     |
|-------------|------------|----|-------|--------|-------|----------|------|---------|------|-----|------|-----|-----|----|---|----|-----|-----|-----|-----|
| Opponent    | Date       | GS | MIN   | FG-FGA | PCT   | 3FG-3FGA | PCT  | FT-FTA  | PCT  | OFF | DEF  | тот | AVG | PF | Α | то | BLK | STL | PTS | AVG |
| Lehigh      | 11/04/2024 |    | 07:05 | 1-4    | .250  | 0-1      | .000 | 0-0     | .000 | 1   | 3    | 4   | 4.0 | 0  | 0 | 0  | 0   | 0   | 2   | 2.0 |
| at Purdue   | 01/05/2025 |    | 03:05 | 1-1    | 1.000 | 0-0      | .000 | 0-0     | .000 | 0   | 0    | 0   | 2.0 | 0  | 0 | 0  | 0   | 0   | 2   | 2.0 |
| Maryland    | 01/16/2025 |    | 02:14 | 0-0    | .000  | 0-0      | .000 | 0-0     | .000 | 0   | 0    | 0   | 1.3 | 2  | 0 | 0  | 0   | 0   | 0   | 1.3 |
| at Michigan | 01/19/2025 |    | 00:26 | 0-0    | .000  | 0-0      | .000 | 0-0     | .000 | 0   | 0    | 0   | 1.0 | 1  | 0 | 0  | 0   | 0   | 0   | 1.0 |
| Totals      |            | 0  | 12:50 | 2-5    | .400  | 0-1      | .000 | 0-0     | .000 | 1   | 3    | 4   | 1.0 | 3  | 0 | 0  | 0   | 0   | 4   | 1.0 |

#### **Player Averages**

| Games<br>Played | Minutes/<br>game | Points/<br>game | FG Pct | 3FG<br>Pct | FT<br>Pct | Rebounds/<br>game | Assists/<br>game | Turnovers/<br>game | Assist/Turnover ratio | Steals/<br>game | Blocks/<br>game |
|-----------------|------------------|-----------------|--------|------------|-----------|-------------------|------------------|--------------------|-----------------------|-----------------|-----------------|
| 4               | 3.2              | 1.0             | 40.0   | 0.0        | 0.0       | 1.0               | 0.0              | 0.0                | 0.0                   | 0.0             | 0.0             |

#### **» SEASON HIGHS**

**POINTS** 

2 (2x), last at Purdue (1/5/25)

FG

1 (2x), last at Purdue (1/5/25)

3PT FG

N/A

**FREE THROWS MADE** 

N/A

**REBOUNDS** 

4, vs. Lehigh (11/5/24)

**ASSISTS** 

N/A **STEALS** 

N/A

**MINUTES** 

7, vs. Lehigh (11/5/24)

**BLOCKS** 

N/A

#### » TRACKING Season Career

| 10+ points     | 0 | 0 |
|----------------|---|---|
| 10+ rebounds   | 0 | 0 |
| 5+ assists     | 0 | 0 |
| Double-doubles | 0 | 0 |

|               |      |       |         | Field G | ioals | 3-Poi    | nt   | F-Thr  | ows  | F   | Rebo | unds    |            |         | Scoring |
|---------------|------|-------|---------|---------|-------|----------|------|--------|------|-----|------|---------|------------|---------|---------|
| <b>SEASON</b> | TEAM | GP-GS | MIN/AVG | FG-FGA  | FG%   | 3FG-3FGA | 3FG% | FT-FTA | FT%  | OFF | DEF  | TOT AVG | PF-FO A TO | BLK STL | PTS AVG |
| 2024-25       | NU   | 4-0   | 13/3.2  | 2-5     | .400  | 0-1      | .000 | 0-0    | .000 | 1   | 3    | 4 1.0   | 3-0 0 0    | 0 0     | 4 1.0   |
| TOTA          | ٩L   | 4-0   | 13/3.2  | 2-5     | .400  | 0-1      | .000 | 0-0    | .000 | 1   | 3    | 4 1.0   | 3-0 0 0    | 0 0     | 4 1.0   |



25, at UNCW (2/23/23)! **FG** 

9, at UNCW (2/23/23)! **3PT FG** 

1 (18x), last vs. Drexel (3/10/24)! **FREE THROWS MADE** 

10, vs. Norfolk State (12/13/23)! **REBOUNDS** 

9 (2x), last vs. NC A&T (2/11/23)! ASSISTS

5 (2x), last vs. Bryant (12/9/23)! **STEALS** 

2 (2x), last vs. Norfolk State (12/13/23)! **MINUTES** 

MINUTES 38, at Army (12/17/23)!

4 (2x), last vs. UNCW (1/27/24)!

#### » SEASON HIGHS

**POINTS** 

BLOCKS

8 (2x), last vs. USC (2/4/25) **FG** 

3 (2x), last vs. UCLA (3/3/25) **3PT FG** 

N/A

FREE THROWS MADE

4, vs. USC (2/4/25) **REBOUNDS** 

6, vs. Nebraska (2/16/25)

ASSISTS

1 (4x), last vs. Wisconsin (2/1/25) **STEALS** 

1 (2x), last at Oregon (2/11/25)

MINUTES 19, vs. Maryland (1/16/25)

BLOCKS 3, vs. Maryland (1/16/25)

! at Stony Brook

### » TRACKING Season Career

 10+ points
 0
 40

 10+ rebounds
 0
 0

 5+ assists
 0
 0

 Double-doubles
 0
 0

#### 5 KEENAN FITZMORRIS 6TH · C · 7-0 · OVERLAND PARK, KAN / NEW HAMPTON SCHOOL (N.H.) / STONY BROOK

#### » NEWS & NOTES

2024-25: Registered a season-high 3 blocks in a season-high 19 minutes against Maryland (1/16) ... Set benchmarks in a Northwestern jersey with 8 points and 3 rebounds at Illinois (1/26) ... Scored 8 points off the bench in a win over USC (2/4) ... Pulled down a season-high 6 rebounds against Nebraska (2/16).

**2023-24 (AT STONY BROOK):** CAA All-Tournament Team ... Ranked 8th in CAA in blocks per game ... Led the nation in free throw percentage by a 7-footer (min. 125 attempts) ... One of three 7-footers in the country to shoot over 75% at the free throw line and score over 10 points per game ... Over 2022-23 and 2023-24 seasons shot 75.1% from the free throw line, the best percentage by a 7-footer (min 200 attempts).

2022-23 (AT STONY BROOK): Played in a then career-high 33 games ... Scored in double figures 18 times.

2021-22 (AT STANFORD): Missed the season due to injry ... Pac-12 Academic Honor Roll ... NABC Honors Court.

2020-21 (AT STANFORD): Pac-12 Academic Honor Roll ... NABC Honors Court.

2019-20 (AT STANFORD): Pac-12 Academic Honor Roll.

2018-19 (AT STANFORD): Redshirted ... Pac-12 Academic Honor Roll.

HIGH SCHOOL: Rated as the No. 15 center in the country according to 247Sports and the No. 13 center by Rivals.

**PERSONAL:** Oldest player on Northwestern's team at 25 years old ... Holds a psychology degree from Stanford and an MBA from Stony Brook ... Sister Audriana played volleyball at Stanford and Arkansas.

|                     |            |    |        | Tot    | al    | 3-Pointe | ers  | Free ti | hrows | F   | Rebo | unds | 6   |    |   |      |       |      |     |     |
|---------------------|------------|----|--------|--------|-------|----------|------|---------|-------|-----|------|------|-----|----|---|------|-------|------|-----|-----|
| Opponent            | Date       | GS | MIN    | FG-FGA | PCT   | 3FG-3FGA | PCT  | FT-FTA  | PCT   | OFF | DEF  | тот  | AVG | PF | Α | то і | BLK S | TL I | PTS | AVG |
| Lehigh              | 11/04/2024 |    | 08:28  | 1-4    | .250  | 0-0      | .000 | 0-0     | .000  | 1   | 0    | 1    | 1.0 | 3  | 1 | 1    | 1     | 0    | 2   | 2.0 |
| Pepperdine          | 11/22/2024 |    | 02:45  | 1-1    | 1.000 | 0-0      | .000 | 0-0     | .000  | 0   | 0    | 0    | 0.5 | 0  | 0 | 0    | 0     | 0    | 2   | 2.0 |
| at Iowa             | 12/03/2024 |    | 00:01  | 0-0    | .000  | 0-0      | .000 | 0-0     | .000  | 0   | 0    | 0    | 0.3 | 0  | 0 | 0    | 0     | 0    | 0   | 1.3 |
| at Purdue           | 01/05/2025 |    | 08:47  | 0-0    | .000  | 0-0      | .000 | 0-0     | .000  | 0   | 0    | 0    | 0.3 | 1  | 1 | 0    | 2     | 1    | 0   | 1.0 |
| Michigan St.        | 01/12/2025 |    | 18:14  | 0-0    | .000  | 0-0      | .000 | 1-2     | .500  | 1   | 0    | 1    | 0.4 | 1  | 0 | 1    | 1     | 0    | 1   | 1.0 |
| Maryland            | 01/16/2025 |    | 18:46  | 0-0    | .000  | 0-0      | .000 | 0-0     | .000  | 2   | 0    | 2    | 0.7 | 2  | 0 | 0    | 3     | 0    | 0   | 0.8 |
| at Michigan         | 01/19/2025 |    | 06:59  | 0-0    | .000  | 0-0      | .000 | 0-0     | .000  | 0   | 0    | 0    | 0.6 | 4  | 0 | 0    | 2     | 0    | 0   | 0.7 |
| Indiana             | 01/22/2025 |    | 06:37  | 0-0    | .000  | 0-0      | .000 | 0-0     | .000  | 0   | 1    | 1    | 0.6 | 1  | 0 | 0    | 0     | 0    | 0   | 0.6 |
| at Illinois         | 01/26/2025 |    | 14:07  | 3-4    | .750  | 0-0      | .000 | 2-2     | 1.000 | 1   | 2    | 3    | 0.9 | 2  | 1 | 0    | 0     | 0    | 8   | 1.4 |
| Rutgers             | 01/29/2025 |    | 05:57  | 1-1    | 1.000 | 0-0      | .000 | 0-0     | .000  | 0   | 1    | 1    | 0.9 | 3  | 0 | 0    | 0     | 0    | 2   | 1.5 |
| Wisconsin           | 02/01/2025 |    | 10:33  | 1-1    | 1.000 | 0-0      | .000 | 0-0     | .000  | 0   | 0    | 0    | 8.0 | 1  | 1 | 0    | 1     | 0    | 2   | 1.5 |
| Southern California | 02/04/2025 |    | 09:03  | 2-3    | .667  | 0-0      | .000 | 4-4     | 1.000 | 3   | 0    | 3    | 1.0 | 1  | 0 | 0    | 0     | 0    | 8   | 2.1 |
| at Washington       | 02/08/2025 |    | 11:29  | 2-3    | .667  | 0-0      | .000 | 0-0     | .000  | 0   | 0    | 0    | 0.9 | 3  | 0 | 0    | 0     | 0    | 4   | 2.2 |
| at Oregon           | 02/11/2025 |    | 16:40  | 1-1    | 1.000 | 0-0      | .000 | 0-0     | .000  | 0   | 1    | 1    | 0.9 | 0  | 0 | 0    | 1     | 1    | 2   | 2.2 |
| Nebraska            | 02/16/2025 |    | 11:58  | 2-2    | 1.000 | 0-0      | .000 | 0-0     | .000  | 4   | 2    | 6    | 1.3 | 2  | 1 | 1    | 0     | 0    | 4   | 2.3 |
| at Ohio St.         | 02/20/2025 |    | 09:07  | 1-3    | .333  | 0-0      | .000 | 2-2     | 1.000 | 1   | 0    | 1    | 1.3 | 1  | 0 | 1    | 0     | 0    | 4   | 2.4 |
| at Minnesota        | 02/25/2025 |    | 07:28  | 0-0    | .000  | 0-0      | .000 | 0-0     | .000  | 0   | 0    | 0    | 1.2 | 1  | 0 | 0    | 1     | 0    | 0   | 2.3 |
| lowa                | 02/28/2025 |    | 08:35  | 1-2    | .500  | 0-0      | .000 | 0-0     | .000  | 0   | 2    | 2    | 1.2 | 1  | 1 | 0    | 2     | 0    | 2   | 2.3 |
| UCLA                | 03/03/2025 |    | 08:02  | 3-4    | .750  | 0-0      | .000 | 0-0     | .000  | 0   | 0    | 0    | 1.2 | 3  | 0 | 0    | 0     | 0    | 6   | 2.5 |
| at Maryland         | 03/08/2025 |    | 07:14  | 0-1    | .000  | 0-0      | .000 | 0-0     | .000  | 0   | 1    | 1    | 1.2 | 1  | 0 | 1    | 1     | 0    | 0   | 2.4 |
| Totals              |            | 0  | 190:50 | 19-30  | .633  | 0-0      | .000 | 9-10    | .900  | 13  | 10   | 23   | 1.2 | 31 | 6 | 5    | 15    | 2    | 47  | 2.4 |

| Games<br>Played | Minutes/<br>game | Points/<br>game | FG Pct | 3FG<br>Pct | FT Pct | Rebounds/<br>game | Assists/<br>game | Turnovers/<br>game | Assist/Turnover ratio | Steals/<br>game | Blocks/<br>game |
|-----------------|------------------|-----------------|--------|------------|--------|-------------------|------------------|--------------------|-----------------------|-----------------|-----------------|
| 20              | 9.5              | 2.4             | 63.3   | 0.0        | 90.0   | 1.2               | 0.3              | 0.3                | 1.2                   | 0.1             | 0.8             |

|          |       |        |           | Field G | oals | 3-Poii   | nt   | F-Thro  | ws   |     | Rebo | unds |     |       |    |     |     |     | Sco | ring |
|----------|-------|--------|-----------|---------|------|----------|------|---------|------|-----|------|------|-----|-------|----|-----|-----|-----|-----|------|
| SEASON   | TEAM  | GP-GS  | MIN/AVG   | FG-FGA  | FG%  | 3FG-3FGA | 3FG% | FT-FTA  | FT%  | OFF | DEF  | TOT  | AVG | PF-FO | Α  | то  | BLK | STL | PTS | AVG  |
| 2019-20  | Stan  | 13-0   | 25/1.9    | 3-11    | .273 | 0-4      | .000 | 0-1     | .000 | 3   | 4    | 7    | 0.5 | 7-0   | 0  | 5   | 0   | 0   | 6   | 0.5  |
| 2020-21  | Stan  | 5-0    | 9/1.8     | 0-2     | .000 | 0-1      | .000 | 0-0     | .000 | 0   | 1    | 1    | 0.2 | 0-0   | 0  | 0   | 0   | 0   | 0   | 0.0  |
| 2022-23  | SBU   | 33-29  | 852/25.8  | 123-230 | .535 | 9-32     | .281 | 67-92   | .728 | 54  | 74   | 128  | 3.9 | 54-0  | 42 | 57  | 31  | 7   | 322 | 9.8  |
| 2023-24  | SBU   | 35-11  | 865/24.7  | 137-269 | .509 | 9-27     | .333 | 99-129  | .767 | 72  | 82   | 154  | 4.4 | 73-1  | 35 | 50  | 37  | 9   | 382 | 10.9 |
| 2024-25  | NU    | 20-0   | 191/9.5   | 19-30   | .633 | 0-0      | .000 | 9-10    | .900 | 13  | 10   | 23   | 1.2 | 31-0  | 6  | 5   | 15  | 2   | 47  | 2.4  |
| TOTAL FO | OR NU | 20-0   | 191/9.5   | 19-30   | .633 | 0-0      | .000 | 9-10    | .900 | 13  | 10   | 23   | 1.2 | 31-0  | 6  | 5   | 15  | 2   | 47  | 2.4  |
| TOTA     | AL    | 106-40 | 1942/18.3 | 282-542 | .520 | 18-64    | .281 | 175-232 | .754 | 142 | 171  | 313  | 3.0 | 165-1 | 83 | 117 | 83  | 18  | 757 | 7.1  |



7, at Washington (2/8/25) FG 3, at Oregon (2/11/25)

3PT FG

3, at Minnesota (2/25/25) **FREE THROWS MADE** 

2, at Washington (2/8/25)

**REBOUNDS** 

6, vs. UCLA (3/3/25)

**ASSISTS** 

7. vs. UCLA (3/3/25) **STEALS** 

3, vs. Rhode Island (11/18/23) **MINUTES** 

26, at Washington (2/8/25)

**BLOCKS** N/A

#### **» SEASON HIGHS POINTS**

7, at Washington (2/8/25)

3, at Oregon (2/11/25)

3PT FG

2, at Minnesota (2/25/25)

**FREE THROWS MADE** 

2, at Washington (2/8/25)

**REBOUNDS** 

6, vs. UCLA (3/3/25)

**ASSISTS** 

7. vs. UCLA (3/3/25) **STEALS** 

1 (3x), last vs. UCLA (3/3/25)

**MINUTES** 

26, at Washington (2/8/25) **BLOCKS** 

N/A

#### » TRACKING Season Career

| " IIIIIIII    | ocuson | oui cc |
|---------------|--------|--------|
| 10+ points    | 0      | 0      |
| 10+ rebounds  | 0      | 0      |
| 5+ assists    | 2      | 2      |
| Double-double | s 0    | 0      |
|               |        |        |

### 11 JORDAN CLAYTON SO. · G · 6-2 · MEDFORD, MASS. / BRADFORD CHRISTIAN ACADEMY

#### **» NEWS & NOTES**

2024-25: Planned to redshirt this season, but due to injuries to Brooks Barnhizer and Jalen Leach elected to remove redshirt and play against Washington (2/8) ... Earned his first career start against the Huskies and scored 7 points with 5 assists without a turnover ... Sec a career-high with seven assists in the home finale against UCLA (3/3/25).

2023-24: Played in most games off the bench by a Northwestern first-year since Ryan Greer in 2018-19.

PRIOR TO NORTHWESTERN: Rated a three-star prospect by 247Sports and ranked the No. 3 player in Massachusetts and No. 28 point guard in the nation ... As a junior averaged 12 points, 5.0 assists and 4.0 rebounds last year and was named All-NEPSAC Class AA ... Helped the Sentinels reach the championship game ... Played AAU ball for Mass Rivals, helping the team to a 15-4 record in the Adidas 3SSSB circuit.

|               |            |    |        | Tota   | al   | 3-Pointe | ers  | Free t | hrows | I   | Rebo | und | 5   |    |    |    |     |     |     |     |
|---------------|------------|----|--------|--------|------|----------|------|--------|-------|-----|------|-----|-----|----|----|----|-----|-----|-----|-----|
| Opponent      | Date       | GS | MIN    | FG-FGA | PCT  | 3FG-3FGA | PCT  | FT-FTA | PCT   | OFF | DEF  | тот | AVG | PF | Α  | то | BLK | STL | PTS | AVG |
| at Washington | 02/08/2025 | *  | 26:01  | 2-7    | .286 | 1-5      | .200 | 2-2    | 1.000 | 0   | 1    | 1   | 1.0 | 0  | 5  | 0  | 0   | 1   | 7   | 7.0 |
| at Oregon     | 02/11/2025 | *  | 15:05  | 3-7    | .429 | 0-2      | .000 | 0-0    | .000  | 0   | 2    | 2   | 1.5 | 0  | 0  | 4  | 0   | 0   | 6   | 6.5 |
| Nebraska      | 02/16/2025 | *  | 21:08  | 0-3    | .000 | 0-0      | .000 | 0-0    | .000  | 0   | 2    | 2   | 1.7 | 2  | 2  | 1  | 0   | 0   | 0   | 4.3 |
| at Ohio St.   | 02/20/2025 | *  | 11:03  | 0-2    | .000 | 0-1      | .000 | 0-0    | .000  | 0   | 3    | 3   | 2.0 | 3  | 2  | 1  | 0   | 0   | 0   | 3.3 |
| at Minnesota  | 02/25/2025 | *  | 20:31  | 2-4    | .500 | 2-3      | .667 | 0-0    | .000  | 0   | 0    | 0   | 1.6 | 2  | 3  | 1  | 0   | 1   | 6   | 3.8 |
| Iowa          | 02/28/2025 | *  | 15:14  | 1-4    | .250 | 1-3      | .333 | 0-0    | .000  | 0   | 1    | 1   | 1.5 | 4  | 0  | 0  | 0   | 0   | 3   | 3.7 |
| UCLA          | 03/03/2025 | *  | 20:39  | 0-3    | .000 | 0-2      | .000 | 0-0    | .000  | 0   | 6    | 6   | 2.1 | 2  | 7  | 1  | 0   | 1   | 0   | 3.1 |
| at Maryland   | 03/08/2025 | *  | 16:31  | 2-5    | .400 | 0-2      | .000 | 0-0    | .000  | 0   | 1    | 1   | 2.0 | 3  | 1  | 0  | 0   | 1   | 4   | 3.3 |
| Totals        |            | 8  | 146:13 | 10-35  | .286 | 4-18     | .222 | 2-2    | 1.000 | 0   | 16   | 16  | 2.0 | 16 | 20 | 8  | 0   | 4   | 26  | 3.3 |

| Games<br>Played | Minutes/<br>game | Points/<br>game | FG Pct | 3FG<br>Pct | FT Pct | Rebounds/<br>game | Assists/<br>game | Turnovers/<br>game | Assist/Turnover ratio | Steals/<br>game | Blocks/<br>game |
|-----------------|------------------|-----------------|--------|------------|--------|-------------------|------------------|--------------------|-----------------------|-----------------|-----------------|
| 8               | 18.3             | 3.3             | 28.6   | 22.2       | 100.0  | 2.0               | 2.5              | 1.0                | 2.5                   | 0.5             | 0.0             |

|         |      |       |          | Field G | ioals | 3-Poii   | nt   | F-Th   | ows   |     | Rebo | und | 5   |       |    |    |     |     | Sco | ring |
|---------|------|-------|----------|---------|-------|----------|------|--------|-------|-----|------|-----|-----|-------|----|----|-----|-----|-----|------|
| SEASON  | TEAM | GP-GS | MIN/AVG  | FG-FGA  | FG%   | 3FG-3FGA | 3FG% | FT-FTA | FT%   | OFF | DEF  | TOT | AVG | PF-FO | Α  | то | BLK | STL | PTS | AVG  |
| 2023-24 | NU   | 28-0  | 202/7.2  | 4-23    | .174  | 1-12     | .083 | 0-0    | .000  | 1   | 14   | 15  | 0.5 | 24-0  | 11 | 10 | 0   | 6   | 9   | 0.3  |
| 2024-25 | NU   | 8-8   | 146/18.3 | 10-35   | .286  | 4-18     | .222 | 2-2    | 1.000 | 0   | 16   | 16  | 2.0 | 16-0  | 20 | 8  | 0   | 4   | 26  | 3.3  |
| TOTA    | λL   | 36-8  | 349/9.7  | 14-58   | .241  | 5-30     | .167 | 2-2    | 1.000 | 1   | 30   | 31  | 0.9 | 40-0  | 31 | 18 | 0   | 10  | 35  | 1.0  |



24 (2x), last vs. Butler (11/28/24) FG

9 (4x), last vs. DePaul (12/21/24) 3PT FG

5, vs. Penn State (3/1/23) **FREE THROWS MADE** 

10 (3x), last at Michigan (1/19/25) **REBOUNDS** 

14 (2x), last vs. Wisconsin (3/15/24) **ASSISTS** 

8. at Penn State (1/2/25)

**STEALS** 6, vs. Indiana (1/22/25)

MINUTES

45 (2x), last vs. Illinois (12/6/24) **BLOCKS** 

3 (3x), last at Purdue (1/5/25)

#### **» SEASON HIGHS**

**POINTS** 

24, vs. Butler (11/28/24) FG

9 (2x), last vs. DePaul (12/21/24) 3PT FG

4, vs. UNLV (11/29/24) **FREE THROWS MADE** 10, at Michigan (1/19/25)

12, vs. DePaul (12/21/24)

**ASSISTS** 

**REBOUNDS** 

8, at Penn State (1/2/25) **STEALS** 

6, vs. Indiana (1/22/25)

**MINUTES** 

45, vs. Illinois (12/6/24)

BLOCKS

3 (3x), last at Purdue (1/5/25)

#### » TRACKING Season Career

10+ points 15 55 9 21 10+ rebounds 12 5+ assists 8 Double-doubles 9 21

#### 13 BROOKS BARNHIZER SR. · G · 6 · 6 · LAFAYETTE. IND. / JEFFERSON HS

#### » NEWS & NOTES

2024-25: Named to the Arizona Tip-Off all-tournament team after recording a double-double against UNLV (11/29) ... 5 DD in 7 games played this season ... First Big Ten guard to record seven straight double-doubles in at least 30 seasons ... Named Fisher-McGrath MVP against DePaul (12/21) ... First Big Ten player since at least 1996-97 to post 22 points, 10 boards, 7 assists, 5 boards vs. Northeastern (12/29) ... Became the 42nd player in program history to reach 1,000 career points against Maryland (1/16) ... Posted 21 points, 8 rebounds, 6 assists, 6 steals against Indiana (1/22), the first Big Ten player to post those numbers in a conference game since at least 1996-97.

2023-24: All-Big Ten Third Team ... Big Ten All-Defensive Team ... Academic All-Big Ten ... Recorded 10 double-doubles on the season, ranking fourth in the Big Ten and third in Northwestern single-season history ... Was the only guard in the Big Ten to record 10 points/rebounds double-doubles ... Pulled down 255 total rebounds, the most by a Wildcat since Evan Eschmeyer had 292 in 1998-99, and the most by a guard in program history ... Ranked 5th in the Big Ten in steals, 7th in rebounding, and 13th in scoring ... Finished 2nd in the Big Ten in minutes per game ... Notched 61 steals on the season, the sixth-highest single season mark in school history ... Was the only player in the Big Ten to average 14+ points, 7+ rebounds, and 1.5+ steals per game and the first Big Ten player since Wisconsin's Ethan Happ in 2017-18 ... Became the first Big Ten player to average 6.2 defensive rebounds, 1.8 steals, and 0.8 blocks per game since Michigan State's Draymond Green in 2010-11 ... Tallied a career-high 24 points at Nebraska, becoming the only NU player to post 24+ points, 4+ rebounds, 4+ assists and 4+ steals in the same game since at least 1996-97 (1/20).

2022-23: Academic All-Big Ten ... Scored in double-figures in eight of the final 11 games of the season

PRIOR TO NORTHWESTERN: Ranked No. 5 player in Indiana by 247sports.com ... Earned 6 varsity letters, played as a 7th grader in Alabama. PERSONAL: Dad Mark played basketball at Purdue and Auburn and coached him in HS ... Mother Heidi played softball at Auburn.

|                 | -          |    |        | Tota    | ı    | 3-Point  | ers  | Free t | hrows |     | Rebo | unds | ;    |    |    |    |     |     |     |      |
|-----------------|------------|----|--------|---------|------|----------|------|--------|-------|-----|------|------|------|----|----|----|-----|-----|-----|------|
| Opponent        | Date       | GS | MIN    | FG-FGA  | PCT  | 3FG-3FGA | PCT  | FT-FTA | PCT   | OFF | DEF  | тот  | AVG  | PF | Α  | то | BLK | STL | PTS | AVG  |
| Montana St.     | 11/19/2024 | *  | 28:00  | 9-15    | .600 | 1-2      | .500 | 1-1    | 1.000 | 3   | 7    | 10   | 10.0 | 4  | 4  | 3  | 1   | 3   | 20  | 20.0 |
| Pepperdine      | 11/22/2024 | *  | 30:57  | 4-12    | .333 | 0-3      | .000 | 5-6    | .833  | 0   | 6    | 6    | 8.0  | 0  | 4  | 1  | 1   | 3   | 13  | 16.5 |
| vs Butler       | 11/28/2024 | *  | 38:20  | 7-15    | .467 | 1-3      | .333 | 9-10   | .900  | 0   | 7    | 7    | 7.7  | 1  | 2  | 0  | 0   | 1   | 24  | 19.0 |
| vs UNLV         | 11/29/2024 | *  | 38:31  | 7-17    | .412 | 4-7      | .571 | 5-5    | 1.000 | 3   | 7    | 10   | 8.3  | 2  | 6  | 3  | 0   | 0   | 23  | 20.0 |
| at Iowa         | 12/03/2024 | *  | 38:21  | 7-13    | .538 | 1-3      | .333 | 6-6    | 1.000 | 0   | 10   | 10   | 8.6  | 1  | 3  | 4  | 0   | 2   | 21  | 20.2 |
| Illinois        | 12/06/2024 | *  | 45:00  | 7-23    | .304 | 1-5      | .200 | 2-4    | .500  | 1   | 9    | 10   | 8.8  | 1  | 1  | 3  | 2   | 3   | 17  | 19.7 |
| vs Georgia Tech | 12/15/2024 | *  | 37:12  | 6-18    | .333 | 2-5      | .400 | 6-10   | .600  | 1   | 9    | 10   | 9.0  | 1  | 3  | 1  | 3   | 3   | 20  | 19.7 |
| DePaul          | 12/21/2024 | *  | 38:24  | 9-15    | .600 | 1-2      | .500 | 2-2    | 1.000 | 0   | 12   | 12   | 9.4  | 0  | 6  | 2  | 3   | 4   | 21  | 19.9 |
| Northeastern    | 12/29/2024 | *  | 39:17  | 7-13    | .538 | 0-3      | .000 | 8-10   | .800  | 0   | 10   | 10   | 9.4  | 0  | 7  | 0  | 0   | 5   | 22  | 20.1 |
| at Penn St.     | 01/02/2025 | *  | 36:05  | 8-16    | .500 | 1-2      | .500 | 3-3    | 1.000 | 5   | 6    | 11   | 9.6  | 4  | 8  | 4  | 1   | 3   | 20  | 20.1 |
| at Purdue       | 01/05/2025 | *  | 34:27  | 4-15    | .267 | 1-4      | .250 | 2-2    | 1.000 | 2   | 6    | 8    | 9.5  | 2  | 5  | 8  | 3   | 1   | 11  | 19.3 |
| Michigan St.    | 01/12/2025 | *  | 37:28  | 2-13    | .154 | 0-6      | .000 | 0-0    | .000  | 3   | 5    | 8    | 9.3  | 2  | 3  | 2  | 2   | 1   | 4   | 18.0 |
| Maryland        | 01/16/2025 | *  | 42:34  | 8-17    | .471 | 1-4      | .250 | 3-5    | .600  | 1   | 9    | 10   | 9.4  | 1  | 5  | 5  | 2   | 2   | 20  | 18.2 |
| at Michigan     | 01/19/2025 | *  | 42:12  | 5-14    | .357 | 1-5      | .200 | 10-13  | .769  | 2   | 6    | 8    | 9.3  | 4  | 1  | 5  | 0   | 0   | 21  | 18.4 |
| Indiana         | 01/22/2025 | *  | 37:58  | 8-14    | .571 | 1-4      | .250 | 4-9    | .444  | 2   | 6    | 8    | 9.2  | 2  | 6  | 2  | 0   | 6   | 21  | 18.5 |
| at Illinois     | 01/26/2025 | *  | 25:56  | 1-7     | .143 | 0-1      | .000 | 1-2    | .500  | 0   | 3    | 3    | 8.8  | 1  | 2  | 1  | 0   | 1   | 3   | 17.6 |
| Rutgers         | 01/29/2025 | *  | 37:12  | 4-12    | .333 | 1-5      | .200 | 1-1    | 1.000 | 3   | 6    | 9    | 8.8  | 3  | 6  | 3  | 1   | 1   | 10  | 17.1 |
| Totals          |            | 17 | 627:54 | 103-249 | .414 | 17-64    | .266 | 68-89  | .764  | 26  | 124  | 150  | 8.8  | 29 | 72 | 47 | 19  | 39  | 291 | 17.1 |

| Games<br>Played | Minutes/<br>game | Points/<br>game | FG Pct | 3FG<br>Pct | FT Pct | Rebounds/<br>game | Assists/<br>game | Turnovers/<br>game | Assist/Turnover ratio | Steals/<br>game | Blocks/<br>game |
|-----------------|------------------|-----------------|--------|------------|--------|-------------------|------------------|--------------------|-----------------------|-----------------|-----------------|
| 17              | 36.9             | 17.1            | 41.4   | 26.6       | 76.4   | 8.8               | 4.2              | 2.8                | 1.5                   | 2.3             | 1.1             |

|               |      |       |           | Field G | oals | 3-Poir   | nt   | F-Thro  | ws   |     | Rebo | unds |     |       |     |     |     |     | Scoi | ring |
|---------------|------|-------|-----------|---------|------|----------|------|---------|------|-----|------|------|-----|-------|-----|-----|-----|-----|------|------|
| <b>SEASON</b> | TEAM | GP-GS | MIN/AVG   | FG-FGA  | FG%  | 3FG-3FGA | 3FG% | FT-FTA  | FT%  | OFF | DEF  | TOT  | AVG | PF-FO | Α   | TO  | BLK | STL | PTS  | AVG  |
| 2021-22       | NU   | 11-0  | 80/7.3    | 6-26    | .231 | 2-11     | .182 | 5-6     | .833 | 2   | 6    | 8    | 0.7 | 5-0   | 11  | 3   | 3   | 6   | 19   | 1.7  |
| 2022-23       | NU   | 34-0  | 825/24.3  | 89-217  | .410 | 26-84    | .310 | 56-67   | .836 | 45  | 123  | 168  | 4.9 | 54-0  | 36  | 28  | 12  | 27  | 260  | 7.6  |
| 2023-24       | NU   | 34-34 | 1249/36.7 | 173-403 | .429 | 40-115   | .348 | 111-145 | .766 | 43  | 212  | 255  | 7.5 | 66-0  | 90  | 52  | 28  | 61  | 497  | 14.6 |
| 2024-25       | NU   | 17-17 | 628/36.9  | 103-249 | .414 | 17-64    | .266 | 68-89   | .764 | 26  | 124  | 150  | 8.8 | 29-0  | 72  | 47  | 19  | 39  | 291  | 17.1 |
| TOTA          | AL   | 96-51 | 2782/29.0 | 371-895 | .415 | 85-274   | .310 | 240-307 | .782 | 116 | 465  | 581  | 6.1 | 154-0 | 209 | 130 | 62  | 133 | 1067 | 11.1 |



27, at New Orleans (11/25/22)! **FG** 

12, at New Orleans (11/25/22)! **3PT FG** 

4 (2x), last vs. USC (2/4/25)

FREE THROWS MADE

8, Texas A&M-Commerce (12/4/22)! **REBOUNDS** 

9 (2x), last vs. Lehigh (11/5/24) **ASSISTS** 

4 (2x) last vs. Illinois (12/6/24) **STEALS** 

6, South Dakota (2/18/23)!

MINUTES 49, Kansas City (12/29/22)!

**BLOCKS** 4, at Rutgers (2/15/24)

#### **» SEASON HIGHS**

POINTS

14, vs. USC (2/4/25) **FG** 

5, vs. USC (2/4/25) **3PT FG** 

4. vs. USC (2/4/25)

FREE THROWS MADE

3, vs. UIC (11/12/24)

REBOUNDS

9, vs. Lehigh (11/5/24)

**ASSISTS** 

4 (2x), last at Oregon (2/11/25)

STEALS

5, vs. EIU (11/15/24)

**MINUTES** 

37 (2x), last at Minnesota (2/25/25) **BLOCKS** 

1 (4x), last vs. Nebraska (2/16/25)

! at Denver

#### » TRACKING Season Career

 10+ points
 3
 19

 10+ rebounds
 0
 0

 5+ assists
 0
 0

 Double-doubles
 0
 0

#### **20 JUSTIN MULLINS** JR. · G · 6 · 6 · 0 AK PARK, ILL. / 0 AK PARK AND RIVER FOREST HS / DENVER

#### » NEWS & NOTES

2024-25: Tied his career-high with 9 boards in the season opener against Lehigh (11/4), while also contributing 2 steals ... Posted the first game of 5+ points, 5+ steals and 5+ rebounds since 2019 against Eastern Illinois (11/15) ... Led the team with a game-high plus/minus of +21 against Pepperdine (11/22) ... Scored 14 points off the bench (most in a Northwestern jersey) with 7 boards against USC (2/4) ... Logged back-to-back games in double figures for the first time at Northwestern, scoring 13 points at Washington (2/8).

2023-24: In first extended minutes of the season, tallied a career-high 4 blocks at Rutgers (2/15).

2022-23 (AT DENVER): Ranked third in the Summit League in total steals (47) ... Ranked fourth in the Summit League in steals per game ... Scored in double-figures in 16 games ... Scored first collegiate points against Idaho (11/7) ... Posted 10 points, two rebounds and two steals against Colorado College (11/10) ... Scored a career-high 27 points against New Orleans, the second most by a Denver first-year in the program's D-I era (11/25) ... Swiped four steals and added 14 points, six rebounds and three assists in a victory over Houston Christian (12/1) ... Scored 16 points and added four rebounds in a win against Texas A&M Commerce (12/4) ... Posted 12 points and two steals against Sacramento State (12/7) ... Recorded 14 points, three rebounds and three assists versus UCLA (12/10) ... Scored 23 points on 9-of-12 shooting against Colorado Christian (12/14) ... Poured in 15 points against Omaha (12/19) ... Snagged a career-high nine rebounds and added 12 points in a win over Kansas City (12/29) ... Posted five points, six rebounds, three steals, two assists and a block against St. Thomas-Minnesota (1/5) ... Notched 12 points, three rebounds and two steals versus Oral Roberts (1/26) ... Drilled a career-best four 3-pointers in a 17-point outing against South Dakota State (2/16) ... Swiped a career-high six steals, along with 13 points, five rebounds and four assists in a win over South Dakota (2/18) ... Scored 11 points and added two rebounds versus North Dakota (3/3).

HIGH SCHOOL: Named team MVP during his junior season in 2021-22 ... All-conference selection in 2021-22.

|                     | -          |    |        | Tot    | al    | 3-Point  | ers   | Free tl | hrows |     | Rebo | unds | 6   |    |    |    |     |     |     |     |
|---------------------|------------|----|--------|--------|-------|----------|-------|---------|-------|-----|------|------|-----|----|----|----|-----|-----|-----|-----|
| Opponent            | Date       | GS | MIN    | FG-FGA | PCT   | 3FG-3FGA | PCT   | FT-FTA  | PCT   | OFF | DEF  | тот  | AVG | PF | Α  | то | BLK | STL | PTS | AVG |
| Lehigh              | 11/04/2024 |    | 22:36  | 1-2    | .500  | 0-0      | .000  | 0-0     | .000  | 2   | 7    | 9    | 9.0 | 1  | 0  | 1  | 1   | 2   | 2   | 2.0 |
| at Dayton           | 11/09/2024 |    | 23:15  | 0-3    | .000  | 0-2      | .000  | 0-0     | .000  | 0   | 5    | 5    | 7.0 | 2  | 3  | 0  | 0   | 2   | 0   | 1.0 |
| UIC                 | 11/12/2024 |    | 27:23  | 1-2    | .500  | 0-0      | .000  | 3-4     | .750  | 1   | 6    | 7    | 7.0 | 3  | 3  | 1  | 0   | 2   | 5   | 2.3 |
| Eastern III.        | 11/15/2024 |    | 34:11  | 3-5    | .600  | 0-1      | .000  | 0-0     | .000  | 1   | 4    | 5    | 6.5 | 1  | 2  | 1  | 1   | 5   | 6   | 3.3 |
| Montana St.         | 11/19/2024 |    | 16:31  | 1-1    | 1.000 | 0-0      | .000  | 1-2     | .500  | 1   | 2    | 3    | 5.8 | 1  | 1  | 0  | 0   | 0   | 3   | 3.2 |
| Pepperdine          | 11/22/2024 |    | 28:53  | 3-6    | .500  | 0-1      | .000  | 0-0     | .000  | 0   | 7    | 7    | 6.0 | 3  | 1  | 1  | 0   | 2   | 6   | 3.7 |
| vs Butler           | 11/28/2024 |    | 08:35  | 0-1    | .000  | 0-1      | .000  | 0-0     | .000  | 1   | 0    | 1    | 5.3 | 1  | 0  | 1  | 0   | 0   | 0   | 3.1 |
| vs UNLV             | 11/29/2024 |    | 18:03  | 2-3    | .667  | 0-1      | .000  | 1-2     | .500  | 1   | 3    | 4    | 5.1 | 1  | 0  | 0  | 0   | 2   | 5   | 3.4 |
| at Iowa             | 12/03/2024 |    | 11:09  | 1-1    | 1.000 | 0-0      | .000  | 0-0     | .000  | 1   | 1    | 2    | 4.8 | 4  | 0  | 1  | 0   | 2   | 2   | 3.2 |
| Illinois            | 12/06/2024 |    | 28:03  | 2-6    | .333  | 1-5      | .200  | 0-0     | .000  | 0   | 6    | 6    | 4.9 | 1  | 4  | 0  | 1   | 0   | 5   | 3.4 |
| vs Georgia Tech     | 12/15/2024 |    | 19:35  | 1-3    | .333  | 0-1      | .000  | 0-0     | .000  | 1   | 1    | 2    | 4.6 | 1  | 0  | 0  | 0   | 0   | 2   | 3.3 |
| DePaul              | 12/21/2024 |    | 17:51  | 3-4    | .750  | 2-2      | 1.000 | 0-0     | .000  | 0   | 0    | 0    | 4.3 | 5  | 2  | 0  | 0   | 0   | 8   | 3.7 |
| Northeastern        | 12/29/2024 |    | 16:14  | 1-3    | .333  | 0-2      | .000  | 2-2     | 1.000 | 1   | 1    | 2    | 4.1 | 3  | 3  | 0  | 0   | 4   | 4   | 3.7 |
| at Penn St.         | 01/02/2025 |    | 18:06  | 3-5    | .600  | 0-1      | .000  | 1-1     | 1.000 | 0   | 0    | 0    | 3.8 | 4  | 1  | 0  | 0   | 0   | 7   | 3.9 |
| at Purdue           | 01/05/2025 |    | 14:49  | 1-2    | .500  | 0-1      | .000  | 0-0     | .000  | 0   | 1    | 1    | 3.6 | 1  | 1  | 0  | 0   | 0   | 2   | 3.8 |
| Michigan St.        | 01/12/2025 |    | 16:36  | 0-1    | .000  | 0-1      | .000  | 0-0     | .000  | 2   | 4    | 6    | 3.8 | 2  | 2  | 3  | 0   | 1   | 0   | 3.6 |
| at Michigan         | 01/19/2025 |    | 00:05  | 0-0    | .000  | 0-0      | .000  | 0-0     | .000  | 0   | 0    | 0    | 3.5 | 0  | 0  | 0  | 0   | 0   | 0   | 3.4 |
| Indiana             | 01/22/2025 |    | 03:26  | 0-2    | .000  | 0-1      | .000  | 0-0     | .000  | 0   | 1    | 1    | 3.4 | 0  | 0  | 0  | 0   | 0   | 0   | 3.2 |
| at Illinois         | 01/26/2025 |    | 04:56  | 2-3    | .667  | 1-2      | .500  | 0-0     | .000  | 0   | 0    | 0    | 3.2 | 1  | 0  | 0  | 0   | 0   | 5   | 3.3 |
| Rutgers             | 01/29/2025 |    | 07:35  | 0-1    | .000  | 0-0      | .000  | 0-0     | .000  | 0   | 0    | 0    | 3.1 | 1  | 0  | 0  | 0   | 0   | 0   | 3.1 |
| Wisconsin           | 02/01/2025 |    | 25:06  | 2-4    | .500  | 1-3      | .333  | 0-0     | .000  | 0   | 1    | 1    | 3.0 | 3  | 1  | 0  | 0   | 1   | 5   | 3.2 |
| Southern California | 02/04/2025 |    | 37:26  | 5-6    | .833  | 4-5      | .800  | 0-1     | .000  | 1   | 6    | 7    | 3.1 | 3  | 1  | 1  | 0   | 0   | 14  | 3.7 |
| at Washington       | 02/08/2025 | *  | 33:20  | 4-6    | .667  | 3-5      | .600  | 2-2     | 1.000 | 0   | 2    | 2    | 3.1 | 1  | 2  | 1  | 0   | 1   | 13  | 4.1 |
| at Oregon           | 02/11/2025 | *  | 34:03  | 1-6    | .167  | 0-3      | .000  | 0-1     | .000  | 3   | 2    | 5    | 3.2 | 3  | 4  | 0  | 0   | 0   | 2   | 4.0 |
| Nebraska            | 02/16/2025 | *  | 32:42  | 2-5    | .400  | 0-0      | .000  | 0-0     | .000  | 0   | 3    | 3    | 3.2 | 1  | 2  | 3  | 1   | 2   | 4   | 4.0 |
| at Ohio St.         | 02/20/2025 | *  | 23:49  | 1-5    | .200  | 0-2      | .000  | 0-0     | .000  | 3   | 3    | 6    | 3.3 | 1  | 0  | 1  | 0   | 1   | 2   | 3.9 |
| at Minnesota        | 02/25/2025 | *  | 36:46  | 4-6    | .667  | 0-2      | .000  | 0-2     | .000  | 0   | 6    | 6    | 3.4 | 3  | 1  | 0  | 0   | 1   | 8   | 4.1 |
| Iowa                | 02/28/2025 | *  | 31:24  | 3-7    | .429  | 2-4      | .500  | 2-5     | .400  | 0   | 3    | 3    | 3.4 | 3  | 3  | 2  | 0   | 0   | 10  | 4.3 |
| UCLA                | 03/03/2025 | *  | 34:30  | 2-4    | .500  | 1-1      | 1.000 | 0-0     | .000  | 0   | 0    | 0    | 3.2 | 0  | 2  | 2  | 0   | 0   | 5   | 4.3 |
| at Maryland         | 03/08/2025 | *  | 35:42  | 3-5    | .600  | 0-2      | .000  | 1-1     | 1.000 | 0   | 2    | 2    | 3.2 | 1  | 2  | 1  | 1   | 3   | 7   | 4.4 |
| Totals              |            | 8  | 662:38 | 52-108 | .481  | 15-49    | .306  | 13-23   | .565  | 19  | 77   | 96   | 3.2 | 55 | 41 | 20 | 5   | 31  | 132 | 4.4 |

| Games<br>Played | Minutes/<br>game | Points/<br>game | FG Pct | 3FG<br>Pct | FT Pct | Rebounds/<br>game | Assists/<br>game | Turnovers/<br>game | Assist/Turnover ratio | Steals/<br>game | Blocks/<br>game |
|-----------------|------------------|-----------------|--------|------------|--------|-------------------|------------------|--------------------|-----------------------|-----------------|-----------------|
| 30              | 22.1             | 4.4             | 48.1   | 30.6       | 56.5   | 3.2               | 1.4              | 0.7                | 2.1                   | 1.0             | 0.2             |

|         |        |       |           | Field G | oals | 3-Poi    | nt   | F-Thro | ows  |     | Rebo | unds |     |       |    |    |     |     | Sco | ring |
|---------|--------|-------|-----------|---------|------|----------|------|--------|------|-----|------|------|-----|-------|----|----|-----|-----|-----|------|
| SEASON  | TEAM   | GP-GS | MIN/AVG   | FG-FGA  | FG%  | 3FG-3FGA | 3FG% | FT-FTA | FT%  | OFF | DEF  | TOT  | AVG | PF-FO | Α  | то | BLK | STL | PTS | AVG  |
| 2022-23 | Denver | 32-27 | 933/29.2  | 118-228 | .518 | 23-63    | .365 | 54-78  | .692 | 23  | 76   | 99   | 3.1 | 65-2  | 36 | 59 | 12  | 47  | 313 | 9.8  |
| 2023-24 | NU     | 19-0  | 98/5.2    | 3-10    | .300 | 1-2      | .500 | 1-3    | .333 | 2   | 9    | 11   | 0.6 | 16-0  | 4  | 6  | 5   | 3   | 8   | 0.4  |
| 2024-25 | NU     | 30-8  | 663/22.1  | 52-108  | .481 | 15-49    | .306 | 13-23  | .565 | 19  | 77   | 96   | 3.2 | 55-1  | 41 | 20 | 5   | 31  | 132 | 4.4  |
| TOTAL F | OR NU  | 49-8  | 761/15.5  | 55-118  | .466 | 16-51    | .314 | 14-26  | .538 | 21  | 86   | 107  | 2.2 | 71-1  | 45 | 26 | 10  | 34  | 140 | 2.9  |
| тот     | AL     | 81-35 | 1694/20.9 | 173-346 | .500 | 39-114   | .342 | 68-104 | .654 | 44  | 162  | 206  | 2.5 | 136-3 | 81 | 85 | 22  | 81  | 453 | 5.6  |



POINTS
20 (2x), last vs. lowa (2/28/25)
FG
8, at Oregon (2/11/25)
3PT FG
4 (2x), last vs. lowa (2/28/25)
FREE THROWS MADE
5, at Ohio State (2/20/25)
REBOUNDS
5, vs. lowa (2/28/25)
ASSISTS

7, at Minnesota (2/25/25) **STEALS** 

3, at Minnesota (2/25/25)

MINUTES

29, at Ohio State (2/20/25)

**BLOCKS**1 (4x), last vs. UCLA (3/3/25)

### **» SEASON HIGHS** POINTS

20 (2x), last vs. lowa (2/28/25)

**FG** 8, at Oregon (2/11/25)

**3PT FG** 4 (2x), last vs. lowa (2/28/25)

FREE THROWS MADE

5, at Ohio State (2/20/25) **REBOUNDS** 

5, vs. lowa (2/28/25) **ASSISTS** 

7, at Minnesota (2/25/25) **STEALS** 

3, at Minnesota (2/25/25) MINUTES

29, at Ohio State (2/20/25) **BLOCKS** 

1 (4x), last vs. UCLA (3/3/25)

#### » TRACKING Season Career

 10+ points
 4
 4

 10+ rebounds
 0
 0

 5+ assists
 3
 3

 Double-doubles
 0
 0

#### **24** K.J. WINDHAM FY. · G · 6-3 · INDIANAPOLIS, IND. / BEN DAVIS HS

#### » NEWS & NOTES

2024-25: Scored 10 points in his first career game against Lehigh (11/4) ... First Wildcat first-year to post 10+ points in a game since Boo Buie in 2020 ... Scored a career-high 20 points at Oregon (2/11) ... His 20 points were the most by a Wildcat first-year since Boo Buie had 25 points against DePaul on Dec. 21, 2019 ... Four 3-pointers were the most by a Wildcat first-year since Buie had five against Rutgers on Feb. 9, 2020 ... Scored 15 points in a road win at Ohio State, the most points in a road win by a Wildcat first-year since Boo Buie against Nebraska on March 1, 2020 ... Tied his career-high and led the team in scoring for the first time in his career with 20 points against lowa (2/28), became the first Northwestern first-year to record 20+ points, 5+ rebounds, and 4+ threes in a game since Drew Crawford on Jan. 10, 2010 against Michigan ... Over his last seven games is averaging 11.4 points and 3.3 assists per game.

**PRIOR TO NORTHWESTERN:** Rated as a three-star prospect by 247Sports and ranked as the No. 2 player in Indiana and No. 18 combo guard in the nation ... As a senior at Ben Davis High School, averaged a team-high 15.4 points, 1.4 rebounds, 2.2 assists and 1.3 steals per game ... Won the 4A State Championship in his junior year and finished as runner-up his senior year.

|                     |            |    |        | Tot    | al    | 3-Point  | ers   | Free th | irows |     | Rebo | unds | 5   |    |    |    |     |     |     |      |
|---------------------|------------|----|--------|--------|-------|----------|-------|---------|-------|-----|------|------|-----|----|----|----|-----|-----|-----|------|
| Opponent            | Date       | GS | MIN    | FG-FGA | PCT   | 3FG-3FGA | PCT   | FT-FTA  | PCT   | OFF | DEF  | тот  | AVG | PF | Α  | то | BLK | STL | PTS | AVG  |
| Lehigh              | 11/04/2024 | *  | 28:13  | 4-9    | .444  | 2-6      | .333  | 0-0     | .000  | 0   | 3    | 3    | 3.0 | 1  | 6  | 1  | 0   | 2   | 10  | 10.0 |
| at Dayton           | 11/09/2024 | *  | 28:26  | 4-11   | .364  | 0-5      | .000  | 1-2     | .500  | 0   | 3    | 3    | 3.0 | 3  | 3  | 2  | 1   | 0   | 9   | 9.5  |
| UIC                 | 11/12/2024 | *  | 28:02  | 0-6    | .000  | 0-3      | .000  | 2-2     | 1.000 | 0   | 0    | 0    | 2.0 | 2  | 5  | 1  | 0   | 2   | 2   | 7.0  |
| Eastern III.        | 11/15/2024 | *  | 09:18  | 1-3    | .333  | 0-2      | .000  | 0-0     | .000  | 0   | 0    | 0    | 1.5 | 4  | 1  | 0  | 0   | 0   | 2   | 5.8  |
| Montana St.         | 11/19/2024 |    | 08:23  | 0-2    | .000  | 0-1      | .000  | 0-0     | .000  | 0   | 0    | 0    | 1.2 | 0  | 1  | 0  | 0   | 0   | 0   | 4.6  |
| Pepperdine          | 11/22/2024 |    | 16:05  | 1-4    | .250  | 0-2      | .000  | 0-0     | .000  | 0   | 2    | 2    | 1.3 | 3  | 1  | 0  | 0   | 1   | 2   | 4.2  |
| vs Butler           | 11/28/2024 |    | 16:53  | 2-5    | .400  | 1-3      | .333  | 0-0     | .000  | 0   | 0    | 0    | 1.1 | 1  | 0  | 1  | 0   | 2   | 5   | 4.3  |
| vs UNLV             | 11/29/2024 |    | 08:48  | 0-1    | .000  | 0-0      | .000  | 0-0     | .000  | 0   | 0    | 0    | 1.0 | 0  | 0  | 1  | 0   | 1   | 0   | 3.8  |
| DePaul              | 12/21/2024 |    | 02:44  | 0-0    | .000  | 0-0      | .000  | 0-0     | .000  | 0   | 1    | 1    | 1.0 | 0  | 1  | 0  | 0   | 0   | 0   | 3.3  |
| Northeastern        | 12/29/2024 |    | 02:47  | 0-0    | .000  | 0-0      | .000  | 0-0     | .000  | 0   | 0    | 0    | 0.9 | 2  | 0  | 0  | 0   | 0   | 0   | 3.0  |
| at Penn St.         | 01/02/2025 |    | 20:32  | 3-5    | .600  | 2-4      | .500  | 0-0     | .000  | 1   | 0    | 1    | 0.9 | 2  | 2  | 1  | 1   | 0   | 8   | 3.5  |
| at Purdue           | 01/05/2025 |    | 18:34  | 2-5    | .400  | 0-2      | .000  | 0-0     | .000  | 0   | 0    | 0    | 0.8 | 2  | 0  | 0  | 0   | 1   | 4   | 3.5  |
| Michigan St.        | 01/12/2025 |    | 09:48  | 1-3    | .333  | 1-2      | .500  | 2-2     | 1.000 | 0   | 0    | 0    | 0.8 | 1  | 0  | 1  | 0   | 0   | 5   | 3.6  |
| Maryland            | 01/16/2025 |    | 06:18  | 1-2    | .500  | 1-2      | .500  | 0-0     | .000  | 0   | 0    | 0    | 0.7 | 0  | 0  | 0  | 0   | 0   | 3   | 3.6  |
| at Michigan         | 01/19/2025 |    | 06:36  | 0-1    | .000  | 0-1      | .000  | 0-0     | .000  | 0   | 0    | 0    | 0.7 | 1  | 0  | 0  | 0   | 1   | 0   | 3.3  |
| Indiana             | 01/22/2025 |    | 03:10  | 0-2    | .000  | 0-0      | .000  | 0-0     | .000  | 0   | 1    | 1    | 0.7 | 1  | 1  | 0  | 1   | 1   | 0   | 3.1  |
| at Illinois         | 01/26/2025 |    | 12:02  | 3-3    | 1.000 | 1-1      | 1.000 | 0-0     | .000  | 0   | 0    | 0    | 0.6 | 4  | 3  | 1  | 0   | 1   | 7   | 3.4  |
| Wisconsin           | 02/01/2025 |    | 09:18  | 0-1    | .000  | 0-1      | .000  | 0-0     | .000  | 0   | 2    | 2    | 0.7 | 0  | 0  | 0  | 0   | 0   | 0   | 3.2  |
| Southern California | 02/04/2025 |    | 05:23  | 0-2    | .000  | 0-2      | .000  | 0-0     | .000  | 0   | 0    | 0    | 0.7 | 0  | 1  | 0  | 0   | 0   | 0   | 3.0  |
| at Washington       | 02/08/2025 |    | 13:59  | 0-2    | .000  | 0-2      | .000  | 0-0     | .000  | 0   | 0    | 0    | 0.7 | 0  | 2  | 2  | 0   | 1   | 0   | 2.9  |
| at Oregon           | 02/11/2025 |    | 27:11  | 8-14   | .571  | 4-7      | .571  | 0-1     | .000  | 0   | 2    | 2    | 0.7 | 3  | 3  | 1  | 0   | 1   | 20  | 3.7  |
| Nebraska            | 02/16/2025 |    | 18:43  | 0-7    | .000  | 0-3      | .000  | 0-0     | .000  | 0   | 2    | 2    | 0.8 | 5  | 3  | 0  | 0   | 0   | 0   | 3.5  |
| at Ohio St.         | 02/20/2025 |    | 29:02  | 4-9    | .444  | 2-4      | .500  | 5-5     | 1.000 | 0   | 3    | 3    | 0.9 | 1  | 2  | 2  | 0   | 0   | 15  | 4.0  |
| at Minnesota        | 02/25/2025 |    | 23:56  | 2-5    | .400  | 1-3      | .333  | 3-4     | .750  | 1   | 1    | 2    | 0.9 | 1  | 7  | 3  | 0   | 3   | 8   | 4.2  |
| lowa                | 02/28/2025 |    | 26:39  | 6-10   | .600  | 4-7      | .571  | 4-6     | .667  | 1   | 4    | 5    | 1.1 | 2  | 2  | 2  | 0   | 0   | 20  | 4.8  |
| UCLA                | 03/03/2025 |    | 27:51  | 4-11   | .364  | 2-5      | .400  | 0-0     | .000  | 0   | 2    | 2    | 1.1 | 2  | 2  | 1  | 1   | 1   | 10  | 5.0  |
| at Maryland         | 03/08/2025 |    | 26:50  | 2-10   | .200  | 1-6      | .167  | 2-2     | 1.000 | 0   | 2    | 2    | 1.1 | 2  | 4  | 3  | 0   | 1   | 7   | 5.1  |
| Totals              |            | 4  | 435:32 | 48-133 | .361  | 22-74    | .297  | 19-24   | .792  | 3   | 28   | 31   | 1.1 | 43 | 50 | 23 | 4   | 19  | 137 | 5.1  |

| Games<br>Played | Minutes/<br>game | Points/<br>game | FG Pct | 3FG<br>Pct | FT Pct | Rebounds/<br>game | Assists/<br>game | Turnovers/<br>game | Assist/Turnover ratio | Steals/<br>game | Blocks/<br>game |
|-----------------|------------------|-----------------|--------|------------|--------|-------------------|------------------|--------------------|-----------------------|-----------------|-----------------|
| 27              | 16.1             | 5.1             | 36.1   | 29.7       | 79.2   | 1.1               | 1.9              | 0.9                | 2.2                   | 0.7             | 0.1             |

|                    |          |         | Field G | oals | 3-Poir   | nt   | F-Thr  | ows  | R   | lebo | unds | 5   |       |    |    |     |     | Scor | ring |
|--------------------|----------|---------|---------|------|----------|------|--------|------|-----|------|------|-----|-------|----|----|-----|-----|------|------|
| <b>SEASON TEAM</b> | GP-GS MI | IN/AVG  | FG-FGA  | FG%  | 3FG-3FGA | 3FG% | FT-FTA | FT%  | OFF | DEF  | тот  | AVG | PF-FO | Α  | то | BLK | STL | PTS  | AVG  |
| 2024-25 NU         | 27-4 4   | 36/16.1 | 48-133  | .361 | 22-74    | .297 | 19-24  | .792 | 3   | 28   | 31   | 1.1 | 43-1  | 50 | 23 | 4   | 19  | 137  | 5.1  |
| TOTAL              | 27-4 43  | 36/16.1 | 48-133  | .361 | 22-74    | .297 | 19-24  | .792 | 3   | 28   | 31   | 1.1 | 43-1  | 50 | 23 | 4   | 19  | 137  | 5.1  |



15, vs. Lehigh (11/5/24)
FG
7, vs. Lehigh (11/5/24)
3PT FG
2, at Illinois (1/2/24)
FREE THROWS MADE
6, vs. FAU (3/22/24)
REBOUNDS
8, vs. FAU (3/22/24)
ASSISTS
5, vs. Ga. Tech (12/15/24)
STEALS
1 (4x), last vs. Ga. Tech (12/15/24)
MINUTES
31, vs. Wisconsin (3/15/24)

#### **» SEASON HIGHS**

1 (10x), last at Washington (2/8/25)

POINTS

BLOCKS

15, vs. Lehigh (11/5/24) FG 7, vs. Lehigh (11/5/24) 3PT FG 1 (2x), last at Illinois (1/26/25)

FREE THROWS MADE 2, vs. UIC (11/12/24)

**REBOUNDS**7, vs. Pepperdine (11/22/24)

**ASSISTS** 5, vs. Ga. Tech (12/15/24)

**STEALS**1, vs. Ga. Tech (12/15/24)

MINUTES

22, at lowa (12/3/24) **BLOCKS** 

1 (2x), last at Washington (2/8/25)

#### » TRACKING Season Career

 10+ points
 2
 5

 10+ rebounds
 0
 0

 5+ assists
 1
 1

 Double-doubles
 0
 0

#### 33 LUKE HUNGER R-SO. · F · 6-10 · MONTREAL, QUÉBEC / NORTHFIELD MOUNT HERMON (MASS.)

#### » NEWS & NOTES

2024-25: Posted a career-high 15 points in the season opener against Lehigh (11/4) ... Logged 10 points against UIC (11/12).

**2023-24:** Came off the bench to score six points and drain his first 3-pointer of the season, while racking up a career-high five boards in the win over No. 1 Purdue (12/1) ... Scored 10 points off the bench at Illinois (1/2) ... Earned first career start scored 10 points in back-to-back games against Michigan State (1/7) ... Set career-high of 11 points against Ohio State (1/27). coming off the bench.

2022-23: Injured his foot in the closing minutes against UIC (12/20/22) and missed the remainder of the season.

**PRIOR TO NORTHWESTERN:** 2021-22 NEPSAC Player of the Year and All-NEPSAC selection ... As a senior, averaged 17.0 points and 9.7 rebounds per game ... Named to the BioSteel All Canadian Games Roster, made up of the best male players born or playing in Canada ... Rated a three-star prospect by 247Sports, Rivals and ESPN ... Rated the No. 31 power forward in his class and No. 4 overall player from Canada according to 247.

**PERSONAL:** Dad, Rick, played basketball at Providence (1977-81) ... Mom (Joanne Bédard) swam for Florida State (1983-85) and was a silver medalist in the 200m breaststroke at the 1979 Pan American Games ... Brother Max is a swimmer at Princeton Also played hockey and rugby growing up ... Wears No. 33 because Zdeno Chára is his favorite hockey player ... First language is French ... Mom is a flight attendant ... First international player for Northwestern since Joey van Zegeren (The Netherlands) in 2015-16 and first Canadian since Bernard Côté in 2005-06 (Montreal, Québec).

|                 |            |    |        | Tot    | al    | 3-Point  | ers  | Free th | nrows |     | Rebo | unds | 5   |    |    |    |     |     |     |      |
|-----------------|------------|----|--------|--------|-------|----------|------|---------|-------|-----|------|------|-----|----|----|----|-----|-----|-----|------|
| Opponent        | Date       | GS | MIN    | FG-FGA | PCT   | 3FG-3FGA | PCT  | FT-FTA  | PCT   | OFF | DEF  | тот  | AVG | PF | Α  | то | BLK | STL | PTS | AVG  |
| Lehigh          | 11/04/2024 |    | 15:02  | 7-10   | .700  | 1-3      | .333 | 0-0     | .000  | 1   | 1    | 2    | 2.0 | 1  | 2  | 1  | 0   | 0   | 15  | 15.0 |
| at Dayton       | 11/09/2024 |    | 19:08  | 2-7    | .286  | 0-1      | .000 | 0-0     | .000  | 1   | 1    | 2    | 2.0 | 2  | 2  | 1  | 0   | 0   | 4   | 9.5  |
| UIC             | 11/12/2024 |    | 19:44  | 4-8    | .500  | 0-1      | .000 | 2-2     | 1.000 | 3   | 0    | 3    | 2.3 | 3  | 1  | 2  | 0   | 0   | 10  | 9.7  |
| Eastern III.    | 11/15/2024 |    | 16:38  | 1-3    | .333  | 0-0      | .000 | 0-0     | .000  | 1   | 3    | 4    | 2.8 | 0  | 3  | 2  | 0   | 0   | 2   | 7.8  |
| Montana St.     | 11/19/2024 |    | 13:40  | 0-2    | .000  | 0-2      | .000 | 0-0     | .000  | 2   | 3    | 5    | 3.2 | 2  | 1  | 0  | 1   | 0   | 0   | 6.2  |
| Pepperdine      | 11/22/2024 |    | 19:01  | 0-3    | .000  | 0-0      | .000 | 0-0     | .000  | 2   | 5    | 7    | 3.8 | 0  | 3  | 0  | 0   | 0   | 0   | 5.2  |
| vs Butler       | 11/28/2024 |    | 08:49  | 2-2    | 1.000 | 0-0      | .000 | 0-0     | .000  | 1   | 0    | 1    | 3.4 | 5  | 2  | 0  | 0   | 0   | 4   | 5.0  |
| vs UNLV         | 11/29/2024 |    | 10:21  | 0-4    | .000  | 0-0      | .000 | 2-2     | 1.000 | 2   | 2    | 4    | 3.5 | 0  | 0  | 0  | 0   | 0   | 2   | 4.6  |
| at Iowa         | 12/03/2024 |    | 22:15  | 3-6    | .500  | 0-1      | .000 | 1-2     | .500  | 3   | 1    | 4    | 3.6 | 4  | 1  | 1  | 0   | 0   | 7   | 4.9  |
| Illinois        | 12/06/2024 |    | 16:02  | 1-4    | .250  | 0-2      | .000 | 0-0     | .000  | 0   | 3    | 3    | 3.5 | 2  | 0  | 0  | 0   | 0   | 2   | 4.6  |
| vs Georgia Tech | 12/15/2024 |    | 17:25  | 1-4    | .250  | 0-1      | .000 | 0-0     | .000  | 1   | 0    | 1    | 3.3 | 3  | 5  | 1  | 0   | 1   | 2   | 4.4  |
| DePaul          | 12/21/2024 |    | 14:00  | 1-2    | .500  | 0-0      | .000 | 0-0     | .000  | 2   | 3    | 5    | 3.4 | 2  | 2  | 1  | 0   | 0   | 2   | 4.2  |
| Northeastern    | 12/29/2024 |    | 15:37  | 0-3    | .000  | 0-3      | .000 | 0-0     | .000  | 0   | 2    | 2    | 3.3 | 1  | 0  | 1  | 0   | 0   | 0   | 3.8  |
| at Penn St.     | 01/02/2025 |    | 13:23  | 1-2    | .500  | 0-0      | .000 | 0-0     | .000  | 0   | 1    | 1    | 3.1 | 3  | 1  | 1  | 0   | 0   | 2   | 3.7  |
| at Purdue       | 01/05/2025 |    | 17:06  | 1-3    | .333  | 0-1      | .000 | 0-0     | .000  | 3   | 0    | 3    | 3.1 | 3  | 2  | 0  | 0   | 0   | 2   | 3.6  |
| Indiana         | 01/22/2025 |    | 03:20  | 0-1    | .000  | 0-0      | .000 | 0-0     | .000  | 0   | 0    | 0    | 2.9 | 0  | 0  | 0  | 0   | 0   | 0   | 3.4  |
| at Illinois     | 01/26/2025 |    | 08:18  | 2-3    | .667  | 1-2      | .500 | 0-0     | .000  | 1   | 0    | 1    | 2.8 | 0  | 1  | 0  | 0   | 0   | 5   | 3.5  |
| Rutgers         | 01/29/2025 |    | 04:10  | 0-0    | .000  | 0-0      | .000 | 0-0     | .000  | 1   | 0    | 1    | 2.7 | 0  | 0  | 0  | 0   | 0   | 0   | 3.3  |
| at Washington   | 02/08/2025 |    | 02:53  | 0-1    | .000  | 0-0      | .000 | 0-0     | .000  | 0   | 0    | 0    | 2.6 | 0  | 0  | 0  | 1   | 0   | 0   | 3.1  |
| at Oregon       | 02/11/2025 |    | 02:05  | 0-1    | .000  | 0-1      | .000 | 0-0     | .000  | 0   | 1    | 1    | 2.5 | 1  | 0  | 1  | 0   | 0   | 0   | 3.0  |
| at Minnesota    | 02/25/2025 |    | 17:22  | 4-9    | .444  | 0-0      | .000 | 0-0     | .000  | 2   | 2    | 4    | 2.6 | 2  | 2  | 0  | 0   | 0   | 8   | 3.2  |
| Iowa            | 02/28/2025 |    | 12:45  | 2-3    | .667  | 0-0      | .000 | 0-2     | .000  | 1   | 1    | 2    | 2.5 | 1  | 0  | 0  | 0   | 0   | 4   | 3.2  |
| at Maryland     | 03/08/2025 |    | 09:24  | 0-2    | .000  | 0-0      | .000 | 0-0     | .000  | 1   | 0    | 1    | 2.5 | 2  | 0  | 1  | 0   | 0   | 0   | 3.1  |
| Totals          |            | 0  | 298:27 | 32-83  | .386  | 2-18     | .111 | 5-8     | .625  | 28  | 29   | 57   | 2.5 | 37 | 28 | 13 | 2   | 1   | 71  | 3.1  |

| Games<br>Played | Minutes/<br>game | Points/<br>game | FG Pct | 3FG<br>Pct | FT Pct | Rebounds/<br>game | Assists/<br>game | Turnovers/<br>game | Assist/Turnover ratio | Steals/<br>game | Blocks/<br>game |
|-----------------|------------------|-----------------|--------|------------|--------|-------------------|------------------|--------------------|-----------------------|-----------------|-----------------|
| 23              | 13.0             | 3.1             | 38.6   | 11.1       | 62.5   | 2.5               | 1.2              | 0.6                | 2.2                   | 0.0             | 0.1             |

|         |      |       |          | Field G | oals | 3-Poir   | nt   | F-Thr  | ows  |     | Rebo | unds | ;   |       |    |    |     |     | Scoi | ring |
|---------|------|-------|----------|---------|------|----------|------|--------|------|-----|------|------|-----|-------|----|----|-----|-----|------|------|
| SEASON  | TEAM | GP-GS | MIN/AVG  | FG-FGA  | FG%  | 3FG-3FGA | 3FG% | FT-FTA | FT%  | OFF | DEF  | TOT  | AVG | PF-FO | Α  | то | BLK | STL | PTS  | AVG  |
| 2022-23 | NU   | 6-0   | 37/6.1   | 6-14    | .429 | 1-2      | .500 | 3-5    | .600 | 8   | 0    | 8    | 1.3 | 4-0   | 1  | 1  | 0   | 0   | 16   | 2.7  |
| 2023-24 | NU   | 31-10 | 394/12.7 | 43-95   | .453 | 6-30     | .200 | 26-38  | .684 | 27  | 37   | 64   | 2.1 | 65-2  | 20 | 16 | 7   | 3   | 118  | 3.8  |
| 2024-25 | NU   | 23-0  | 298/13.0 | 32-83   | .386 | 2-18     | .111 | 5-8    | .625 | 28  | 29   | 57   | 2.5 | 37-1  | 28 | 13 | 2   | 1   | 71   | 3.1  |
| TOT     | AL   | 60-10 | 729/12.2 | 81-192  | .422 | 9-50     | .180 | 34-51  | .667 | 63  | 66   | 129  | 2.2 | 106-3 | 49 | 30 | 9   | 4   | 205  | 3.4  |



17, vs. UCLA (3/18/23) **FG** 

7 (2x), last at Indiana (2/18/24) **3PT FG** 

N/A

**FREE THROWS MADE** 

8, vs. Butler (11/28)

REBOUNDS

16 (2x), last at Michigan (1/19/25)

**ASSISTS** 

6, vs. NIU (11/27/23)

STEALS

3 (2x), last vs. DePaul (12/21/24)

**MINUTES** 

34, vs. Illinois (1/24/24)

**BLOCKS** 

4 (6x), last vs. Montana St. (11/19/24)

#### » SEASON HIGHS

**POINTS** 

14 (2x), last vs. DePaul (12/21/24) **FG** 

6, vs. DePaul (12/21/24)

3PT FG

N/A

FREE THROWS MADE

8, vs. Butler (11/28)

REBOUNDS

16, at Michigan (1/19/25)

**ASSISTS** 

5, vs. UNLV (11/29/24) STEALS

3 (2x), last vs. Indiana (1/22/25)

MINUTES

32, vs. UCLA (3/3/25) BLOCKS

4, vs. Montana State (11/19/24)

#### » TRACKING Season Career

 10+ points
 4
 13

 10+ rebounds
 3
 7

 5+ assists
 0
 1

 Double-doubles
 0
 1

### **34** MATTHEW NICHOLSON GR. · C · 7-0 · CLARKSTON, MICH. / CLARKSTON HS

#### » NEWS & NOTES

2024-25: Northwestern's career leader in FG% ... Ranks 7th for career blocks at NU ... Rejected 3 shots, while scoring 6 points against UIC (11/12) ... First Northwestern player to post 12 points and 4 assists in a game since 2022 against EIU (11/15) ... Made career-high 8 free throws against Butler (11/28), the most by a Northwestern center since Alex Olah (8) on Nov. 14, 2014 against Houston Baptist ... Recorded 100th career block with under a minute left to play in a win over No. 19 Illinois (12/6) ... Tied season-high with 14 points against DePaul (12/21) and logged a career-high 3 steals, becoming the first NU center to post those numbers since Dererk Pardon on Dec. 21, 2018, against Oklahoma ... Tied career-high with 16 rebounds at Michigan (1/19), the most by a Wildcat against a ranked opponent since at least 2004-05 ... Blcoked a shot in 10 consecutive games (1/19-2/20), a first by a Wildcat since Dererk Pardon (Nov. 25, 2016 - Feb. 1, 2017).

2023-24: Shot 65.7-percent from the field, the first time a Wildcat has shot over 65-percent from the field (minimum 100 field goal attempts) in program history ... Ranked 9th in the Big Ten in blocks per game ... His 1.4 blocks per game marked the most blocks per game by a Northwestern player since Dererk Pardon in the 2017-18 season when he averaged 1.8 ... Notched 40 blocks on the season, tied for the tenth-highest single season mark in school history ... Tallied first career double-double with 16 points and a career-high 16 boards at Indiana (2/18).

2022-23: Led the team in blocks (40), which is tied for 10th in a single-season in program history ... Ranked eighth in the Big Ten in blocks and 10th in blocks per game (1.2) ... Shot a team-high 61.4% from the field ... Ranked 4th in the Big Ten in field goal percentage (minimum 140 field goal attempts) ... Converted all seven of his field goal attempts en route to a career-high 17 points and nine rebounds in the NCAA Tournament against UCLA (3/18).

2021-22: Contributed five points and six rebounds in a then career-high 13 minutes to help upset No. 10 Michigan St. (1/15)

2020-21: Played in nine games as a true first-year.

|                     |            |    |        | Tot    | al    | 3-Pointe | ers  | Free th | nrows |     | Rebo | unds |     |    |    |    |     |     |     |     |
|---------------------|------------|----|--------|--------|-------|----------|------|---------|-------|-----|------|------|-----|----|----|----|-----|-----|-----|-----|
| Opponent            | Date       | GS | MIN    | FG-FGA | PCT   | 3FG-3FGA | PCT  | FT-FTA  | PCT   | OFF | DEF  | TOT  | AVG | PF | Α  | то | BLK | STL | PTS | AVG |
| Lehigh              | 11/04/2024 | *  | 16:30  | 1-2    | .500  | 0-0      | .000 | 0-0     | .000  | 0   | 1    | 1    | 1.0 | 2  | 0  | 0  | 1   | 0   | 2   | 2.0 |
| at Dayton           | 11/09/2024 | *  | 19:42  | 1-2    | .500  | 0-0      | .000 | 0-0     | .000  | 3   | 0    | 3    | 2.0 | 2  | 0  | 2  | 0   | 0   | 2   | 2.0 |
| UIC                 | 11/12/2024 | *  | 19:18  | 3-4    | .750  | 0-0      | .000 | 0-0     | .000  | 0   | 3    | 3    | 2.3 | 4  | 1  | 0  | 3   | 1   | 6   | 3.3 |
| Eastern III.        | 11/15/2024 | *  | 28:22  | 0-3    | .000  | 0-0      | .000 | 0-2     | .000  | 4   | 8    | 12   | 4.8 | 0  | 4  | 2  | 2   | 0   | 0   | 2.5 |
| Montana St.         | 11/19/2024 | *  | 25:43  | 2-2    | 1.000 | 0-0      | .000 | 0-3     | .000  | 1   | 2    | 3    | 4.4 | 2  | 2  | 1  | 4   | 0   | 4   | 2.8 |
| Pepperdine          | 11/22/2024 | *  | 18:14  | 2-3    | .667  | 0-0      | .000 | 0-0     | .000  | 1   | 4    | 5    | 4.5 | 3  | 0  | 0  | 2   | 0   | 4   | 3.0 |
| vs Butler           | 11/28/2024 | *  | 29:46  | 3-4    | .750  | 0-0      | .000 | 8-9     | .889  | 1   | 4    | 5    | 4.6 | 2  | 1  | 0  | 0   | 0   | 14  | 4.6 |
| vs UNLV             | 11/29/2024 | *  | 29:12  | 2-2    | 1.000 | 0-0      | .000 | 4-10    | .400  | 2   | 1    | 3    | 4.4 | 1  | 5  | 0  | 2   | 2   | 8   | 5.0 |
| at Iowa             | 12/03/2024 | *  | 17:32  | 0-1    | .000  | 0-0      | .000 | 1-2     | .500  | 1   | 5    | 6    | 4.6 | 0  | 1  | 0  | 1   | 0   | 1   | 4.6 |
| Illinois            | 12/06/2024 | *  | 26:19  | 1-2    | .500  | 0-0      | .000 | 1-2     | .500  | 3   | 6    | 9    | 5.0 | 1  | 2  | 1  | 1   | 1   | 3   | 4.4 |
| vs Georgia Tech     | 12/15/2024 | *  | 21:36  | 2-4    | .500  | 0-0      | .000 | 0-2     | .000  | 3   | 5    | 8    | 5.3 | 4  | 3  | 1  | 0   | 0   | 4   | 4.4 |
| DePaul              | 12/21/2024 | *  | 25:04  | 6-8    | .750  | 0-0      | .000 | 2-5     | .400  | 2   | 0    | 2    | 5.0 | 0  | 0  | 0  | 0   | 3   | 14  | 5.2 |
| Northeastern        | 12/29/2024 | *  | 24:23  | 3-5    | .600  | 0-0      | .000 | 1-2     | .500  | 4   | 2    | 6    | 5.1 | 1  | 0  | 0  | 1   | 1   | 7   | 5.3 |
| at Penn St.         | 01/02/2025 | *  | 25:33  | 2-4    | .500  | 0-0      | .000 | 2-3     | .667  | 3   | 4    | 7    | 5.2 | 3  | 1  | 1  | 2   | 1   | 6   | 5.4 |
| at Purdue           | 01/05/2025 | *  | 12:34  | 0-1    | .000  | 0-0      | .000 | 0-0     | .000  | 1   | 0    | 1    | 4.9 | 1  | 1  | 1  | 0   | 0   | 0   | 5.0 |
| Michigan St.        | 01/12/2025 | *  | 20:35  | 3-4    | .750  | 0-0      | .000 | 1-2     | .500  | 3   | 1    | 4    | 4.9 | 2  | 0  | 0  | 0   | 0   | 7   | 5.1 |
| Maryland            | 01/16/2025 | *  | 21:32  | 2-3    | .667  | 0-0      | .000 | 1-4     | .250  | 2   | 5    | 7    | 5.0 | 4  | 0  | 0  | 0   | 0   | 5   | 5.1 |
| at Michigan         | 01/19/2025 | *  | 30:08  | 0-1    | .000  | 0-0      | .000 | 4-6     | .667  | 4   | 12   | 16   | 5.6 | 3  | 1  | 0  | 1   | 1   | 4   | 5.1 |
| Indiana             | 01/22/2025 | *  | 30:03  | 0-1    | .000  | 0-0      | .000 | 0-0     | .000  | 4   | 2    | 6    | 5.6 | 3  | 2  | 3  | 2   | 3   | 0   | 4.8 |
| at Illinois         | 01/26/2025 | *  | 13:54  | 0-0    | .000  | 0-0      | .000 | 0-0     | .000  | 2   | 1    | 3    | 5.5 | 2  | 0  | 2  | 2   | 0   | 0   | 4.6 |
| Rutgers             | 01/29/2025 | *  | 29:48  | 3-4    | .750  | 0-0      | .000 | 2-2     | 1.000 | 1   | 4    | 5    | 5.5 | 4  | 1  | 2  | 1   | 0   | 8   | 4.7 |
| Wisconsin           | 02/01/2025 | *  | 29:23  | 4-5    | .800  | 0-0      | .000 | 2-2     | 1.000 | 3   | 3    | 6    | 5.5 | 2  | 2  | 0  | 2   | 0   | 10  | 5.0 |
| Southern California | 02/04/2025 | *  | 26:49  | 4-7    | .571  | 0-0      | .000 | 1-2     | .500  | 2   | 4    | 6    | 5.5 | 1  | 0  | 0  | 2   | 1   | 9   | 5.1 |
| at Washington       | 02/08/2025 | *  | 28:31  | 3-3    | 1.000 | 0-0      | .000 | 2-2     | 1.000 | 0   | 3    | 3    | 5.4 | 3  | 0  | 0  | 1   | 2   | 8   | 5.3 |
| at Oregon           | 02/11/2025 | *  | 22:45  | 2-2    | 1.000 | 0-0      | .000 | 0-0     | .000  | 1   | 4    | 5    | 5.4 | 2  | 4  | 1  | 1   | 1   | 4   | 5.2 |
| Nebraska            | 02/16/2025 | *  | 27:58  | 2-7    | .286  | 0-0      | .000 | 0-1     | .000  | 5   | 7    | 12   | 5.7 | 2  | 2  | 2  | 1   | 1   | 4   | 5.2 |
| at Ohio St.         | 02/20/2025 | *  | 30:53  | 5-6    | .833  | 0-0      | .000 | 0-1     | .000  | 3   | 1    | 4    | 5.6 | 2  | 0  | 0  | 2   | 1   | 10  | 5.3 |
| at Minnesota        | 02/25/2025 | *  | 20:01  | 1-2    | .500  | 0-0      | .000 | 2-4     | .500  | 0   | 3    | 3    | 5.5 | 3  | 3  | 0  | 0   | 0   | 4   | 5.3 |
| lowa                | 02/28/2025 | *  | 17:27  | 0-0    | .000  | 0-0      | .000 | 3-4     | .750  | 1   | 5    | 6    | 5.5 | 0  | 3  | 0  | 3   | 1   | 3   | 5.2 |
| UCLA                | 03/03/2025 | *  | 31:39  | 3-5    | .600  | 0-0      | .000 | 0-0     | .000  | 2   | 1    | 3    | 5.4 | 3  | 1  | 1  | 2   | 0   | 6   | 5.2 |
| at Maryland         | 03/08/2025 | *  | 23:22  | 2-6    | .333  | 0-0      | .000 | 1-2     | .500  | 2   | 3    | 5    | 5.4 | 5  | 3  | 1  | 2   | 0   | 5   | 5.2 |
| Totals              |            | 31 | 744:37 | 62-103 | .602  | 0-0      | .000 | 38-72   | .528  | 64  | 104  | 168  | 5.4 | 67 | 43 | 21 | 41  | 20  | 162 | 5.2 |

| Games<br>Played | Minutes/<br>game | Points/<br>game | FG Pct | 3FG<br>Pct | FT Pct | Rebounds/<br>game | Assists/<br>game | Turnovers/<br>game | Assist/Turnover ratio | Steals/<br>game | Blocks/<br>game |
|-----------------|------------------|-----------------|--------|------------|--------|-------------------|------------------|--------------------|-----------------------|-----------------|-----------------|
| 31              | 24.0             | 5.2             | 60.2   | 0.0        | 52.8   | 5.4               | 1.4              | 0.7                | 2.0                   | 0.6             | 1.3             |

|         |      |        |           | Field G | oals | 3-Poir   | nt   | F-Thro  | ws   |     | Rebo | unds |     |       |     |    |     |     | Scor | ring |
|---------|------|--------|-----------|---------|------|----------|------|---------|------|-----|------|------|-----|-------|-----|----|-----|-----|------|------|
| SEASON  | TEAM | GP-GS  | MIN/AVG   | FG-FGA  | FG%  | 3FG-3FGA | 3FG% | FT-FTA  | FT%  | OFF | DEF  | TOT  | AVG | PF-FO | Α   | то | BLK | STL | PTS  | AVG  |
| 2020-21 | NU   | 9-0    | 24/2.7    | 4-9     | .444 | 0-0      | .000 | 1-4     | .250 | 4   | 2    | 6    | 0.7 | 6-0   | 1   | 2  | 1   | 0   | 9    | 1.0  |
| 2021-22 | NU   | 15-0   | 65/4.3    | 9-13    | .692 | 0-0      | .000 | 9-17    | .529 | 5   | 15   | 20   | 1.3 | 14-0  | 5   | 5  | 3   | 1   | 27   | 1.8  |
| 2022-23 | NU   | 34-25  | 715/21.0  | 86-140  | .614 | 0-0      | .000 | 43-90   | .478 | 74  | 111  | 185  | 5.4 | 68-0  | 41  | 30 | 40  | 22  | 215  | 6.3  |
| 2023-24 | NU   | 29-24  | 646/22.3  | 67-102  | .657 | 0-0      | .000 | 21-40   | .525 | 43  | 82   | 125  | 4.3 | 81-5  | 53  | 18 | 40  | 15  | 155  | 5.3  |
| 2024-25 | NU   | 31-31  | 745/24.0  | 62-103  | .602 | 0-0      | .000 | 38-72   | .528 | 64  | 104  | 168  | 5.4 | 67-1  | 43  | 21 | 41  | 20  | 162  | 5.2  |
| TOTA    | ΔL   | 118-80 | 2195/18.6 | 228-367 | .621 | 0-0      | .000 | 112-223 | .502 | 190 | 314  | 504  | 4.3 | 236-6 | 143 | 76 | 125 | 58  | 568  | 4.8  |



11, vs. lowa (3/2/24)
FG
4, vs. lowa (3/2/24)
3PT FG
1, vs. lowa (3/2/24)
FREE THROWS MADE
4 (2x), last vs. USC (2/4/25)
REBOUNDS
6, vs. FAU (3/22/24)
ASSISTS
2 (2x), last vs. Lehigh (11/5/24)
STEALS
2, vs. FAU (3/22/24)

29, vs. lowa (3/2/24) **BLOCKS** 2, vs. Wisconsin (3/15/24)

MINUTES

#### » SEASON HIGHS

**POINTS**4, vs. USC (2/4/25) **FG**N/A **3PT FG** 

N/A FREE THROWS MADE 4, vs. USC (2/4/25)

REBOUNDS 2, at lowa (12/3/24) ASSISTS

2, vs. Lehigh (11/5/24) **STEALS** 

1, at lowa (12/3/24) **MINUTES** 

13, vs. USC (2/4/25)

N/A

BLOCKS

» TRACKING Season Career

 10+ points
 0
 1

 10+ rebounds
 0
 0

 5+ assists
 0
 0

 Double-doubles
 0
 0

43 BLAKE SMITH JR. · G · 6 · 6 · BLUE BELL, PA. / GERMANTOWN ACADEMY

#### » NEWS & NOTES

2023-24: Walk-on that was intending on redshirting, but started playing due to others injuries ... Played 13 minutes in a win at Indiana (2/18), posting an assist and a steal ... Played 14 minutes against Michigan (2/22) and was +9 ... Earned first career start and recorded 6 points, a career-high 5 boards and 27 minutes played at Maryland (2/28) ... Posted a career-high 11 points, 2 assists and 29 minutes played against Iowa (3/2) ... Became the 4th NU player to shoot 100% (min. 4 attempts) from the floor and 100% (min. 2 attempts) from the free throw line since 2010-11 ... Set a career-high of 2 blocks vs. Wisconsin (3/15) ... Pulled down six rebounds and swiped two steals in 12 minutes against Florida Atlantic in the NCAA Tournament First Round (3/22).

2022-23: Appeared in three games as a true first-year ... Scored first career points and snagged first career rebound in a win against Chicago State (11/7).

PRIOR TO NORTHWESTERN: Named All-Inter-Academic League as a senior ... Scored a career-high 35 points against Penn Charter

**PERSONAL:** Dad, Larry, ,was a walk-on basketball player at North Carolina, and was a teammate of current Tar Heels head coach Hubert Davis ... Sister Alexis plays soccer at Georgetown ... Walk-on.

|                     |            |    |       | Tota   | al   | 3-Pointe | ers  | Free th | irows |     | Rebo | unds | 5   |    |   |    |       |       |     |     |
|---------------------|------------|----|-------|--------|------|----------|------|---------|-------|-----|------|------|-----|----|---|----|-------|-------|-----|-----|
| Opponent            | Date       | GS | MIN   | FG-FGA | PCT  | 3FG-3FGA | PCT  | FT-FTA  | PCT   | OFF | DEF  | тот  | AVG | PF | Α | то | BLK S | STL I | PTS | AVG |
| Lehigh              | 11/04/2024 |    | 09:50 | 0-0    | .000 | 0-0      | .000 | 2-2     | 1.000 | 0   | 0    | 0    | 0.0 | 3  | 2 | 0  | 0     | 0     | 2   | 2.0 |
| at Dayton           | 11/09/2024 |    | 05:50 | 0-0    | .000 | 0-0      | .000 | 0-0     | .000  | 0   | 0    | 0    | 0.0 | 2  | 0 | 0  | 0     | 0     | 0   | 1.0 |
| UIC                 | 11/12/2024 |    | 02:45 | 0-1    | .000 | 0-0      | .000 | 0-0     | .000  | 0   | 0    | 0    | 0.0 | 0  | 0 | 0  | 0     | 0     | 0   | 0.7 |
| Pepperdine          | 11/22/2024 |    | 01:33 | 0-0    | .000 | 0-0      | .000 | 0-0     | .000  | 0   | 0    | 0    | 0.0 | 1  | 0 | 1  | 0     | 0     | 0   | 0.5 |
| vs UNLV             | 11/29/2024 |    | 03:01 | 0-0    | .000 | 0-0      | .000 | 0-0     | .000  | 0   | 0    | 0    | 0.0 | 1  | 0 | 1  | 0     | 0     | 0   | 0.4 |
| at Iowa             | 12/03/2024 |    | 08:15 | 0-1    | .000 | 0-1      | .000 | 0-0     | .000  | 0   | 2    | 2    | 0.3 | 2  | 0 | 0  | 0     | 1     | 0   | 0.3 |
| Illinois            | 12/06/2024 |    | 00:37 | 0-0    | .000 | 0-0      | .000 | 0-0     | .000  | 0   | 0    | 0    | 0.3 | 0  | 0 | 0  | 0     | 0     | 0   | 0.3 |
| DePaul              | 12/21/2024 |    | 00:56 | 0-0    | .000 | 0-0      | .000 | 0-0     | .000  | 0   | 0    | 0    | 0.3 | 0  | 0 | 0  | 0     | 0     | 0   | 0.3 |
| Northeastern        | 12/29/2024 |    | 00:43 | 0-0    | .000 | 0-0      | .000 | 0-0     | .000  | 0   | 0    | 0    | 0.2 | 0  | 0 | 0  | 0     | 0     | 0   | 0.2 |
| at Purdue           | 01/05/2025 |    | 00:27 | 0-0    | .000 | 0-0      | .000 | 0-0     | .000  | 0   | 1    | 1    | 0.3 | 0  | 0 | 0  | 0     | 0     | 0   | 0.2 |
| Michigan St.        | 01/12/2025 |    | 00:05 | 0-0    | .000 | 0-0      | .000 | 0-0     | .000  | 0   | 0    | 0    | 0.3 | 1  | 0 | 0  | 0     | 0     | 0   | 0.2 |
| Maryland            | 01/16/2025 |    | 00:06 | 0-0    | .000 | 0-0      | .000 | 0-0     | .000  | 0   | 0    | 0    | 0.3 | 0  | 0 | 0  | 0     | 0     | 0   | 0.2 |
| at Michigan         | 01/19/2025 |    | 07:18 | 0-0    | .000 | 0-0      | .000 | 0-0     | .000  | 0   | 0    | 0    | 0.2 | 1  | 0 | 0  | 0     | 0     | 0   | 0.2 |
| Indiana             | 01/22/2025 |    | 01:32 | 0-0    | .000 | 0-0      | .000 | 0-0     | .000  | 0   | 0    | 0    | 0.2 | 0  | 0 | 0  | 0     | 0     | 0   | 0.1 |
| Wisconsin           | 02/01/2025 |    | 00:40 | 0-0    | .000 | 0-0      | .000 | 0-0     | .000  | 0   | 0    | 0    | 0.2 | 1  | 0 | 0  | 0     | 0     | 0   | 0.1 |
| Southern California | 02/04/2025 |    | 13:11 | 0-0    | .000 | 0-0      | .000 | 4-6     | .667  | 0   | 0    | 0    | 0.2 | 3  | 1 | 0  | 0     | 0     | 4   | 0.4 |
| at Ohio St.         | 02/20/2025 |    | 00:05 | 0-0    | .000 | 0-0      | .000 | 0-0     | .000  | 0   | 0    | 0    | 0.2 | 0  | 0 | 0  | 0     | 0     | 0   | 0.4 |
| Totals              |            | 0  | 56:54 | 0-2    | .000 | 0-1      | .000 | 6-8     | .750  | 0   | 3    | 3    | 0.2 | 15 | 3 | 2  | 0     | 1     | 6   | 0.4 |

| Games<br>Played | Minutes/<br>game | Points/<br>game | FG<br>Pct | 3FG<br>Pct | FT Pct | Rebounds/<br>game | Assists/<br>game | Turnovers/<br>game | Assist/Turnover ratio | Steals/<br>game | Blocks/<br>game |
|-----------------|------------------|-----------------|-----------|------------|--------|-------------------|------------------|--------------------|-----------------------|-----------------|-----------------|
| 17              | 3.3              | 0.4             | 0.0       | 0.0        | 75.0   | 0.2               | 0.2              | 0.1                | 1.5                   | 0.1             | 0.0             |

|         |      |       |          | Field C | Goals | 3-Poir   | nt   | F-Thr  | ows  | F   | Rebo | und | 5   |       |   |    |     |     | Scor  | ing |
|---------|------|-------|----------|---------|-------|----------|------|--------|------|-----|------|-----|-----|-------|---|----|-----|-----|-------|-----|
| SEASON  | TEAM | GP-GS | MIN/AVG  | FG-FGA  | FG%   | 3FG-3FGA | 3FG% | FT-FTA | FT%  | OFF | DEF  | тот | AVG | PF-FO | Α | то | BLK | STL | PTS / | AVG |
| 2022-23 | NU   | 3-0   | 4/1.5    | 1-1     | 1.000 | 0-0      | .000 | 0-0    | .000 | 1   | 0    | 1   | 0.3 | 0-0   | 0 | 0  | 0   | 0   | 2     | 0.7 |
| 2023-24 | NU   | 11-2  | 151/13.8 | 7-11    | .636  | 1-3      | .333 | 11-18  | .611 | 8   | 11   | 19  | 1.7 | 15-0  | 5 | 6  | 2   | 6   | 26    | 2.4 |
| 2024-25 | NU   | 17-0  | 57/3.3   | 0-2     | .000  | 0-1      | .000 | 6-8    | .750 | 0   | 3    | 3   | 0.2 | 15-0  | 3 | 2  | 0   | 1   | 6     | 0.4 |
| TOTA    | AL.  | 31-2  | 213/6.9  | 8-14    | .571  | 1-4      | .250 | 17-26  | .654 | 9   | 14   | 23  | 0.7 | 30-0  | 8 | 8  | 2   | 7   | 34    | 1.1 |



19, at Purdue (1/5/25) FG

8, at Purdue (1/5/25) 3PT FG

3, at Purdue (1/5/25)

FREE THROWS MADE

4, at Ohio State (2/20/25) **REBOUNDS** 

5 (3x), last at Ohio State (2/20/25) **ASSISTS** 

5, vs. Lehigh (11/5/24) **STEALS** 

2 (2x), last vs. Nebraska (2/16/25) MINUTES

25, at Ohio State (2/20/25) **BLOCKS** 

3, vs. Rutgers (1/29/25)

#### **» SEASON HIGHS**

**POINTS** 

19, at Purdue (1/5/25) FG

8, at Purdue (1/5/25) 3PT FG

3, at Purdue (1/5/25)

**FREE THROWS MADE** 

4, at Ohio State (2/20/25)

**REBOUNDS** 

5 (3x), last at Ohio State (2/20/25) **ASSISTS** 

5, vs. Lehigh (11/5/24)

**STEALS** 

2 (2x), last vs. Nebraska (2/16/25) **MINUTES** 

25, at Ohio State (2/20/25) **BLOCKS** 

3, vs. Rutgers (1/29/25)

#### » TRACKING Season Career

| 10+ points    | 2   | 2 |
|---------------|-----|---|
| 10+ rebounds  | 0   | 0 |
| 5+ assists    | 1   | 1 |
| Double-double | s 0 | 0 |
|               |     |   |

#### 44 ANGELO CIARAVINO FY. · G · 6 · CHICAGO, ILL. / MOUNT CARMEL HS

#### **» NEWS & NOTES**

2024-25: Logged 7 points, 4 rebounds and 5 assists in collegiate debut against Lehigh (11/4) ... Scored in double-figures for the first time in his career, scoring 12 points at Dayton (11/9) ... Posted a career-high 19 points against Purdue (1/2), becoming the first Northwestern first-year to score 19+ points since Boo Buie against Rutgers (2/9/20) ... Also became the first Wildcat first-year to lead the team in scoring since Ryan Young on Feb. 18, 2020 against Maryland ... Earned his first career start vs. Maryland, the first Northwestern first-year to start since Julian Roper on March 6, 2022, against Minnesota.

PRIOR TO NORTHWESTERN: Rated as a three-star prospect by 247Sports and ranked as the No. 5 player in Illinois and No. 31 small forward in the nation ... In his senior season at Mount Carmel, was named to the 1st Team All-City by the Chicago Sun-Times while averaging a team-high 15.8 points ... Helped Mount Carmel reach the Class 3A State Championship in his senior season.

|                     |            |    |        | Tot    | al    | 3-Point  | ers   | Free t | hrows | F   | Rebo | unds | 6   |    |    |    |     |     |     |     |
|---------------------|------------|----|--------|--------|-------|----------|-------|--------|-------|-----|------|------|-----|----|----|----|-----|-----|-----|-----|
| Opponent            | Date       | GS | MIN    | FG-FGA | PCT   | 3FG-3FGA | PCT   | FT-FTA | PCT   | OFF | DEF  | тот  | AVG | PF | Α  | то | BLK | STL | PTS | AVG |
| Lehigh              | 11/04/2024 |    | 17:19  | 3-5    | .600  | 1-1      | 1.000 | 0-2    | .000  | 1   | 3    | 4    | 4.0 | 3  | 5  | 1  | 0   | 1   | 7   | 7.0 |
| at Dayton           | 11/09/2024 |    | 20:41  | 5-7    | .714  | 1-2      | .500  | 1-1    | 1.000 | 1   | 1    | 2    | 3.0 | 4  | 1  | 1  | 0   | 2   | 12  | 9.5 |
| UIC                 | 11/12/2024 |    | 13:49  | 1-2    | .500  | 0-0      | .000  | 2-2    | 1.000 | 1   | 3    | 4    | 3.3 | 2  | 2  | 0  | 0   | 0   | 4   | 7.7 |
| Eastern III.        | 11/15/2024 |    | 22:36  | 2-3    | .667  | 0-0      | .000  | 0-1    | .000  | 4   | 1    | 5    | 3.8 | 1  | 0  | 3  | 0   | 1   | 4   | 6.8 |
| Montana St.         | 11/19/2024 |    | 07:59  | 1-3    | .333  | 0-1      | .000  | 1-1    | 1.000 | 2   | 0    | 2    | 3.4 | 1  | 1  | 0  | 0   | 0   | 3   | 6.0 |
| Pepperdine          | 11/22/2024 |    | 10:22  | 0-1    | .000  | 0-0      | .000  | 0-0    | .000  | 0   | 0    | 0    | 2.8 | 2  | 0  | 0  | 0   | 0   | 0   | 5.0 |
| vs Butler           | 11/28/2024 |    | 01:40  | 0-0    | .000  | 0-0      | .000  | 0-0    | .000  | 0   | 0    | 0    | 2.4 | 0  | 0  | 0  | 0   | 0   | 0   | 4.3 |
| vs UNLV             | 11/29/2024 |    | 04:01  | 0-0    | .000  | 0-0      | .000  | 0-0    | .000  | 0   | 0    | 0    | 2.1 | 1  | 0  | 2  | 0   | 0   | 0   | 3.8 |
| at Iowa             | 12/03/2024 |    | 01:20  | 0-0    | .000  | 0-0      | .000  | 0-0    | .000  | 0   | 0    | 0    | 1.9 | 0  | 0  | 0  | 0   | 0   | 0   | 3.3 |
| DePaul              | 12/21/2024 |    | 00:18  | 0-0    | .000  | 0-0      | .000  | 0-0    | .000  | 0   | 0    | 0    | 1.7 | 0  | 0  | 0  | 0   | 0   | 0   | 3.0 |
| Northeastern        | 12/29/2024 |    | 02:47  | 1-1    | 1.000 | 0-0      | .000  | 0-0    | .000  | 0   | 0    | 0    | 1.5 | 0  | 0  | 0  | 0   | 0   | 2   | 2.9 |
| at Penn St.         | 01/02/2025 |    | 09:08  | 3-5    | .600  | 2-4      | .500  | 0-0    | .000  | 0   | 1    | 1    | 1.5 | 4  | 0  | 0  | 0   | 1   | 8   | 3.3 |
| at Purdue           | 01/05/2025 |    | 20:33  | 8-14   | .571  | 3-7      | .429  | 0-1    | .000  | 2   | 2    | 4    | 1.7 | 3  | 0  | 2  | 0   | 1   | 19  | 4.5 |
| Michigan St.        | 01/12/2025 |    | 08:15  | 2-6    | .333  | 1-3      | .333  | 0-0    | .000  | 2   | 1    | 3    | 1.8 | 3  | 0  | 0  | 0   | 0   | 5   | 4.6 |
| Maryland            | 01/16/2025 | *  | 16:14  | 1-3    | .333  | 0-2      | .000  | 1-1    | 1.000 | 0   | 0    | 0    | 1.7 | 1  | 1  | 1  | 0   | 0   | 3   | 4.5 |
| at Michigan         | 01/19/2025 | *  | 21:57  | 0-1    | .000  | 0-0      | .000  | 0-0    | .000  | 1   | 1    | 2    | 1.7 | 1  | 0  | 0  | 0   | 0   | 0   | 4.2 |
| Indiana             | 01/22/2025 | *  | 07:28  | 0-2    | .000  | 0-2      | .000  | 2-4    | .500  | 0   | 1    | 1    | 1.6 | 0  | 0  | 1  | 0   | 0   | 2   | 4.1 |
| at Illinois         | 01/26/2025 | *  | 19:34  | 1-4    | .250  | 0-1      | .000  | 0-0    | .000  | 2   | 2    | 4    | 1.8 | 0  | 2  | 0  | 1   | 1   | 2   | 3.9 |
| Rutgers             | 01/29/2025 | *  | 18:12  | 1-4    | .250  | 0-2      | .000  | 3-4    | .750  | 1   | 2    | 3    | 1.8 | 3  | 2  | 0  | 3   | 1   | 5   | 4.0 |
| Wisconsin           | 02/01/2025 | *  | 20:31  | 0-6    | .000  | 0-3      | .000  | 0-0    | .000  | 0   | 1    | 1    | 1.8 | 2  | 2  | 2  | 1   | 1   | 0   | 3.8 |
| Southern California | 02/04/2025 | *  | 03:39  | 0-0    | .000  | 0-0      | .000  | 0-0    | .000  | 0   | 0    | 0    | 1.7 | 2  | 0  | 2  | 0   | 0   | 0   | 3.6 |
| at Washington       | 02/08/2025 |    | 11:22  | 0-1    | .000  | 0-0      | .000  | 2-2    | 1.000 | 0   | 2    | 2    | 1.7 | 1  | 0  | 1  | 0   | 1   | 2   | 3.5 |
| at Oregon           | 02/11/2025 |    | 05:13  | 1-1    | 1.000 | 0-0      | .000  | 0-0    | .000  | 0   | 1    | 1    | 1.7 | 1  | 0  | 1  | 1   | 0   | 2   | 3.5 |
| Nebraska            | 02/16/2025 |    | 12:49  | 2-5    | .400  | 1-1      | 1.000 | 1-2    | .500  | 4   | 1    | 5    | 1.8 | 2  | 0  | 2  | 0   | 2   | 6   | 3.6 |
| at Ohio St.         | 02/20/2025 |    | 25:01  | 1-2    | .500  | 0-0      | .000  | 4-4    | 1.000 | 2   | 3    | 5    | 2.0 | 3  | 0  | 0  | 0   | 1   | 6   | 3.7 |
| at Minnesota        | 02/25/2025 |    | 08:35  | 1-4    | .250  | 1-1      | 1.000 | 0-0    | .000  | 0   | 1    | 1    | 1.9 | 1  | 1  | 0  | 1   | 0   | 3   | 3.7 |
| lowa                | 02/28/2025 |    | 09:47  | 1-4    | .250  | 0-2      | .000  | 0-0    | .000  | 2   | 2    | 4    | 2.0 | 2  | 0  | 0  | 0   | 1   | 2   | 3.6 |
| UCLA                | 03/03/2025 |    | 04:03  | 0-0    | .000  | 0-0      | .000  | 0-0    | .000  | 0   | 0    | 0    | 1.9 | 0  | 0  | 0  | 0   | 0   | 0   | 3.5 |
| at Maryland         | 03/08/2025 |    | 07:16  | 0-0    | .000  | 0-0      | .000  | 0-0    | .000  | 0   | 0    | 0    | 1.9 | 1  | 0  | 0  | 0   | 0   | 0   | 3.3 |
| Totals              |            | 7  | 332:30 | 35-84  | .417  | 10-32    | .313  | 17-25  | .680  | 25  | 29   | 54   | 1.9 | 44 | 17 | 19 | 7   | 14  | 97  | 3.3 |

| Games<br>Played | Minutes/<br>game | Points/<br>game | FG Pct | 3FG<br>Pct | FT Pct | Rebounds/<br>game | Assists/<br>game | Turnovers/<br>game | Assist/Turnover ratio | Steals/<br>game | Blocks/<br>game |
|-----------------|------------------|-----------------|--------|------------|--------|-------------------|------------------|--------------------|-----------------------|-----------------|-----------------|
| 29              | 11.5             | 3.3             | 41.7   | 31.3       | 68.0   | 1.9               | 0.6              | 0.7                | 0.9                   | 0.5             | 0.2             |

|         | Field Goal |       |          | ioals  | 3-Poir | nt       | F-Thr | ows    | I    | Rebo | unds | 5   |     |       |    |    |     | Sco | ring |     |
|---------|------------|-------|----------|--------|--------|----------|-------|--------|------|------|------|-----|-----|-------|----|----|-----|-----|------|-----|
| SEASON  | TEAM       | GP-GS | MIN/AVG  | FG-FGA | FG%    | 3FG-3FGA | 3FG%  | FT-FTA | FT%  | OFF  | DEF  | TOT | AVG | PF-FO | Α  | то | BLK | STL | PTS  | AVG |
| 2024-25 | NU         | 29-7  | 333/11.5 | 35-84  | .417   | 10-32    | .313  | 17-25  | .680 | 25   | 29   | 54  | 1.9 | 44-0  | 17 | 19 | 7   | 14  | 97   | 3.3 |
| TOTA    | 4L         | 29-7  | 333/11.5 | 35-84  | .417   | 10-32    | .313  | 17-25  | .680 | 25   | 29   | 54  | 1.9 | 44-0  | 17 | 19 | 7   | 14  | 97   | 3.3 |



### **GUS HURLBURT** R-SO. · F · 6-9 · ENDERLIN, N.D / ENDERLIN HS

#### **» NEWS & NOTES**

2023-24: Saw first career playing time and scored a basket on his first career shot attempt against Detroit Mercy (12/10).

2022-23: Did not see action ... Redshirted.

**PRIOR TO NORTHWESTERN:** As a senior at Enderlin HS averaged 16.8 points and 8.8 rebounds per game ... Over four-year high school career, scored 1,291 points ... Named second team all-state in 2022 ... Three-time all-regional selection in 2020, 2021 and 2022 ... Member of region championship teams in 2021 and 2022 ... Participated in the North Dakota Lion's All-Star Game ... Played club ball for D1 Minnesota.

**PERSONAL:** Brother, Joe, plays basketball at Colorado ... Only member of the entire Northwestern Class of 2026 from North Dakota ... At Enderlin HS, graduated with 26 people in his class.

#### **» CAREER HIGHS**

**POINTS** 

2, vs. Detroit Mercy (12/10/23) **FG** 

1, vs. Detroit Mercy (12/10/23)

3PT FG

N/A

FREE THROWS MADE

N/A

**REBOUNDS** 

N/A

**ASSISTS** 

N/A

**STEALS** 

N/A

MINUTES 2, vs. Detroit Mercy (12/10/23)

BLOCKS

N/A

|            |            |    |       | Tota   |      | 3-Point  |      | Free th |      |     |     | unds |     |      |      |     |     |     |     |
|------------|------------|----|-------|--------|------|----------|------|---------|------|-----|-----|------|-----|------|------|-----|-----|-----|-----|
| Opponent   | Date       | GS | MIN   | FG-FGA | PCT  | 3FG-3FGA | PCT  | FT-FTA  | PCT  | OFF | DEF | тот  | AVG | PF / | A TO | BLK | STL | PTS | AVG |
| Lehigh     | 11/04/2024 |    | 01:11 | 0-0    | .000 | 0-0      | .000 | 0-0     | .000 | 0   | 0   | 0    | 0.0 | 0 (  | 0 0  | 0   | 0   | 0   | 0.0 |
| Pepperdine | 11/22/2024 |    | 00:33 | 0-0    | .000 | 0-0      | .000 | 0-0     | .000 | 0   | 0   | 0    | 0.0 | 0 (  | 0 0  | 0   | 0   | 0   | 0.0 |
| at Purdue  | 01/05/2025 |    | 00:20 | 0-0    | .000 | 0-0      | .000 | 0-0     | .000 | 0   | 0   | 0    | 0.0 | 0 (  | 0 0  | 0   | 0   | 0   | 0.0 |
| Totals     |            | 0  | 02:03 | 0-0    | .000 | 0-0      | .000 | 0-0     | .000 | 0   | 0   | 0    | 0.0 | 0 (  | 0 (  | 0   | 0   | 0   | 0.0 |

#### **Player Averages**

| Games<br>Played | Minutes/<br>game | Points/<br>game | FG<br>Pct | 3FG<br>Pct | FT<br>Pct | Rebounds/<br>game | Assists/<br>game | Turnovers/<br>game | Assist/Turnover ratio | Steals/<br>game | Blocks/<br>game |
|-----------------|------------------|-----------------|-----------|------------|-----------|-------------------|------------------|--------------------|-----------------------|-----------------|-----------------|
| 3               | 0.7              | 0.0             | 0.0       | 0.0        | 0.0       | 0.0               | 0.0              | 0.0                | 0.0                   | 0.0             | 0.0             |

#### **» SEASON HIGHS**

**POINTS** 

N/A FG

N/A

3PT FG

N/A

FREE THROWS MADE

N/A **REBOUNDS** 

N/A

ASSISTS

N/A

**STEALS** 

N/A MINUTES

1, vs. Lehigh (11/5/24)

**BLOCKS** 

N/A

#### » TRACKING Season Career

| 10+ points     | 0 | 0 |
|----------------|---|---|
| 10+ rebounds   | 0 | 0 |
| 5+ assists     | 0 | 0 |
| Double-doubles | 0 | 0 |

|         | ASON TEAM GP-GS MIN// |       |         | Field ( | Goals | 3-Poii   | nt   | F-Thr  | ows  | F   | Rebo | unds | 5   |       |   |    |     |     | Scoring |
|---------|-----------------------|-------|---------|---------|-------|----------|------|--------|------|-----|------|------|-----|-------|---|----|-----|-----|---------|
| SEASON  | TEAM                  | GP-GS | MIN/AVG | FG-FGA  | FG%   | 3FG-3FGA | 3FG% | FT-FTA | FT%  | OFF | DEF  | тот  | AVG | PF-FO | Α | то | BLK | STL | PTS AVG |
| 2023-24 | NU                    | 6-0   | 6/0.9   | 1-1     | 1.000 | 0-0      | .000 | 0-0    | .000 | 0   | 0    | 0    | 0.0 | 0-0   | 0 | 0  | 0   | 0   | 2 0.3   |
| 2024-25 | NU                    | 3-0   | 2/0.7   | 0-0     | .000  | 0-0      | .000 | 0-0    | .000 | 0   | 0    | 0    | 0.0 | 0-0   | 0 | 0  | 0   | 0   | 0.0     |
| TOT     | AL                    | 9-0   | 8/0.8   | 1-1     | 1.000 | 0-0      | .000 | 0-0    | .000 | 0   | 0    | 0    | 0.0 | 0-0   | 0 | 0  | 0   | 0   | 2 0.2   |

| » SITUATIONAL RECORDS  | » THIS AND THA           | λ <b>T</b>          |              | » SEASON POINT TOTAL HIGHS              |
|--|--------------------------|---------------------|--------------|---|
| SITUATION RECORD   | <b>LED NU IN SCORING</b> | (INCLUDES 1         | ΓIES)        | CATEGORY TOTAL                          |
| Home   |                          | SEASON              | CAREER       | NORTHWESTERN                            |
| Away   | Ty Berry                 | 5                   | 14           | Game 90 (11/4 vs. Lehigh)               |
| Neutral  | Brooks Barnhizer         | 6                   | 13           | First Half 51 (11/4 vs. Lehigh)         |
| TOUR OF THE PERSON OF THE PERS | Angelo Ciaravino         | 1                   | 1            | Second Half 54 (1/22 vs. Indiana)       |
| vs. Big Ten Opponents 7-13   | Jalen Leach              | 5                   | 5            | Overtime 14 (12/6 vs. Illinois)         |
| vs. Non-Conference Opponents 9-2   | Nick Martinelli          | 15                  | 18           | Over time                               |
| vs. Ranked   | K.J. Windham             | 1                   | 1            | ODDONENTS                               |
|  |                          |                     |              | OPPONENTS                               |
| vs. Unranked Teams 15-9  | 20+ POINT GAMES          |                     |              | Game 84 (1/2 at Penn State)             |
|  |                          | SEASON              | CAREER       | First Half 47 (1/12 vs. Michigan State) |
| Score 70+ Points 12-7  | Brooks Barnhizer         | 11                  | 17           | Second Half 50 (2/1 vs. Wisconsin)      |
| Score 60-69 Points 4-8   | Ty Berry                 | 6                   | 12           | Overtime                                |
| Score 50-59 Points 0-0   | Jalen Leach              | 4                   | 4            | " SEASON DOINT TOTAL LOWS               |
| Score Fewer Than 50 Points 0-0   | Nick Martinelli          | 16                  | 18           | » SEASON POINT TOTAL LOWS CATEGORY      |
|  | K.J. Windham             | 2                   | 2            |   |
| Opponents Score 70+ Points 4-14  |                          |                     |              | NORTHWESTERN                            |
| Opponents Score 60-69 Points 7-1   | 10+ POINT GAMES          |                     |              | Game 61 (2x) (last 3/8 at Maryland)     |
| Opponents Score 50-59 Points 3-0   |                          | SEASON              | CAREER       | First Half 18 (1/5 at Purdue)           |
| Opponents Score Fewer Than 50 Points 2-0   | Ty Berry                 | 17                  | 57           | Second Half                             |
| Outrebound Opponents 7-6   | Brooks Barnhizer         | 15                  | 55           | Overtime 8 (1/16 vs. Maryland)          |
| • •  | Angelo Ciaravino         | 2                   | 2            |   |
| Record More Assists Than Opponents 9-3   | Luke Hunger              | 2                   | 5            | OPPONENTS                               |
| Outshoot Opponents 13-4  | Jalen Leach              | 17                  | 52           | Game 46 (11/4 vs. Lehigh)               |
| Shoot .500 or Better 4-1   | Nick Martinelli          | 30                  | 42           | First Half 15 (11/4 vs. Lehigh)         |
| Opponents Shoot .500 or Better 1-7   | Justin Mullins           | 3                   | 19           | Second Half 25 (2/20 at Ohio State)     |
| Make More 3FG Than Opponent 7-4  | Matthew Nicholson        | 4                   | 13           | Overtime 0 (11/15 vs. EIU)              |
| Outscore Opponents in the Paint 12-7   | Blake Smith              | 0                   | 1            |   |
| Outscore Opponents in Second Chance Points 11-7  | K.J. Windham             | 5                   | 5            | » WINS VS. LOSSES                       |
| Outscore Opponents in Fast Break Points 7-9  |                          |                     |              | CATEGORY LOSSES                         |
| Bench Outscores Opponent's Bench 9-6   | 10+ REBOUND GAME         | S                   |              | Points Per Game 75.1 70.3               |
| Leading at Halftime 13-6   |                          | SEASON              | CAREER       | Opp. Points Per Game 62.3 76.0          |
| Trailing at Halftime   | Ty Berry                 | 0                   | 3            | FG Percentage 45.9 42.3                 |
| Tied at Halftime 0-0   | Brooks Barnhizer         | 9                   | 21           | •                                       |
| ried at riatitime  | Nick Martinelli          | 5                   | 6            | Opp. FG Percentage 39.9 47.6            |
| Mandau   | Matthew Nicholson        | 2                   | 6            | 3FG Percentage 35.8 31.8                |
| Monday   |                          |                     |              | Opp 3FG Percentage 31.8 36.4            |
| Tuesday  | DOUBLE-DOUBLES           |                     |              | FT Percentage 69.5 79.3                 |
| Wednesday 1-1  |                          | SEASON              | CAREER       | Opp. FT Percentage 73.2 75.5            |
| Thursday   | Ty Berry                 | 0                   | 3            | Rebounds Per Game 35.9 31.2             |
| Friday   | Brooks Barnhizer         | 9                   | 21           | Rebound Margin +2.33.4                  |
| Saturday   | Nick Martinelli          | 5                   | 6            | Assists Per Game 15.6 13.4              |
| Sunday   | Matthew Nicholson        | 0                   | 1            | Turnovers Per Game8.8 10.9              |
|  | » STARTING LIN           | <b>EUP COMI</b>     | BOS          | Steals Per Game 7.8 6.4                 |
| Night Games  | Berry, Clayton, Martin   | elli Mullins        | Nicholson    | Blocks Per Game 3.9 3.1                 |
| Day Games  | (3-5)                    | (Citi, 1 (Citi, 10) | 111011010011 |   |
| •  | (5 5)                    |                     |              |   |
| In Purple  | Berry, Ciaravino, Leac   | h. Martinelli.      | Nicholson    |   |
| In White   | (1-1)                    | ,                   |              |   |
| In Grey  | , ,                      |                     |              |   |
| In Gothics   | Barnhizer, Ciaravino,    | Leach, Martir       | nelli,       |   |
| In White Gothics   | Nicholson (2-3)          | •                   | •            |   |
| iii wiiite Gottiics 1-1  |                          |                     |              |   |
| Langet Minning Charles Aut (0.) (40 / 20)  | Barnhizer, Berry, Lead   | ch, Martinelli,     | Nicholson    |   |
| Longest Winning Streak   | (7-5)                    |                     |              |   |
| Longest Losing StreakL3 (3x) (2/8-2/16)  |                          |                     |              |   |
|  | Berry, Leach, Martinel   | lli, Nicholson      | , Windham    |   |
| TATA CHICACO'C BIC TEN TEA   | <b>⊿</b> (3-1)           |                     |              | 22                                      |

### THE LAST TIME IT HAPPENED

| Ranked in AP Top 25 #25, 12/1  |  |
|--|--|
| Ranked in AP 100 25  | 1/23   |
| Defeated a team ranked in AP Top 25  |  |
| Defeated an AP Top 10 team   |  |
| Defeated an AP Top 10 team on the road   |  |
| Defeated an AP Top 5 team  |  |
| Defeated the No. 1 team in AP poll   |  |
|  |  |
| Faced the No. 1 team in AP poll  |  |
| Played an overtime game  |  |
| Won an overtime game   |  |
| Played two-overtime game   |  |
| Played three-overtime game   | 3/80   |
| Won on a buzzer-beater   |  |
| Won by 40+ points  |  |
| Won by 50+ points  |  |
| Won by 60+ points  |  |
| Scored 100+ points   | 5/20   |
| Scored 50+ points in a half  | 1/25   |
| Scored 55+ points in a half  | 2/21   |
| Shot 60% or better from the field  | 0/24   |
| Shot 65% or better from the field  | 3/07   |
| Shot 90% or better from the free throw line  | 0/25   |
| Shot 95% or better from the free throw line  | 3/17   |
| Shot 100% from the free throw line   | 8/25   |
| 40+ free throw attempts  |  |
| 50+ rebounds   | 2/22   |
| Held opponent to 20 rebounds or fewer  |  |
| 30+ assists  |  |
| 10+ blocked shots  |  |
| 15+ steals   |  |
| 20+ steals   |  |
| 15+ 3-point field goals made   | 7/16   |
| 20+ 3-point field goals made   |  |
| 5 or fewer turnovers   | 1/25   |
| Opponent committed 20+ turnovers   |  |
| Opponent committed 30+ turnovers   |  |
| Held opponent to 25% or worse shooting   |  |
| Held opponent to 30% or worse shooting   | 2/2/   |
| 110td opposition to 00% of 110100 and on 11010 and 11010 |  |
| Held opponent to 30 points or less 30 vs. Oakland: 11/2  | 1/98   |
| Held opponent to 30 points or less   |  |
| Held opponent to 40 points or less   | 1/17   |
| Held opponent to 40 points or less   | 1/17<br>4/24   |
| Held opponent to 40 points or less   | 1/17<br>4/24   |
| Held opponent to 40 points or less   | 1/17<br>/4/24<br>1/17  |
| Held opponent to 40 points or less   | 1/17<br>/4/24<br>1/17  |
| Held opponent to 40 points or less   | 1/17<br>/4/24<br>1/17<br>/8/25   |
| Held opponent to 40 points or less   | 1/17<br>/4/24<br>1/17<br>/8/25<br>/9/24  |
| Held opponent to 40 points or less   | 1/17<br>(4/24<br>1/17<br>(8/25<br>(9/24<br>(3/23<br>(4/64  |
| Held opponent to 40 points or less   | 1/17<br>(4/24<br>1/17<br>(8/25<br>(9/24<br>(3/23<br>(4/64<br>(3/23)  |
| Held opponent to 40 points or less   | 1/17<br>(4/24<br>1/17<br>(8/25<br>(9/24<br>(3/23<br>(4/64<br>(3/23)  |
| Held opponent to 40 points or less   | 1/17<br>(4/24<br>1/17<br>(8/25<br>(9/24<br>(3/23<br>(4/64<br>(3/23)<br>(2/10   |
| Held opponent to 40 points or less   | 1/17<br>(4/24<br>1/17<br>(8/25<br>(9/24<br>(3/23<br>(4/64<br>(3/23<br>(2/10<br>(8/25   |
| Held opponent to 40 points or less  Held opponent to 15 points or less in a half.  Led by 40+ points at halftime.  15 vs. Lehigh (1st half); 11/  Led by 40+ points at halftime.  47 (55-8) vs. Chicago State; 12/1  INDIVIDUAL  20+ points  Nick Martinelli, 28 at Maryland; 3/ 30+ points  Nick Martinelli, 32 at Dayton; 11/ 35+ points  Boo Buie, 35 at Illinois; 2/2  40+ points in a half  Boo Buie, 22 at Illinois (1st half); 2/2  25+ points in a half  John Shurna, 25 at Northern Illinois (2nd half); 11/1  20+ points off the bench  K.J. Windham, 20 vs. lowa; 2/2   | 1/17<br>(4/24<br>1/17<br>(8/25<br>(9/24<br>(3/23<br>(4/64<br>(3/23<br>(2/10<br>(8/25<br>(5/88  |
| Held opponent to 40 points or less   | 1/17<br>(4/24<br>1/17<br>(8/25<br>(9/24<br>(3/23<br>2/10<br>(8/25<br>(5/88<br>6/25   |
| Held opponent to 40 points or less Held opponent to 15 points or less in a half. Led by 40+ points at halftime.  15 vs. Lehigh (1st half); 11/ Led by 40+ points at halftime.  47 (55-8) vs. Chicago State; 12/1  INDIVIDUAL  20+ points Nick Martinelli, 28 at Maryland; 3/ 30+ points Nick Martinelli, 32 at Dayton; 11/ 35+ points Boo Buie, 35 at Illinois; 2/2 20+ points in a half Boo Buie, 22 at Illinois (1st half); 2/2 20+ points in a half John Shurna, 25 at Northern Illinois (2nd half); 11/ 20+ points off the bench K.J. Windham, 20 vs. Iowa; 2/2 30+ points off the bench Jeff Grose, 32 vs. Rutgers*; 12/1 10+ rebounds  Matthew Nicholson 12, vs. Nebraska; 2/1   | 1/17<br>(4/24<br>1/17<br>(8/25<br>(9/24<br>(3/23<br>2/10<br>(8/25<br>(5/88<br>6/25<br>(6/17  |
| Held opponent to 40 points or less Held opponent to 15 points or less in a half. Led by 40+ points at halftime.  15 vs. Lehigh (1st half); 11/ Led by 40+ points at halftime.  47 (55-8) vs. Chicago State; 12/1  INDIVIDUAL  20+ points Nick Martinelli, 28 at Maryland; 3/ 30+ points Nick Martinelli, 32 at Dayton; 11/ 35+ points Boo Buie, 35 at Illinois; 2/2 40+ points Rich Falk, 49 vs. Iowa*; 2/2 20+ points in a half John Shurna, 25 at Northern Illinois (1st half); 2/2 25+ points off the bench NLJ. Windham, 20 vs. Iowa; 2/2 30+ points off the bench MLJ. Windham, 20 vs. Iowa; 2/2 30+ points off the bench MLJ. Windham, 20 vs. Iowa; 2/2 30+ points off the bench MLJ. Windham, 20 vs. Iowa; 2/2 30+ rebounds Matthew Nicholson 12, vs. Nebraska; 2/1   | 1/17<br>(4/24<br>1/17<br>(8/25)<br>(9/24)<br>(3/23)<br>(4/64)<br>(3/23)<br>(2/10)<br>(8/25)<br>(5/88)<br>(6/25)<br>(6/17)<br>(7/24)  |
| Held opponent to 40 points or less Held opponent to 15 points or less in a half. Led by 40+ points at halftime.  15 vs. Lehigh (1st half); 11/ Led by 40+ points at halftime.  47 (55-8) vs. Chicago State; 12/1  INDIVIDUAL  20+ points Nick Martinelli, 28 at Maryland; 3/ 30+ points Nick Martinelli, 32 at Dayton; 11/ 35+ points Boo Buie, 35 at Illinois; 2/2 40+ points Rich Falk, 49 vs. Iowa*; 2/2 20+ points in a half Boo Buie, 22 at Illinois (1st half); 2/2 25+ points off the bench NJohn Shurna, 25 at Northern Illinois (2nd half); 11/ 20+ points off the bench MK.J. Windham, 20 vs. Iowa*; 2/2 30+ points off the bench MK.J. Windham, 20 vs. Iowa*; 2/2 30+ points off the bench MK.J. Windham, 20 vs. Iowa*; 2/2 30+ points off the bench MK.J. Windham, 20 vs. Iowa*; 2/2 30+ points off the bench Dererk Pardon, 22 vs. Rutgers*; 12/10+ rebounds Dererk Pardon, 22 vs. Nebraska; 1/2 10+ assists. Boo Buie, 10 vs. Michigan State; 1/2  | 1/17<br>(4/24<br>1/17<br>(8/25)<br>(9/24<br>(3/23)<br>(4/64)<br>(3/23)<br>(2/10)<br>(8/25)<br>(5/88)<br>(6/25)<br>(6/17)<br>(7/24)<br>(0/18)   |
| Held opponent to 40 points or less Held opponent to 15 points or less in a half. Led by 40+ points at halftime.  15 vs. Lehigh (1st half); 11/ Led by 40+ points at halftime.  47 (55-8) vs. Chicago State; 12/1  INDIVIDUAL  20+ points Nick Martinelli, 28 at Maryland; 3/ 30+ points Nick Martinelli, 32 at Dayton; 11/ 35+ points Boo Buie, 35 at Illinois; 2/2 40+ points Rich Falk, 49 vs. lowa*; 2/2 20+ points in a half Boo Buie, 22 at Illinois (1st half); 2/2 25+ points in a half John Shurna, 25 at Northern Illinois (2nd half); 11/ 20+ points off the bench K.J. Windham, 20 vs. lowa; 2/2 30+ points off the bench Jeff Grose, 32 vs. Rutgers*; 12/1 10+ rebounds Dererk Pardon, 22 vs. Nebraska; 2/1 20+ rebounds Dererk Pardon, 22 vs. Nebraska; 1/2 10+ assists Boo Buie, 10 vs. Michigan State; 1/1 15+ assists Bryant McIntosh, 16 vs. Minnesota*; 1/1 5+ blocked shots Pete Nance, 5 at Nebraska; 3/   | 1/17<br>(4/24<br>1/17<br>(8/25)<br>(9/24)<br>(3/23)<br>(4/64)<br>(3/23)<br>(2/10)<br>(8/25)<br>(5/88)<br>(6/17)<br>(7/24)<br>(0/18)<br>(1/20)  |
| Held opponent to 40 points or less Held opponent to 15 points or less in a half. Led by 40+ points at halftime.  15 vs. Lehigh (1st half); 11/ Led by 40+ points at halftime.  47 (55-8) vs. Chicago State; 12/1  INDIVIDUAL  20+ points Nick Martinelli, 28 at Maryland; 3/ 30+ points Nick Martinelli, 32 at Dayton; 11/ 35+ points Boo Buie, 35 at Illinois; 2/2 40+ points Rich Falk, 49 vs. lowa*; 2/2 20+ points in a half Boo Buie, 22 at Illinois (1st half); 2/2 25+ points in a half John Shurna, 25 at Northern Illinois (2nd half); 11/ 20+ points off the bench K.J. Windham, 20 vs. lowa; 2/2 30+ points off the bench Jeff Grose, 32 vs. Rutgers*; 12/ 10+ rebounds Matthew Nicholson 12, vs. Nebraska; 2/1 20+ rebounds Dererk Pardon, 22 vs. Nebraska; 2/1 20+ resists Boo Buie, 10 vs. Michigan State; 1/1 5+ assists Bryant McIntosh, 16 vs. Minnesota*; 1/1 5+ blocked shots Jim Pitts, 10 vs. Purdue*; 1/   | 1/17<br>(4/24<br>1/17<br>(8/25)<br>(9/24<br>(3/23)<br>(4/64<br>(3/23)<br>(2/10)<br>(8/25)<br>(5/88<br>(6/25)<br>(6/17)<br>(7/24<br>(1/20)<br>(8/66)  |
| Held opponent to 40 points or less Held opponent to 15 points or less in a half. Led by 40+ points at halftime.  15 vs. Lehigh (1st half); 11/ Led by 40+ points at halftime.  47 (55-8) vs. Chicago State; 12/1  INDIVIDUAL  20+ points Nick Martinelli, 28 at Maryland; 3/ 30+ points Nick Martinelli, 32 at Dayton; 11/ 35+ points Boo Buie, 35 at Illinois; 2/2 40+ points Rich Falk, 49 vs. lowa*; 2/2 20+ points in a half Boo Buie, 22 at Illinois (1st half); 2/2 20+ points in a half John Shurna, 25 at Northern Illinois (2nd half); 1/2 20+ points off the bench K.J. Windham, 20 vs. lowa; 2/2 30+ points off the bench Jeff Grose, 32 vs. Rutgers*; 12/1 10+ rebounds Matthew Nicholson 12, vs. Nebraska; 2/1 20+ rebounds Dererk Pardon, 22 vs. Nebraska; 1/2 10+ assists Boo Buie, 10 vs. Michigan State; 1/ 15+ assists Bryant McIntosh, 16 vs. Minnesota*; 1/1 5+ assists Bryant McIntosh, 16 vs. Minnesota*; 1/1 5+ steals Brooks Barnhizer, 6 vs. Indiana; 1/2   | 1/17<br>/4/24<br>1/17<br>/8/25<br>/9/24<br>/3/23<br>/4/64<br>/3/23<br>/2/10<br>/5/88<br>/6/25<br>/6/17<br>/7/24<br>/0/18<br>/1/20<br>/8/66<br>/2/25  |
| Held opponent to 40 points or less   | 1/17<br>(4/24<br>1/17<br>(8/25<br>(9/24<br>(3/23)<br>(4/64<br>(3/23)<br>(2/10)<br>(8/25<br>(6/17<br>(7/24<br>(0/18)<br>(1/20)<br>(8/66<br>(2/25)<br>(2/25)   |
| Held opponent to 40 points or less   | 1/17<br>1/4/24<br>1/17<br>1/8/25<br>1/9/24<br>1/3/23<br>1/4/64<br>1/3/23<br>1/2/10<br>1/8/25<br>1/5/88<br>1/6/25<br>1/6/17<br>1/7/24<br>1/1/20<br>1/8/25<br>1/8/25<br>1/8/25<br>1/8/25<br>1/8/25<br>1/8/25<br>1/8/25<br>1/8/25<br>1/8/25<br>1/8/25<br>1/8/25<br>1/8/25<br>1/8/25<br>1/8/25<br>1/8/25<br>1/8/25<br>1/8/25<br>1/8/25<br>1/8/25<br>1/8/25<br>1/8/25<br>1/8/25<br>1/8/25<br>1/8/25<br>1/8/25<br>1/8/25<br>1/8/25<br>1/8/25<br>1/8/25<br>1/8/25<br>1/8/25<br>1/8/25<br>1/8/25<br>1/8/25<br>1/8/25<br>1/8/25<br>1/8/25<br>1/8/25<br>1/8/25<br>1/8/25<br>1/8/25<br>1/8/25<br>1/8/25<br>1/8/25<br>1/8/25<br>1/8/25<br>1/8/25<br>1/8/25<br>1/8/25<br>1/8/25<br>1/8/25<br>1/8/25<br>1/8/25<br>1/8/25<br>1/8/25<br>1/8/25<br>1/8/25<br>1/8/25<br>1/8/25<br>1/8/25<br>1/8/25<br>1/8/25<br>1/8/25<br>1/8/25<br>1/8/25<br>1/8/25<br>1/8/25<br>1/8/25<br>1/8/25<br>1/8/25<br>1/8/25<br>1/8/25<br>1/8/25<br>1/8/25<br>1/8/25<br>1/8/25<br>1/8/25<br>1/8/25<br>1/8/25<br>1/8/25<br>1/8/25<br>1/8/25<br>1/8/25<br>1/8/25<br>1/8/25<br>1/8/25<br>1/8/25<br>1/8/25<br>1/8/25<br>1/8/25<br>1/8/25<br>1/8/25<br>1/8/25<br>1/8/25<br>1/8/25<br>1/8/25<br>1/8/25<br>1/8/25<br>1/8/25<br>1/8/25<br>1/8/25<br>1/8/25<br>1/8/25<br>1/8/25<br>1/8/25<br>1/8/25<br>1/8/25<br>1/8/25<br>1/8/25<br>1/8/25<br>1/8/25<br>1/8/25<br>1/8/25<br>1/8/25<br>1/8/25<br>1/8/25<br>1/8/25<br>1/8/25<br>1/8/25<br>1/8/25<br>1/8/25<br>1/8/25<br>1/8/25<br>1/8/25<br>1/8/25<br>1/8/25<br>1/8/25<br>1/8/25<br>1/8/25<br>1/8/25<br>1/8/25<br>1/8/25<br>1/8/25<br>1/8/25<br>1/8/25<br>1/8/25<br>1/8/25<br>1/8/25<br>1/8/25<br>1/8/25<br>1/8/25<br>1/8/25<br>1/8/25<br>1/8/25<br>1/8/25<br>1/8/25<br>1/8/25<br>1/8/25<br>1/8/25<br>1/8/25<br>1/8/25<br>1/8/25<br>1/8/25<br>1/8/25<br>1/8/25<br>1/8/25<br>1/8/25<br>1/8/25<br>1/8/25<br>1/8/25<br>1/8/25<br>1/8/25<br>1/8/25<br>1/8/25<br>1/8/25<br>1/8/25<br>1/8/25<br>1/8/25<br>1/8/25<br>1/8/25<br>1/8/25<br>1/8/25<br>1/8/25<br>1/8/25<br>1/8/25<br>1/8/25<br>1/8/25<br>1/8/25<br>1/8/25<br>1/8/25<br>1/8/25<br>1/8/25<br>1/8/25<br>1/8/25<br>1/8/25<br>1/8/25<br>1/8/25<br>1/8/25<br>1/8/25<br>1/8/25<br>1/8/25<br>1/8/25<br>1/8/25<br>1/8/25<br>1/8/25<br>1/8/25<br>1/8/25<br>1/8/25<br>1/8/25<br>1/8/25<br>1/8/25<br>1/8/25<br>1/8/25<br>1/8/25<br>1/8/25<br>1/8/25<br>1/8/25<br>1/8/25<br>1/8/25<br>1/8/25<br>1/8/25<br>1/8/25<br>1/8/25<br>1/8/25<br>1/8/25<br>1/8/25<br>1/8/25<br>1/8/25<br>1/8/25<br>1/8/25<br>1/8/25<br>1/8/25<br>1/8/25<br>1/8/25<br>1/8/25<br>1/8/25<br>1/8/25<br>1/8/25<br>1/8/25<br>1/8/25<br>1/8/25<br>1/8/25<br>1/8/25<br>1/8/25<br>1/8/25<br>1/8/25<br>1/8/25<br>1/8/25<br>1/8/25<br>1/8/25<br>1/8/25<br>1/   |
| Held opponent to 40 points or less   | 1/17<br>1/4/24<br>1/17<br>1/8/25<br>1/9/24<br>1/3/23<br>1/4/64<br>1/3/23<br>1/2/10<br>1/8/25<br>1/5/88<br>1/6/25<br>1/6/17<br>1/7/24<br>1/1/20<br>1/1/20<br>1/1/20<br>1/1/20<br>1/1/20<br>1/1/20<br>1/1/20<br>1/1/20<br>1/1/20<br>1/1/20<br>1/1/20<br>1/1/20<br>1/1/20<br>1/1/20<br>1/1/20<br>1/1/20<br>1/1/20<br>1/1/20<br>1/1/20<br>1/1/20<br>1/1/20<br>1/1/20<br>1/1/20<br>1/1/20<br>1/1/20<br>1/1/20<br>1/1/20<br>1/1/20<br>1/1/20<br>1/1/20<br>1/1/20<br>1/1/20<br>1/1/20<br>1/1/20<br>1/1/20<br>1/1/20<br>1/1/20<br>1/1/20<br>1/1/20<br>1/1/20<br>1/1/20<br>1/1/20<br>1/1/20<br>1/1/20<br>1/1/20<br>1/1/20<br>1/1/20<br>1/1/20<br>1/1/20<br>1/1/20<br>1/1/20<br>1/1/20<br>1/1/20<br>1/1/20<br>1/1/20<br>1/1/20<br>1/1/20<br>1/1/20<br>1/1/20<br>1/1/20<br>1/1/20<br>1/1/20<br>1/1/20<br>1/1/20<br>1/1/20<br>1/1/20<br>1/1/20<br>1/1/20<br>1/1/20<br>1/1/20<br>1/1/20<br>1/1/20<br>1/1/20<br>1/1/20<br>1/1/20<br>1/1/20<br>1/1/20<br>1/1/20<br>1/1/20<br>1/1/20<br>1/1/20<br>1/1/20<br>1/1/20<br>1/1/20<br>1/1/20<br>1/1/20<br>1/1/20<br>1/1/20<br>1/1/20<br>1/1/20<br>1/1/20<br>1/1/20<br>1/1/20<br>1/1/20<br>1/1/20<br>1/1/20<br>1/1/20<br>1/1/20<br>1/1/20<br>1/1/20<br>1/1/20<br>1/1/20<br>1/1/20<br>1/1/20<br>1/1/20<br>1/1/20<br>1/1/20<br>1/1/20<br>1/1/20<br>1/1/20<br>1/1/20<br>1/1/20<br>1/1/20<br>1/1/20<br>1/1/20<br>1/1/20<br>1/1/20<br>1/1/20<br>1/1/20<br>1/1/20<br>1/1/20<br>1/1/20<br>1/1/20<br>1/1/20<br>1/1/20<br>1/1/20<br>1/1/20<br>1/1/20<br>1/1/20<br>1/1/20<br>1/1/20<br>1/1/20<br>1/1/20<br>1/1/20<br>1/1/20<br>1/1/20<br>1/1/20<br>1/1/20<br>1/1/20<br>1/1/20<br>1/1/20<br>1/1/20<br>1/1/20<br>1/1/20<br>1/1/20<br>1/1/20<br>1/1/20<br>1/1/20<br>1/1/20<br>1/1/20<br>1/1/20<br>1/1/20<br>1/1/20<br>1/1/20<br>1/1/20<br>1/1/20<br>1/1/20<br>1/1/20<br>1/1/20<br>1/1/20<br>1/1/20<br>1/1/20<br>1/1/20<br>1/1/20<br>1/1/20<br>1/1/20<br>1/1/20<br>1/1/20<br>1/1/20<br>1/1/20<br>1/1/20<br>1/1/20<br>1/1/20<br>1/1/20<br>1/1/20<br>1/1/20<br>1/1/20<br>1/1/20<br>1/1/20<br>1/1/20<br>1/1/20<br>1/1/20<br>1/1/20<br>1/1/20<br>1/1/20<br>1/1/20<br>1/1/20<br>1/1/20<br>1/1/20<br>1/1/20<br>1/1/20<br>1/1/20<br>1/1/20<br>1/1/20<br>1/1/20<br>1/1/20<br>1/1/20<br>1/1/20<br>1/1/20<br>1/1/20<br>1/1/20<br>1/1/20<br>1/1/20<br>1/1/20<br>1/1/20<br>1/1/20<br>1/1/20<br>1/1/20<br>1/1/20<br>1/1/20<br>1/1/20<br>1/1/20<br>1/1/20<br>1/1/20<br>1/1/20<br>1/1/20<br>1/1/20<br>1/1/20<br>1/1/20<br>1/1/20<br>1/1/20<br>1/1/20<br>1/1/20<br>1/1/20<br>1/1/20<br>1/1/20<br>1/1/20<br>1/1/20<br>1/1/20<br>1/1/20<br>1/1/20<br>1/1/20<br>1/1/20<br>1/1/20<br>1/1/20<br>1/1/20<br>1/1/20<br>1/1/20<br>1/1/20<br>1/1/20<br>1/1/20<br>1/1/20<br>1/   |
| Held opponent to 40 points or less   | 1/17<br>1/4/24<br>1/17<br>1/8/25<br>1/9/24<br>1/3/23<br>1/4/64<br>1/3/23<br>1/4/64<br>1/3/23<br>1/4/64<br>1/3/23<br>1/4/64<br>1/3/23<br>1/4/64<br>1/3/23<br>1/4/64<br>1/4/20<br>1/4/20<br>1/4/20<br>1/4/20<br>1/4/20<br>1/4/20<br>1/4/20<br>1/4/20<br>1/4/20<br>1/4/20<br>1/4/20<br>1/4/20<br>1/4/20<br>1/4/20<br>1/4/20<br>1/4/20<br>1/4/20<br>1/4/20<br>1/4/20<br>1/4/20<br>1/4/20<br>1/4/20<br>1/4/20<br>1/4/20<br>1/4/20<br>1/4/20<br>1/4/20<br>1/4/20<br>1/4/20<br>1/4/20<br>1/4/20<br>1/4/20<br>1/4/20<br>1/4/20<br>1/4/20<br>1/4/20<br>1/4/20<br>1/4/20<br>1/4/20<br>1/4/20<br>1/4/20<br>1/4/20<br>1/4/20<br>1/4/20<br>1/4/20<br>1/4/20<br>1/4/20<br>1/4/20<br>1/4/20<br>1/4/20<br>1/4/20<br>1/4/20<br>1/4/20<br>1/4/20<br>1/4/20<br>1/4/20<br>1/4/20<br>1/4/20<br>1/4/20<br>1/4/20<br>1/4/20<br>1/4/20<br>1/4/20<br>1/4/20<br>1/4/20<br>1/4/20<br>1/4/20<br>1/4/20<br>1/4/20<br>1/4/20<br>1/4/20<br>1/4/20<br>1/4/20<br>1/4/20<br>1/4/20<br>1/4/20<br>1/4/20<br>1/4/20<br>1/4/20<br>1/4/20<br>1/4/20<br>1/4/20<br>1/4/20<br>1/4/20<br>1/4/20<br>1/4/20<br>1/4/20<br>1/4/20<br>1/4/20<br>1/4/20<br>1/4/20<br>1/4/20<br>1/4/20<br>1/4/20<br>1/4/20<br>1/4/20<br>1/4/20<br>1/4/20<br>1/4/20<br>1/4/20<br>1/4/20<br>1/4/20<br>1/4/20<br>1/4/20<br>1/4/20<br>1/4/20<br>1/4/20<br>1/4/20<br>1/4/20<br>1/4/20<br>1/4/20<br>1/4/20<br>1/4/20<br>1/4/20<br>1/4/20<br>1/4/20<br>1/4/20<br>1/4/20<br>1/4/20<br>1/4/20<br>1/4/20<br>1/4/20<br>1/4/20<br>1/4/20<br>1/4/20<br>1/4/20<br>1/4/20<br>1/4/20<br>1/4/20<br>1/4/20<br>1/4/20<br>1/4/20<br>1/4/20<br>1/4/20<br>1/4/20<br>1/4/20<br>1/4/20<br>1/4/20<br>1/4/20<br>1/4/20<br>1/4/20<br>1/4/20<br>1/4/20<br>1/4/20<br>1/4/20<br>1/4/20<br>1/4/20<br>1/4/20<br>1/4/20<br>1/4/20<br>1/4/20<br>1/4/20<br>1/4/20<br>1/4/20<br>1/4/20<br>1/4/20<br>1/4/20<br>1/4/20<br>1/4/20<br>1/4/20<br>1/4/20<br>1/4/20<br>1/4/20<br>1/4/20<br>1/4/20<br>1/4/20<br>1/4/20<br>1/4/20<br>1/4/20<br>1/4/20<br>1/4/20<br>1/4/20<br>1/4/20<br>1/4/20<br>1/4/20<br>1/4/20<br>1/4/20<br>1/4/20<br>1/4/20<br>1/4/20<br>1/4/20<br>1/4/20<br>1/4/20<br>1/4/20<br>1/4/20<br>1/4/20<br>1/4/20<br>1/4/20<br>1/4/20<br>1/4/20<br>1/4/20<br>1/4/20<br>1/4/20<br>1/4/20<br>1/4/20<br>1/4/20<br>1/4/20<br>1/4/20<br>1/4/20<br>1/4/20<br>1/4/20<br>1/4/20<br>1/4/20<br>1/4/20<br>1/4/20<br>1/4/20<br>1/4/20<br>1/4/20<br>1/4/20<br>1/4/20<br>1/4/20<br>1/4/20<br>1/4/20<br>1/4/20<br>1/4/20<br>1/4/20<br>1/4/20<br>1/4/20<br>1/4/20<br>1/4/20<br>1/4/20<br>1/4/20<br>1/4/20<br>1/4/20<br>1/4/20<br>1/4/20<br>1/4/20<br>1/4/20<br>1/4/20<br>1/4/20<br>1/4/20<br>1/4/20<br>1/4/20<br>1/4/20<br>1/4/20<br>1/4/20<br>1/4/20<br>1/4/20<br>1/4/20<br>1/   |
| Held opponent to 40 points or less Held opponent to 15 points or less in a half. Led by 40+ points at halftime.  15 vs. Lehigh (1st half); 11/Led by 40+ points at halftime.  20+ points Nick Martinelli, 28 at Maryland; 3/30+ points Nick Martinelli, 28 at Dayton; 11/35+ points Nick Martinelli, 32 at Dayton; 11/35+ points Boo Buie, 35 at Illinois; 2/240+ points in a half Boo Buie, 22 at Illinois (1st half); 2/25+ points in a half Depoints off the bench N.J. Windham, 20 vs. lowa; 2/25+ points off the bench N.J. Windham, 20 vs. lowa; 2/230+ points off the bench N.J. Windham, 20 vs. lowa; 2/240+ points off the bench N.J. Windham, 20 vs. lowa; 2/25+ points off the bench N.J. Windham, 20 vs. lowa; 2/25+ points off the bench N.J. Windham, 20 vs. lowa; 2/25+ points off the bench Nathrew Nicholson 12, vs. Nebraska; 1/210+ rebounds Nathrew Nicholson 12, vs. Nebraska; 1/210+ assists. Boo Buie, 10 vs. Michigan State; 1/21+ assists. Bryant McIntosh, 16 vs. Minnesota*; 1/15+ assists. Bryant McIntosh, 16 vs. Minnesota*; 1/15+ steals Net Nathrew Nicholson 12, vs. Nebraska; 1/21+ steals Net Nat | 1/17<br>1/4/24<br>1/17<br>1/8/25<br>1/9/24<br>1/3/23<br>1/4/64<br>1/3/23<br>1/4/64<br>1/3/23<br>1/4/64<br>1/3/23<br>1/4/64<br>1/4/20<br>1/4/20<br>1/4/20<br>1/4/20<br>1/4/20<br>1/4/20<br>1/4/20<br>1/4/20<br>1/4/20<br>1/4/20<br>1/4/20<br>1/4/20<br>1/4/20<br>1/4/20<br>1/4/20<br>1/4/20<br>1/4/20<br>1/4/20<br>1/4/20<br>1/4/20<br>1/4/20<br>1/4/20<br>1/4/20<br>1/4/20<br>1/4/20<br>1/4/20<br>1/4/20<br>1/4/20<br>1/4/20<br>1/4/20<br>1/4/20<br>1/4/20<br>1/4/20<br>1/4/20<br>1/4/20<br>1/4/20<br>1/4/20<br>1/4/20<br>1/4/20<br>1/4/20<br>1/4/20<br>1/4/20<br>1/4/20<br>1/4/20<br>1/4/20<br>1/4/20<br>1/4/20<br>1/4/20<br>1/4/20<br>1/4/20<br>1/4/20<br>1/4/20<br>1/4/20<br>1/4/20<br>1/4/20<br>1/4/20<br>1/4/20<br>1/4/20<br>1/4/20<br>1/4/20<br>1/4/20<br>1/4/20<br>1/4/20<br>1/4/20<br>1/4/20<br>1/4/20<br>1/4/20<br>1/4/20<br>1/4/20<br>1/4/20<br>1/4/20<br>1/4/20<br>1/4/20<br>1/4/20<br>1/4/20<br>1/4/20<br>1/4/20<br>1/4/20<br>1/4/20<br>1/4/20<br>1/4/20<br>1/4/20<br>1/4/20<br>1/4/20<br>1/4/20<br>1/4/20<br>1/4/20<br>1/4/20<br>1/4/20<br>1/4/20<br>1/4/20<br>1/4/20<br>1/4/20<br>1/4/20<br>1/4/20<br>1/4/20<br>1/4/20<br>1/4/20<br>1/4/20<br>1/4/20<br>1/4/20<br>1/4/20<br>1/4/20<br>1/4/20<br>1/4/20<br>1/4/20<br>1/4/20<br>1/4/20<br>1/4/20<br>1/4/20<br>1/4/20<br>1/4/20<br>1/4/20<br>1/4/20<br>1/4/20<br>1/4/20<br>1/4/20<br>1/4/20<br>1/4/20<br>1/4/20<br>1/4/20<br>1/4/20<br>1/4/20<br>1/4/20<br>1/4/20<br>1/4/20<br>1/4/20<br>1/4/20<br>1/4/20<br>1/4/20<br>1/4/20<br>1/4/20<br>1/4/20<br>1/4/20<br>1/4/20<br>1/4/20<br>1/4/20<br>1/4/20<br>1/4/20<br>1/4/20<br>1/4/20<br>1/4/20<br>1/4/20<br>1/4/20<br>1/4/20<br>1/4/20<br>1/4/20<br>1/4/20<br>1/4/20<br>1/4/20<br>1/4/20<br>1/4/20<br>1/4/20<br>1/4/20<br>1/4/20<br>1/4/20<br>1/4/20<br>1/4/20<br>1/4/20<br>1/4/20<br>1/4/20<br>1/4/20<br>1/4/20<br>1/4/20<br>1/4/20<br>1/4/20<br>1/4/20<br>1/4/20<br>1/4/20<br>1/4/20<br>1/4/20<br>1/4/20<br>1/4/20<br>1/4/20<br>1/4/20<br>1/4/20<br>1/4/20<br>1/4/20<br>1/4/20<br>1/4/20<br>1/4/20<br>1/4/20<br>1/4/20<br>1/4/20<br>1/4/20<br>1/4/20<br>1/4/20<br>1/4/20<br>1/4/20<br>1/4/20<br>1/4/20<br>1/4/20<br>1/4/20<br>1/4/20<br>1/4/20<br>1/4/20<br>1/4/20<br>1/4/20<br>1/4/20<br>1/4/20<br>1/4/20<br>1/4/20<br>1/4/20<br>1/4/20<br>1/4/20<br>1/4/20<br>1/4/20<br>1/4/20<br>1/4/20<br>1/4/20<br>1/4/20<br>1/4/20<br>1/4/20<br>1/4/20<br>1/4/20<br>1/4/20<br>1/4/20<br>1/4/20<br>1/4/20<br>1/4/20<br>1/4/20<br>1/4/20<br>1/4/20<br>1/4/20<br>1/4/20<br>1/4/20<br>1/4/20<br>1/4/20<br>1/4/20<br>1/4/20<br>1/4/20<br>1/4/20<br>1/4/20<br>1/4/20<br>1/4/20<br>1/4/20<br>1/4/20<br>1/4/20<br>1/4/20<br>1/4/20<br>1/4/20<br>1/4/20<br>1/4/20<br>1/   |
| Held opponent to 40 points or less   | 1/17<br>1/4/24<br>1/17<br>1/17<br>1/17<br>1/17<br>1/17<br>1/17<br>1/17<br>1/17<br>1/17<br>1/17<br>1/17<br>1/17<br>1/17<br>1/17<br>1/17<br>1/17<br>1/17<br>1/17<br>1/17<br>1/17<br>1/17<br>1/17<br>1/17<br>1/17<br>1/17<br>1/17<br>1/17<br>1/17<br>1/17<br>1/17<br>1/17<br>1/17<br>1/17<br>1/17<br>1/17<br>1/17<br>1/17<br>1/17<br>1/17<br>1/17<br>1/17<br>1/17<br>1/17<br>1/17<br>1/17<br>1/17<br>1/17<br>1/17<br>1/17<br>1/17<br>1/17<br>1/17<br>1/17<br>1/17<br>1/17<br>1/17<br>1/17<br>1/17<br>1/17<br>1/17<br>1/17<br>1/17<br>1/17<br>1/17<br>1/17<br>1/17<br>1/17<br>1/17<br>1/17<br>1/17<br>1/17<br>1/17<br>1/17<br>1/17<br>1/17<br>1/17<br>1/17<br>1/17<br>1/17<br>1/17<br>1/17<br>1/17<br>1/17<br>1/17<br>1/17<br>1/17<br>1/17<br>1/17<br>1/17<br>1/17<br>1/17<br>1/17<br>1/17<br>1/17<br>1/17<br>1/17<br>1/17<br>1/17<br>1/17<br>1/17<br>1/17<br>1/17<br>1/17<br>1/17<br>1/17<br>1/17<br>1/17<br>1/17<br>1/17<br>1/17<br>1/17<br>1/17<br>1/17<br>1/17<br>1/17<br>1/17<br>1/17<br>1/17<br>1/17<br>1/17<br>1/17<br>1/17<br>1/17<br>1/17<br>1/17<br>1/17<br>1/17<br>1/17<br>1/17<br>1/17<br>1/17<br>1/17<br>1/17<br>1/17<br>1/17<br>1/17<br>1/17<br>1/17<br>1/17<br>1/17<br>1/17<br>1/17<br>1/17<br>1/17<br>1/17<br>1/17<br>1/17<br>1/17<br>1/17<br>1/17<br>1/17<br>1/17<br>1/17<br>1/17<br>1/17<br>1/17<br>1/17<br>1/17<br>1/17<br>1/17<br>1/17<br>1/17<br>1/17<br>1/17<br>1/17<br>1/17<br>1/17<br>1/17<br>1/17<br>1/17<br>1/17<br>1/17<br>1/17<br>1/17<br>1/17<br>1/17<br>1/17<br>1/17<br>1/17<br>1/17<br>1/17<br>1/17<br>1/17<br>1/17<br>1/17<br>1/17<br>1/17<br>1/17<br>1/17<br>1/17<br>1/17<br>1/17<br>1/17<br>1/17<br>1/17<br>1/17<br>1/17<br>1/17<br>1/17<br>1/17<br>1/17<br>1/17<br>1/17<br>1/17<br>1/17<br>1/17<br>1/17<br>1/17<br>1/17<br>1/17<br>1/17<br>1/17<br>1/17<br>1/17<br>1/17<br>1/17<br>1/17<br>1/17<br>1/17<br>1/17<br>1/17<br>1/17<br>1/17<br>1/17<br>1/17<br>1/17<br>1/17<br>1/17<br>1/17<br>1/17<br>1/17<br>1/17<br>1/17<br>1/17<br>1/17<br>1/17<br>1/17<br>1/17<br>1/17<br>1/17<br>1/17<br>1/17<br>1/17<br>1/17<br>1/17<br>1/17<br>1/17<br>1/17<br>1/17<br>1/17<br>1/17<br>1/17<br>1/17<br>1/17<br>1/17<br>1/17<br>1/17<br>1/17<br>1/17<br>1/17<br>1/17<br>1/17<br>1/17<br>1/17<br>1/17<br>1/17<br>1/17<br>1/17<br>1/17<br>1/17<br>1/17<br>1/17<br>1/17<br>1/17<br>1/17<br>1/17<br>1/17<br>1/17<br>1/17<br>1/17<br>1/17<br>1/17<br>1/17<br>1/17<br>1/17<br>1/17<br>1/17<br>1/17<br>1/17<br>1/17<br>1/17<br>1/17<br>1/17<br>1/17<br>1/17<br>1/17<br>1/17<br>1/17<br>1/17<br>1/17<br>1/17<br>1/17<br>1/17<br>1/17<br>1/17<br>1/17<br>1/17<br>1/17<br>1/17<br>1/17<br>1/17<br>1/17<br>1/17<br>1/17<br>1/17<br>1/17<br>1/17<br>1/17<br>1/17<br>1/17<br>1/17<br>1/17<br>1/17<br>1/17<br>1/17<br>1/17<br>1/17<br>1/17<br>1/17<br>1/17<br>1/17<br>1/17<br>1/17<br>1/17<br>1/17<br>1/17<br>1/17<br>1/17<br>1/17 |
| Held opponent to 40 points or less   | 1/17<br>1/4/24<br>1/17<br>1/17<br>1/17<br>1/17<br>1/17<br>1/17<br>1/17<br>1/17<br>1/17<br>1/17<br>1/17<br>1/17<br>1/17<br>1/17<br>1/17<br>1/17<br>1/17<br>1/17<br>1/17<br>1/17<br>1/17<br>1/17<br>1/17<br>1/17<br>1/17<br>1/17<br>1/17<br>1/17<br>1/17<br>1/17<br>1/17<br>1/17<br>1/17<br>1/17<br>1/17<br>1/17<br>1/17<br>1/17<br>1/17<br>1/17<br>1/17<br>1/17<br>1/17<br>1/17<br>1/17<br>1/17<br>1/17<br>1/17<br>1/17<br>1/17<br>1/17<br>1/17<br>1/17<br>1/17<br>1/17<br>1/17<br>1/17<br>1/17<br>1/17<br>1/17<br>1/17<br>1/17<br>1/17<br>1/17<br>1/17<br>1/17<br>1/17<br>1/17<br>1/17<br>1/17<br>1/17<br>1/17<br>1/17<br>1/17<br>1/17<br>1/17<br>1/17<br>1/17<br>1/17<br>1/17<br>1/17<br>1/17<br>1/17<br>1/17<br>1/17<br>1/17<br>1/17<br>1/17<br>1/17<br>1/17<br>1/17<br>1/17<br>1/17<br>1/17<br>1/17<br>1/17<br>1/17<br>1/17<br>1/17<br>1/17<br>1/17<br>1/17<br>1/17<br>1/17<br>1/17<br>1/17<br>1/17<br>1/17<br>1/17<br>1/17<br>1/17<br>1/17<br>1/17<br>1/17<br>1/17<br>1/17<br>1/17<br>1/17<br>1/17<br>1/17<br>1/17<br>1/17<br>1/17<br>1/17<br>1/17<br>1/17<br>1/17<br>1/17<br>1/17<br>1/17<br>1/17<br>1/17<br>1/17<br>1/17<br>1/17<br>1/17<br>1/17<br>1/17<br>1/17<br>1/17<br>1/17<br>1/17<br>1/17<br>1/17<br>1/17<br>1/17<br>1/17<br>1/17<br>1/17<br>1/17<br>1/17<br>1/17<br>1/17<br>1/17<br>1/17<br>1/17<br>1/17<br>1/17<br>1/17<br>1/17<br>1/17<br>1/17<br>1/17<br>1/17<br>1/17<br>1/17<br>1/17<br>1/17<br>1/17<br>1/17<br>1/17<br>1/17<br>1/17<br>1/17<br>1/17<br>1/17<br>1/17<br>1/17<br>1/17<br>1/17<br>1/17<br>1/17<br>1/17<br>1/17<br>1/17<br>1/17<br>1/17<br>1/17<br>1/17<br>1/17<br>1/17<br>1/17<br>1/17<br>1/17<br>1/17<br>1/17<br>1/17<br>1/17<br>1/17<br>1/17<br>1/17<br>1/17<br>1/17<br>1/17<br>1/17<br>1/17<br>1/17<br>1/17<br>1/17<br>1/17<br>1/17<br>1/17<br>1/17<br>1/17<br>1/17<br>1/17<br>1/17<br>1/17<br>1/17<br>1/17<br>1/17<br>1/17<br>1/17<br>1/17<br>1/17<br>1/17<br>1/17<br>1/17<br>1/17<br>1/17<br>1/17<br>1/17<br>1/17<br>1/17<br>1/17<br>1/17<br>1/17<br>1/17<br>1/17<br>1/17<br>1/17<br>1/17<br>1/17<br>1/17<br>1/17<br>1/17<br>1/17<br>1/17<br>1/17<br>1/17<br>1/17<br>1/17<br>1/17<br>1/17<br>1/17<br>1/17<br>1/17<br>1/17<br>1/17<br>1/17<br>1/17<br>1/17<br>1/17<br>1/17<br>1/17<br>1/17<br>1/17<br>1/17<br>1/17<br>1/17<br>1/17<br>1/17<br>1/17<br>1/17<br>1/17<br>1/17<br>1/17<br>1/17<br>1/17<br>1/17<br>1/17<br>1/17<br>1/17<br>1/17<br>1/17<br>1/17<br>1/17<br>1/17<br>1/17<br>1/17<br>1/17<br>1/17<br>1/17<br>1/17<br>1/17<br>1/17<br>1/17<br>1/17<br>1/17<br>1/17<br>1/17<br>1/17<br>1/17<br>1/17<br>1/17<br>1/17<br>1/17<br>1/17<br>1/17<br>1/17<br>1/17<br>1/17<br>1/17<br>1/17<br>1/17<br>1/17<br>1/17<br>1/17<br>1/17<br>1/17<br>1/17<br>1/17<br>1/17<br>1/17<br>1/17<br>1/17<br>1/17<br>1/17<br>1/17<br>1/17<br>1/17<br>1/17<br>1/17<br>1/17<br>1/17<br>1/17<br>1/17<br>1/17<br>1/17 |
| Held opponent to 40 points or less   | 1/17<br>1/4/24<br>1/17<br>1/17<br>1/17<br>1/17<br>1/17<br>1/17<br>1/17<br>1/17<br>1/17<br>1/17<br>1/17<br>1/17<br>1/17<br>1/17<br>1/17<br>1/17<br>1/17<br>1/17<br>1/17<br>1/17<br>1/17<br>1/17<br>1/17<br>1/17<br>1/17<br>1/17<br>1/17<br>1/17<br>1/17<br>1/17<br>1/17<br>1/17<br>1/17<br>1/17<br>1/17<br>1/17<br>1/17<br>1/17<br>1/17<br>1/17<br>1/17<br>1/17<br>1/17<br>1/17<br>1/17<br>1/17<br>1/17<br>1/17<br>1/17<br>1/17<br>1/17<br>1/17<br>1/17<br>1/17<br>1/17<br>1/17<br>1/17<br>1/17<br>1/17<br>1/17<br>1/17<br>1/17<br>1/17<br>1/17<br>1/17<br>1/17<br>1/17<br>1/17<br>1/17<br>1/17<br>1/17<br>1/17<br>1/17<br>1/17<br>1/17<br>1/17<br>1/17<br>1/17<br>1/17<br>1/17<br>1/17<br>1/17<br>1/17<br>1/17<br>1/17<br>1/17<br>1/17<br>1/17<br>1/17<br>1/17<br>1/17<br>1/17<br>1/17<br>1/17<br>1/17<br>1/17<br>1/17<br>1/17<br>1/17<br>1/17<br>1/17<br>1/17<br>1/17<br>1/17<br>1/17<br>1/17<br>1/17<br>1/17<br>1/17<br>1/17<br>1/17<br>1/17<br>1/17<br>1/17<br>1/17<br>1/17<br>1/17<br>1/17<br>1/17<br>1/17<br>1/17<br>1/17<br>1/17<br>1/17<br>1/17<br>1/17<br>1/17<br>1/17<br>1/17<br>1/17<br>1/17<br>1/17<br>1/17<br>1/17<br>1/17<br>1/17<br>1/17<br>1/17<br>1/17<br>1/17<br>1/17<br>1/17<br>1/17<br>1/17<br>1/17<br>1/17<br>1/17<br>1/17<br>1/17<br>1/17<br>1/17<br>1/17<br>1/17<br>1/17<br>1/17<br>1/17<br>1/17<br>1/17<br>1/17<br>1/17<br>1/17<br>1/17<br>1/17<br>1/17<br>1/17<br>1/17<br>1/17<br>1/17<br>1/17<br>1/17<br>1/17<br>1/17<br>1/17<br>1/17<br>1/17<br>1/17<br>1/17<br>1/17<br>1/17<br>1/17<br>1/17<br>1/17<br>1/17<br>1/17<br>1/17<br>1/17<br>1/17<br>1/17<br>1/17<br>1/17<br>1/17<br>1/17<br>1/17<br>1/17<br>1/17<br>1/17<br>1/17<br>1/17<br>1/17<br>1/17<br>1/17<br>1/17<br>1/17<br>1/17<br>1/17<br>1/17<br>1/17<br>1/17<br>1/17<br>1/17<br>1/17<br>1/17<br>1/17<br>1/17<br>1/17<br>1/17<br>1/17<br>1/17<br>1/17<br>1/17<br>1/17<br>1/17<br>1/17<br>1/17<br>1/17<br>1/17<br>1/17<br>1/17<br>1/17<br>1/17<br>1/17<br>1/17<br>1/17<br>1/17<br>1/17<br>1/17<br>1/17<br>1/17<br>1/17<br>1/17<br>1/17<br>1/17<br>1/17<br>1/17<br>1/17<br>1/17<br>1/17<br>1/17<br>1/17<br>1/17<br>1/17<br>1/17<br>1/17<br>1/17<br>1/17<br>1/17<br>1/17<br>1/17<br>1/17<br>1/17<br>1/17<br>1/17<br>1/17<br>1/17<br>1/17<br>1/17<br>1/17<br>1/17<br>1/17<br>1/17<br>1/17<br>1/17<br>1/17<br>1/17<br>1/17<br>1/17<br>1/17<br>1/17<br>1/17<br>1/17<br>1/17<br>1/17<br>1/17<br>1/17<br>1/17<br>1/17<br>1/17<br>1/17<br>1/17<br>1/17<br>1/17<br>1/17<br>1/17<br>1/17<br>1/17<br>1/17<br>1/17<br>1/17<br>1/17<br>1/17<br>1/17<br>1/17<br>1/17<br>1/17<br>1/17<br>1/17<br>1/17<br>1/17<br>1/17<br>1/17<br>1/17<br>1/17<br>1/17<br>1/17<br>1/17<br>1/17<br>1/17<br>1/17<br>1/17<br>1/17<br>1/17<br>1/17<br>1/17<br>1/17<br>1/17<br>1/17<br>1/17<br>1/17<br>1/17<br>1/17<br>1/17<br>1/17<br>1/17<br>1/17<br>1/17<br>1/17<br>1/17<br>1/17<br>1/17 |
| Held opponent to 40 points or less   | 1/17<br>1/4/24<br>1/17<br>(8/25<br>1/9/24<br>1/3/23<br>1/4/64<br>1/3/23<br>1/4/24<br>1/4/24<br>1/4/24<br>1/4/24<br>1/4/24<br>1/4/24<br>1/4/24<br>1/4/24<br>1/4/24<br>1/4/24<br>1/4/24<br>1/4/24<br>1/4/24<br>1/4/24<br>1/4/24<br>1/4/24<br>1/4/24<br>1/4/24<br>1/4/24<br>1/4/24<br>1/4/24<br>1/4/24<br>1/4/24<br>1/4/24<br>1/4/24<br>1/4/24<br>1/4/24<br>1/4/24<br>1/4/24<br>1/4/24<br>1/4/24<br>1/4/24<br>1/4/24<br>1/4/24<br>1/4/24<br>1/4/24<br>1/4/24<br>1/4/24<br>1/4/24<br>1/4/24<br>1/4/24<br>1/4/24<br>1/4/24<br>1/4/24<br>1/4/24<br>1/4/24<br>1/4/24<br>1/4/24<br>1/4/24<br>1/4/24<br>1/4/24<br>1/4/24<br>1/4/24<br>1/4/24<br>1/4/24<br>1/4/24<br>1/4/24<br>1/4/24<br>1/4/24<br>1/4/24<br>1/4/24<br>1/4/24<br>1/4/24<br>1/4/24<br>1/4/24<br>1/4/24<br>1/4/24<br>1/4/24<br>1/4/24<br>1/4/24<br>1/4/24<br>1/4/24<br>1/4/24<br>1/4/24<br>1/4/24<br>1/4/24<br>1/4/24<br>1/4/24<br>1/4/24<br>1/4/24<br>1/4/24<br>1/4/24<br>1/4/24<br>1/4/24<br>1/4/24<br>1/4/24<br>1/4/24<br>1/4/24<br>1/4/24<br>1/4/24<br>1/4/24<br>1/4/24<br>1/4/24<br>1/4/24<br>1/4/24<br>1/4/24<br>1/4/24<br>1/4/24<br>1/4/24<br>1/4/24<br>1/4/24<br>1/4/24<br>1/4/24<br>1/4/24<br>1/4/24<br>1/4/24<br>1/4/24<br>1/4/24<br>1/4/24<br>1/4/24<br>1/4/24<br>1/4/24<br>1/4/24<br>1/4/24<br>1/4/24<br>1/4/24<br>1/4/24<br>1/4/24<br>1/4/24<br>1/4/24<br>1/4/24<br>1/4/24<br>1/4/24<br>1/4/24<br>1/4/24<br>1/4/24<br>1/4/24<br>1/4/24<br>1/4/24<br>1/4/24<br>1/4/24<br>1/4/24<br>1/4/24<br>1/4/24<br>1/4/24<br>1/4/24<br>1/4/24<br>1/4/24<br>1/4/24<br>1/4/24<br>1/4/24<br>1/4/24<br>1/4/24<br>1/4/24<br>1/4/24<br>1/4/24<br>1/4/24<br>1/4/24<br>1/4/24<br>1/4/24<br>1/4/24<br>1/4/24<br>1/4/24<br>1/4/24<br>1/4/24<br>1/4/24<br>1/4/24<br>1/4/24<br>1/4/24<br>1/4/24<br>1/4/24<br>1/4/24<br>1/4/24<br>1/4/24<br>1/4/24<br>1/4/24<br>1/4/24<br>1/4/24<br>1/4/24<br>1/4/24<br>1/4/24<br>1/4/24<br>1/4/24<br>1/4/24<br>1/4/24<br>1/4/24<br>1/4/24<br>1/4/24<br>1/4/24<br>1/4/24<br>1/4/24<br>1/4/24<br>1/4/24<br>1/4/24<br>1/4/24<br>1/4/24<br>1/4/24<br>1/4/24<br>1/4/24<br>1/4/24<br>1/4/24<br>1/4/24<br>1/4/24<br>1/4/24<br>1/4/24<br>1/4/24<br>1/4/24<br>1/4/24<br>1/4/24<br>1/4/24<br>1/4/24<br>1/4/24<br>1/4/24<br>1/4/24<br>1/4/24<br>1/4/24<br>1/4/24<br>1/4/24<br>1/4/24<br>1/4/24<br>1/4/24<br>1/4/24<br>1/4/24<br>1/4/24<br>1/4/24<br>1/4/24<br>1/4/24<br>1/4/24<br>1/4/24<br>1/4/24<br>1/4/24<br>1/4/24<br>1/4/24<br>1/4/24<br>1/4/24<br>1/4/24<br>1/4/24<br>1/4/24<br>1/4/24<br>1/4/24<br>1/4/24<br>1/4/24<br>1/4/24<br>1/4/24<br>1/4/24<br>1/4/24<br>1/4/24<br>1/4/24<br>1/4/24<br>1/4/24<br>1/4/24<br>1/4/24<br>1/4/24<br>1/4/24<br>1/4/24<br>1/4/24<br>1/4/24<br>1/4/24<br>1/4   |
| Held opponent to 40 points or less   | 1/17<br>1/4/24<br>1/17<br>(8/25<br>1/9/24<br>1/3/23<br>1/4/64<br>1/3/23<br>1/4/64<br>1/3/23<br>1/4/64<br>1/3/23<br>1/4/64<br>1/4/20<br>1/4/20<br>1/4/20<br>1/4/20<br>1/4/20<br>1/4/20<br>1/4/20<br>1/4/20<br>1/4/20<br>1/4/20<br>1/4/20<br>1/4/20<br>1/4/20<br>1/4/20<br>1/4/20<br>1/4/20<br>1/4/20<br>1/4/20<br>1/4/20<br>1/4/20<br>1/4/20<br>1/4/20<br>1/4/20<br>1/4/20<br>1/4/20<br>1/4/20<br>1/4/20<br>1/4/20<br>1/4/20<br>1/4/20<br>1/4/20<br>1/4/20<br>1/4/20<br>1/4/20<br>1/4/20<br>1/4/20<br>1/4/20<br>1/4/20<br>1/4/20<br>1/4/20<br>1/4/20<br>1/4/20<br>1/4/20<br>1/4/20<br>1/4/20<br>1/4/20<br>1/4/20<br>1/4/20<br>1/4/20<br>1/4/20<br>1/4/20<br>1/4/20<br>1/4/20<br>1/4/20<br>1/4/20<br>1/4/20<br>1/4/20<br>1/4/20<br>1/4/20<br>1/4/20<br>1/4/20<br>1/4/20<br>1/4/20<br>1/4/20<br>1/4/20<br>1/4/20<br>1/4/20<br>1/4/20<br>1/4/20<br>1/4/20<br>1/4/20<br>1/4/20<br>1/4/20<br>1/4/20<br>1/4/20<br>1/4/20<br>1/4/20<br>1/4/20<br>1/4/20<br>1/4/20<br>1/4/20<br>1/4/20<br>1/4/20<br>1/4/20<br>1/4/20<br>1/4/20<br>1/4/20<br>1/4/20<br>1/4/20<br>1/4/20<br>1/4/20<br>1/4/20<br>1/4/20<br>1/4/20<br>1/4/20<br>1/4/20<br>1/4/20<br>1/4/20<br>1/4/20<br>1/4/20<br>1/4/20<br>1/4/20<br>1/4/20<br>1/4/20<br>1/4/20<br>1/4/20<br>1/4/20<br>1/4/20<br>1/4/20<br>1/4/20<br>1/4/20<br>1/4/20<br>1/4/20<br>1/4/20<br>1/4/20<br>1/4/20<br>1/4/20<br>1/4/20<br>1/4/20<br>1/4/20<br>1/4/20<br>1/4/20<br>1/4/20<br>1/4/20<br>1/4/20<br>1/4/20<br>1/4/20<br>1/4/20<br>1/4/20<br>1/4/20<br>1/4/20<br>1/4/20<br>1/4/20<br>1/4/20<br>1/4/20<br>1/4/20<br>1/4/20<br>1/4/20<br>1/4/20<br>1/4/20<br>1/4/20<br>1/4/20<br>1/4/20<br>1/4/20<br>1/4/20<br>1/4/20<br>1/4/20<br>1/4/20<br>1/4/20<br>1/4/20<br>1/4/20<br>1/4/20<br>1/4/20<br>1/4/20<br>1/4/20<br>1/4/20<br>1/4/20<br>1/4/20<br>1/4/20<br>1/4/20<br>1/4/20<br>1/4/20<br>1/4/20<br>1/4/20<br>1/4/20<br>1/4/20<br>1/4/20<br>1/4/20<br>1/4/20<br>1/4/20<br>1/4/20<br>1/4/20<br>1/4/20<br>1/4/20<br>1/4/20<br>1/4/20<br>1/4/20<br>1/4/20<br>1/4/20<br>1/4/20<br>1/4/20<br>1/4/20<br>1/4/20<br>1/4/20<br>1/4/20<br>1/4/20<br>1/4/20<br>1/4/20<br>1/4/20<br>1/4/20<br>1/4/20<br>1/4/20<br>1/4/20<br>1/4/20<br>1/4/20<br>1/4/20<br>1/4/20<br>1/4/20<br>1/4/20<br>1/4/20<br>1/4/20<br>1/4/20<br>1/4/20<br>1/4/20<br>1/4/20<br>1/4/20<br>1/4/20<br>1/4/20<br>1/4/20<br>1/4/20<br>1/4/20<br>1/4/20<br>1/4/20<br>1/4/20<br>1/4/20<br>1/4/20<br>1/4/20<br>1/4/20<br>1/4/20<br>1/4/20<br>1/4/20<br>1/4/20<br>1/4/20<br>1/4/20<br>1/4/20<br>1/4/20<br>1/4/20<br>1/4/20<br>1/4/20<br>1/4/20<br>1/4/20<br>1/4/20<br>1/4/20<br>1/4/20<br>1/4/20<br>1/4/20<br>1/4/20<br>1/4/20<br>1/4/20<br>1/4/20<br>1/4/20<br>1/4/20<br>1/4/20<br>1/4   |
| Held opponent to 40 points or less   | 1/17<br>1/4/24<br>1/17<br>1/8/25<br>1/9/24<br>1/3/23<br>1/4/64<br>1/3/23<br>1/4/64<br>1/3/23<br>1/4/64<br>1/3/23<br>1/4/64<br>1/7/24<br>1/7/24<br>1/7/24<br>1/7/24<br>1/7/24<br>1/7/24<br>1/7/24<br>1/7/24<br>1/7/24<br>1/7/24<br>1/7/24<br>1/7/24<br>1/7/24<br>1/7/24<br>1/7/24<br>1/7/24<br>1/7/24<br>1/7/24<br>1/7/24<br>1/7/24<br>1/7/24<br>1/7/24<br>1/7/24<br>1/7/24<br>1/7/24<br>1/7/24<br>1/7/24<br>1/7/24<br>1/7/24<br>1/7/24<br>1/7/24<br>1/7/24<br>1/7/24<br>1/7/24<br>1/7/24<br>1/7/24<br>1/7/24<br>1/7/24<br>1/7/24<br>1/7/24<br>1/7/24<br>1/7/24<br>1/7/24<br>1/7/24<br>1/7/24<br>1/7/24<br>1/7/24<br>1/7/24<br>1/7/24<br>1/7/24<br>1/7/24<br>1/7/24<br>1/7/24<br>1/7/24<br>1/7/24<br>1/7/24<br>1/7/24<br>1/7/24<br>1/7/24<br>1/7/24<br>1/7/24<br>1/7/24<br>1/7/24<br>1/7/24<br>1/7/24<br>1/7/24<br>1/7/24<br>1/7/24<br>1/7/24<br>1/7/24<br>1/7/24<br>1/7/24<br>1/7/24<br>1/7/24<br>1/7/24<br>1/7/24<br>1/7/24<br>1/7/24<br>1/7/24<br>1/7/24<br>1/7/24<br>1/7/24<br>1/7/24<br>1/7/24<br>1/7/24<br>1/7/24<br>1/7/24<br>1/7/24<br>1/7/24<br>1/7/24<br>1/7/24<br>1/7/24<br>1/7/24<br>1/7/24<br>1/7/24<br>1/7/24<br>1/7/24<br>1/7/24<br>1/7/24<br>1/7/24<br>1/7/24<br>1/7/24<br>1/7/24<br>1/7/24<br>1/7/24<br>1/7/24<br>1/7/24<br>1/7/24<br>1/7/24<br>1/7/24<br>1/7/24<br>1/7/24<br>1/7/24<br>1/7/24<br>1/7/24<br>1/7/24<br>1/7/24<br>1/7/24<br>1/7/24<br>1/7/24<br>1/7/24<br>1/7/24<br>1/7/24<br>1/7/24<br>1/7/24<br>1/7/24<br>1/7/24<br>1/7/24<br>1/7/24<br>1/7/24<br>1/7/24<br>1/7/24<br>1/7/24<br>1/7/24<br>1/7/24<br>1/7/24<br>1/7/24<br>1/7/24<br>1/7/24<br>1/7/24<br>1/7/24<br>1/7/24<br>1/7/24<br>1/7/24<br>1/7/24<br>1/7/24<br>1/7/24<br>1/7/24<br>1/7/24<br>1/7/24<br>1/7/24<br>1/7/24<br>1/7/24<br>1/7/24<br>1/7/24<br>1/7/24<br>1/7/24<br>1/7/24<br>1/7/24<br>1/7/24<br>1/7/24<br>1/7/24<br>1/7/24<br>1/7/24<br>1/7/24<br>1/7/24<br>1/7/24<br>1/7/24<br>1/7/24<br>1/7/24<br>1/7/24<br>1/7/24<br>1/7/24<br>1/7/24<br>1/7/24<br>1/7/24<br>1/7/24<br>1/7/24<br>1/7/24<br>1/7/24<br>1/7/24<br>1/7/24<br>1/7/24<br>1/7/24<br>1/7/24<br>1/7/24<br>1/7/24<br>1/7/24<br>1/7/24<br>1/7/24<br>1/7/24<br>1/7/24<br>1/7/24<br>1/7/24<br>1/7/24<br>1/7/24<br>1/7/24<br>1/7/24<br>1/7/24<br>1/7/24<br>1/7/24<br>1/7/24<br>1/7/24<br>1/7/24<br>1/7/24<br>1/7/24<br>1/7/24<br>1/7/24<br>1/7/24<br>1/7/24<br>1/7/24<br>1/7/24<br>1/7/24<br>1/7/24<br>1/7/24<br>1/7/24<br>1/7/24<br>1/7/24<br>1/7/24<br>1/7/24<br>1/7/24<br>1/7/24<br>1/7/24<br>1/7/24<br>1/7/24<br>1/7/24<br>1/7/24<br>1/7/24<br>1/7/24<br>1/7/24<br>1/7/24<br>1/7/24<br>1/7/24<br>1/7/24<br>1/7/24<br>1/7/24<br>1/7/24<br>1/7/24<br>1/7/24<br>1/7/24<br>1/7/24<br>1/7/24<br>1/7/24<br>1/   |
| Held opponent to 40 points or less   | 1/17<br>1/4/24<br>1/17<br>1/8/25<br>1/9/24<br>1/3/23<br>1/4/64<br>1/3/23<br>1/4/64<br>1/3/23<br>1/4/64<br>1/3/23<br>1/4/64<br>1/7/24<br>1/4/24<br>1/4/24<br>1/4/24<br>1/4/24<br>1/4/24<br>1/4/24<br>1/4/24<br>1/4/24<br>1/4/24<br>1/4/24<br>1/4/24<br>1/4/24<br>1/4/24<br>1/4/24<br>1/4/24<br>1/4/24<br>1/4/24<br>1/4/24<br>1/4/24<br>1/4/24<br>1/4/24<br>1/4/24<br>1/4/24<br>1/4/24<br>1/4/24<br>1/4/24<br>1/4/24<br>1/4/24<br>1/4/24<br>1/4/24<br>1/4/24<br>1/4/24<br>1/4/24<br>1/4/24<br>1/4/24<br>1/4/24<br>1/4/24<br>1/4/24<br>1/4/24<br>1/4/24<br>1/4/24<br>1/4/24<br>1/4/24<br>1/4/24<br>1/4/24<br>1/4/24<br>1/4/24<br>1/4/24<br>1/4/24<br>1/4/24<br>1/4/24<br>1/4/24<br>1/4/24<br>1/4/24<br>1/4/24<br>1/4/24<br>1/4/24<br>1/4/24<br>1/4/24<br>1/4/24<br>1/4/24<br>1/4/24<br>1/4/24<br>1/4/24<br>1/4/24<br>1/4/24<br>1/4/24<br>1/4/24<br>1/4/24<br>1/4/24<br>1/4/24<br>1/4/24<br>1/4/24<br>1/4/24<br>1/4/24<br>1/4/24<br>1/4/24<br>1/4/24<br>1/4/24<br>1/4/24<br>1/4/24<br>1/4/24<br>1/4/24<br>1/4/24<br>1/4/24<br>1/4/24<br>1/4/24<br>1/4/24<br>1/4/24<br>1/4/24<br>1/4/24<br>1/4/24<br>1/4/24<br>1/4/24<br>1/4/24<br>1/4/24<br>1/4/24<br>1/4/24<br>1/4/24<br>1/4/24<br>1/4/24<br>1/4/24<br>1/4/24<br>1/4/24<br>1/4/24<br>1/4/24<br>1/4/24<br>1/4/24<br>1/4/24<br>1/4/24<br>1/4/24<br>1/4/24<br>1/4/24<br>1/4/24<br>1/4/24<br>1/4/24<br>1/4/24<br>1/4/24<br>1/4/24<br>1/4/24<br>1/4/24<br>1/4/24<br>1/4/24<br>1/4/24<br>1/4/24<br>1/4/24<br>1/4/24<br>1/4/24<br>1/4/24<br>1/4/24<br>1/4/24<br>1/4/24<br>1/4/24<br>1/4/24<br>1/4/24<br>1/4/24<br>1/4/24<br>1/4/24<br>1/4/24<br>1/4/24<br>1/4/24<br>1/4/24<br>1/4/24<br>1/4/24<br>1/4/24<br>1/4/24<br>1/4/24<br>1/4/24<br>1/4/24<br>1/4/24<br>1/4/24<br>1/4/24<br>1/4/24<br>1/4/24<br>1/4/24<br>1/4/24<br>1/4/24<br>1/4/24<br>1/4/24<br>1/4/24<br>1/4/24<br>1/4/24<br>1/4/24<br>1/4/24<br>1/4/24<br>1/4/24<br>1/4/24<br>1/4/24<br>1/4/24<br>1/4/24<br>1/4/24<br>1/4/24<br>1/4/24<br>1/4/24<br>1/4/24<br>1/4/24<br>1/4/24<br>1/4/24<br>1/4/24<br>1/4/24<br>1/4/24<br>1/4/24<br>1/4/24<br>1/4/24<br>1/4/24<br>1/4/24<br>1/4/24<br>1/4/24<br>1/4/24<br>1/4/24<br>1/4/24<br>1/4/24<br>1/4/24<br>1/4/24<br>1/4/24<br>1/4/24<br>1/4/24<br>1/4/24<br>1/4/24<br>1/4/24<br>1/4/24<br>1/4/24<br>1/4/24<br>1/4/24<br>1/4/24<br>1/4/24<br>1/4/24<br>1/4/24<br>1/4/24<br>1/4/24<br>1/4/24<br>1/4/24<br>1/4/24<br>1/4/24<br>1/4/24<br>1/4/24<br>1/4/24<br>1/4/24<br>1/4/24<br>1/4/24<br>1/4/24<br>1/4/24<br>1/4/24<br>1/4/24<br>1/4/24<br>1/4/24<br>1/4/24<br>1/4/24<br>1/4/24<br>1/4/24<br>1/4/24<br>1/4/24<br>1/4/24<br>1/4/24<br>1/4/24<br>1/4/24<br>1/4/24<br>1/4/24<br>1/4/24<br>1/4/24<br>1/4/24<br>1/4/24<br>1/   |
| Held opponent to 40 points or less   | 1/17<br>1/4/24<br>1/17<br>1/8/25<br>1/9/24<br>1/3/23<br>1/4/64<br>1/3/23<br>1/4/64<br>1/3/23<br>1/4/64<br>1/7/24<br>1/4/20<br>1/4/20<br>1/4/20<br>1/4/24<br>1/4/24<br>1/4/24<br>1/4/24<br>1/4/24<br>1/4/24<br>1/4/24<br>1/4/24<br>1/4/24<br>1/4/24<br>1/4/24<br>1/4/24<br>1/4/24<br>1/4/24<br>1/4/24<br>1/4/24<br>1/4/24<br>1/4/24<br>1/4/24<br>1/4/24<br>1/4/24<br>1/4/24<br>1/4/24<br>1/4/24<br>1/4/24<br>1/4/24<br>1/4/24<br>1/4/24<br>1/4/24<br>1/4/24<br>1/4/24<br>1/4/24<br>1/4/24<br>1/4/24<br>1/4/24<br>1/4/24<br>1/4/24<br>1/4/24<br>1/4/24<br>1/4/24<br>1/4/24<br>1/4/24<br>1/4/24<br>1/4/24<br>1/4/24<br>1/4/24<br>1/4/24<br>1/4/24<br>1/4/24<br>1/4/24<br>1/4/24<br>1/4/24<br>1/4/24<br>1/4/24<br>1/4/24<br>1/4/24<br>1/4/24<br>1/4/24<br>1/4/24<br>1/4/24<br>1/4/24<br>1/4/24<br>1/4/24<br>1/4/24<br>1/4/24<br>1/4/24<br>1/4/24<br>1/4/24<br>1/4/24<br>1/4/24<br>1/4/24<br>1/4/24<br>1/4/24<br>1/4/24<br>1/4/24<br>1/4/24<br>1/4/24<br>1/4/24<br>1/4/24<br>1/4/24<br>1/4/24<br>1/4/24<br>1/4/24<br>1/4/24<br>1/4/24<br>1/4/24<br>1/4/24<br>1/4/24<br>1/4/24<br>1/4/24<br>1/4/24<br>1/4/24<br>1/4/24<br>1/4/24<br>1/4/24<br>1/4/24<br>1/4/24<br>1/4/24<br>1/4/24<br>1/4/24<br>1/4/24<br>1/4/24<br>1/4/24<br>1/4/24<br>1/4/24<br>1/4/24<br>1/4/24<br>1/4/24<br>1/4/24<br>1/4/24<br>1/4/24<br>1/4/24<br>1/4/24<br>1/4/24<br>1/4/24<br>1/4/24<br>1/4/24<br>1/4/24<br>1/4/24<br>1/4/24<br>1/4/24<br>1/4/24<br>1/4/24<br>1/4/24<br>1/4/24<br>1/4/24<br>1/4/24<br>1/4/24<br>1/4/24<br>1/4/24<br>1/4/24<br>1/4/24<br>1/4/24<br>1/4/24<br>1/4/24<br>1/4/24<br>1/4/24<br>1/4/24<br>1/4/24<br>1/4/24<br>1/4/24<br>1/4/24<br>1/4/24<br>1/4/24<br>1/4/24<br>1/4/24<br>1/4/24<br>1/4/24<br>1/4/24<br>1/4/24<br>1/4/24<br>1/4/24<br>1/4/24<br>1/4/24<br>1/4/24<br>1/4/24<br>1/4/24<br>1/4/24<br>1/4/24<br>1/4/24<br>1/4/24<br>1/4/24<br>1/4/24<br>1/4/24<br>1/4/24<br>1/4/24<br>1/4/24<br>1/4/24<br>1/4/24<br>1/4/24<br>1/4/24<br>1/4/24<br>1/4/24<br>1/4/24<br>1/4/24<br>1/4/24<br>1/4/24<br>1/4/24<br>1/4/24<br>1/4/24<br>1/4/24<br>1/4/24<br>1/4/24<br>1/4/24<br>1/4/24<br>1/4/24<br>1/4/24<br>1/4/24<br>1/4/24<br>1/4/24<br>1/4/24<br>1/4/24<br>1/4/24<br>1/4/24<br>1/4/24<br>1/4/24<br>1/4/24<br>1/4/24<br>1/4/24<br>1/4/24<br>1/4/24<br>1/4/24<br>1/4/24<br>1/4/24<br>1/4/24<br>1/4/24<br>1/4/24<br>1/4/24<br>1/4/24<br>1/4/24<br>1/4/24<br>1/4/24<br>1/4/24<br>1/4/24<br>1/4/24<br>1/4/24<br>1/4/24<br>1/4/24<br>1/4/24<br>1/4/24<br>1/4/24<br>1/4/24<br>1/4/24<br>1/4/24<br>1/4/24<br>1/4/24<br>1/4/24<br>1/4/24<br>1/4/24<br>1/4/24<br>1/4/24<br>1/4/24<br>1/4/24<br>1/4/24<br>1/4/24<br>1/4/24<br>1/4/24<br>1/4/24<br>1/4/24<br>1/4/24<br>1/4/24<br>1/   |
| Held opponent to 40 points or less   | 1/17<br>1/4/24<br>1/17<br>1/8/25<br>1/9/24<br>1/3/23<br>1/4/64<br>1/3/23<br>1/4/64<br>1/3/23<br>1/4/64<br>1/7/24<br>1/7/24<br>1/7/24<br>1/7/24<br>1/7/24<br>1/7/24<br>1/7/24<br>1/7/24<br>1/7/24<br>1/7/24<br>1/7/24<br>1/7/24<br>1/7/24<br>1/7/24<br>1/7/24<br>1/7/24<br>1/7/24<br>1/7/24<br>1/7/24<br>1/7/24<br>1/7/24<br>1/7/24<br>1/7/24<br>1/7/24<br>1/7/24<br>1/7/24<br>1/7/24<br>1/7/24<br>1/7/24<br>1/7/24<br>1/7/24<br>1/7/24<br>1/7/24<br>1/7/24<br>1/7/24<br>1/7/24<br>1/7/24<br>1/7/24<br>1/7/24<br>1/7/24<br>1/7/24<br>1/7/24<br>1/7/24<br>1/7/24<br>1/7/24<br>1/7/24<br>1/7/24<br>1/7/24<br>1/7/24<br>1/7/24<br>1/7/24<br>1/7/24<br>1/7/24<br>1/7/24<br>1/7/24<br>1/7/24<br>1/7/24<br>1/7/24<br>1/7/24<br>1/7/24<br>1/7/24<br>1/7/24<br>1/7/24<br>1/7/24<br>1/7/24<br>1/7/24<br>1/7/24<br>1/7/24<br>1/7/24<br>1/7/24<br>1/7/24<br>1/7/24<br>1/7/24<br>1/7/24<br>1/7/24<br>1/7/24<br>1/7/24<br>1/7/24<br>1/7/24<br>1/7/24<br>1/7/24<br>1/7/24<br>1/7/24<br>1/7/24<br>1/7/24<br>1/7/24<br>1/7/24<br>1/7/24<br>1/7/24<br>1/7/24<br>1/7/24<br>1/7/24<br>1/7/24<br>1/7/24<br>1/7/24<br>1/7/24<br>1/7/24<br>1/7/24<br>1/7/24<br>1/7/24<br>1/7/24<br>1/7/24<br>1/7/24<br>1/7/24<br>1/7/24<br>1/7/24<br>1/7/24<br>1/7/24<br>1/7/24<br>1/7/24<br>1/7/24<br>1/7/24<br>1/7/24<br>1/7/24<br>1/7/24<br>1/7/24<br>1/7/24<br>1/7/24<br>1/7/24<br>1/7/24<br>1/7/24<br>1/7/24<br>1/7/24<br>1/7/24<br>1/7/24<br>1/7/24<br>1/7/24<br>1/7/24<br>1/7/24<br>1/7/24<br>1/7/24<br>1/7/24<br>1/7/24<br>1/7/24<br>1/7/24<br>1/7/24<br>1/7/24<br>1/7/24<br>1/7/24<br>1/7/24<br>1/7/24<br>1/7/24<br>1/7/24<br>1/7/24<br>1/7/24<br>1/7/24<br>1/7/24<br>1/7/24<br>1/7/24<br>1/7/24<br>1/7/24<br>1/7/24<br>1/7/24<br>1/7/24<br>1/7/24<br>1/7/24<br>1/7/24<br>1/7/24<br>1/7/24<br>1/7/24<br>1/7/24<br>1/7/24<br>1/7/24<br>1/7/24<br>1/7/24<br>1/7/24<br>1/7/24<br>1/7/24<br>1/7/24<br>1/7/24<br>1/7/24<br>1/7/24<br>1/7/24<br>1/7/24<br>1/7/24<br>1/7/24<br>1/7/24<br>1/7/24<br>1/7/24<br>1/7/24<br>1/7/24<br>1/7/24<br>1/7/24<br>1/7/24<br>1/7/24<br>1/7/24<br>1/7/24<br>1/7/24<br>1/7/24<br>1/7/24<br>1/7/24<br>1/7/24<br>1/7/24<br>1/7/24<br>1/7/24<br>1/7/24<br>1/7/24<br>1/7/24<br>1/7/24<br>1/7/24<br>1/7/24<br>1/7/24<br>1/7/24<br>1/7/24<br>1/7/24<br>1/7/24<br>1/7/24<br>1/7/24<br>1/7/24<br>1/7/24<br>1/7/24<br>1/7/24<br>1/7/24<br>1/7/24<br>1/7/24<br>1/7/24<br>1/7/24<br>1/7/24<br>1/7/24<br>1/7/24<br>1/7/24<br>1/7/24<br>1/7/24<br>1/7/24<br>1/7/24<br>1/7/24<br>1/7/24<br>1/7/24<br>1/7/24<br>1/7/24<br>1/7/24<br>1/7/24<br>1/7/24<br>1/7/24<br>1/7/24<br>1/7/24<br>1/7/24<br>1/7/24<br>1/7/24<br>1/7/24<br>1/7/24<br>1/7/24<br>1/7/24<br>1/7/24<br>1/7/24<br>1/   |
| Held opponent to 40 points or less in a half.  Led by 40+ points or less in a half.  Led by 40+ points at halftime.  A7 (55-8) vs. Chicago State; 12/1  INDIVIDUAL  20+ points  Nick Martinelli, 28 at Maryland; 3/ 30+ points  Nick Martinelli, 30+ at Minchash, 48- so louis, 24- zo louis, 24-  | 1/17<br>1/4/24<br>1/17<br>1/17<br>1/17<br>1/17<br>1/17<br>1/17<br>1/17<br>1/17<br>1/17<br>1/17<br>1/17<br>1/17<br>1/17<br>1/17<br>1/17<br>1/17<br>1/17<br>1/17<br>1/17<br>1/17<br>1/17<br>1/17<br>1/17<br>1/17<br>1/17<br>1/17<br>1/17<br>1/17<br>1/17<br>1/17<br>1/17<br>1/17<br>1/17<br>1/17<br>1/17<br>1/17<br>1/17<br>1/17<br>1/17<br>1/17<br>1/17<br>1/17<br>1/17<br>1/17<br>1/17<br>1/17<br>1/17<br>1/17<br>1/17<br>1/17<br>1/17<br>1/17<br>1/17<br>1/17<br>1/17<br>1/17<br>1/17<br>1/17<br>1/17<br>1/17<br>1/17<br>1/17<br>1/17<br>1/17<br>1/17<br>1/17<br>1/17<br>1/17<br>1/17<br>1/17<br>1/17<br>1/17<br>1/17<br>1/17<br>1/17<br>1/17<br>1/17<br>1/17<br>1/17<br>1/17<br>1/17<br>1/17<br>1/17<br>1/17<br>1/17<br>1/17<br>1/17<br>1/17<br>1/17<br>1/17<br>1/17<br>1/17<br>1/17<br>1/17<br>1/17<br>1/17<br>1/17<br>1/17<br>1/17<br>1/17<br>1/17<br>1/17<br>1/17<br>1/17<br>1/17<br>1/17<br>1/17<br>1/17<br>1/17<br>1/17<br>1/17<br>1/17<br>1/17<br>1/17<br>1/17<br>1/17<br>1/17<br>1/17<br>1/17<br>1/17<br>1/17<br>1/17<br>1/17<br>1/17<br>1/17<br>1/17<br>1/17<br>1/17<br>1/17<br>1/17<br>1/17<br>1/17<br>1/17<br>1/17<br>1/17<br>1/17<br>1/17<br>1/17<br>1/17<br>1/17<br>1/17<br>1/17<br>1/17<br>1/17<br>1/17<br>1/17<br>1/17<br>1/17<br>1/17<br>1/17<br>1/17<br>1/17<br>1/17<br>1/17<br>1/17<br>1/17<br>1/17<br>1/17<br>1/17<br>1/17<br>1/17<br>1/17<br>1/17<br>1/17<br>1/17<br>1/17<br>1/17<br>1/17<br>1/17<br>1/17<br>1/17<br>1/17<br>1/17<br>1/17<br>1/17<br>1/17<br>1/17<br>1/17<br>1/17<br>1/17<br>1/17<br>1/17<br>1/17<br>1/17<br>1/17<br>1/17<br>1/17<br>1/17<br>1/17<br>1/17<br>1/17<br>1/17<br>1/17<br>1/17<br>1/17<br>1/17<br>1/17<br>1/17<br>1/17<br>1/17<br>1/17<br>1/17<br>1/17<br>1/17<br>1/17<br>1/17<br>1/17<br>1/17<br>1/17<br>1/17<br>1/17<br>1/17<br>1/17<br>1/17<br>1/17<br>1/17<br>1/17<br>1/17<br>1/17<br>1/17<br>1/17<br>1/17<br>1/17<br>1/17<br>1/17<br>1/17<br>1/17<br>1/17<br>1/17<br>1/17<br>1/17<br>1/17<br>1/17<br>1/17<br>1/17<br>1/17<br>1/17<br>1/17<br>1/17<br>1/17<br>1/17<br>1/17<br>1/17<br>1/17<br>1/17<br>1/17<br>1/17<br>1/17<br>1/17<br>1/17<br>1/17<br>1/17<br>1/17<br>1/17<br>1/17<br>1/17<br>1/17<br>1/17<br>1/17<br>1/17<br>1/17<br>1/17<br>1/17<br>1/17<br>1/17<br>1/17<br>1/17<br>1/17<br>1/17<br>1/17<br>1/17<br>1/17<br>1/17<br>1/17<br>1/17<br>1/17<br>1/17<br>1/17<br>1/17<br>1/17<br>1/17<br>1/17<br>1/17<br>1/17<br>1/17<br>1/17<br>1/17<br>1/17<br>1/17<br>1/17<br>1/17<br>1/17<br>1/17<br>1/17<br>1/17<br>1/17<br>1/17<br>1/17<br>1/17<br>1/17<br>1/17<br>1/17<br>1/17<br>1/17<br>1/17<br>1/17<br>1/17<br>1/17<br>1/17<br>1/17<br>1/17<br>1/17<br>1/17<br>1/17<br>1/17<br>1/17<br>1/17<br>1/17<br>1/17<br>1/17<br>1/17<br>1/17<br>1/17<br>1/17<br>1/17<br>1/17<br>1/17<br>1/17<br>1/17<br>1/17<br>1/17<br>1/17<br>1/17<br>1/17<br>1/17<br>1/17<br>1/17<br>1/17<br>1/17 |
| Held opponent to 40 points or less   | 1/17<br>1/4/24<br>1/17<br>1/17<br>1/17<br>1/17<br>1/17<br>1/17<br>1/17<br>1/17<br>1/17<br>1/17<br>1/17<br>1/17<br>1/17<br>1/17<br>1/17<br>1/17<br>1/17<br>1/17<br>1/17<br>1/17<br>1/17<br>1/17<br>1/17<br>1/17<br>1/17<br>1/17<br>1/17<br>1/17<br>1/17<br>1/17<br>1/17<br>1/17<br>1/17<br>1/17<br>1/17<br>1/17<br>1/17<br>1/17<br>1/17<br>1/17<br>1/17<br>1/17<br>1/17<br>1/17<br>1/17<br>1/17<br>1/17<br>1/17<br>1/17<br>1/17<br>1/17<br>1/17<br>1/17<br>1/17<br>1/17<br>1/17<br>1/17<br>1/17<br>1/17<br>1/17<br>1/17<br>1/17<br>1/17<br>1/17<br>1/17<br>1/17<br>1/17<br>1/17<br>1/17<br>1/17<br>1/17<br>1/17<br>1/17<br>1/17<br>1/17<br>1/17<br>1/17<br>1/17<br>1/17<br>1/17<br>1/17<br>1/17<br>1/17<br>1/17<br>1/17<br>1/17<br>1/17<br>1/17<br>1/17<br>1/17<br>1/17<br>1/17<br>1/17<br>1/17<br>1/17<br>1/17<br>1/17<br>1/17<br>1/17<br>1/17<br>1/17<br>1/17<br>1/17<br>1/17<br>1/17<br>1/17<br>1/17<br>1/17<br>1/17<br>1/17<br>1/17<br>1/17<br>1/17<br>1/17<br>1/17<br>1/17<br>1/17<br>1/17<br>1/17<br>1/17<br>1/17<br>1/17<br>1/17<br>1/17<br>1/17<br>1/17<br>1/17<br>1/17<br>1/17<br>1/17<br>1/17<br>1/17<br>1/17<br>1/17<br>1/17<br>1/17<br>1/17<br>1/17<br>1/17<br>1/17<br>1/17<br>1/17<br>1/17<br>1/17<br>1/17<br>1/17<br>1/17<br>1/17<br>1/17<br>1/17<br>1/17<br>1/17<br>1/17<br>1/17<br>1/17<br>1/17<br>1/17<br>1/17<br>1/17<br>1/17<br>1/17<br>1/17<br>1/17<br>1/17<br>1/17<br>1/17<br>1/17<br>1/17<br>1/17<br>1/17<br>1/17<br>1/17<br>1/17<br>1/17<br>1/17<br>1/17<br>1/17<br>1/17<br>1/17<br>1/17<br>1/17<br>1/17<br>1/17<br>1/17<br>1/17<br>1/17<br>1/17<br>1/17<br>1/17<br>1/17<br>1/17<br>1/17<br>1/17<br>1/17<br>1/17<br>1/17<br>1/17<br>1/17<br>1/17<br>1/17<br>1/17<br>1/17<br>1/17<br>1/17<br>1/17<br>1/17<br>1/17<br>1/17<br>1/17<br>1/17<br>1/17<br>1/17<br>1/17<br>1/17<br>1/17<br>1/17<br>1/17<br>1/17<br>1/17<br>1/17<br>1/17<br>1/17<br>1/17<br>1/17<br>1/17<br>1/17<br>1/17<br>1/17<br>1/17<br>1/17<br>1/17<br>1/17<br>1/17<br>1/17<br>1/17<br>1/17<br>1/17<br>1/17<br>1/17<br>1/17<br>1/17<br>1/17<br>1/17<br>1/17<br>1/17<br>1/17<br>1/17<br>1/17<br>1/17<br>1/17<br>1/17<br>1/17<br>1/17<br>1/17<br>1/17<br>1/17<br>1/17<br>1/17<br>1/17<br>1/17<br>1/17<br>1/17<br>1/17<br>1/17<br>1/17<br>1/17<br>1/17<br>1/17<br>1/17<br>1/17<br>1/17<br>1/17<br>1/17<br>1/17<br>1/17<br>1/17<br>1/17<br>1/17<br>1/17<br>1/17<br>1/17<br>1/17<br>1/17<br>1/17<br>1/17<br>1/17<br>1/17<br>1/17<br>1/17<br>1/17<br>1/17<br>1/17<br>1/17<br>1/17<br>1/17<br>1/17<br>1/17<br>1/17<br>1/17<br>1/17<br>1/17<br>1/17<br>1/17<br>1/17<br>1/17<br>1/17<br>1/17<br>1/17<br>1/17<br>1/17<br>1/17<br>1/17<br>1/17<br>1/17<br>1/17<br>1/17<br>1/17<br>1/17<br>1/17<br>1/17<br>1/17<br>1/17<br>1/17<br>1/17<br>1/17<br>1/17<br>1/17<br>1/17<br>1/17<br>1/17<br>1/17<br>1/17<br>1/17<br>1/17<br>1/17<br>1/17<br>1/17<br>1/17<br>1/17 |

### **NORTHWESTERN TEAM LEADERS**

#### **Points**

| ## | Player             | G  | Pts | Pts/G |  |  |
|----|--------------------|----|-----|-------|--|--|
| 2  | Martinelli, Nick   | 31 | 626 | 20.2  |  |  |
| 1  | Leach, Jalen       | 23 | 330 | 14.3  |  |  |
| 3  | Berry, Ty          | 31 | 326 | 10.5  |  |  |
| 13 | Barnhizer, Brooks  | 17 | 291 | 17.1  |  |  |
| 34 | Nicholson, Matthew | 31 | 162 | 5.2   |  |  |
| 24 | Windham, K.J.      | 27 | 137 | 5.1   |  |  |
| 20 | Mullins, Justin    | 30 | 132 | 4.4   |  |  |
| 44 | Ciaravino, Angelo  | 29 | 97  | 3.3   |  |  |
| 33 | Hunger, Luke       | 23 | 71  | 3.1   |  |  |
| 5  | Fitzmorris, Keenan | 20 | 47  | 2.4   |  |  |
| 11 | Clayton, Jordan    | 8  | 26  | 3.3   |  |  |
| 43 | Smith, Blake       | 17 | 6   | 0.4   |  |  |
| 4  | Barkley, Blake     | 4  | 4   | 1.0   |  |  |

**Field Goal Percentage** 

|    | riela doar i ercentage |     |     |      |  |  |  |
|----|------------------------|-----|-----|------|--|--|--|
| ## | Player                 | FG  | Att | Pct  |  |  |  |
| 5  | Fitzmorris, Keenan     | 19  | 30  | .633 |  |  |  |
| 34 | Nicholson, Matthew     | 62  | 103 | .602 |  |  |  |
| 20 | Mullins, Justin        | 52  | 108 | .481 |  |  |  |
| 2  | Martinelli, Nick       | 232 | 497 | .467 |  |  |  |
| 1  | Leach, Jalen           | 107 | 239 | .448 |  |  |  |
| 44 | Ciaravino, Angelo      | 35  | 84  | .417 |  |  |  |
| 13 | Barnhizer, Brooks      | 103 | 249 | .414 |  |  |  |
| 3  | Berry, Ty              | 111 | 273 | .407 |  |  |  |
| 4  | Barkley, Blake         | 2   | 5   | .400 |  |  |  |
| 33 | Hunger, Luke           | 32  | 83  | .386 |  |  |  |
| 24 | Windham, K.J.          | 48  | 133 | .361 |  |  |  |
| 11 | Clayton, Jordan        | 10  | 35  | .286 |  |  |  |

**3-Point FG Percentage** 

| ## | Player            | 3FG | Att | Pct  |
|----|-------------------|-----|-----|------|
| 1  | Leach, Jalen      | 39  | 99  | .394 |
| 3  | Berry, Ty         | 70  | 179 | .391 |
| 2  | Martinelli, Nick  | 32  | 91  | .352 |
| 44 | Ciaravino, Angelo | 10  | 32  | .313 |
| 20 | Mullins, Justin   | 15  | 49  | .306 |
| 24 | Windham, K.J.     | 22  | 74  | .297 |
| 13 | Barnhizer, Brooks | 17  | 64  | .266 |
| 11 | Clayton, Jordan   | 4   | 18  | .222 |
| 33 | Hunger, Luke      | 2   | 18  | .111 |

**Scoring Average** 

| ## | Player             | G  | Pts | Pts/G |
|----|--------------------|----|-----|-------|
| 2  | Martinelli, Nick   | 31 | 626 | 20.2  |
| 13 | Barnhizer, Brooks  | 17 | 291 | 17.1  |
| 1  | Leach, Jalen       | 23 | 330 | 14.3  |
| 3  | Berry, Ty          | 31 | 326 | 10.5  |
| 34 | Nicholson, Matthew | 31 | 162 | 5.2   |
| 24 | Windham, K.J.      | 27 | 137 | 5.1   |
| 20 | Mullins, Justin    | 30 | 132 | 4.4   |
| 44 | Ciaravino, Angelo  | 29 | 97  | 3.3   |
| 11 | Clayton, Jordan    | 8  | 26  | 3.3   |
| 33 | Hunger, Luke       | 23 | 71  | 3.1   |
| 5  | Fitzmorris, Keenan | 20 | 47  | 2.4   |
| 4  | Barkley, Blake     | 4  | 4   | 1.0   |
| 43 | Smith, Blake       | 17 | 6   | 0.4   |

**Field Goal Attempts** 

| ## | Player            | G  | Att | Att/G |
|----|-------------------|----|-----|-------|
| 2  | Martinelli, Nick  | 31 | 497 | 16.0  |
| 3  | Berry, Ty         | 31 | 273 | 8.8   |
| 13 | Barnhizer, Brooks | 17 | 249 | 14.6  |
| 1  | Leach, Jalen      | 23 | 239 | 10.4  |
| 24 | Windham, K.J.     | 27 | 133 | 4.9   |

#### **Field Goals Made**

| ## | Player             | G  | Made | Made/G |
|----|--------------------|----|------|--------|
| 2  | Martinelli, Nick   | 31 | 232  | 7.5    |
| 3  | Berry, Ty          | 31 | 111  | 3.6    |
| 1  | Leach, Jalen       | 23 | 107  | 4.7    |
| 13 | Barnhizer, Brooks  | 17 | 103  | 6.1    |
| 34 | Nicholson, Matthew | 31 | 62   | 2.0    |

**3-Point FG Attempts** 

| ## | Player            | G  | Att | Att/G |
|----|-------------------|----|-----|-------|
| 3  | Berry, Ty         | 31 | 179 | 5.8   |
| 1  | Leach, Jalen      | 23 | 99  | 4.3   |
| 2  | Martinelli, Nick  | 31 | 91  | 2.9   |
| 24 | Windham, K.J.     | 27 | 74  | 2.7   |
| 13 | Barnhizer, Brooks | 17 | 64  | 3.8   |

#### 3-Point FG Made

| <b>.</b> | Jille I G Flade   |    |      |        |
|----------|-------------------|----|------|--------|
| ##       | Player            | G  | Made | Made/G |
| 3        | Berry, Ty         | 31 | 70   | 2.3    |
| 1        | Leach, Jalen      | 23 | 39   | 1.7    |
| 2        | Martinelli, Nick  | 31 | 32   | 1.0    |
| 24       | Windham, K.J.     | 27 | 22   | 0.8    |
| 13       | Barnhizer, Brooks | 17 | 17   | 1.0    |

### **NORTHWESTERN TEAM LEADERS (CONTINUED)**

#### **Free Throw Percentage**

| ## | Player             | Made | Att | Pct   |
|----|--------------------|------|-----|-------|
| 11 | Clayton, Jordan    | 2    | 2   | 1.000 |
| 5  | Fitzmorris, Keenan | 9    | 10  | .900  |
| 1  | Leach, Jalen       | 77   | 89  | .865  |
| 24 | Windham, K.J.      | 19   | 24  | .792  |
| 3  | Berry, Ty          | 34   | 43  | .791  |
| 13 | Barnhizer, Brooks  | 68   | 89  | .764  |
| 43 | Smith, Blake       | 6    | 8   | .750  |
| 2  | Martinelli, Nick   | 130  | 174 | .747  |
| 44 | Ciaravino, Angelo  | 17   | 25  | .680  |
| 33 | Hunger, Luke       | 5    | 8   | .625  |
| 20 | Mullins, Justin    | 13   | 23  | .565  |
| 34 | Nicholson, Matthew | 38   | 72  | .528  |

#### **Free Throw Attempts**

| ## | Player             | G  | Att | Att/G |
|----|--------------------|----|-----|-------|
| 2  | Martinelli, Nick   | 31 | 174 | 5.6   |
| 13 | Barnhizer, Brooks  | 17 | 89  | 5.2   |
| 1  | Leach, Jalen       | 23 | 89  | 3.9   |
| 34 | Nicholson, Matthew | 31 | 72  | 2.3   |
| 3  | Berry, Ty          | 31 | 43  | 1.4   |

#### **Free Throws Made**

| ## | Player             | G  | Made | Made/G |
|----|--------------------|----|------|--------|
| 2  | Martinelli, Nick   | 31 | 130  | 4.2    |
| 1  | Leach, Jalen       | 23 | 77   | 3.3    |
| 13 | Barnhizer, Brooks  | 17 | 68   | 4.0    |
| 34 | Nicholson, Matthew | 31 | 38   | 1.2    |
| 3  | Berry, Ty          | 31 | 34   | 1.1    |

#### Rebounds

| ## | Player             | G  | Reb | Reb/G |
|----|--------------------|----|-----|-------|
| 2  | Martinelli, Nick   | 31 | 191 | 6.2   |
| 34 | Nicholson, Matthew | 31 | 168 | 5.4   |
| 13 | Barnhizer, Brooks  | 17 | 150 | 8.8   |
| 3  | Berry, Ty          | 31 | 106 | 3.4   |
| 20 | Mullins, Justin    | 30 | 96  | 3.2   |

#### Assists

| M33 | 1313               |    |     |       |
|-----|--------------------|----|-----|-------|
| ##  | Player             | G  | Ast | Ast/G |
| 1   | Leach, Jalen       | 23 | 78  | 3.4   |
| 13  | Barnhizer, Brooks  | 17 | 72  | 4.2   |
| 2   | Martinelli, Nick   | 31 | 53  | 1.7   |
| 24  | Windham, K.J.      | 27 | 50  | 1.9   |
| 34  | Nicholson, Matthew | 31 | 43  | 1.4   |

#### **Rebounds Average**

| IVCD | ounds Average      |    |     |       |
|------|--------------------|----|-----|-------|
| ##   | Player             | G  | Reb | Reb/G |
| 13   | Barnhizer, Brooks  | 17 | 150 | 8.8   |
| 2    | Martinelli, Nick   | 31 | 191 | 6.2   |
| 34   | Nicholson, Matthew | 31 | 168 | 5.4   |
| 3    | Berry, Ty          | 31 | 106 | 3.4   |
| 20   | Mullins, lustin    | 30 | 96  | 3.2   |

#### **Steals**

| ## | Player            | G  | Stl | StI/G |
|----|-------------------|----|-----|-------|
| 3  | Berry, Ty         | 31 | 42  | 1.4   |
| 13 | Barnhizer, Brooks | 17 | 39  | 2.3   |
| 20 | Mullins, Justin   | 30 | 31  | 1.0   |
| 1  | Leach, Jalen      | 23 | 24  | 1.0   |
| 2  | Martinelli, Nick  | 31 | 23  | 0.7   |

#### **Offensive Rebounds**

| ## | Player             | G  | OReb | OReb/G |
|----|--------------------|----|------|--------|
| 2  | Martinelli, Nick   | 31 | 74   | 2.4    |
| 34 | Nicholson, Matthew | 31 | 64   | 2.1    |
| 33 | Hunger, Luke       | 23 | 28   | 1.2    |
| 13 | Barnhizer, Brooks  | 17 | 26   | 1.5    |
| 44 | Ciaravino, Angelo  | 29 | 25   | 0.9    |

#### **Blocked Shots**

| ## | Player             | G  | Blk | Blk/G |
|----|--------------------|----|-----|-------|
| 34 | Nicholson, Matthew | 31 | 41  | 1.3   |
| 13 | Barnhizer, Brooks  | 17 | 19  | 1.1   |
| 5  | Fitzmorris, Keenan | 20 | 15  | 0.8   |
| 2  | Martinelli, Nick   | 31 | 8   | 0.3   |
| 44 | Ciaravino, Angelo  | 29 | 7   | 0.2   |

#### **Defensive Rebounds**

| ## | Player             | G  | DReb | DReb/G |
|----|--------------------|----|------|--------|
| 13 | Barnhizer, Brooks  | 17 | 124  | 7.3    |
| 2  | Martinelli, Nick   | 31 | 117  | 3.8    |
| 34 | Nicholson, Matthew | 31 | 104  | 3.4    |
| 3  | Berry, Ty          | 31 | 90   | 2.9    |
| 20 | Mullins, Justin    | 30 | 77   | 2.6    |

#### Minutes

| ## | Player             | G  | Min  | Min/G |
|----|--------------------|----|------|-------|
| 2  | Martinelli, Nick   | 31 | 1164 | 37:33 |
| 3  | Berry, Ty          | 31 | 903  | 29:07 |
| 34 | Nicholson, Matthew | 31 | 745  | 24:01 |
| 1  | Leach, Jalen       | 23 | 723  | 31:26 |
| 20 | Mullins, Justin    | 30 | 663  | 22:05 |

### **NORTHWESTERN INDIVIDUAL GAME HIGHS**

Northwestern - Individual Game Highs

| Northwestern - individual dame nighs     |       | ,                                     | ·   |
|--|-------|---------------------------------------|---|
| POINTS                                   | 32    |                                       | Nick Martinelli at Dayton (11/09/2024)                |
|  | 29    |                                       | Nick Martinelli at Minnesota (02/25/2025)             |
|  | 28    |                                       | Nick Martinelli at Maryland (03/08/2025)              |
|  | 27    |                                       | Nick Martinelli vs Southern California (02/04/2025)   |
|  | 27    |                                       | Nick Martinelli vs Michigan St. (01/12/2025)          |
|  | 27    | 9<br>9<br>9<br>9<br>9                 | Nick Martinelli vs Illinois (12/06/2024)              |
|  | 27    | * * * * * * * * * * * * * * * * * * * | Jalen Leach vs Eastern III. (11/15/2024)              |
|  | 27    |                                       | Nick Martinelli vs UIC (11/12/2024)                   |
| FIELD GOALS MADE                         | 12    |                                       | Nick Martinelli at Dayton (11/09/2024)                |
|  | 11    |                                       | Nick Martinelli at Minnesota (02/25/2025)             |
|  | 11    |                                       | Nick Martinelli vs Nebraska (02/16/2025)              |
|  | 11    |                                       | Nick Martinelli vs Southern California (02/04/2025)   |
|  | 11    | •<br>•<br>•<br>•<br>•                 | Nick Martinelli vs Illinois (12/06/2024)              |
| FIELD GOAL ATTEMPTS                      | 25    |                                       | Nick Martinelli vs Nebraska (02/16/2025)              |
| THE CONTACTOR OF                         | 25    |                                       | Nick Martinelli vs Southern California (02/04/2025)   |
| FIELD GOAL PERCENTAGE (min 5 made)       | .833  | <b>-</b>                              | Matthew Nicholson at Ohio St. (02/20/2025)            |
| TILLE COAL I ENCENTAGE (IIIIII 5 IIIdue) | .833  | (5-6)                                 | Justin Mullins vs Southern California (02/04/2025)    |
|  | .833  | (5-6)                                 | Jalen Leach vs UNLV (N) (11/29/2024)                  |
| 3 PT FG MADE                             | .033  |                                       | Ty Berry vs Indiana (01/22/2025)                      |
| 3 PT FG MADE                             | 6     |                                       |   |
| 2 DT EC ATTEMPTS                         |       |                                       | Ty Berry vs Nebraska (02/16/2025)                     |
| 3 PT FG ATTEMPTS                         | 15    |                                       | Ty Berry vs Nebraska (02/16/2025)                     |
| 2 PT FC PFPCFNT4CF ( : 2                 | 10    | (2.2)                                 | Ty Berry vs Indiana (01/22/2025)                      |
| 3 PT FG PERCENTAGE (min 2 made)          | 1.000 | : ' '                                 | Jalen Leach vs UNLV (N) (11/29/2024)                  |
|  | 1.000 | (3-3)                                 | Nick Martinelli at Dayton (11/09/2024)                |
|  | 1.000 | (2-2)                                 | Justin Mullins vs DePaul (12/21/2024)                 |
|  | 1.000 | (2-2)                                 | Nick Martinelli vs UIC (11/12/2024)                   |
|  | 1.000 | (2-2)                                 | Nick Martinelli vs Lehigh (11/04/2024)                |
| FREE THROWS MADE                         | 15    |                                       | Jalen Leach vs Eastern III. (11/15/2024)              |
|  | 11    |                                       | Nick Martinelli at Maryland (03/08/2025)              |
| FREE THROW ATTEMPTS                      | 16    |                                       | Jalen Leach vs Eastern III. (11/15/2024)              |
|  | 13    |                                       | Brooks Barnhizer at Michigan (01/19/2025)             |
| FREE THROW PERCENTAGE (min 3 made)       | 1.000 | (11-11)                               | Nick Martinelli at Maryland (03/08/2025)              |
|  | 1.000 | (6-6)                                 | Nick Martinelli vs Iowa (02/28/2025)                  |
|  | 1.000 | (6-6)                                 | Brooks Barnhizer at Iowa (12/03/2024)                 |
|  | 1.000 | (6-6)                                 | Jalen Leach vs Pepperdine (11/22/2024)                |
|  | 1.000 | (5-5)                                 | K.J. Windham at Ohio St. (02/20/2025)                 |
|  | 1.000 | (5-5)                                 | Brooks Barnhizer vs UNLV (N) (11/29/2024)             |
|  | 1.000 | (4-4)                                 | Ty Berry vs UCLA (03/03/2025)                         |
|  | 1.000 | (4-4)                                 | Nick Martinelli at Ohio St. (02/20/2025)              |
|  | 1.000 | (4-4)                                 | Angelo Ciaravino at Ohio St. (02/20/2025)             |
|  | 1.000 | (4-4)                                 | Keenan Fitzmorris vs Southern California (02/04/2025) |
|  | 1.000 | (4-4)                                 | Jalen Leach vs Rutgers (01/29/2025)                   |
|  | 1.000 | (4-4)                                 | Jalen Leach at Penn St. (01/02/2025)                  |
|  | 1.000 | (4-4)                                 | Jalen Leach vs DePaul (12/21/2024)                    |
|  | 1.000 | (4-4)                                 | Jalen Leach vs Georgia Tech (N) (12/15/2024)          |
|  | 1.000 | (4-4)                                 | Jalen Leach at Dayton (11/09/2024)                    |
|  | 1.000 | (3-3)                                 | Ty Berry at Ohio St. (02/20/2025)                     |
|  | 1.000 | (3-3)                                 | Ty Berry vs Nebraska (02/16/2025)                     |
|  | 1.000 | (3-3)                                 | Ty Berry at Oregon (02/11/2025)                       |
|  | 1.000 | (3-3)                                 | Nick Martinelli at Washington (02/08/2025)            |
|  | 1.000 | (3-3)                                 | Brooks Barnhizer at Penn St. (01/02/2025)             |
| REBOUNDS                                 | 16    |                                       | Matthew Nicholson at Michigan (01/19/2025)            |
|  | 14    |                                       | Nick Martinelli at Dayton (11/09/2024)                |
|  |       |                                       | ,   |

### **NORTHWESTERN GAME HIGHS**

**Northwestern - Game Highs** 

| POINTS  90   Lehigh (11/04/2024) 85   Northeastern (12/29/2024) 86   DePaul (12/21/2024) 87   DePaul (12/21/2024) 88   UIC (11/12/2024) 88   At Penn St. (01/02/2025) 89   DePaul (12/21/2024) 80   At Penn St. (01/02/2025) 81   DePaul (12/21/2024) 82   DePaul (12/21/2024) 83   DePaul (12/21/2024) 84   DePaul (12/21/2024) 85   DePaul (12/21/2024) 86   DePaul (12/21/2024) 87   DePaul (12/21/2024) 88   DePaul (12/21/2024) 89   DePaul (12/21/2024) 89   DePaul (12/21/2024) 80   DePaul (12/21/2024) 81   DePaul (12/21/2024) 82   DePaul (12/21/2025) 83   DePaul (12/21/2025) 84   DePaul (12/21/2025) 85   DePaul (12/21/2025) 85   DePaul (12/21/2025) 86   DePaul (12/21/2025) 87   DePaul (12/21/2025) 88   DePaul (12/21/2025) 89   DePaul (12/21/2025) 89   DePaul (12/21/2025) 89   DePaul (12/21/2025) 89   DePaul (12/21/2025) 80   DePaul (12/21/2025) 80   DePaul (12/21/2025) 80   DePaul (12/21/2024) 80   DePaul (12/21/2025) 80   DePaul (12/21/2025) 80   DePaul (12/21/2024) 80   DePaul (12/21/2025) | vorthwestern - dame mighs |       |         |                           |
|---|---------------------------|-------|---------|---------------------------|
| B4  | POINTS                    | 90    |         | Lehigh (11/04/2024)       |
| STEELD GOALS MADE   |                           | 1     |         |                           |
| RIELD GOALS MADE  |                           | 1 :   |         | :                         |
| FIELD GOALS MADE  |                           | 83    |         | UIC (11/12/2024)          |
| SPECIAL STREET THROW PERCENTAGE   1.000   1.111   1.000   1.111   1.000   1.  |                           | 80    |         | at Penn St. (01/02/2025)  |
| Nebraska (02/16/2025)   Illinois (12/06/2024)   | FIELD GOALS MADE          | 36    |         | Lehigh (11/04/2024)       |
| Tillionis (12/06/2024)  |                           |       |         | DePaul (12/21/2024)       |
| Section   Sect  | FIELD GOAL ATTEMPTS       | 72    |         | Nebraska (02/16/2025)     |
| 3 PT FG MADE  |                           | 72    |         | Illinois (12/06/2024)     |
| 13  | FIELD GOAL PERCENTAGE     | .545  | (36-66) | :                         |
| 11   Wisconsin (02/01/2025)   3 PT FG ATTEMPTS   28   Wisconsin (02/01/2025)   3 PT FG PERCENTAGE   .500   (9-18)   at Minnesota (02/25/2025)   (10diana (01/22/2025)   (10diana (01/19/2025)   (10diana (01/19/2024)   (10d  |                           | .536  | (30-56) | Northeastern (12/29/2024) |
| B PT FG ATTEMPTS   28   27   Indiana (01/22/2025)   Indiana (01/22/2024)   Indiana (01/22/2024)   Indiana (01/22/2024)   Indiana (01/22/2024)   Indiana (01/22/2024)   Indiana (01/22/2025)   Indiana (01/22/2025)   Indiana (01/22/2025)   Indiana (01/22/2025)   Indiana (01/22/2024)   Indiana (01/22/2024)   Indiana (01/22/2024)   Indiana (01/22/2025)   Indiana (01/22  | B PT FG MADE              | 13    |         | Indiana (01/22/2025)      |
| 1   |                           | 11    |         | Wisconsin (02/01/2025)    |
| 3   | B PT FG ATTEMPTS          | 28    |         | Wisconsin (02/01/2025)    |
| A81 (13-27)   Indiana (01/22/2025)   Indiana (01/22/2025)   Indiana (01/19/2025)   Indiana (01/19/2024)   Indiana (01/19/2024)   Indiana (01/19/2024)   Indiana (01/19/2025)   Indiana (01/19/2024)   Indiana (01/19/2024)   Indiana (01/19/2024)   Indiana (01/19/2024)   Indiana (01/19/2025)   Indiana (01/19/2025)   Indiana (01/19/2025)   Indiana (01/19/2025)   Indiana (01/19/2025)   Indiana (01/19/2025)   Indiana (01/19/2024)   Indiana (01/19/2025)   Indiana (01/19/2024)   Indiana (01/19/2025)   Indian  |                           | 27    |         | Indiana (01/22/2025)      |
| ### TROWS MADE    23  | B PT FG PERCENTAGE        | .500  | (9-18)  | at Minnesota (02/25/2025) |
| 22  |                           | .481  | (13-27) | Indiana (01/22/2025)      |
| STEALS   15   Northeastern (12/29/2024)   TURNOVERS   16   Nebraska (02/16/2025)   Nebraska (02/16/2025)   Nebraska (02/16/2025)   Northeastern (12/29/2024)   Nebraska (02/16/2025)   Northeastern (12/29/2024)   Nebraska (02/16/2025)   Northeastern (12/29/2024)   Nebraska (02/25/2025)   Northeastern (12/29/2024)   Northeastern (12/29/2  | FREE THROWS MADE          | 23    |         | at Michigan (01/19/2025)  |
| 31  |                           | 22    |         | UIC (11/12/2024)          |
| 1.000   (11-11)   at Washington (02/08/2025)   at Ohio St. (02/20/2025)   ASSISTS   22   Lehigh (11/04/2024)   at Minnesota (02/25/2025)   at Minnesota (02/25/2025)   ASSISTS   22   Lehigh (11/04/2024)   at Minnesota (02/25/2025)   ASSISTS   23   ASSISTS   24   ASSISTS   25   ASSISTS   25   ASSISTS   26   ASSISTS   26   ASSISTS   27   ASSISTS   28   ASSISTS   29   ASSISTS   29   ASSISTS   20   ASS  | FREE THROW ATTEMPTS       | 33    |         | UIC (11/12/2024)          |
| .947 (18-19)   at Ohio St. (02/20/2025)   REBOUNDS  |                           |       |         | -                         |
| REBOUNDS       46       Nebraska (02/16/2025)         45       Lehigh (11/04/2024)         Lehigh (11/04/2024)       Lehigh (11/04/2024)         Lehigh (11/04/2024)       Lehigh (11/04/2024)         STEALS       15       Northeastern (12/29/2024)         DePaul (12/21/2024)       DePaul (12/21/2024)         BLOCKED SHOTS       7       Maryland (01/16/2025)         7       Montana St. (11/19/2024)         TURNOVERS       16       Nebraska (02/16/2025)         16       at Penn St. (01/02/2025)         16       at Dayton (11/09/2024)         FOULS       30       at Penn St. (01/02/2025)  | FREE THROW PERCENTAGE     | 1.000 | (11-11) | :                         |
| ASSISTS   Lehigh (11/04/2024)   |                           | .947  | (18-19) | ·                         |
| ASSISTS  22   | REBOUNDS                  | 46    |         | Nebraska (02/16/2025)     |
| 21   at Minnesota (02/25/2025)   STEALS   |                           | 45    |         | Lehigh (11/04/2024)       |
| STEALS   15   | ASSISTS                   | 22    |         | Lehigh (11/04/2024)       |
| 14   DePaul (12/21/2024)   BLOCKED SHOTS   7   Maryland (01/16/2025)   7   Montana St. (11/19/2024)   TURNOVERS   16   Nebraska (02/16/2025)   16   at Penn St. (01/02/2025)   16   at Dayton (11/09/2024)   FOULS   30   at Penn St. (01/02/2025)  |                           | 21    |         | at Minnesota (02/25/2025) |
| TURNOVERS   7   Maryland (01/16/2025)   Montana St. (11/19/2024)   TURNOVERS   16   Nebraska (02/16/2025)   at Penn St. (01/02/2025)   at Dayton (11/09/2024)   TURNOVERS   30   at Penn St. (01/02/2025)   at P  | STEALS                    | 15    |         | Northeastern (12/29/2024) |
| 7 Montana St. (11/19/2024)  TURNOVERS 16 Nebraska (02/16/2025) 16 at Penn St. (01/02/2025) 16 at Dayton (11/09/2024)  FOULS 30 at Penn St. (01/02/2025)   |                           |       |         | DePaul (12/21/2024)       |
| TURNOVERS         16         Nebraska (02/16/2025)           16         at Penn St. (01/02/2025)           16         at Dayton (11/09/2024)           FOULS         30         at Penn St. (01/02/2025)  | BLOCKED SHOTS             | 7     |         | Maryland (01/16/2025)     |
| 16 at Penn St. (01/02/2025)<br>at Dayton (11/09/2024)<br>FOULS 30 at Penn St. (01/02/2025)  |                           | 7     |         | Montana St. (11/19/2024)  |
| 16     at Dayton (11/09/2024)       FOULS     30     at Penn St. (01/02/2025)   | TURNOVERS                 | 16    |         | Nebraska (02/16/2025)     |
| FOULS 30 at Penn St. (01/02/2025)   |                           | 16    |         | at Penn St. (01/02/2025)  |
|   |                           | 16    |         | at Dayton (11/09/2024)    |
| 24 at Michigan (01/19/2025)   | FOULS                     | 30    |         | at Penn St. (01/02/2025)  |
| at Phongan (01/15/2025)   |                           | 24    |         | at Michigan (01/19/2025)  |

### **NORTHWESTERN GAME LOWS**

#### **Northwestern - Game Lows**

| Northwestern - Game Lows |      |         |                                  |
|--------------------------|------|---------|----------------------------------|
| POINTS                   | 61   |         | at Maryland (03/08/2025)         |
|                          | 61   |         | at Purdue (01/05/2025)           |
|                          | 64   |         | Nebraska (02/16/2025)            |
|                          | 66   |         | vs UNLV (N) (11/29/2024)         |
|                          | 66   |         | at Dayton (11/09/2024)           |
| FIELD GOALS MADE         | 20   |         | at Maryland (03/08/2025)         |
|                          | 20   |         | vs UNLV (N) (11/29/2024)         |
| FIELD GOAL ATTEMPTS      | 49   |         | vs UNLV (N) (11/29/2024)         |
|                          | 52   |         | Iowa (02/28/2025)                |
|                          | 52   |         | Eastern III. (11/15/2024)        |
| FIELD GOAL PERCENTAGE    | .356 | (21-59) | Michigan St. (01/12/2025)        |
|                          | .361 | (22-61) | vs Butler (N) (11/28/2024)       |
|                          | .361 | (26-72) | Nebraska (02/16/2025)            |
| 3 PT FG MADE             | 2    |         | at Ohio St. (02/20/2025)         |
|                          | 2    |         | Pepperdine (11/22/2024)          |
| 3 PT FG ATTEMPTS         | 11   |         | Pepperdine (11/22/2024)          |
|                          | 12   |         | DePaul (12/21/2024)              |
| 3 PT FG PERCENTAGE       | .143 | (2-14)  | at Ohio St. (02/20/2025)         |
|                          | .182 | (2-11)  | Pepperdine (11/22/2024)          |
| FREE THROWS MADE         | 4    |         | at Illinois (01/26/2025)         |
|                          | 5    |         | Nebraska (02/16/2025)            |
|                          | 5    |         | at Oregon (02/11/2025)           |
| FREE THROW ATTEMPTS      | 6    |         | at Illinois (01/26/2025)         |
|                          | 8    |         | Nebraska (02/16/2025)            |
| FREE THROW PERCENTAGE    | .500 | (5-10)  | at Oregon (02/11/2025)           |
|                          | .588 | (10-17) | Indiana (01/22/2025)             |
|                          | .588 | (10-17) | Illinois (12/06/2024)            |
| REBOUNDS                 | 22   |         | at Washington (02/08/2025)       |
|                          | 23   |         | at Maryland (03/08/2025)         |
| ASSISTS                  | 5    |         | at Ohio St. (02/20/2025)         |
|                          | 7    |         | at Michigan (01/19/2025)         |
| STEALS                   | 3    |         | Southern California (02/04/2025) |
|                          | 3    |         | Rutgers (01/29/2025)             |
|                          | 3    |         | Maryland (01/16/2025)            |
| BLOCKED SHOTS            | 1    |         | Northeastern (12/29/2024)        |
|                          | 1    |         | at Iowa (12/03/2024)             |
|                          | 1    |         | vs Butler (N) (11/28/2024)       |
|                          | 1    |         | at Dayton (11/09/2024)           |
| TURNOVERS                | 4    |         | Illinois (12/06/2024)            |
|                          | 5    |         | Wisconsin (02/01/2025)           |
|                          | 5    |         | vs Butler (N) (11/28/2024)       |
| FOULS                    | 11   |         | DePaul (12/21/2024)              |
|                          | 12   |         | Eastern III. (11/15/2024)        |

### **OPPONENT GAME HIGHS**

**Opponent - Game Highs** 

| Opponent - dame rights |      |         |                                  |
|------------------------|------|---------|----------------------------------|
| POINTS                 | 84   |         | at Penn St. (01/02/2025)         |
|                        | 83   |         | at Illinois (01/26/2025)         |
|                        | 81   |         | at Oregon (02/11/2025)           |
|                        | 80   |         | at Michigan (01/19/2025)         |
|                        | 80   |         | at Iowa (12/03/2024)             |
| FIELD GOALS MADE       | 30   |         | at lowa (12/03/2024)             |
|                        | 29   |         | at Illinois (01/26/2025)         |
| FIELD GOAL ATTEMPTS    | 67   |         | Illinois (12/06/2024)            |
|                        | 65   |         | at Illinois (01/26/2025)         |
| FIELD GOAL PERCENTAGE  | .571 | (28-49) | Rutgers (01/29/2025)             |
|                        | .545 | (30-55) | at lowa (12/03/2024)             |
| 3 PT FG MADE           | 13   |         | Wisconsin (02/01/2025)           |
|                        | 12   |         | DePaul (12/21/2024)              |
| 3 PT FG ATTEMPTS       | 34   |         | Illinois (12/06/2024)            |
|                        | 32   |         | Wisconsin (02/01/2025)           |
|                        | 32   |         | at Illinois (01/26/2025)         |
| 3 PT FG PERCENTAGE     | .571 | (8-14)  | Rutgers (01/29/2025)             |
|                        | .500 | (9-18)  | Southern California (02/04/2025) |
|                        | .500 | (4-8)   | Michigan St. (01/12/2025)        |
| FREE THROWS MADE       | 36   |         | at Penn St. (01/02/2025)         |
|                        | 29   |         | at Michigan (01/19/2025)         |
| FREE THROW ATTEMPTS    | 45   |         | at Penn St. (01/02/2025)         |
|                        | 37   |         | at Michigan (01/19/2025)         |
| FREE THROW PERCENTAGE  | .909 | (20-22) | Maryland (01/16/2025)            |
|                        | .893 | (25-28) | at Oregon (02/11/2025)           |
| REBOUNDS               | 50   |         | at Illinois (01/26/2025)         |
|                        | 45   |         | at Maryland (03/08/2025)         |
| ASSISTS                | 20   |         | Eastern III. (11/15/2024)        |
|                        | 19   |         | UCLA (03/03/2025)                |
|                        | 19   |         | Illinois (12/06/2024)            |
|                        | 19   |         | Montana St. (11/19/2024)         |
| STEALS                 | 11   |         | Nebraska (02/16/2025)            |
|                        | 11   |         | at Oregon (02/11/2025)           |
| BLOCKED SHOTS          | 6    |         | UCLA (03/03/2025)                |
|                        | 6    |         | at Minnesota (02/25/2025)        |
|                        | 6    |         | Nebraska (02/16/2025)            |
|                        | 6    |         | at Illinois (01/26/2025)         |
| TURNOVERS              | 22   |         | Northeastern (12/29/2024)        |
|                        | 20   |         | UIC (11/12/2024)                 |
| FOULS                  | 25   |         | UIC (11/12/2024)                 |
|                        | 22   |         | at Michigan (01/19/2025)         |
|                        | 22   |         | Michigan St. (01/12/2025)        |
|                        |      |         |                                  |

### **OPPONENT GAME LOWS**

**Opponent - Game Lows** 

| 49   | Opponent - Game Lows  |      |         |                                  |
|--|-----------------------|------|---------|----------------------------------|
| So   | POINTS                | 46   |         | Lehigh (11/04/2024)              |
| S7   |                       | 49   |         | at Ohio St. (02/20/2025)         |
| FIELD GOALS MADE   |                       | 50   |         | Pepperdine (11/22/2024)          |
| Pepperdine (11/22/2024)   at Ohio St. (02/20/2025)   tehigh (11/04/2024)   at Ohio St. (02/20/2025)   tehigh (11/04/2024)   at Ohio St. (02/20/2025)   tehigh (11/04/2024)   at Ohio St. (02/20/205)   tehigh (11/04/2024)   at Penn St. (01/02/2025)   Nebraska (02/16/2025)   Nebraska (02/16/2025)   Nebraska (02/16/2025)   Nebraska (02/16/2025)   tehigh (11/04/2024)   tehigh (11/04/2024)   tehigh (11/04/2024)   tehigh (11/04/2024)   tehigh (11/04/2024)   tehigh (11/04/2024)   teligh |                       | 57   |         | Iowa (02/28/2025)                |
| 17   |                       | 58   |         | Eastern III. (11/15/2024)        |
| 17   | FIELD GOALS MADE      | 16   |         | Pepperdine (11/22/2024)          |
| A  |                       | 17   |         | at Ohio St. (02/20/2025)         |
| Section   Sect |                       | 17   |         | Lehigh (11/04/2024)              |
| Pepperdine (11/22/2024)   Pepperdine (11/22/2024)   Pepperdine (11/22/2024)   Pepperdine (11/22/2024)   Pepperdine (11/22/2024)   Pepperdine (11/2024)   Pepperdine (11/2024)   Pepperdine (11/2024)   Pepperdine (11/2024)   Pepperdine (11/2024)   Pepperdine (11/2024)   Pepperdine (11/2025)   Pepperdine (11/2026)   Peppe | FIELD GOAL ATTEMPTS   | 44   |         | at Penn St. (01/02/2025)         |
| 321 (17-53)   Lehigh (11/04/2024)  |                       | 45   |         | Nebraska (02/16/2025)            |
| 3 PT FG MADE  2   Lehigh (11/04/2024)  | FIELD GOAL PERCENTAGE | .286 | (16-56) | Pepperdine (11/22/2024)          |
| 3   Pepperdine (11/22/2024)   Eastern III. (11/15/2024)   Eastern III. (11/15/2024)   Eastern III. (11/15/2024)   Eastern III. (11/15/2024)   Eastern III. (11/15/2025)   Rutgers (01/29/2025)   Rutgers (01/29/2025)   Rutgers (01/29/2025)   Rutgers (01/29/2025)   Rutgers (01/29/2024)   Eastern III. (11/2024)   Pepperdine (11/22/2024)   Pepperdine (11/22/2024)   Eastern III. (11/15/2024)   Ea |                       | .321 | (17-53) | Lehigh (11/04/2024)              |
| 3   Eastern III. (11/15/2024)  | 3 PT FG MADE          | 2    |         | Lehigh (11/04/2024)              |
| B  |                       | 3    |         | Pepperdine (11/22/2024)          |
| 14   Rutgers (01/29/2025)  |                       | 3    |         | Eastern III. (11/15/2024)        |
| 3 PT FG PERCENTAGE   | 3 PT FG ATTEMPTS      | 8    |         | Michigan St. (01/12/2025)        |
| 1.50   (3-20)   Pepperdine (11/22/2024)  |                       | 14   |         | Rutgers (01/29/2025)             |
| Section   Sect | 3 PT FG PERCENTAGE    | .118 | (2-17)  | Lehigh (11/04/2024)              |
| S  |                       | .150 | (3-20)  | Pepperdine (11/22/2024)          |
| ### REE THROW ATTEMPTS  #### A   | FREE THROWS MADE      | 3    |         | Northeastern (12/29/2024)        |
| B  |                       | 5    |         | Eastern III. (11/15/2024)        |
| Section   Sect | FREE THROW ATTEMPTS   | 4    |         | Northeastern (12/29/2024)        |
| STEALS   1   Section   S |                       | 8    |         | Eastern III. (11/15/2024)        |
| Northeastern (12/29/2024)   at Dayton (11/09/2024)   at Dayton (11/09/2024)   at Dayton (11/09/2024)   at Dayton (02/20/2025)   at Washington (02/08/2025)   Lehigh (11/04/2024)     Lehigh (11/04/2024)     Vs Georgia Tech (N) (12/15/2024)   vs Butler (N) (11/28/2024)     Vs Butler (N) (11/28/2024)     I  | FREE THROW PERCENTAGE | .556 | (10-18) | Lehigh (11/04/2024)              |
| 25   |                       | .579 | (11-19) | at Iowa (12/03/2024)             |
| ASSISTS  8   | REBOUNDS              | 25   |         | Northeastern (12/29/2024)        |
| 8       at Washington (02/08/2025)         Lehigh (11/04/2024)         STEALS       1         1       vs Georgia Tech (N) (12/15/2024)         vs Butler (N) (11/28/2024)         BLOCKED SHOTS       1         1       lowa (02/28/2025)         1       at Ohio St. (02/20/2025)         1       at Washington (02/08/2025)         1       wisconsin (02/01/2025)         1       Northeastern (12/29/2024)   |                       | 25   |         | at Dayton (11/09/2024)           |
| STEALS       1       vs Georgia Tech (N) (12/15/2024)         BLOCKED SHOTS       1       lowa (02/28/2025)         1       at Ohio St. (02/20/2025)         1       at Washington (02/08/2025)         1       Wisconsin (02/01/2025)         1       Northeastern (12/29/2024)   | ASSISTS               | 8    |         | at Ohio St. (02/20/2025)         |
| STEALS         1         vs Georgia Tech (N) (12/15/2024)           1         vs Butler (N) (11/28/2024)           BLOCKED SHOTS         1         lowa (02/28/2025)           1         at Ohio St. (02/20/2025)           1         at Washington (02/08/2025)           1         Wisconsin (02/01/2025)           1         Northeastern (12/29/2024)  |                       | 8    |         | at Washington (02/08/2025)       |
| 1 vs Butler (N) (11/28/2024)  BLOCKED SHOTS  1 lowa (02/28/2025)  1 at Ohio St. (02/20/2025)  1 at Washington (02/08/2025)  1 Wisconsin (02/01/2025)  1 Northeastern (12/29/2024)  |                       | 8    |         | Lehigh (11/04/2024)              |
| BLOCKED SHOTS       1       lowa (02/28/2025)         1       at Ohio St. (02/20/2025)         1       at Washington (02/08/2025)         1       Wisconsin (02/01/2025)         1       Northeastern (12/29/2024)   | STEALS                | 1    |         | vs Georgia Tech (N) (12/15/2024) |
| 1 at Ohio St. (02/20/2025) 1 at Washington (02/08/2025) 1 Wisconsin (02/01/2025) 1 Northeastern (12/29/2024)   |                       | 1    |         | vs Butler (N) (11/28/2024)       |
| 1 at Washington (02/08/2025) 1 Wisconsin (02/01/2025) 1 Northeastern (12/29/2024)  | BLOCKED SHOTS         | 1    |         | Iowa (02/28/2025)                |
| 1 Wisconsin (02/01/2025)<br>1 Northeastern (12/29/2024)  |                       | 1    |         | at Ohio St. (02/20/2025)         |
| 1 Northeastern (12/29/2024)  |                       | 1    |         | at Washington (02/08/2025)       |
|  |                       | 1    |         | Wisconsin (02/01/2025)           |
|  |                       | 1    |         | Northeastern (12/29/2024)        |
| 1 Lehigh (11/04/2024)  |                       | 1    |         | Lehigh (11/04/2024)              |
| <b>TURNOVERS</b> 7 Iowa (02/28/2025)   | TURNOVERS             | 7    |         | lowa (02/28/2025)                |
| 8 at Oregon (02/11/2025)   |                       | 8    |         | at Oregon (02/11/2025)           |
| 8 Rutgers (01/29/2025)   |                       | 8    |         | Rutgers (01/29/2025)             |
|  | FOULS                 | 10   |         |                                  |
| 12 at Washington (02/08/2025)  |                       | 12   |         | at Washington (02/08/2025)       |

### **NORTHWESTERN GAME-BY-GAME STATS**

|                     |            |       |     | Total    |      | 3-Pointe | ers  | Free th | rows  |     | Reb | ounds |      |     |     |     |     |     |      |      |
|---------------------|------------|-------|-----|----------|------|----------|------|---------|-------|-----|-----|-------|------|-----|-----|-----|-----|-----|------|------|
| Opponent            | Date       | Score |     | FG-FGA   | PCT  | 3FG-3FGA | PCT  | FT-FTA  | PCT   | OFF | DEF | TOT   | AVG  | PF  | Α   | то  | BLK | STL | PTS  | AVG  |
| Lehigh              | 11/04/2024 | 90-46 | W   | 36-66    | .545 | 9-20     | .450 | 9-14    | .643  | 13  | 32  | 45    | 45.0 | 18  | 22  | 8   | 3   | 10  | 90   | 90.0 |
| at Dayton           | 11/09/2024 | 66-71 | L   | 25-56    | .446 | 5-20     | .250 | 11-13   | .846  | 10  | 24  | 34    | 39.5 | 21  | 11  | 16  | 1   | 6   | 66   | 78.0 |
| UIC                 | 11/12/2024 | 83-74 | W   | 27-54    | .500 | 7-15     | .467 | 22-33   | .667  | 8   | 23  | 31    | 36.7 | 21  | 18  | 9   | 3   | 10  | 83   | 79.7 |
| Eastern III.        | 11/15/2024 | 67-58 | Wot | 21-52    | .404 | 5-19     | .263 | 20-27   | .741  | 16  | 21  | 37    | 36.8 | 12  | 14  | 15  | 4   | 9   | 67   | 76.5 |
| Montana St.         | 11/19/2024 | 72-69 | W   | 29-64    | .453 | 4-16     | .250 | 10-16   | .625  | 15  | 24  | 39    | 37.2 | 16  | 13  | 9   | 7   | 7   | 72   | 75.6 |
| Pepperdine          | 11/22/2024 | 68-50 | W   | 24-57    | .421 | 2-11     | .182 | 18-21   | .857  | 6   | 32  | 38    | 37.3 | 18  | 12  | 6   | 3   | 7   | 68   | 74.3 |
| vs Butler           | 11/28/2024 | 69-71 | L   | 22-61    | .361 | 4-16     | .250 | 21-26   | .808  | 12  | 20  | 32    | 36.6 | 20  | 10  | 5   | 1   | 7   | 69   | 73.6 |
| vs UNLV             | 11/29/2024 | 66-61 | W   | 20-49    | .408 | 8-18     | .444 | 18-26   | .692  | 12  | 21  | 33    | 36.1 | 15  | 15  | 12  | 2   | 7   | 66   | 72.6 |
| at Iowa             | 12/03/2024 | 79-80 | L   | 29-60    | .483 | 8-21     | .381 | 13-16   | .813  | 11  | 25  | 36    | 36.1 | 19  | 13  | 12  | 1   | 8   | 79   | 73.3 |
| Illinois            | 12/06/2024 | 70-66 | Wot | 28-72    | .389 | 4-21     | .190 | 10-17   | .588  | 10  | 34  | 44    | 36.9 | 14  | 13  | 4   | 6   | 5   | 70   | 73.0 |
| vs Georgia Tech     | 12/15/2024 | 71-60 | W   | 26-65    | .400 | 9-22     | .409 | 10-16   | .625  | 9   | 27  | 36    | 36.8 | 14  | 18  | 6   | 4   | 9   | 71   | 72.8 |
| DePaul              | 12/21/2024 | 84-64 | W   | 34-64    | .531 | 5-12     | .417 | 11-16   | .688  | 7   | 23  | 30    | 36.3 | 11  | 17  | 8   | 5   | 14  | 84   | 73.8 |
| Northeastern        | 12/29/2024 | 85-60 | W   | 30-56    | .536 | 9-25     | .360 | 16-22   | .727  | 10  | 17  | 27    | 35.5 | 13  | 17  | 6   | 1   | 15  | 85   | 74.6 |
| at Penn St.         | 01/02/2025 | 80-84 | L   | 28-61    | .459 | 6-22     | .273 | 18-21   | .857  | 16  | 17  | 33    | 35.4 | 30  | 19  | 16  | 4   | 9   | 80   | 75.0 |
| at Purdue           | 01/05/2025 | 61-79 | L   | 23-60    | .383 | 7-25     | .280 | 8-12    | .667  | 13  | 18  | 31    | 35.1 | 17  | 14  | 13  | 5   | 7   | 61   | 74.1 |
| Michigan St.        | 01/12/2025 | 68-78 | L   | 21-59    | .356 | 5-25     | .200 | 21-27   | .778  | 14  | 16  | 30    | 34.8 | 21  | 10  | 12  | 4   | 6   | 68   | 73.7 |
| Maryland            | 01/16/2025 | 76-74 | Wot | 29-60    | .483 | 6-19     | .316 | 12-19   | .632  | 9   | 24  | 33    | 34.6 | 18  | 17  | 13  | 7   | 3   | 76   | 73.8 |
| at Michigan         | 01/19/2025 | 76-80 | Lot | 23-58    | .397 | 7-22     | .318 | 23-31   | .742  | 11  | 30  | 41    | 35.0 | 24  | 7   | 14  | 3   | 7   | 76   | 73.9 |
| Indiana             | 01/22/2025 | 79-70 | W   | 28-58    | .483 | 13-27    | .481 | 10-17   | .588  | 12  | 19  | 31    | 34.8 | 16  | 18  | 11  | 6   | 11  | 79   | 74.2 |
| at Illinois         | 01/26/2025 | 74-83 | L   | 30-68    | .441 | 10-25    | .400 | 4-6     | .667  | 9   | 18  | 27    | 34.4 | 17  | 16  | 6   | 3   | 6   | 74   | 74.2 |
| Rutgers             | 01/29/2025 | 72-79 | L   | 25-59    | .424 | 7-22     | .318 | 15-18   | .833  | 11  | 22  | 33    | 34.3 | 20  | 16  | 10  | 5   | 3   | 72   | 74.1 |
| Wisconsin           | 02/01/2025 | 69-75 | L   | 25-59    | .424 | 11-28    | .393 | 8-9     | .889  | 7   | 22  | 29    | 34.1 | 17  | 16  | 5   | 4   | 5   | 69   | 73.9 |
| Southern California | 02/04/2025 | 77-75 | W   | 27-66    | .409 | 6-19     | .316 | 17-23   | .739  | 23  | 20  | 43    | 34.5 | 18  | 14  | 7   | 2   | 3   | 77   | 74.0 |
| at Washington       | 02/08/2025 | 71-76 | L   | 26-54    | .481 | 8-24     | .333 | 11-11   | 1.000 | 3   | 19  | 22    | 34.0 | 13  | 12  | 7   | 2   | 9   | 71   | 73.9 |
| at Oregon           | 02/11/2025 | 75-81 | L   | 31-60    | .517 | 8-19     | .421 | 5-10    | .500  | 7   | 20  | 27    | 33.7 | 16  | 13  | 11  | 3   | 4   | 75   | 73.9 |
| Nebraska            | 02/16/2025 | 64-68 | L   | 26-72    | .361 | 7-20     | .350 | 5-8     | .625  | 23  | 23  | 46    | 34.2 | 21  | 14  | 16  | 3   | 8   | 64   | 73.5 |
| at Ohio St.         | 02/20/2025 | 70-49 | W   | 25-54    | .463 | 2-14     | .143 | 18-19   | .947  | 13  | 23  | 36    | 34.2 | 16  | 5   | 11  | 2   | 4   | 70   | 73.4 |
| at Minnesota        | 02/25/2025 | 75-63 | W   | 28-57    | .491 | 9-18     | .500 | 10-16   | .625  | 8   | 25  | 33    | 34.2 | 17  | 21  | 8   | 2   | 6   | 75   | 73.5 |
| Iowa                | 02/28/2025 | 68-57 | W   | 22-52    | .423 | 9-23     | .391 | 15-23   | .652  | 9   | 29  | 38    | 34.3 | 15  | 16  | 7   | 5   | 4   | 68   | 73.3 |
| UCLA                | 03/03/2025 | 69-73 | L   | 25-53    | .472 | 7-19     | .368 | 12-14   | .857  | 4   | 20  | 24    | 34.0 | 16  | 17  | 8   | 3   | 6   | 69   | 73.1 |
| at Maryland         | 03/08/2025 | 61-74 | L   | 20-55    | .364 | 4-19     | .211 | 17-20   | .850  | 6   | 17  | 23    | 33.6 | 22  | 13  | 13  | 5   | 5   | 61   | 72.7 |
| Total               |            | 2255  |     | 813-1841 | .442 | 211-626  | .337 | 418-567 | .737  | 337 | 705 | 1042  | 33.6 | 546 | 451 | 304 | 109 | 220 | 2255 | 72.7 |
| Opponents           |            | 2148  |     | 734-1687 | .435 | 223-657  | .339 | 457-612 | .747  | 305 | 752 | 1057  | 34.1 | 515 | 449 | 417 | 106 | 167 | 2148 | 69.3 |

#### **Northwestern Averages**

|   | Games<br>Played | Points/<br>game | FG Pct | 3FG<br>Pct | FT Pct | Rebounds/<br>game | Assists/<br>game | Turnovers/<br>game | Assist/Turnover ratio | Steals/<br>game | Blocks/<br>game |
|---|-----------------|-----------------|--------|------------|--------|-------------------|------------------|--------------------|-----------------------|-----------------|-----------------|
| ĺ | 31              | 72.7            | 44.2   | 33.7       | 73.7   | 33.6              | 14.5             | 9.8                | 1.5                   | 7.1             | 3.5             |

### **OPPONENT GAME-BY-GAME STATS**

|                     |            |       |     | Total    |      | 3-Pointe | ers  | Free thi | ows  |     | Reb | ounds |      |     |     |     |     |     |      |      |
|---------------------|------------|-------|-----|----------|------|----------|------|----------|------|-----|-----|-------|------|-----|-----|-----|-----|-----|------|------|
| Opponent            | Date       | Score |     | FG-FGA   |      | 3FG-3FGA | PCT  | FT-FTA   | PCT  | OFF | DEF | TOT   | AVG  | PF  | Α   | то  | BLK | STL | PTS  | AVG  |
| Lehigh              | 11/04/2024 | 90-46 | W   | 17-53    | .321 | 2-17     | .118 | 10-18    | .556 | 6   | 20  | 26    | 26.0 | 16  | 8   | 12  | 1   | 4   | 46   | 46.0 |
| at Dayton           | 11/09/2024 | 66-71 | L   | 24-46    | .522 | 8-21     | .381 | 15-25    | .600 | 3   | 22  | 25    | 25.5 | 15  | 16  | 14  | 4   | 10  | 71   | 58.5 |
| UIC                 | 11/12/2024 | 83-74 | W   | 25-54    | .463 | 10-23    | .435 | 14-22    | .636 | 11  | 25  | 36    | 29.0 | 25  | 18  | 20  | 2   | 4   | 74   | 63.7 |
| Eastern III.        | 11/15/2024 | 67-58 | Wot | 25-61    | .410 | 3-19     | .158 | 5-8      | .625 | 14  | 19  | 33    | 30.0 | 20  | 20  | 15  | 4   | 9   | 58   | 62.3 |
| Montana St.         | 11/19/2024 | 72-69 | W   | 25-56    | .446 | 9-22     | .409 | 10-12    | .833 | 9   | 23  | 32    | 30.4 | 15  | 19  | 10  | 3   | 6   | 69   | 63.6 |
| Pepperdine          | 11/22/2024 | 68-50 | W   | 16-56    | .286 | 3-20     | .150 | 15-18    | .833 | 10  | 28  | 38    | 31.7 | 18  | 12  | 11  | 3   | 3   | 50   | 61.3 |
| vs Butler           | 11/28/2024 | 69-71 | L   | 22-47    | .468 | 6-16     | .375 | 21-27    | .778 | 8   | 29  | 37    | 32.4 | 20  | 14  | 15  | 4   | 1   | 71   | 62.7 |
| vs UNLV             | 11/29/2024 | 66-61 | W   | 24-57    | .421 | 6-18     | .333 | 7-10     | .700 | 13  | 21  | 34    | 32.6 | 17  | 9   | 14  | 4   | 2   | 61   | 62.5 |
| at Iowa             | 12/03/2024 | 79-80 | L   | 30-55    | .545 | 9-23     | .391 | 11-19    | .579 | 5   | 21  | 26    | 31.9 | 14  | 16  | 12  | 2   | 7   | 80   | 64.4 |
| Illinois            | 12/06/2024 | 70-66 | Wot | 25-67    | .373 | 9-34     | .265 | 7-11     | .636 | 7   | 37  | 44    | 33.1 | 16  | 19  | 11  | 4   | 2   | 66   | 64.6 |
| vs Georgia Tech     | 12/15/2024 | 71-60 | W   | 22-56    | .393 | 7-24     | .292 | 9-13     | .692 | 8   | 34  | 42    | 33.9 | 15  | 14  | 16  | 4   | 1   | 60   | 64.2 |
| DePaul              | 12/21/2024 | 84-64 | W   | 20-54    | .370 | 12-27    | .444 | 12-15    | .800 | 10  | 23  | 33    | 33.8 | 16  | 13  | 18  | 4   | 7   | 64   | 64.2 |
| Northeastern        | 12/29/2024 | 85-60 | W   | 24-47    | .511 | 9-22     | .409 | 3-4      | .750 | 7   | 18  | 25    | 33.2 | 19  | 15  | 22  | 1   | 3   | 60   | 63.8 |
| at Penn St.         | 01/02/2025 | 80-84 | L   | 22-44    | .500 | 4-15     | .267 | 36-45    | .800 | 9   | 19  | 28    | 32.8 | 17  | 13  | 17  | 5   | 9   | 84   | 65.3 |
| at Purdue           | 01/05/2025 | 61-79 | L   | 28-55    | .509 | 8-20     | .400 | 15-18    | .833 | 9   | 27  | 36    | 33.0 | 14  | 14  | 11  | 2   | 7   | 79   | 66.2 |
| Michigan St.        | 01/12/2025 | 68-78 | L   | 27-54    | .500 | 4-8      | .500 | 20-27    | .741 | 10  | 27  | 37    | 33.3 | 22  | 18  | 11  | 5   | 8   | 78   | 66.9 |
| Maryland            | 01/16/2025 | 76-74 | Wot | 24-63    | .381 | 6-20     | .300 | 20-22    | .909 | 13  | 26  | 39    | 33.6 | 15  | 12  | 16  | 3   | 7   | 74   | 67.4 |
| at Michigan         | 01/19/2025 | 76-80 | Lot | 22-61    | .361 | 7-27     | .259 | 29-37    | .784 | 13  | 26  | 39    | 33.9 | 22  | 14  | 11  | 5   | 8   | 80   | 68.1 |
| Indiana             | 01/22/2025 | 79-70 | W   | 24-57    | .421 | 9-20     | .450 | 13-17    | .765 | 13  | 21  | 34    | 33.9 | 17  | 17  | 17  | 3   | 7   | 70   | 68.2 |
| at Illinois         | 01/26/2025 | 74-83 | L   | 29-65    | .446 | 9-32     | .281 | 16-24    | .667 | 21  | 29  | 50    | 34.7 | 10  | 18  | 13  | 6   | 2   | 83   | 68.9 |
| Rutgers             | 01/29/2025 | 72-79 | L   | 28-49    | .571 | 8-14     | .571 | 15-25    | .600 | 5   | 21  | 26    | 34.3 | 16  | 16  | 8   | 4   | 5   | 79   | 69.4 |
| Wisconsin           | 02/01/2025 | 69-75 | L   | 22-53    | .415 | 13-32    | .406 | 18-21    | .857 | 11  | 27  | 38    | 34.5 | 14  | 13  | 10  | 1   | 2   | 75   | 69.6 |
| Southern California | 02/04/2025 | 77-75 | W   | 26-51    | .510 | 9-18     | .500 | 14-21    | .667 | 7   | 20  | 27    | 34.1 | 20  | 15  | 9   | 4   | 2   | 75   | 69.9 |
| at Washington       | 02/08/2025 | 71-76 | L   | 28-53    | .528 | 8-22     | .364 | 12-16    | .750 | 10  | 24  | 34    | 34.1 | 12  | 8   | 16  | 1   | 3   | 76   | 70.1 |
| at Oregon           | 02/11/2025 | 75-81 | L   | 24-51    | .471 | 8-21     | .381 | 25-28    | .893 | 8   | 25  | 33    | 34.1 | 14  | 16  | 8   | 3   | 11  | 81   | 70.6 |
| Nebraska            | 02/16/2025 | 64-68 | L   | 20-45    | .444 | 6-18     | .333 | 22-28    | .786 | 5   | 22  | 27    | 33.8 | 13  | 14  | 14  | 6   | 11  | 68   | 70.5 |
| at Ohio St.         | 02/20/2025 | 70-49 | W   | 17-52    | .327 | 4-21     | .190 | 11-13    | .846 | 10  | 17  | 27    | 33.6 | 18  | 8   | 16  | 1   | 5   | 49   | 69.7 |
| at Minnesota        | 02/25/2025 | 75-63 | W   | 24-57    | .421 | 5-19     | .263 | 10-14    | .714 | 12  | 24  | 36    | 33.6 | 17  | 15  | 13  | 6   | 3   | 63   | 69.4 |
| Iowa                | 02/28/2025 | 68-57 | W   | 21-58    | .362 | 8-25     | .320 | 7-10     | .700 | 9   | 23  | 32    | 33.6 | 18  | 17  | 7   | 1   | 4   | 57   | 69.0 |
| UCLA                | 03/03/2025 | 69-73 | L   | 27-58    | .466 | 7-23     | .304 | 12-16    | .750 | 13  | 25  | 38    | 33.7 | 16  | 19  | 12  | 6   | 6   | 73   | 69.1 |
| at Maryland         | 03/08/2025 | 61-74 | L   | 22-52    | .423 | 7-16     | .438 | 23-28    | .821 | 16  | 29  | 45    | 34.1 | 14  | 9   | 18  | 4   | 8   | 74   | 69.3 |
| Total               |            | 2148  |     | 734-1687 | .435 | 223-657  | .339 | 457-612  | .747 | 305 | 752 | 1057  | 34.1 | 515 | 449 | 417 | 106 | 167 | 2148 | 69.3 |
| Northwestern        |            | 2255  |     | 813-1841 | .442 | 211-626  | .337 | 418-567  | .737 | 337 | 705 | 1042  | 33.6 | 546 | 451 | 304 | 109 | 220 | 2255 | 72.7 |

**Opponents Averages** 

| Games<br>Played | Points/<br>game | FG Pct | 3FG<br>Pct | FT Pct | Rebounds/<br>game | Assists/<br>game | Turnovers/<br>game | Assist/Turnover ratio | Steals/<br>game | Blocks/<br>game |
|-----------------|-----------------|--------|------------|--------|-------------------|------------------|--------------------|-----------------------|-----------------|-----------------|
| 31              | 69.3            | 43.5   | 33.9       | 74.7   | 34.1              | 14.5             | 13.5               | 1.1                   | 5.4             | 3.4             |

### **NORTHWESTERN SEASON STATS**

**Game Records** 

| Record         | Overall | Home | Away | Neutral |
|----------------|---------|------|------|---------|
| ALL GAMES      | 16-15   | 12-5 | 2-9  | 2-1     |
| CONFERENCE     | 7-13    | 5-5  | 2-8  | 0-0     |
| NON-CONFERENCE | 9-2     | 7-0  | 0-1  | 2-1     |

Score by Periods

| Team         | 1st | 2nd  | ОТ | тот  |
|--------------|-----|------|----|------|
| Northwestern | 981 | 1232 | 42 | 2255 |
| Opponents    | 978 | 1139 | 31 | 2148 |

**Team Box Score** 

| NI - | DI                 |       |         |      | Total    |      | 3-Poir   | nt   | F-Thr   | ow    |     | Reb | ounds |      |     |    |     |     |     |     |      |      |
|------|--------------------|-------|---------|------|----------|------|----------|------|---------|-------|-----|-----|-------|------|-----|----|-----|-----|-----|-----|------|------|
| NO.  | Player             | GP-GS | MIN     | AVG  | FG-FGA   | FG%  | 3FG-3FGA | 3FG% | FT-FTA  | FT%   | OFF | DEF | TOT   | AVG  | PF  | DQ | Α   | то  | BLK | STL | PTS  | AVG  |
| 2    | MARTINELLI, Nick   | 31-31 | 1163:48 | 37.5 | 232-497  | .467 | 32-91    | .352 | 130-174 | .747  | 74  | 117 | 191   | 6.2  | 72  | 0  | 53  | 64  | 8   | 23  | 626  | 20.2 |
| 13   | BARNHIZER, Brooks  | 17-17 | 627:54  | 36.9 | 103-249  | .414 | 17-64    | .266 | 68-89   | .764  | 26  | 124 | 150   | 8.8  | 29  | 0  | 72  | 47  | 19  | 39  | 291  | 17.1 |
| 1    | LEACH, Jalen       | 23-23 | 723:04  | 31.4 | 107-239  | .448 | 39-99    | .394 | 77-89   | .865  | 14  | 35  | 49    | 2.1  | 61  | 0  | 78  | 40  | 3   | 24  | 330  | 14.3 |
| 3    | BERRY, Ty          | 31-26 | 902:40  | 29.1 | 111-273  | .407 | 70-179   | .391 | 34-43   | .791  | 16  | 90  | 106   | 3.4  | 73  | 1  | 40  | 24  | 5   | 42  | 326  | 10.5 |
| 34   | NICHOLSON, Matthew | 31-31 | 744:37  | 24.0 | 62-103   | .602 | 0-0      | .000 | 38-72   | .528  | 64  | 104 | 168   | 5.4  | 67  | 1  | 43  | 21  | 41  | 20  | 162  | 5.2  |
| 24   | WINDHAM, K.J.      | 27-4  | 435:32  | 16.1 | 48-133   | .361 | 22-74    | .297 | 19-24   | .792  | 3   | 28  | 31    | 1.1  | 43  | 1  | 50  | 23  | 4   | 19  | 137  | 5.1  |
| 20   | MULLINS, Justin    | 30-8  | 662:38  | 22.1 | 52-108   | .481 | 15-49    | .306 | 13-23   | .565  | 19  | 77  | 96    | 3.2  | 55  | 1  | 41  | 20  | 5   | 31  | 132  | 4.4  |
| 44   | CIARAVINO, Angelo  | 29-7  | 332:30  | 11.5 | 35-84    | .417 | 10-32    | .313 | 17-25   | .680  | 25  | 29  | 54    | 1.9  | 44  | 0  | 17  | 19  | 7   | 14  | 97   | 3.3  |
| 11   | CLAYTON, Jordan    | 8-8   | 146:13  | 18.3 | 10-35    | .286 | 4-18     | .222 | 2-2     | 1.000 | 0   | 16  | 16    | 2.0  | 16  | 0  | 20  | 8   | 0   | 4   | 26   | 3.3  |
| 33   | HUNGER, Luke       | 23-0  | 298:27  | 13.0 | 32-83    | .386 | 2-18     | .111 | 5-8     | .625  | 28  | 29  | 57    | 2.5  | 37  | 1  | 28  | 13  | 2   | 1   | 71   | 3.1  |
| 5    | FITZMORRIS, Keenan | 20-0  | 190:50  | 9.5  | 19-30    | .633 | 0-0      | .000 | 9-10    | .900  | 13  | 10  | 23    | 1.2  | 31  | 0  | 6   | 5   | 15  | 2   | 47   | 2.4  |
| 4    | BARKLEY, Blake     | 4-0   | 12:50   | 3.2  | 2-5      | .400 | 0-1      | .000 | 0-0     | .000  | 1   | 3   | 4     | 1.0  | 3   | 0  | 0   | 0   | 0   | 0   | 4    | 1.0  |
| 43   | SMITH, Blake       | 17-0  | 56:54   | 3.3  | 0-2      | .000 | 0-1      | .000 | 6-8     | .750  | 0   | 3   | 3     | 0.2  | 15  | 0  | 3   | 2   | 0   | 1   | 6    | 0.4  |
| 54   | HURLBURT, Gus      | 3-0   | 02:03   | 0.7  | 0-0      | .000 | 0-0      | .000 | 0-0     | .000  | 0   | 0   | 0     | 0.0  | 0   | 0  | 0   | 0   | 0   | 0   | 0    | 0.0  |
| Tea  | am                 |       |         |      |          |      |          |      |         |       | 54  | 40  | 94    |      |     |    |     | 18  |     |     |      |      |
| Tot  | tal                | 31    | 6300    |      | 813-1841 | .442 | 211-626  | .337 | 418-567 | .737  | 337 | 705 | 1042  | 33.6 | 546 | 5  | 451 | 304 | 109 | 220 | 2255 | 72.7 |
| Op   | ponents            | 31    | 6299    |      | 734-1687 | .435 | 223-657  | .339 | 457-612 | .747  | 305 | 752 | 1057  | 34.1 | 515 | 8  | 449 | 417 | 106 | 167 | 2148 | 69.3 |

|                        | NU       | OPI      |
|------------------------|----------|----------|
| Scoring                | 2255     | 2148     |
| Points per game        | 72.7     | 69.3     |
| Scoring margin         | +3.5     |          |
| Field goals-att        | 813-1841 | 734-1687 |
| Field goal pct         | .442     | .435     |
| 3 point fg-att         | 211-626  | 223-657  |
| 3-point FG pct         | .337     | .339     |
| 3-pt FG made per game  | 6.8      | 7.2      |
| Free throws-att        | 418-567  | 457-612  |
| Free throw pct         | .737     | .747     |
| F-Throws made per game | 13.5     | 14.7     |
| Rebounds               | 1042     | 1057     |
| Rebounds per game      | 33.6     | 34.1     |
| Rebounding margin      | -0.5     |          |
| Assists                | 451      | 449      |
| Assists per game       | 14.5     | 14.5     |
| Turnovers              | 304      | 417      |
| Turnovers per game     | 9.8      | 13.5     |
| Turnover margin        | +3.6     |          |
| Assist/turnover ratio  | 1.5      | 1.1      |
| Steals                 | 220      | 167      |
| Steals per game        | 7.1      | 5.4      |
| Blocks                 | 109      | 106      |
| Blocks per game        | 3.5      | 3.4      |
| Winning streak         | 0        |          |
| Home win streak        | 0        |          |
| Attendance             | 104303   | 123438   |
| Home games-Avg/Game    | 17-6135  | 11-11222 |
| Neutral site-Avg/Game  | -        | 3-1238   |

**Team Results** 

| Date       | Opponent            |     | Score | Att.  |
|------------|---------------------|-----|-------|-------|
| 11/04/2024 | Lehigh              | W   | 90-46 | 5521  |
| 11/09/2024 | at Dayton           | L   | 66-71 | 13407 |
| 11/12/2024 | UIC                 | W   | 83-74 | 5492  |
| 11/15/2024 | Eastern III.        | Wot | 67-58 | 5969  |
| 11/19/2024 | Montana St.         | W   | 72-69 | 5034  |
| 11/22/2024 | Pepperdine          | W   | 68-50 | 5853  |
| 11/28/2024 | vs Butler           | L   | 69-71 | 1736  |
| 11/29/2024 | vs UNLV             | W   | 66-61 | 1978  |
| 12/03/2024 | at Iowa             | L   | 79-80 | 7698  |
| 12/06/2024 | Illinois            | Wot | 70-66 | 7039  |
| 12/15/2024 | vs Georgia Tech     | W   | 71-60 | 0     |
| 12/21/2024 | DePaul              | W   | 84-64 | 5752  |
| 12/29/2024 | Northeastern        | W   | 85-60 | 5944  |
| 01/02/2025 | at Penn St.         | L   | 80-84 | 5579  |
| 01/05/2025 | at Purdue           | L   | 61-79 | 14876 |
| 01/12/2025 | Michigan St.        | L   | 68-78 | 7039  |
| 01/16/2025 | Maryland            | Wot | 76-74 | 5871  |
| 01/19/2025 | at Michigan         | Lot | 76-80 | 12707 |
| 01/22/2025 | Indiana             | w   | 79-70 | 7039  |
| 01/26/2025 | at Illinois         | L   | 74-83 | 15544 |
| 01/29/2025 | Rutgers             | L   | 72-79 | 5884  |
| 02/01/2025 | Wisconsin           | L   | 69-75 | 7039  |
| 02/04/2025 | Southern California | w   | 77-75 | 5440  |
| 02/08/2025 | at Washington       | L   | 71-76 | 8064  |
| 02/11/2025 | at Oregon           | L   | 75-81 | 6039  |
| 02/16/2025 | Nebraska            | L   | 64-68 | 7039  |
| 02/20/2025 | at Ohio St.         | W   | 70-49 | 12684 |
| 02/25/2025 | at Minnesota        | W   | 75-63 | 8890  |
| 02/28/2025 | Iowa                | W   | 68-57 | 6249  |
| 03/03/2025 | UCLA                | L   | 69-73 | 6099  |
| 03/08/2025 | at Maryland         | L   | 61-74 | 17950 |

### **NORTHWESTERN CONFERENCE ONLY STATS**

**Game Records** 

| Record         | Overall | Home | Away | Neutral |
|----------------|---------|------|------|---------|
| ALL GAMES      | 7-13    | 5-5  | 2-8  | 0-0     |
| CONFERENCE     | 7-13    | 5-5  | 2-8  | 0-0     |
| NON-CONFERENCE | 0-0     | 0-0  | 0-0  | 0-0     |

Score by Periods

| Team         | 1st | 2nd | ОТ | тот  |
|--------------|-----|-----|----|------|
| Northwestern | 608 | 793 | 33 | 1434 |
| Opponents    | 683 | 750 | 31 | 1464 |

Team Box Score

| Na  | No. Player         |       |        |      |          |       |          |                | I       | 3-Poi | nt  | F-Thr | ow  |      | Rebo | ounds | 5   |     |     |     |      |      |  |  |  |
|-----|--------------------|-------|--------|------|----------|-------|----------|----------------|---------|-------|-----|-------|-----|------|------|-------|-----|-----|-----|-----|------|------|--|--|--|
| NO. | Player             | GP-GS | MIN    | AVG  | FG-FGA   | FG%   | 3FG-3FGA | G-3FGA 3FG% FT |         | FT%   | OFF | DEF   | TOT | AVG  | PF   | DQ    | Α   | то  | BLK | STL | PTS  | AVG  |  |  |  |
| 2   | MARTINELLI, Nick   | 20-20 | 772:56 | 38.6 | 149-339  | .440  | 20-67    | .299           | 91-116  | .784  | 50  | 77    | 127 | 6.4  | 48   | 0     | 36  | 46  | 7   | 14  | 409  | 20.5 |  |  |  |
| 13  | BARNHIZER, Brooks  | 10-10 | 377:14 | 37.7 | 54-144   | .375  | 8-39     | .205           | 32-45   | .711  | 19  | 66    | 85  | 8.5  | 21   | 0     | 40  | 37  | 11  | 20  | 148  | 14.8 |  |  |  |
| 1   | LEACH, Jalen       | 12-12 | 398:01 | 33.2 | 60-129   | .465  | 21-54    | .389           | 31-37   | .838  | 9   | 21    | 30  | 2.5  | 34   | 0     | 53  | 20  | 1   | 8   | 172  | 14.3 |  |  |  |
| 3   | BERRY, Ty          | 20-15 | 600:28 | 30.0 | 83-195   | .426  | 50-128   | .391           | 24-27   | .889  | 11  | 60    | 71  | 3.6  | 55   | 0     | 29  | 14  | 2   | 24  | 240  | 12.0 |  |  |  |
| 24  | WINDHAM, K.J.      | 17-0  | 285:53 | 16.8 | 36-92    | .391  | 19-52    | .365           | 16-20   | .800  | 3   | 19    | 22  | 1.3  | 27   | 1     | 32  | 17  | 3   | 11  | 107  | 6.3  |  |  |  |
| 34  | NICHOLSON, Matthew | 20-20 | 486:46 | 24.3 | 37-64    | .578  | 0-0      | .000           | 23-39   | .590  | 43  | 74    | 117 | 5.9  | 46   | 1     | 27  | 15  | 26  | 13  | 97   | 4.9  |  |  |  |
| 20  | MULLINS, Justin    | 19-8  | 429:32 | 22.6 | 36-75    | .480  | 13-38    | .342           | 6-13    | .462  | 10  | 41    | 51  | 2.7  | 33   | 0     | 26  | 15  | 3   | 12  | 91   | 4.8  |  |  |  |
| 44  | CIARAVINO, Angelo  | 19-7  | 230:57 | 12.2 | 22-62    | .355  | 8-28     | .286           | 13-18   | .722  | 16  | 21    | 37  | 1.9  | 30   | 0     | 8   | 12  | 7   | 10  | 65   | 3.4  |  |  |  |
| 11  | CLAYTON, Jordan    | 8-8   | 146:13 | 18.3 | 10-35    | .286  | 4-18     | .222           | 2-2     | 1.000 | 0   | 16    | 16  | 2.0  | 16   | 0     | 20  | 8   | 0   | 4   | 26   | 3.3  |  |  |  |
| 33  | HUNGER, Luke       | 12-0  | 129:03 | 10.8 | 14-35    | .400  | 1-7      | .143           | 1-4     | .250  | 12  | 9     | 21  | 1.8  | 18   | 0     | 7   | 4   | 1   | 0   | 30   | 2.5  |  |  |  |
| 5   | FITZMORRIS, Keenan | 18-0  | 179:37 | 10.0 | 17-25    | .680  | 0-0      | .000           | 9-10    | .900  | 12  | 10    | 22  | 1.2  | 28   | 0     | 5   | 4   | 14  | 2   | 43   | 2.4  |  |  |  |
| 4   | BARKLEY, Blake     | 3-0   | 05:45  | 1.9  | 1-1      | 1.000 | 0-0      | .000           | 0-0     | .000  | 0   | 0     | 0   | 0.0  | 3    | 0     | 0   | 0   | 0   | 0   | 2    | 0.7  |  |  |  |
| 43  | SMITH, Blake       | 10-0  | 32:16  | 3.2  | 0-1      | .000  | 0-1      | .000           | 4-6     | .667  | 0   | 3     | 3   | 0.3  | 8    | 0     | 1   | 0   | 0   | 1   | 4    | 0.4  |  |  |  |
| 54  | HURLBURT, Gus      | 1-0   | 00:20  | 0.3  | 0-0      | .000  | 0-0      | .000           | 0-0     | .000  | 0   | 0     | 0   | 0.0  | 0    | 0     | 0   | 0   | 0   | 0   | 0    | 0.0  |  |  |  |
| Tea | im                 |       |        |      |          |       |          |                |         |       | 34  | 24    | 58  |      |      |       |     | 12  |     |     |      |      |  |  |  |
| Tot | al                 | 20    | 4075   |      | 519-1197 | .434  | 144-432  | .333           | 252-337 | .748  | 219 | 441   | 660 | 33.0 | 367  | 2     | 284 | 204 | 75  | 119 | 1434 | 71.7 |  |  |  |
| Op  | ponents            | 20    | 4074   |      | 490-1100 | .445  | 148-428  | .346           | 336-440 | .764  | 206 | 490   | 696 | 34.8 | 319  | 4     | 291 | 250 | 72  | 117 | 1464 | 73.2 |  |  |  |

#### **Team Statistics**

|                        | NU       | OPI      |
|------------------------|----------|----------|
| Scoring                | 1434     | 1464     |
| Points per game        | 71.7     | 73.2     |
| Scoring margin         | -1.5     | -        |
| Field goals-att        | 519-1197 | 490-1100 |
| Field goal pct         | .434     | .445     |
| 3 point fg-att         | 144-432  | 148-428  |
| 3-point FG pct         | .333     | .346     |
| 3-pt FG made per game  | 7.2      | 7.4      |
| Free throws-att        | 252-337  | 336-440  |
| Free throw pct         | .748     | .764     |
| F-Throws made per game | 12.6     | 16.8     |
| Rebounds               | 660      | 696      |
| Rebounds per game      | 33.0     | 34.8     |
| Rebounding margin      | -1.8     | -        |
| Assists                | 284      | 291      |
| Assists per game       | 14.2     | 14.6     |
| Turnovers              | 204      | 250      |
| Turnovers per game     | 10.2     | 12.5     |
| Turnover margin        | +2.3     | -        |
| Assist/turnover ratio  | 1.4      | 1.2      |
| Steals                 | 119      | 117      |
| Steals per game        | 6.0      | 5.9      |
| Blocks                 | 75       | 72       |
| Blocks per game        | 3.8      | 3.6      |
| Winning streak         | 0        |          |
| Home win streak        | 0        |          |
| Attendance             | 64738    | 110031   |
| Home games-Avg/Game    | 10-6474  | 10-11003 |
| Neutral site-Avg/Game  | -        | 0-0      |

#### **Team Results**

| Team Results | la .                |     |       |       |
|--------------|---------------------|-----|-------|-------|
| Date         | Opponent            |     | Score | Att.  |
| 12/03/2024   | at Iowa             | L   | 79-80 | 7698  |
| 12/06/2024   | Illinois            | Wot | 70-66 | 7039  |
| 01/02/2025   | at Penn St.         | L   | 80-84 | 5579  |
| 01/05/2025   | at Purdue           | L   | 61-79 | 14876 |
| 01/12/2025   | Michigan St.        | L   | 68-78 | 7039  |
| 01/16/2025   | Maryland            | Wot | 76-74 | 5871  |
| 01/19/2025   | at Michigan         | Lot | 76-80 | 12707 |
| 01/22/2025   | Indiana             | W   | 79-70 | 7039  |
| 01/26/2025   | at Illinois         | L   | 74-83 | 15544 |
| 01/29/2025   | Rutgers             | L   | 72-79 | 5884  |
| 02/01/2025   | Wisconsin           | L   | 69-75 | 7039  |
| 02/04/2025   | Southern California | W   | 77-75 | 5440  |
| 02/08/2025   | at Washington       | L   | 71-76 | 8064  |
| 02/11/2025   | at Oregon           | L   | 75-81 | 6039  |
| 02/16/2025   | Nebraska            | L   | 64-68 | 7039  |
| 02/20/2025   | at Ohio St.         | W   | 70-49 | 12684 |
| 02/25/2025   | at Minnesota        | W   | 75-63 | 8890  |
| 02/28/2025   | Iowa                | W   | 68-57 | 6249  |
| 03/03/2025   | UCLA                | L   | 69-73 | 6099  |
| 03/08/2025   | at Maryland         | L   | 61-74 | 17950 |

### **GAME 1: 11/4/2024 NORTHWESTERN 90, LEHIGH 46**



Lehigh at Northwestern

| 2024-25 Men's Basketball |                  |            |             |         |        |
|--------------------------|------------------|------------|-------------|---------|--------|
|                          | Officiales D. I. | Corotonoon | Alfred Cods | Vonneth | Maraka |

| Lehig | ıh - 46              |   | Re    | cord: 0- | 1    |       |             |    |     |    |     |     |    |    |    |     |     |     |                 |        |           |            |
|-------|----------------------|---|-------|----------|------|-------|-------------|----|-----|----|-----|-----|----|----|----|-----|-----|-----|-----------------|--------|-----------|------------|
|       |                      |   |       | FG       | 3P   | FT    | FT Rebounds |    |     | Fo | uls | ΤP  | 40 | то | ст | Blo | cks | +/- |                 | Shooti | ng By Pe  | riod       |
| NO.   | Name                 |   | Min   | M-A      | M-A  | M-A   | OR          | DR | TOT | PF | FD  | 115 | AS | 10 | 31 | BS  | BA  | +/- | 1 <sup>st</sup> | FG%    | 5-26      | 19.2%      |
| 35    | Hank Alvey           | F | 19:30 | 3-8      | 0-2  | 0-0   | 0           | 3  | 3   | 0  | 0   | 6   | 0  | 1  | 1  | 0   | 0   | -31 |                 | зрт%   | 0-12      | 0.0%       |
| 0     | Cam Gillus           | G | 25:48 | 1-6      | 1-4  | 1-2   | 0           | 2  | 2   | 2  | 1   | 4   | 1  | 1  | 0  | 0   | 0   | -35 |                 | FT%    | 5-9       | 55.6%      |
| 2     | Ben Knostman         | G | 12:32 | 0-2      | 0-1  | 0-0   | 1           | 1  | 2   | 5  | 0   | 0   | 0  | 0  | 0  | 0   | 1   | -23 | 2 <sup>nd</sup> | FG%    | 12-27     | 44.4%      |
| 13    | Keith Higgins Jr.    | G | 26:30 | 2-7      | 0-2  | 1-2   | 0           | 2  | 2   | 3  | 1   | 5   | 2  | 2  | 1  | 1   | 0   | -37 |                 | 3PT%   | 2-5       | 40.0%      |
| 22    | Tyler Whitney-Sidney | G | 25:17 | 4-8      | 0-1  | 2-4   | 0           | 1  | 1   | 2  | 6   | 10  | 1  | 2  | 0  | 0   | 0   | -39 |                 | FT%    | 5-9       | 55.6%      |
| 1     | Nasir Whitlock       |   | 24:42 | 4-11     | 0-4  | 3-3   | 0           | 3  | 3   | 0  | 4   | 11  | 4  | 4  | 2  | 0   | 1   | -22 | GM              | FG%    | 17-53     | 32.1%      |
| 4     | Joshua Ingram        |   | 23:25 | 0-3      | 0-2  | 1-3   | 1           | 1  | 2   | 2  | 3   | 1   | 0  | 0  | 0  | 0   | 0   | -24 |                 | 3PT%   | 2-17      | 11.8%      |
| 44    | Tommy Conniff        |   | 14:31 | 0-2      | 0-0  | 0-0   | 1           | 0  | 1   | 1  | 0   | 0   | 0  | 2  | 0  | 0   | 0   | -16 |                 | FT%    | 10-18     | 55.6%      |
| 5     | Edouard Benoit       |   | 14:15 | 1-4      | 0-0  | 1-2   | 2           | 6  | 8   | 1  | 2   | 3   | 0  | 0  | 0  | 0   | 1   | -14 |                 | Dead   | Ball Rebo | unds: 6, 0 |
| 15    | Alfredo Addesa       |   | 05:59 | 0-0      | 0-0  | 1-2   | 1           | 1  | 2   | 0  | 1   | 1   | 0  | 0  | 0  | 0   | 0   | 3   |                 |        |           |            |
| 21    | Jake Pike            |   | 02:43 | 1-1      | 0-0  | 0-0   | 0           | 0  | 0   | 0  | 0   | 2   | 0  | 0  | 0  | 0   | 0   | 6   |                 |        |           |            |
| 25    | Peter Kramer         |   | 02:43 | 1-1      | 1-1  | 0-0   | 0           | 0  | 0   | 0  | 0   | 3   | 0  | 0  | 0  | 0   | 0   | 6   |                 |        |           |            |
| 11    | Brendan Reed         |   | 02:05 | 0-0      | 0-0  | 0-0   | 0           | 0  | 0   | 0  | 0   | 0   | 0  | 0  | 0  | 0   | 0   | 6   |                 |        |           |            |
| Tea   | n                    |   |       |          | •    |       | 0           | 0  | 0   |    |     | 0   |    | 0  |    | •   |     |     |                 |        |           |            |
| Tota  | le                   |   |       | 17-53    | 2-17 | 10.18 | 6           | 20 | 26  | 16 | 18  | 46  | Ω  | 12 | 1  | 1   | 3   | -44 |                 |        |           |            |

| 1º1 FG%             | 5-26      | 19.2%      |
|---------------------|-----------|------------|
| 3PT%                | 0-12      | 0.0%       |
| FT%                 | 5-9       | 55.6%      |
| 2 <sup>nd</sup> FG% | 12-27     | 44.4%      |
| 3PT%                | 2-5       | 40.0%      |
| FT%                 | 5-9       | 55.6%      |
| GM FG%              | 17-53     | 32.1%      |
| 3PT%                | 2-17      | 11.8%      |
| FT%                 | 10-18     | 55.6%      |
| Dead                | Ball Rebo | unds: 6, 0 |
|                     |           |            |

| North               | western - 90      |   |       |      |     |     |    |     |     |    |     |     |    |    |    |     |     |     |
|---------------------|-------------------|---|-------|------|-----|-----|----|-----|-----|----|-----|-----|----|----|----|-----|-----|-----|
|                     |                   |   |       | FG   | 3P  | FT  | Re | bou | nds | Fo | uls | ΤP  | AS | то | от | Blo | cks | +/- |
| NO.                 | Name              |   | Min   | M-A  | M-A | M-A | OR | DR  | TOT | PF | FD  | 11- | AS | 10 | 31 | BS  | BA  | +/- |
| 2                   | Nick Martinelli   | Т | 28:12 | 9-12 | 2-2 | 6-9 | 2  | 8   | 10  | 1  | 9   | 26  | 0  | 0  | 2  | 0   | 0   | 43  |
| 34                  | Matthew Nicholson | С | 16:30 | 1-2  | 0-0 | 0-0 | 0  | 1   | 1   | 2  | 1   | 2   | 0  | 0  | 0  | 1   | 0   | 31  |
| 1                   | Jalen Leach       | G | 24:41 | 5-11 | 1-3 | 1-1 | 2  | 3   | 5   | 0  | 3   | 12  | 6  | 1  | 1  | 0   | 0   | 33  |
| 3                   | Ty Berry          | G | 20:53 | 4-7  | 2-4 | 0-0 | 0  | 2   | 2   | 3  | 0   | 10  | 0  | 1  | 2  | 0   | 0   | 19  |
| 24                  | K.J. Windham      | G | 28:13 | 4-9  | 2-6 | 0-0 | 0  | 3   | 3   | 1  | 1   | 10  | 6  | 1  | 2  | 0   | 0   | 36  |
| 20                  | Justin Mullins    |   | 22:36 | 1-2  | 0-0 | 0-0 | 2  | 7   | 9   | 1  | 0   | 2   | 0  | 1  | 2  | 1   | 1   | 30  |
| 33                  | Luke Hunger       |   | 15:02 | 7-10 | 1-3 | 0-0 | 1  | 1   | 2   | 1  | 0   | 15  | 2  | 1  | 0  | 0   | 0   | 16  |
| 43                  | Blake Smith       |   | 09:50 | 0-0  | 0-0 | 2-2 | 0  | 0   | 0   | 3  | 1   | 2   | 2  | 0  | 0  | 0   | 0   | 6   |
| 44                  | Angelo Ciaravino  |   | 17:19 | 3-5  | 1-1 | 0-2 | 1  | 3   | 4   | 3  | 1   | 7   | 5  | 1  | 1  | 0   | 0   | 15  |
| 5                   | Keenan Fitzmorris |   | 08:28 | 1-4  | 0-0 | 0-0 | 1  | 0   | 1   | 3  | 0   | 2   | 1  | 1  | 0  | 1   | 0   | -3  |
| 4                   | Blake Barkley     |   | 07:05 | 1-4  | 0-1 | 0-0 | 1  | 3   | 4   | 0  | 0   | 2   | 0  | 0  | 0  | 0   | 0   | -1  |
| 54                  | Gus Hurlburt      |   | 01:11 | 0-0  | 0-0 | 0-0 | 0  | 0   | 0   | 0  | 0   | 0   | 0  | 0  | 0  | 0   | 0   | -5  |
| Tean                | 1                 |   |       |      |     |     | 3  | 1   | 4   |    |     | 0   |    | 1  |    |     |     |     |
| Totals 36-66 9-20 5 |                   |   |       |      |     |     | 13 | 32  | 45  | 18 | 16  | 90  | 22 | 8  | 10 | 3   | 1   | 44  |

| Shootii             | ng By Pe  | riod   |
|---------------------|---|--|
| 1 <sup>st</sup> FG% | 21-36   | 58.3%  |
| 3PT%                | 7-15  | 46.7%  |
| FT%                 | 2-3   | 66.7%  |
| 2 <sup>nd</sup> FG% | 15-30   | 50.0%  |
| 3PT%                | 2-5   | 40.0%  |
| FT%                 | 7-11  | 63.6%  |
| GM FG%              | 36-66   | 54.5%  |
| 3PT%                | 9-20  | 45.0%  |
| FT%                 | 9-14  | 64.3%  |
| Dead                | Ball Rebo   | unds: 2, 0   |
|                     | 1st FG%<br>3PT%<br>FT%<br>2 <sup>nd</sup> FG%<br>3PT%<br>FT%<br>GM FG%<br>3PT%<br>FT% | 3PT% 7-15<br>FT% 2-3<br>2 <sup>nd</sup> FG% 15-30<br>3PT% 2-5<br>FT% 7-11<br>GM FG% 36-66<br>3PT% 9-20 |

| Technic | cal Fouls | ··NON |
|---------|-----------|-------|
|         |           |       |

| LU                      | NU   | Dointo from  | 111  | MILL  | -  |   | L Di 1 Ci  |  |  |  |  |
|-------------------------|--|--|--|---|--|---|--|--|--|--|--|
| et                      | nd - ·   |  | LU   |   | Perio  | d by F  | eriod S  | Scoring  |  |  |  |
| ,                       | \/   | Turnovers  | 5  | 23  |  | 1st   | 2nd  | TOT  |  |  |  |
| 5(2 <sup>nd</sup> 7:57) | 9(1 <sup>st</sup> 16:04)                             | Paint  | 26   | 36  |  |   | 0.4  |  |  |  |  |
|                         | 0  | Second Chance  | 2  | 18  | LU   | 15  | 31   | 46   |  |  |  |
|                         | 0  | Fast Breaks  | 2  | 13  |  |   | 200  | 90   |  |  |  |
| 00:00                   | 39:20  | Bench  | 21   | 30  | NU   | 51  | 39   | 90   |  |  |  |
|                         | 0 (1 <sup>st</sup> 20:00)<br>5(2 <sup>nd</sup> 7:57) | 0 (1 <sup>st</sup> 20:00) 50 (2 <sup>nd</sup> 9:10)<br>5(2 <sup>nd</sup> 7:57) 9(1 <sup>st</sup> 16:04)<br>0 | 0 (1st 20:00) 50 (2 <sup>nd</sup> 9:10) Turnovers 5(2 <sup>nd</sup> 7:57) 9(1st 16:04) Paint 0 Second Chance Fast Breaks | 0 (1 <sup>st</sup> 20:00) 50 (2 <sup>nd</sup> 9:10)<br>5(2 <sup>nd</sup> 7:57) 9(1 <sup>st</sup> 16:04)<br>Paint 26<br>Second Chance 2<br>Fast Breaks 2 | 0 (1 <sup>st</sup> 20:00) 50 (2 <sup>nd</sup> 9:10) Turnovers 5 2 23<br>5(2 <sup>nd</sup> 7:57) 9(1 <sup>st</sup> 16:04) Paint 26 36<br>0 0 Fast Breaks 2 13 | 0 (1 <sup>st</sup> 20:00) 50 (2 <sup>nd</sup> 9:10) 7 (2 <sup>nd</sup> 9:10) 5 (2 <sup>nd</sup> 7:57) 9 (1 <sup>st</sup> 16:04) Paint 26 36 Second Chance 2 18 0 (19 Fast Breaks 2 13) NIII | O (1 <sup>st</sup> 20.00)   50 (2 <sup>st</sup> 9:10)   Trivovers   5   23   5(2 <sup>st</sup> 7:57)   9(1 <sup>st</sup> 16:04)   Paint   26   36   10   10   10   10   10   10   10   1 | 0 (1 <sup>st</sup> 20:00) 50 (2 <sup>rd</sup> 9:10) Florits from U NU NU Period Dy Period 2 50 (2 <sup>rd</sup> 7:57) 9(1 <sup>st</sup> 16:04) Second Chance 2 18 Second Chance 2 18 Test Breaks 2 13 NU 15 30 |  |  |  |

### **GAME 2: 11/9/2024 DAYTON 71, NORTHWESTERN 66**



Northwestern at Dayton

| -   |                   |   |       |          |      |       |    |          |     |    |       |    |    |    |     |     | Off | nciais: | Brent H         | rampton, i | ике нееа  | , mait Potte |
|-----|-------------------|---|-------|----------|------|-------|----|----------|-----|----|-------|----|----|----|-----|-----|-----|---------|-----------------|------------|-----------|--------------|
| rti | nwestern - 66     |   | Re    | cord: 1- | 1    |       |    |          |     |    |       |    |    |    |     |     |     |         |                 |            |           |              |
|     |                   |   |       | FG       | 3P   | FT    | Re | Rebounds |     |    | Fouls |    | •  | то | ОТ. | Blo | cks | +/-     |                 | Shootir    | ng By Pe  | riod         |
| 0   | . Name            |   | Min   | M-A      | M-A  | M-A   | OR | DR       | TOT | PF | FD    | IP | AS | 10 | 31  | BS  | BA  | +/-     | 1 <sup>st</sup> | FG%        | 14-32     | 43.8%        |
| 2   | Nick Martinelli   | F | 39:08 | 12-16    | 3-3  | 5-6   | 4  | 10       | 14  | 4  | 6     | 32 | 0  | 6  | 1   | 0   | 1   | -8      |                 | 3PT%       | 3-10      | 30.0%        |
| 34  | Matthew Nicholson | С | 19:43 | 1-2      | 0-0  | 0-0   | 3  | 0        | 3   | 2  | 0     | 2  | 0  | 2  | 0   | 0   | 1   | -3      |                 | FT%        | 1-1       | 100%         |
| 1   | Jalen Leach       | G | 23:06 | 1-5      | 1-4  | 4-4   | 0  | 0        | 0   | 2  | 2     | 7  | 2  | 1  | 0   | 0   | 0   | -14     | 2 <sup>nd</sup> | FG%        | 11-24     | 45.8%        |
| 3   | Ty Berry          | G | 20:43 | 0-5      | 0-3  | 0-0   | 0  | 2        | 2   | 0  | 1     | 0  | 0  | 2  | 1   | 0   | 0   | -12     |                 | 3PT%       | 2-10      | 20.0%        |
| 24  | K.J. Windham      | G | 28:26 | 4-11     | 0-5  | 1-2   | 0  | 3        | 3   | 3  | 1     | 9  | 3  | 2  | 0   | 1   | 1   | 4       |                 | FT%        | 10-12     | 83.3%        |
| 20  | Justin Mullins    |   | 23:16 | 0-3      | 0-2  | 0-0   | 0  | 5        | 5   | 2  | 0     | 0  | 3  | 0  | 2   | 0   | 0   | 10      | GM              | FG%        | 25-56     | 44.6%        |
| 33  | Luke Hunger       |   | 19:08 | 2-7      | 0-1  | 0-0   | 1  | 1        | 2   | 2  | 1     | 4  | 2  | 1  | 0   | 0   | 1   | -6      |                 | 3PT%       | 5-20      | 25.0%        |
| 13  | Blake Smith       |   | 05:50 | 0-0      | 0-0  | 0-0   | 0  | 0        | 0   | 2  | 0     | 0  | 0  | 0  | 0   | 0   | 0   | -1      |                 | FT%        | 11-13     | 84.6%        |
| 14  | Angelo Ciaravino  |   | 20:41 | 5-7      | 1-2  | 1-1   | 1  | 1        | 2   | 4  | 4     | 12 | 1  | 1  | 2   | 0   | 0   | 5       |                 | Dead B     | Sall Rebo | unds: 1, 1   |
| ea  | m                 |   |       |          |      |       | 1  | 2        | 3   |    |       | 0  |    | 1  |     |     |     |         |                 |            |           |              |
| ota | als               |   |       | 25-56    | 5-20 | 11-13 | 10 | 24       | 34  | 21 | 15    | 66 | 11 | 16 | 6   | 1   | 4   | -5      |                 |            |           |              |
|     |                   |   |       |          |      |       |    |          |     |    |       |    |    |    |     |     |     |         |                 |            |           |              |

| Dayto | n - 71          | Re    | cord: 2- | 0    |       |    |     |     |    |     |     |    |    |    |     |     |     |   |
|-------|-----------------|-------|----------|------|-------|----|-----|-----|----|-----|-----|----|----|----|-----|-----|-----|---|
|       |                 |       | FG       | 3P   | FT    | Re | bou | nds | Fo | uls | TP  | AS | то | ст | Blo | cks | +/- | ı |
| NO.   | Name            | Min   | M-A      | M-A  | M-A   | OR | DR  | TOT | PF | FD  | 11- | АЗ | 10 | 31 | BS  | BA  | +/- | ı |
| 2     | Nate Santos     | 25:46 | 6-9      | 3-4  | 1-2   | 0  | 6   | 6   | 4  | 1   | 16  | 1  | 1  | 0  | 0   | 0   | 13  | П |
| 23    | Zed Key         | 29:58 | 2-4      | 0-0  | 7-7   | 0  | 3   | 3   | 3  | 6   | 11  | 3  | 1  | 0  | 1   | 0   | 15  | Н |
| 0     | Javon Bennett C | 27:05 | 3-7      | 2-5  | 0-0   | 0  | 2   | 2   | 2  | 2   | 8   | 1  | 1  | 2  | 0   | 0   | 9   | П |
| 6     | Enoch Cheeks C  | 33:54 | 7-10     | 2-5  | 0-1   | 1  | 3   | 4   | 3  | 2   | 16  | 2  | 3  | 6  | 1   | 0   | 8   | Н |
| 11    | Malachi Smith 0 | 30:48 | 4-6      | 1-2  | 5-10  | 0  | 4   | 4   | 3  | 6   | 14  | 6  | 4  | 1  | 0   | 0   | 9   | П |
| 5     | Posh Alexander  | 20:22 | 0-2      | 0-1  | 0-0   | 0  | 1   | 1   | 0  | 0   | 0   | 1  | 1  | 0  | 1   | 1   | -18 | ı |
| 29    | Amael L'Etang   | 10:02 | 1-4      | 0-1  | 1-2   | 1  | 3   | 4   | 0  | 2   | 3   | 2  | 1  | 0  | 0   | 0   | -10 |   |
| 24    | Jacob Conner    | 18:48 | 1-3      | 0-2  | 1-3   | 1  | 0   | 1   | 0  | 2   | 3   | 0  | 1  | 1  | 1   | 0   | 4   | ı |
| 10    | Hamad Mousa     | 03:18 | 0-1      | 0-1  | 0-0   | 0  | 0   | 0   | 0  | 0   | 0   | 0  | 1  | 0  | 0   | 0   | -5  | ľ |
| Tear  | n               | *     |          |      |       | 0  | 0   | 0   |    |     | 0   |    | 0  |    |     |     |     | ı |
| Tota  | ils             |       | 24-46    | 8-21 | 15-25 | 3  | 22  | 25  | 15 | 21  | 71  | 16 | 14 | 10 | 4   | 1   | 5   |   |
|       |                 |       |          |      |       |    |     |     |    |     |     |    |    |    | _   |     |     | • |

| Shooti              | ng By Pe  | eriod |
|---------------------|-----------|-------|
| 1 <sup>st</sup> FG% | 8-23      | 34.8% |
| 3PT%                | 4-12      | 33.3% |
| FT%                 | 4-7       | 57.1% |
| 2 <sup>nd</sup> FG% | 16-23     | 69.6% |
| 3PT%                | 4-9       | 44.4% |
| FT%                 | 11-18     | 61.1% |
| GM FG%              | 24-46     | 52.2% |
| 3PT%                | 8-21      | 38.1% |
| FT%                 | 15-25     | 60.0% |
|                     | Ball Rebo |       |

|                | NWU           | DAY                       | Points from   | NIVA/I I | DAY |        |       |        |        |
|----------------|---------------|---------------------------|---------------|----------|-----|--------|-------|--------|--------|
| ggest lead     | 40 (4St 4-00) | 10 (2 <sup>nd</sup> 1:07) |               | _        |     | Period | by Pe | riod S | coring |
| ggest lead     | 13 (1 4.23)   | 10 (2 1:07)               | Turnovers     | 16       | 20  |        | 1st   | 2nd    | TOT    |
| st Scoring Run | 12(1st 4:23)  | 9(2 <sup>nd</sup> 8:13)   | Paint         | 32       | 32  |        |       |        |        |
| ad Changes     |               | 1                         | Second Chance | 11       | 3   | NWU    | 32    | 34     | 66     |
| nes Tied       |               | 1                         | Fast Breaks   | 9        | 10  | DAY    | 24    | 47     | 71     |
| ne with Lead   | 31:46         | 07:22                     | Bench         | 16       | 6   | DAT    | 24    | Ŧ      | /1     |

### **GAME 3: 11/12/2024 NORTHWESTERN 83, UIC 74**



Official Basketball Box Score - Final UIC at Northwestern 11/12/24 Welsh-Ryan Arena, Evanston 2024-25 Men's Basketball

Officials: Andy O'Brien, Verne Harris, Mike Littlewoo

Shooting By Peri 1st FG% 11:30 3PT% 2-8 FT% 7-11 2nd FG% 16:24 3PT% 5-7 FT% 15:22 GM FG% 27:54 3PT% 7-15 FT% 22:33 Dead Ball Reboul

25.0% 63.6% 66.7% 71.4% 68.2% 50.0% 46.7% 66.7%

| UIC - | /4                 |   | ne    | coru: 2 | -1    |       |    |     |      |    |     |     |    |      |      |     |       |     |                     |             |             |
|-------|--------------------|---|-------|---------|-------|-------|----|-----|------|----|-----|-----|----|------|------|-----|-------|-----|---------------------|-------------|-------------|
|       |                    |   |       | FG      | 3P    | FT    | Re | bou | ınds | Fo | uls | TD  | AS | то   | ст   | Blo | cks   | +/- | Shoo                | ting By Pe  | eriod       |
| NO.   | Name               |   | Min   | M-A     | M-A   | M-A   | OR | DR  | TOT  | PF | FD  | ir. | AS | 10   | 31   | BS  | BA    | +/- | 1st FG%             | 11-25       | 44.0%       |
| 21    | Sasa Ciani         | П | 23:19 | 6-11    | 0-1   | 3-6   | 3  | 5   | 8    | 2  | 5   | 15  | 3  | 3    | 0    | 0   | 1     | -9  | 3PT%                | 4-11        | 36.4%       |
| 50    | Filip Skobalj      | F | 30:40 | 5-6     | 3-4   | 0-0   | 1  | 2   | 3    | 3  | 0   | 13  | 2  | 1    | 0    | 0   | 0     | 0   | FT%                 | 3-6         | 50%         |
| 0     | Ahmad Henderson II | G | 26:50 | 3-9     | 0-2   | 6-7   | 0  | 3   | 3    | 4  | 4   | 12  | 4  | 3    | 3    | 0   | 1     | -5  | 2 <sup>nd</sup> FG% | 14-29       | 48.3%       |
| 4     | Ethan Pickett      | G | 13:46 | 0-1     | 0-0   | 0-0   | 1  | 1   | 2    | 1  | 1   | 0   | 0  | 1    | 0    | 0   | 0     | -7  | 3PT%                | 6-12        | 50.0%       |
| 22    | Javon Jackson      | G | 31:07 | 6-11    | 3-6   | 2-2   | 0  | 3   | 3    | 1  | 4   | 17  | 4  | 4    | 1    | 0   | 1     | -4  | FT%                 | 11-16       | 68.8%       |
| 2     | Jordan Mason       |   | 24:22 | 1-3     | 0-0   | 1-2   | 1  | 3   | 4    | 5  | 3   | 3   | 2  | 2    | 0    | 0   | 0     | 2   | GM FG%              | 25-54       | 46.3%       |
| 5     | Modestas Kancleris |   | 13:11 | 0-1     | 0-0   | 2-5   | 4  | 4   | 8    | 2  | 3   | 2   | 0  | 2    | 0    | 2   | 0     | -5  | 3PT%                | 10-23       | 43.5%       |
| 8     | Tyem Freeman       |   | 19:35 | 2-6     | 2-5   | 0-0   | 0  | 2   | 2    | 3  | 1   | 6   | 2  | 1    | 0    | 0   | 0     | -2  | FT%                 | 14-22       | 63.6%       |
| 23    | Joshua Reaves      |   | 08:42 | 2-5     | 2-5   | 0-0   | 0  | 1   | 1    | 3  | 0   | 6   | 0  | 2    | 0    | 0   | 0     | -5  | Dea                 | d Ball Rebo | ounds: 3, 1 |
| 9     | Koby Jeffries      |   | 08:27 | 0-1     | 0-0   | 0-0   | 0  | 0   | 0    | 1  | 0   | 0   | 1  | 0    | 0    | 0   | 0     | -10 |                     |             |             |
| Tea   | n                  |   |       |         |       |       | 1  | 1   | 2    |    |     | 0   |    | 1    |      | •   |       |     |                     |             |             |
| Tota  | ils                |   |       | 25-54   | 10-23 | 14-22 | 11 | 25  | 36   | 25 | 21  | 74  | 18 | 20   | 4    | 2   | 3     | -9  |                     |             |             |
|       |                    |   |       |         |       |       |    |     |      |    |     |     | Te | echn | ical | Fou | ls::N | ONE |                     |             |             |
|       |                    |   |       |         |       |       |    |     |      |    |     |     |    |      |      |     |       |     |                     |             |             |

| North | western - 83        | Re    | cord: 2- | 1    |       |    |     |      |    |     |    |    |    |     |     |     |     |
|-------|---------------------|-------|----------|------|-------|----|-----|------|----|-----|----|----|----|-----|-----|-----|-----|
|       |                     |       | FG       | 3P   | FT    | Re | bou | ınds | Fo | uls | TP | •  | то | ОТ. | Blo | cks |     |
| NO.   | Name                | Min   | M-A      | M-A  | M-A   | OR | DR  | TOT  | PF | FD  | IP | AS | 10 | 51  | BS  | BA  | +/- |
| 2     | Nick Martinelli F   | 34:00 | 10-14    | 2-2  | 5-10  | 0  | 3   | 3    | 2  | 8   | 27 | 3  | 1  | 0   | 0   | 0   | 4   |
| 34    | Matthew Nicholson C | 19:18 | 3-4      | 0-0  | 0-0   | 0  | 3   | 3    | 4  | 1   | 6  | 1  | 0  | 1   | 3   | 0   | 16  |
| 1     | Jalen Leach G       | 26:33 | 5-8      | 2-4  | 4-7   | 0  | 1   | 1    | 4  | 6   | 16 | 3  | 2  | 2   | 0   | 0   | 6   |
| 3     | Ty Berry G          | 28:26 | 3-9      | 3-5  | 4-6   | 1  | 5   | 6    | 1  | 3   | 13 | 0  | 2  | 3   | 0   | 0   | 15  |
| 24    | K.J. Windham G      | 28:02 | 0-6      | 0-3  | 2-2   | 0  | 0   | 0    | 2  | 1   | 2  | 5  | 1  | 2   | 0   | 0   | 7   |
| 20    | Justin Mullins      | 27:23 | 1-2      | 0-0  | 3-4   | 1  | 6   | 7    | 3  | 3   | 5  | 3  | 1  | 2   | 0   | 0   | 3   |
| 33    | Luke Hunger         | 19:44 | 4-8      | 0-1  | 2-2   | 3  | 0   | 3    | 3  | 2   | 10 | 1  | 2  | 0   | 0   | 2   | -8  |
| 44    | Angelo Ciaravino    | 13:49 | 1-2      | 0-0  | 2-2   | 1  | 3   | 4    | 2  | 1   | 4  | 2  | 0  | 0   | 0   | 0   | 3   |
| 43    | Blake Smith         | 02:45 | 0-1      | 0-0  | 0-0   | 0  | 0   | 0    | 0  | 0   | 0  | 0  | 0  | 0   | 0   | 0   | -1  |
| Tear  | n                   |       |          |      |       | 2  | 2   | 4    |    |     | 0  |    | 0  |     |     |     |     |
| Tota  | ils                 |       | 27-54    | 7-15 | 22-33 | 8  | 23  | 31   | 21 | 25  | 83 | 18 | 9  | 10  | 3   | 2   | 9   |

|                  |              |                           |               |     |    |        |      | Cillino | ii i ouis. |  |
|------------------|--------------|---------------------------|---------------|-----|----|--------|------|---------|------------|--|
|                  | UIC          | NU                        |               |     |    |        |      |         |            |  |
| Biggest lead     | 0 (48) 40 40 | 4.4 (end e.45)            | Points from   | UIC | NU | Period | by P | eriod S | Scoring    |  |
|                  |              | 14 (2 <sup>nd</sup> 8:45) | Turnovers     | 15  | 8  |        | 1st  | 2nd     | TOT        |  |
| Best Scoring Run | 7(1st 12:46) | 7(2 <sup>nd</sup> 10:29)  | Paint         | 26  | 32 |        |      |         | -i.        |  |
| Lead Changes     | 1            | 12                        | Second Chance | 8   | 6  | UIC    | 29   | 45      | 74         |  |
| Times Tied       |              | 6                         | Fast Breaks   | 3   | 3  | NU     | 31   | 52      | 83         |  |
| Time with Lead   | 06:59        | 25:37                     | Bench         | 17  | 19 | NU     | 31   | 52      | 83         |  |

### **GAME 4: 11/15/2024 NORTHWESTERN 67, EASTERN ILLINOIS 58**



Official Basketball Box Score - Final Eastern Illinois at Northwestern

|       |                      |   |       |          |      |     |    |     |     |    |     |    |    |      |       |     |       | micial | C Kelly Pletter, M  | iichaei irvii |
|-------|----------------------|---|-------|----------|------|-----|----|-----|-----|----|-----|----|----|------|-------|-----|-------|--------|---------------------|---------------|
| Easte | rn Illinois - 58     |   | Rec   | ord: 1-3 | 3    |     |    |     |     |    |     |    |    |      |       |     |       |        |                     |               |
|       |                      |   |       | FG       | 3P   | FT  | Re | bou | nds | Fo | uls | į  |    | то   | ~=    | Blo | cks   |        | Shootii             | ng By Pe      |
| NO.   | Name                 |   | Min   | M-A      | M-A  | M-A | OR | DR  | TOT | PF | FD  | TP | AS | 10   | 51    | BS  | BA    | +/-    | 1st FG%             | 11-26         |
| 23    | Rodolfo Rufino Bolis | F | 29:56 | 4-8      | 0-0  | 0-1 | 2  | 2   | 4   | 4  | 1   | 8  | 3  | 2    | 1     | 0   | 1     | -8     | 3PT%                | 2-9           |
| 40    | Kooper Jacobi        | F | 41:29 | 6-12     | 0-1  | 2-2 | 5  | 4   | 9   | 2  | 2   | 14 | 6  | 0    | 1     | 1   | 0     | -2     | FT%                 | 3-4           |
| 3     | Nakyel Shelton       | G | 37:20 | 8-20     | 1-9  | 2-2 | 0  | 4   | 4   | 3  | 5   | 19 | 2  | 4    | 3     | 2   | 1     | 0      | 2 <sup>nd</sup> FG% | 14-31         |
| 4     | Isaiah Griffin       | G | 08:03 | 1-2      | 1-2  | 0-0 | 0  | 0   | 0   | 1  | 0   | 3  | 0  | 1    | 0     | 0   | 0     | -9     | 3PT%                | 1-8           |
| 11    | Malik Olafioye       | G | 32:42 | 2-4      | 0-2  | 0-0 | 0  | 1   | 1   | 2  | 0   | 4  | 5  | 1    | 0     | 0   | 0     | 4      | FT%                 | 2-3           |
| 5     | Zion Fruster         |   | 39:42 | 1-8      | 1-4  | 0-1 | 2  | 2   | 4   | 0  | 2   | 3  | 2  | 1    | 1     | 1   | 1     | -13    | :OTFG%              | 0-4           |
| 22    | Sekou Kalle          |   | 07:09 | 1-2      | 0-0  | 0-0 | 1  | 1   | 2   | 1  | 0   | 2  | 0  | 1    | 1     | 0   | 0     | -4     | 3PT%                | 0-2           |
| 2     | Artese Stapleton     |   | 15:49 | 0-3      | 0-1  | 1-2 | 0  | 0   | 0   | 2  | 2   | 1  | 2  | 3    | 0     | 0   | 1     | -13    | FT%                 | 0-1           |
| 9     | Obadiah Curtis       |   | 04:55 | 0-0      | 0-0  | 0-0 | 0  | 3   | 3   | 3  | 0   | 0  | 0  | 1    | 0     | 0   | 0     | -3     | GM FG%              | 25-61         |
| 17    | Lazar Grbovic        |   | 07:55 | 2-2      | 0-0  | 0-0 | 0  | 0   | 0   | 2  | 0   | 4  | 0  | 0    | 2     | 0   | 0     | 3      | 3PT%                | 3-19          |
| Tean  | n                    |   |       |          |      | •   | 4  | 2   | 6   |    |     | 0  |    | 1    |       |     |       |        | FT%                 | 5-8           |
| Tota  | ls                   |   |       | 25-61    | 3-19 | 5-8 | 14 | 19  | 33  | 20 | 12  | 58 | 20 | 15   | 9     | 4   | 4     | -9     | Dead                | Ball Rebo     |
|       |                      |   |       |          |      |     |    |     |     |    |     |    | Т  | echr | nical | Fou | ls::N | ONE    |                     |               |

|      |                     |     |       |          |     |       |    |     |     |    |     |    | 16                                      | cnn  | icai | Foul | S::N | ONE  |                 |         |          |        |
|------|---------------------|-----|-------|----------|-----|-------|----|-----|-----|----|-----|----|---|------|------|------|------|------|-----------------|---------|----------|--------|
| orth | western - 67        |     | Red   | cord: 3- | 1   |       |    |     |     |    |     |    |   |      |      |      |      |      |                 |         |          |        |
|      |                     | Т   |       | FG       | 3P  | FT    | Re | bou | nds | Fo | uls | TP | •                                       | то   | ОТ.  | Blo  | cks  |      |                 | Shootir | ng By Pe | eriod  |
| 10.  | . Name              | 1   | Min   | M-A      | M-A | M-A   | OR | DR  | TOT | PF | FD  | IP | AS                                      | 10   | 51   | BS   | ВА   | +/-  | 1st             | FG%     | 13-26    | 50.0%  |
| 2    | Nick Martinelli I   | - 3 | 39:17 | 6-12     | 0-1 | 4-5   | 1  | 3   | 4   | 1  | 4   | 16 | 2                                       | 2    | 2    | 0    | 1    | 12   |                 | 3PT%    | 2-10     | 20.0%  |
| 34   | Matthew Nicholson ( | 2   | 28:22 | 0-3      | 0-0 | 0-2   | 4  | 8   | 12  | 0  | 1   | 0  | 4                                       | 2    | 0    | 2    | 1    | 15   | - 1             | FT%     | 9-10     | 90%    |
| 1    | Jalen Leach C       | à 4 | 11:41 | 5-12     | 2-7 | 15-16 | 1  | 0   | 1   | 4  | 9   | 27 | 1                                       | 1    | 1    | 0    | 1    | 7    | 2 <sup>nd</sup> | FG%     | 7-23     | 30.4%  |
| 3    | Ty Berry C          | 3   | 32:57 | 3-11     | 3-8 | 1-3   | 1  | 2   | 3   | 1  | 2   | 10 | 1                                       | 2    | 0    | 1    | 0    | -3   |                 | 3PT%    | 2-8      | 25.0%  |
| 24   | K.J. Windham        | G 0 | 9:18  | 1-3      | 0-2 | 0-0   | 0  | 0   | 0   | 4  | 0   | 2  | 1                                       | 0    | 0    | 0    | 0    | -1   | - 1             | FT%     | 5-11     | 45.5%  |
| 20   | Justin Mullins      | 3   | 34:11 | 3-5      | 0-1 | 0-0   | 1  | 4   | 5   | 1  | 0   | 6  | 2                                       | 1    | 5    | 1    | 1    | 11   | :OT             | FG%     | 1-3      | 33.3%  |
| 33   | Luke Hunger         | 1   | 16:38 | 1-3      | 0-0 | 0-0   | 1  | 3   | 4   | 0  | 2   | 2  | 3                                       | 2    | 0    | 0    | 0    | -6   |                 | 3PT%    | 1-1      | 100.0% |
| 44   | Angelo Ciaravino    | 2   | 22:36 | 2-3      | 0-0 | 0-1   | 4  | 1   | 5   | 1  | 2   | 4  | 0                                       | 3    | 1    | 0    | 0    | 10   | - 1             | FT%     | 6-6      | 100%   |
| ear  | m                   |     |       |          |     |       | 3  | 0   | 3   |    |     | 0  |   | 2    |      |      |      |      | GM              | FG%     | 21-52    | 40.4%  |
| ota  | als                 |     | 20-27 | 16       | 21  | 37    | 12 | 20  | 67  | 14 | 15  | 9  | 4                                       | 4    | 9    | :    | 3PT% | 5-19 | 26.3%           |         |          |        |
|      |                     |     |       |          |     |       |    |     |     | _  |     |    | Te                                      | chni | ical | Foul | s::N | ONE  | - 1             | FT%     | 20-27    | 74.1%  |
|      |                     |     |       |          |     |       |    |     |     |    |     |    | • |      |      |      |      |      |                 |         |          |        |

|                  | EIU                      | NU                        | ١. |               |     |    |    |      |      |        |       |        |
|------------------|--------------------------|---------------------------|----|---------------|-----|----|----|------|------|--------|-------|--------|
|                  |                          |                           | H  | Points from   | EIU | NU | l  | Peri | nd h | v Peri | nd Sc | coring |
| Biggest lead     | 3 (2 <sup>nd</sup> 6:35) | 11 (1 <sup>st</sup> 7:41) | Ш  | Turnovers     | 12  | 18 | lŧ |      |      |        | OT1   |        |
| Best Scoring Run | 9(1st 3:22)              | 10(1st 10:16)             | П  | Paint         | 20  | 28 | lt |      |      |        |       |        |
| Lead Changes     |                          | 4                         | 11 | Second Chance | 12  | 12 |    | EIU  | 2/   | 31     | 0     | 58     |
| Times Tied       |                          | 5                         | 11 | Fast Breaks   | 0   | 4  | li | NU   | 37   | 21     | 0     | 67     |
| Time with Lead   | 06:38                    | 32:36                     | 11 | Bench         | 10  | 12 |    | NU   | 3/   | -1     | 9     | 6/     |

### **GAME 5: 11/19/2024 NORTHWESTERN 72, MONTANA STATE 69**



Montana State at Northwestern

| Officials: | Edwin | Young, | Kevin | Brill, | Chad | Barlow |
|------------|-------|--------|-------|--------|------|--------|

| # FG% 14-35 40.0% | 3PT% 2-11 18.2% | FT% 4-4 100% | 3PT% 2-5 40.0% | FT% 6-12 50% | GM FG% 2-6-64 45.3% | 3PT% 4-16 25.0% | FT% 10-16 62.5% | CS-5% 10-16 82.5% | C

| Mont | ana State - 69  |   | Re    | cord: 1- | 4    |       |    |     |     |    |     |    |    |     |      |      |      |     |                     |           |             |
|------|-----------------|---|-------|----------|------|-------|----|-----|-----|----|-----|----|----|-----|------|------|------|-----|---------------------|-----------|-------------|
|      |                 |   |       | FG       | 3P   | FT    | Re | bou | nds | Fo | uls | TD | •  | то  | ОТ   | Blo  | cks  |     | Shoot               | ing By Pe | eriod       |
| NO.  | Name            |   | Min   | M-A      | M-A  | M-A   | OR | DR  | TOT | PF | FD  | IP | AS | 10  | 51   | BS   | BA   | +/- | 1st FG%             | 15-29     | 51.7%       |
| 2    | Brandon Walker  | F | 19:04 | 5-11     | 1-3  | 3-4   | 0  | 3   | 3   | 3  | 3   | 14 | 1  | 4   | 0    | 0    | 3    | -8  | 3PT%                | 4-10      | 40.0%       |
| 7    | Max Agbonkpolo  | F | 32:36 | 6-12     | 0-1  | 1-2   | 2  | 8   | 10  | 1  | 4   | 13 | 0  | 2   | 2    | 1    | 1    | -7  | FT%                 | 5-7       | 71.4%       |
| 1    | Patrick McMahon | G | 18:19 | 0-1      | 0-0  | 0-0   | 0  | 2   | 2   | 2  | 1   | 0  | 2  | 1   | 0    | 0    | 0    | -5  | 2 <sup>nd</sup> FG% | 10-27     | 37.0%       |
| 3    | Jabe Mullins    | G | 27:47 | 4-9      | 3-6  | 6-6   | 0  | 1   | 1   | 1  | 4   | 17 | 6  | 1   | 1    | 0    | 0    | 2   | 3PT%                | 5-12      | 41.7%       |
| 11   | Tyler Patterson | G | 23:13 | 2-6      | 2-6  | 0-0   | 0  | 1   | 1   | 0  | 0   | 6  | 0  | 0   | 0    | 1    | 0    | -9  | FT%                 | 5-5       | 100%        |
| 5    | Bryce Zephir    |   | 03:55 | 0-0      | 0-0  | 0-0   | 0  | 1   | 1   | 0  | 0   | 0  | 0  | 2   | 0    | 0    | 0    | 1   | GM FG%              | 25-56     | 44.6%       |
| 8    | BJ Kolly        |   | 20:56 | 4-7      | 0-0  | 0-0   | 1  | 3   | 4   | 4  | 0   | 8  | 1  | 0   | 1    | 1    | 1    | 5   | 3PT%                | 9-22      | 40.9%       |
| 21   | Brian Goracke   |   | 21:14 | 1-3      | 1-3  | 0-0   | 2  | 1   | 3   | 2  | 1   | 3  | 3  | 0   | 0    | 0    | 0    | 6   | FT%                 | 10-12     | 83.3%       |
| 25   | Sam Lecholat    |   | 16:54 | 2-5      | 2-2  | 0-0   | 4  | 1   | 5   | 2  | 2   | 6  | 1  | 0   | 1    | 0    | 2    | 5   | Dead                | Ball Rebo | ounds: 0, 2 |
| 24   | Jed Miller      |   | 16:02 | 1-2      | 0-1  | 0-0   | 0  | 2   | 2   | 0  | 1   | 2  | 5  | 0   | 1    | 0    | 0    | -5  |                     |           |             |
| Tear | n               |   |       |          |      |       | 0  | 0   | 0   |    |     | 0  |    | 0   |      | •    |      |     |                     |           |             |
| Tota | ls              |   |       | 25-56    | 9-22 | 10-12 | 9  | 23  | 32  | 15 | 16  | 69 | 19 | 10  | 6    | 3    | 7    | -3  |                     |           |             |
|      |                 |   |       | •        |      | •     | •  |     |     | •  |     |    | Te | chn | ical | Foul | s::N | ONE |                     |           |             |

| North | western - 72      |   | Re    | cord: 4- | 1    |       |    |     |     |    |     |     |    |     |      |      |      |     |
|-------|-------------------|---|-------|----------|------|-------|----|-----|-----|----|-----|-----|----|-----|------|------|------|-----|
|       |                   |   |       | FG       | 3P   | FT    | Re | bou | nds | Fo | uls | тп  | AS | то  | от   | Blo  | cks  | +/- |
| NO.   | Name              |   | Min   | M-A      | M-A  | M-A   | OR | DR  | TOT | PF | FD  | 11- | AS | 10  | 31   | BS   | BA   | +/- |
| 2     | Nick Martinelli   | F | 35:23 | 10-22    | 0-2  | 2-3   | 4  | 3   | 7   | 3  | 5   | 22  | 0  | 0   | 3    | 0    | 1    | 7   |
| 34    | Matthew Nicholson | С | 25:43 | 2-2      | 0-0  | 0-3   | 1  | 2   | 3   | 2  | 2   | 4   | 2  | 1   | 0    | 4    | 0    | 5   |
| 1     | Jalen Leach       | G | 31:37 | 3-10     | 1-3  | 5-6   | 0  | 2   | 2   | 2  | 4   | 12  | 2  | 3   | 1    | 0    | 0    | 7   |
| 3     | Ty Berry          | G | 32:44 | 3-7      | 2-5  | 0-0   | 1  | 4   | 5   | 1  | 0   | 8   | 1  | 1   | 0    | 1    | 0    | 7   |
| 13    | Brooks Barnhizer  | G | 28:00 | 9-15     | 1-2  | 1-1   | 3  | 7   | 10  | 4  | 2   | 20  | 4  | 3   | 3    | 1    | 2    | 5   |
| 20    | Justin Mullins    |   | 16:31 | 1-1      | 0-0  | 1-2   | 1  | 2   | 3   | 1  | 1   | 3   | 1  | 0   | 0    | 0    | 0    | -5  |
| 33    | Luke Hunger       |   | 13:40 | 0-2      | 0-2  | 0-0   | 2  | 3   | 5   | 2  | 0   | 0   | 1  | 0   | 0    | 1    | 0    | -3  |
| 44    | Angelo Ciaravino  |   | 07:59 | 1-3      | 0-1  | 1-1   | 2  | 0   | 2   | 1  | 1   | 3   | 1  | 0   | 0    | 0    | 0    | -4  |
| 24    | K.J. Windham      |   | 08:23 | 0-2      | 0-1  | 0-0   | 0  | 0   | 0   | 0  | 0   | 0   | 1  | 0   | 0    | 0    | 0    | -4  |
| Tear  | Team 1 1 2 0 1    |   |       |          |      |       |    |     |     |    |     |     |    |     |      |      |      |     |
| Tota  | ls                |   |       | 29-64    | 4-16 | 10-16 | 15 | 24  | 39  | 16 | 15  | 72  | 13 | 9   | 7    | 7    | 3    | 3   |
|       |                   |   |       |          |      |       |    |     |     |    |     |     | Τe | chn | ical | Foul | s::N | ONE |

|                  | MSU                      | NU                        | Б |
|------------------|--------------------------|---------------------------|---|
| Biggest lead     | 5 (1 <sup>st</sup> 1:41) | 6 (2 <sup>nd</sup> 12:34) | 1 |
| Best Scoring Run | 8(2 <sup>nd</sup> 9:41)  | 8(2 <sup>nd</sup> 16:23)  | ħ |
| Lead Changes     |                          | 13                        | 1 |
| Times Tied       |                          | 15                        | Ī |
| Time with Lead   | 15:29                    | 14:39                     | Ī |

| oints from  | MSU | NU | Period | by Pe | riod S | coring |
|-------------|-----|----|--------|-------|--------|--------|
| irnovers    | 10  | 5  |        | 1st   | 2nd    | TOT    |
| int         | 30  | 40 | MSU    | 39    |        | 69     |
| cond Chance | 10  | 20 | MSU    | 39    | 30     | 69     |
| st Breaks   | 2   | 2  | NU     | 34    | 38     | 72     |
| ench        | 19  | 6  | NU     | 34    | 38     | 12     |

### **GAME 6: 11/26/2024 NORTHWESTERN 68, PEPPERDINE 50**



Pepperdine at Northwestern 11/22/24 Welsh-Ryan Arena, Evanston 2024-25 Men's Basketball

als: John Floyd, Steve Honacki, Bill Jacobsor

| Pepp                  | erdine - 50        |   | Re    | cord: 1- | 4    |       |    |     |      |    |     |     |    |    |    |     |     |     |
|-----------------------|--------------------|---|-------|----------|------|-------|----|-----|------|----|-----|-----|----|----|----|-----|-----|-----|
|                       |                    |   |       | FG       | 3P   | FT    | Re | bou | ınds | Fo | uls | TP  | 40 | то | от | Blo | cks | +/- |
| NO.                   | Name               |   | Min   | M-A      | M-A  | M-A   | OR | DR  | TOT  | PF | FD  | 11- | АЗ | 10 | 31 | BS  | BA  | +/- |
| 12                    | Boubacar Coulibaly | F | 20:27 | 4-9      | 0-0  | 0-1   | 3  | 4   | 7    | 3  | 2   | 8   | 0  | 2  | 0  | 1   | 1   | -11 |
| 13                    | Dovydas Butka      | F | 24:00 | 0-5      | 0-1  | 0-0   | 0  | 7   | 7    | 2  | 2   | 0   | 3  | 4  | 0  | 0   | 1   | -16 |
| 5                     | Moe Odum           | G | 31:20 | 2-4      | 0-2  | 5-5   | 0  | 2   | 2    | 3  | 4   | 9   | 5  | 1  | 2  | 1   | 0   | -1  |
| 7                     | Stefan Todorovic   | G | 36:39 | 2-10     | 0-4  | 2-2   | 2  | 5   | 7    | 2  | 2   | 6   | 1  | 2  | 0  | 0   | 0   | -24 |
| 8                     | Zion Bethea        | G | 13:24 | 0-4      | 0-1  | 0-0   | 0  | 1   | 1    | 0  | 0   | 0   | 0  | 1  | 0  | 0   | 0   | -11 |
| 1                     | David Mager        |   | 16:19 | 1-7      | 0-4  | 2-2   | 0  | 1   | 1    | 2  | 2   | 4   | 0  | 0  | 0  | 0   | 0   | -3  |
| 10                    | Jaxon Olvera       |   | 21:11 | 4-8      | 2-4  | 1-2   | 1  | 2   | 3    | 2  | 2   | 11  | 1  | 0  | 1  | 1   | 0   | -10 |
| 4                     | Alonso Faure       |   | 11:52 | 1-3      | 0-2  | 0-0   | 1  | 4   | 5    | 1  | 0   | 2   | 1  | 0  | 0  | 0   | 0   | -5  |
| 9                     | Taj Au-Duke        |   | 20:22 | 2-5      | 1-2  | 5-6   | 0  | 1   | 1    | 3  | 4   | 10  | 1  | 1  | 0  | 0   | 0   | -9  |
| 24                    | Alex Leiba         |   | 04:26 | 0-1      | 0-0  | 0-0   | 0  | 0   | 0    | 0  | 0   | 0   | 0  | 0  | 0  | 0   | 1   | 0   |
| Tear                  | n                  |   |       |          |      |       | 3  | 1   | 4    |    |     | 0   |    | 0  |    |     |     |     |
| Tota                  | ls                 |   |       | 16-56    | 3-20 | 15-18 | 10 | 28  | 38   | 18 | 18  | 50  | 12 | 11 | 3  | 3   | 3   | -18 |
| Technical Foule: NONE |                    |   |       |          |      |       |    |     |      |    |     |     |    |    |    |     |     |     |

| ш | Shooti | ng By Pe  | eriod      |
|---|--------|-----------|------------|
| 1 | st FG% | 8-29      | 27.6%      |
| Ш | 3PT%   | 2-11      | 18.2%      |
| Ш | FT%    | 1-3       | 33.3%      |
| 2 | nd FG% | 8-27      | 29.6%      |
| Ш | 3PT%   | 1-9       | 11.1%      |
| Ш | FT%    | 14-15     | 93.3%      |
| G | M FG%  | 16-56     | 28.6%      |
| Ш | 3PT%   | 3-20      | 15.0%      |
| Ш | FT%    | 15-18     | 83.3%      |
| _ | Dead   | Ball Rebo | unds: 1, 0 |
|   |        |           |            |

|      |                   |   |       | FG    | 3P   | FT    | Re | hou | nds | Fo | uls |    |    |    |    | Rio | cks |    |
|------|-------------------|---|-------|-------|------|-------|----|-----|-----|----|-----|----|----|----|----|-----|-----|----|
| NO.  | Name              |   | Min   | M-A   | M-A  | M-A   |    |     | TOT | PF | -   | TP | AS | то | ST | BS  | BA  | +/ |
| 2    | Nick Martinelli   | F | 34:09 | 6-12  | 1-2  | 7-9   | 2  | 1   | 3   | 2  | 8   | 20 | 2  | 0  | 0  | 0   | 1   | 19 |
| 34   | Matthew Nicholson | С | 18:14 | 2-3   | 0-0  | 0-0   | 1  | 4   | 5   | 3  | 1   | 4  | 0  | 0  | 0  | 2   | 0   | 15 |
| 1    | Jalen Leach       | G | 26:54 | 7-12  | 1-2  | 6-6   | 0  | 4   | 4   | 2  | 5   | 21 | 0  | 1  | 0  | 0   | 0   | 10 |
| 3    | Ty Berry          | G | 10:34 | 0-3   | 0-1  | 0-0   | 0  | 2   | 2   | 2  | 0   | 0  | 1  | 2  | 1  | 0   | 1   | -2 |
| 13   | Brooks Barnhizer  | G | 30:57 | 4-12  | 0-3  | 5-6   | 0  | 6   | 6   | 0  | 4   | 13 | 4  | 1  | 3  | 1   | 1   | 21 |
| 20   | Justin Mullins    |   | 28:53 | 3-6   | 0-1  | 0-0   | 0  | 7   | 7   | 3  | 0   | 6  | 1  | 1  | 2  | 0   | 0   | 2  |
| 33   | Luke Hunger       |   | 19:01 | 0-3   | 0-0  | 0-0   | 2  | 5   | 7   | 0  | 0   | 0  | 3  | 0  | 0  | 0   | 0   | 6  |
| 44   | Angelo Ciaravino  |   | 10:22 | 0-1   | 0-0  | 0-0   | 0  | 0   | 0   | 2  | 0   | 0  | 0  | 0  | 0  | 0   | 0   | 1  |
| 24   | K.J. Windham      |   | 16:05 | 1-4   | 0-2  | 0-0   | 0  | 2   | 2   | 3  | 0   | 2  | 1  | 0  | 1  | 0   | 0   | 6  |
| 5    | Keenan Fitzmorris |   | 02:45 | 1-1   | 0-0  | 0-0   | 0  | 0   | 0   | 0  | 0   | 2  | 0  | 0  | 0  | 0   | 0   | -3 |
| 43   | Blake Smith       |   | 01:33 | 0-0   | 0-0  | 0-0   | 0  | 0   | 0   | 1  | 0   | 0  | 0  | 1  | 0  | 0   | 0   | -2 |
| 54   | Gus Hurlburt      |   | 00:33 | 0-0   | 0-0  | 0-0   | 0  | 0   | 0   | 0  | 0   | 0  | 0  | 0  | 0  | 0   | 0   | -1 |
| Tean | n                 |   |       |       |      |       | 1  | 1   | 2   |    |     | 0  |    | 0  |    |     |     | _  |
| Tota | ls                |   |       | 24-57 | 2-11 | 18-21 | 6  | 32  | 38  | 18 | 18  | 68 | 12 | 6  | 7  | 3   | 3   | 11 |

| ı |                          | Shooti | ng By Pe | riod  |  |  |  |  |  |  |  |  |
|---|--------------------------|--------|----------|-------|--|--|--|--|--|--|--|--|
| ı | 1 <sup>st</sup>          | FG%    | 12-30    | 40.0% |  |  |  |  |  |  |  |  |
| 1 |                          | зрт%   | 1-7      | 14.3% |  |  |  |  |  |  |  |  |
| L |                          | FT%    | 6-9      | 66.7% |  |  |  |  |  |  |  |  |
| ı | 2 <sup>nd</sup>          | FG%    | 12-27    | 44.4% |  |  |  |  |  |  |  |  |
|   |                          | 3PT%   | 1-4      | 25.0% |  |  |  |  |  |  |  |  |
| ı |                          | FT%    | 12-12    | 100%  |  |  |  |  |  |  |  |  |
|   | GM                       | FG%    | 24-57    | 42.1% |  |  |  |  |  |  |  |  |
| ı |                          | зрт%   | 2-11     | 18.2% |  |  |  |  |  |  |  |  |
|   |                          | FT%    | 18-21    | 85.7% |  |  |  |  |  |  |  |  |
|   | Dead Ball Rebounds: 2, 0 |        |          |       |  |  |  |  |  |  |  |  |

|                  | PU                        | NU                        |               |    |    |       |        |          |         |
|------------------|---------------------------|---------------------------|---------------|----|----|-------|--------|----------|---------|
|                  |                           |                           | Points from   | PU | NU | Perio | d by F | Period S | Scorina |
| Biggest lead     | 2 (1 <sup>st</sup> 18:47) | 24 (2 <sup>nd</sup> 8:21) | Turnovers     | 12 | 13 | -     | 1st    | 2nd      | TOT     |
| Best Scoring Run | 6(2 <sup>nd</sup> 3:40)   | 12(1st 0:43)              | Paint         | 20 | 32 | t     |        |          |         |
| Lead Changes     |                           | 1                         | Second Chance | 8  | 9  | PU    | 19     | 31       | 50      |
| Times Tied       |                           | 1                         | Fast Breaks   | 2  | 3  | NU    | -      | 37       | 68      |
| Time with Lead   | 00:14                     | 37:32                     | Bench         | 27 | 10 | NU    | 5      | 3/       | 80      |

### **GAME 6: 11/28/2024 BUTLER 71, NORTHWESTERN 69**



Official Basketball Box Score - Fin: Northwestern at Butler 11/28/24 Mullett Arena, Tempe 2024-25 Men's Basketball

| North | western - 69        | Re    | cord: 5- | 2    |       |    |     |      |    |     |     |    |    |    |     |     |     |                     |           |            |
|-------|---------------------|-------|----------|------|-------|----|-----|------|----|-----|-----|----|----|----|-----|-----|-----|---------------------|-----------|------------|
|       |                     |       | FG       | 3P   | FT    | Re | bou | ınds | Fo | uls | ΤP  | ۸0 | то | от | Blo | cks | +/- | Shooti              | ng By Pe  | eriod      |
| NO.   | Name                | Min   | M-A      | M-A  | M-A   | OR | DR  | TOT  | PF | FD  | 11- | АЗ | 10 | 31 | BS  | BA  | +/- | 1st FG%             | 9-29      | 31.0%      |
| 2     | Nick Martinelli     | 35:17 | 3-15     | 0-0  | 1-2   | 5  | 3   | 8    | 2  | 2   | 7   | 2  | 1  | 0  | 0   | 2   | -3  | 3PT%                | 3-10      | 30.0%      |
| 34    | Matthew Nicholson ( | 29:46 | 3-4      | 0-0  | 8-9   | 1  | 4   | 5    | 2  | 6   | 14  | 1  | 0  | 0  | 0   | 0   | 2   | FT%                 | 7-8       | 87.5%      |
| 1     | Jalen Leach (       | 31:45 | 3-12     | 1-4  | 1-2   | 2  | 1   | 3    | 3  | 3   | 8   | 1  | 1  | 2  | 1   | 2   | -2  | 2 <sup>nd</sup> FG% | 13-32     | 40.6%      |
| 3     | Ty Berry (          | 28:55 | 2-7      | 1-5  | 2-3   | 0  | 2   | 2    | 5  | 3   | 7   | 2  | 0  | 2  | 0   | 0   | 6   | 3PT%                | 1-6       | 16.7%      |
| 13    | Brooks Barnhizer (  | 38:20 | 7-15     | 1-3  | 9-10  | 0  | 7   | 7    | 1  | 6   | 24  | 2  | 0  | 1  | 0   | 0   | 0   | FT%                 | 14-18     | 77.8%      |
| 33    | Luke Hunger         | 08:49 | 2-2      | 0-0  | 0-0   | 1  | 0   | 1    | 5  | 0   | 4   | 2  | 0  | 0  | 0   | 0   | -5  | GM FG%              | 22-61     | 36.1%      |
| 20    | Justin Mullins      | 08:35 | 0-1      | 0-1  | 0-0   | 1  | 0   | 1    | 1  | 0   | 0   | 0  | 1  | 0  | 0   | 0   | -11 | 3PT%                | 4-16      | 25.0%      |
| 24    | K.J. Windham        | 16:53 | 2-5      | 1-3  | 0-0   | 0  | 0   | 0    | 1  | 0   | 5   | 0  | 1  | 2  | 0   | 0   | 3   | FT%                 | 21-26     | 80.8%      |
| 44    | Angelo Ciaravino    | 01:40 | 0-0      | 0-0  | 0-0   | 0  | 0   | 0    | 0  | 0   | 0   | 0  | 0  | 0  | 0   | 0   | 0   | Dead                | Ball Rebo | unds: 3, 0 |
| Tear  | n                   |       | •        |      |       | 2  | 3   | 5    |    |     | 0   |    | 1  |    |     |     |     |                     |           |            |
| Tota  | ls                  |       | 22-61    | 4-16 | 21-26 | 12 | 20  | 32   | 20 | 20  | 69  | 10 | 5  | 7  | 1   | 4   | -2  |                     |           |            |

|       | Technical Fours::NONE |   |       |          |      |       |    |      |     |    |     |    |    |    |     |     |     |     |                |        |           |            |
|-------|-----------------------|---|-------|----------|------|-------|----|------|-----|----|-----|----|----|----|-----|-----|-----|-----|----------------|--------|-----------|------------|
| Butle | r - 71                |   | Re    | cord: 5- | 1    |       |    |      |     |    |     |    |    |    |     |     |     |     |                |        |           |            |
|       |                       |   |       | FG       | 3P   | FT    | Re | ebou | nds | Fo | uls | τn | •  | то | ОТ. | Blo | cks |     | Г              | Shooti | ng By Pe  | eriod      |
| NO.   | Name                  |   | Min   | M-A      | M-A  | M-A   | OR | DR   | TOT | PF | FD  | IP | AS | 10 | 51  | BS  | BA  | +/- | 15             | FG%    | 12-24     | 50.0%      |
| 0     | Augusto Cassia        | F | 08:03 | 1-1      | 0-0  | 0-0   | 0  | 1    | 1   | 2  | 0   | 2  | 0  | 1  | 0   | 0   | 0   | -3  |                | 3PT%   | 2-8       | 25.0%      |
| 11    | Jahmyl Telfort        | F | 38:20 | 7-12     | 2-3  | 7-7   | 1  | 3    | 4   | 3  | 5   | 23 | 5  | 1  | 0   | 0   | 1   | 0   |                | FT%    | 5-5       | 100%       |
| 21    | Pierre Brooks         | F | 32:19 | 1-7      | 0-2  | 0-0   | 1  | 3    | 4   | 4  | 0   | 2  | 0  | 1  | 1   | 0   | 0   | -3  | 2 <sup>n</sup> | d FG%  | 10-23     | 43.5%      |
| 22    | Patrick McCaffery     | F | 35:42 | 3-7      | 2-5  | 2-2   | 0  | 3    | 3   | 2  | 1   | 10 | 1  | 0  | 0   | 0   | 0   | 0   |                | 3PT%   | 4-8       | 50.0%      |
| 13    | Finley Bizjack        | G | 27:22 | 2-4      | 2-3  | 6-8   | 0  | 5    | 5   | 2  | 7   | 12 | 2  | 3  | 0   | 0   | 0   | -4  |                | FT%    | 16-22     | 72.7%      |
| 23    | Andre Screen          |   | 25:43 | 7-10     | 0-0  | 1-2   | 2  | 7    | 9   | 4  | 2   | 15 | 1  | 4  | 0   | 3   | 0   | 11  | GI             | / FG%  | 22-47     | 46.8%      |
| 12    | Kolby King            |   | 17:58 | 1-4      | 0-1  | 3-4   | 1  | 5    | 6   | 2  | 3   | 5  | 3  | 3  | 0   | 0   | 0   | 11  |                | 3PT%   | 6-16      | 37.5%      |
| 14    | Landon Moore          |   | 08:21 | 0-0      | 0-0  | 1-2   | 1  | 1    | 2   | 0  | 1   | 1  | 1  | 0  | 0   | 1   | 0   | 4   |                | FT%    | 21-27     | 77.8%      |
| 33    | Boden Kapke           |   | 06:12 | 0-2      | 0-2  | 1-2   | 0  | 0    | 0   | 1  | 1   | 1  | 1  | 1  | 0   | 0   | 0   | -6  |                | Dead   | Ball Rebo | unds: 3, 0 |
| Tear  | n                     |   |       |          |      |       | 2  | 1    | 3   |    |     | 0  |    | 1  |     |     |     |     |                |        |           |            |
| Tota  | ls                    |   |       | 22-47    | 6-16 | 21-27 | 8  | 29   | 37  | 20 | 20  | 71 | 14 | 15 | 1   | 4   | 1   | 2   |                |        |           |            |

|                  | NW                        | BUT                       |
|------------------|---------------------------|---------------------------|
| Biggest lead     | 2 (1 <sup>st</sup> 19:39) | 15 (1st 6:04)             |
| Best Scoring Run | 7(1st 0:02)               | 11(1 <sup>st</sup> 11:17) |
| Lead Changes     |                           | 5                         |
| Times Tied       |                           | 4                         |
| Time with Lead   | 04:43                     | 34:04                     |

| ints from   | NW | BUT | Period | by P | eriod S | corin |
|-------------|----|-----|--------|------|---------|-------|
| rnovers     | 14 | 8   |        | 1st  | 2nd     | TOT   |
| int         | 34 | 26  | NW     | 28   | 41      | 20    |
| cond Chance | 11 | 5   | NW     | 28   | 41      | 69    |
| st Breaks   | 7  | 3   | BUT    | 31   | 40      | 71    |
| nch         | 9  | 22  | ВОТ    | 31   | 40      | / 1   |
|             |    |     |        |      |         |       |

### **GAME 8: 11/29/2024 NORTHWESTERN 66, UNLV 61**



| UNLV | - 61                   |   | Re    | cord: 4- | 3    |      |    |     |      |    |     |    |    |    |    |     |     |     | ,                   |           |            |
|------|------------------------|---|-------|----------|------|------|----|-----|------|----|-----|----|----|----|----|-----|-----|-----|---------------------|-----------|------------|
|      |                        |   |       | FG       | 3P   | FT   | Re | bou | ınds | Fo | uls | TD | AS | τ0 | СТ | Blo | cks | +/- | Shootii             | ng By Pe  | eriod      |
| NO.  | Name                   |   | Min   | M-A      | M-A  | M-A  | OR | DR  | TOT  | PF | FD  | IP | AS | 10 | 51 | BS  | BA  | +/- | 1st FG%             | 11-25     | 44.0%      |
| 1    | Jalen Hill             | F | 34:19 | 1-9      | 0-1  | 2-2  | 2  | 3   | 5    | 2  | 3   | 4  | 1  | 2  | 0  | 1   | 0   | -4  | 3PT%                | 2-6       | 33.3%      |
| 12   | Jacob Bannarbie        | F | 20:00 | 2-2      | 0-0  | 0-2  | 5  | 3   | 8    | 4  | 2   | 4  | 0  | 0  | 0  | 0   | 0   | -2  | FT%                 | 1-3       | 33.3%      |
| 45   | Jeremiah "Bear" Cherry | F | 30:35 | 3-9      | 0-0  | 2-2  | 3  | 7   | 10   | 2  | 2   | 8  | 2  | 3  | 0  | 0   | 2   | -7  | 2 <sup>nd</sup> FG% | 13-32     | 40.6%      |
| 11   | Dedan Thomas Jr.       | G | 33:39 | 7-16     | 0-2  | 3-4  | 0  | 1   | 1    | 1  | 7   | 17 | 2  | 5  | 0  | 0   | 0   | -8  | 3PT%                | 4-12      | 33.3%      |
| 20   | Julian Rishwain        | G | 35:52 | 3-11     | 3-10 | 0-0  | 0  | 3   | 3    | 5  | 1   | 9  | 2  | 1  | 2  | 0   | 0   | -5  | FT%                 | 6-7       | 85.7%      |
| 13   | Brooklyn Hicks         |   | 08:39 | 0-1      | 0-1  | 0-0  | 1  | 0   | 1    | 0  | 0   | 0  | 0  | 1  | 0  | 0   | 0   | 3   | GM FG%              | 24-57     | 42.1%      |
| 14   | Jailen Bedford         |   | 27:50 | 6-7      | 3-4  | 0-0  | 0  | 2   | 2    | 2  | 0   | 15 | 2  | 1  | 0  | 0   | 0   | -2  | 3PT%                | 6-18      | 33.3%      |
| 22   | Pape N'Diaye           |   | 09:06 | 2-2      | 0-0  | 0-0  | 0  | 1   | 1    | 1  | 0   | 4  | 0  | 0  | 0  | 3   | 0   | 0   | FT%                 | 7-10      | 70.0%      |
| Tear | n                      |   |       |          |      |      | 2  | 1   | 3    |    |     | 0  |    | 1  |    |     |     |     | Dead                | Ball Rebo | unds: 2, 0 |
| Tota | ls                     |   |       | 24-57    | 6-18 | 7-10 | 13 | 21  | 34   | 17 | 15  | 61 | 9  | 14 | 2  | 4   | 2   | -5  |                     |           |            |
|      |                        |   |       |          |      |      | _  |     |      | _  |     | _  | _  | _  | _  | _   |     |     |                     |           |            |

| North | western - 66      |   | Re    | cord: 6- | 2    |       |    |     |     |    |     |     |    |      |      |      |      |     |                     |
|-------|-------------------|---|-------|----------|------|-------|----|-----|-----|----|-----|-----|----|------|------|------|------|-----|---------------------|
|       |                   |   |       | FG       | 3P   | FT    | Re | bou | nds | Fo | uls | TP  | 40 | то   | от   | Blo  | cks  | +/- | Shootin             |
| NO.   | Name              |   | Min   | M-A      | M-A  | M-A   | OR | DR  | TOT | PF | FD  | 11- | AS | 10   | 31   | BS   | BA   | +/- | 1 <sup>st</sup> FG% |
| 2     | Nick Martinelli   | F | 37:28 | 4-11     | 1-3  | 3-3   | 2  | 4   | 6   | 4  | 2   | 12  | 3  | 4    | 0    | 0    | 1    | 8   | 3PT%                |
| 34    | Matthew Nicholson | С | 29:12 | 2-2      | 0-0  | 4-10  | 2  | 1   | 3   | 1  | 6   | 8   | 5  | 0    | 2    | 2    | 0    | 5   | FT%                 |
| 1     | Jalen Leach       | G | 21:50 | 5-6      | 3-3  | 2-2   | 0  | 1   | 1   | 4  | 2   | 15  | 1  | 1    | 1    | 0    | 0    | 7   | 2 <sup>nd</sup> FG% |
| 3     | Ty Berry          | G | 28:45 | 0-5      | 0-4  | 1-2   | 0  | 2   | 2   | 1  | 1   | 1   | 0  | 0    | 1    | 0    | 0    | 6   | 3PT%                |
| 13    | Brooks Barnhizer  | G | 38:31 | 7-17     | 4-7  | 5-5   | 3  | 7   | 10  | 2  | 4   | 23  | 6  | 3    | 0    | 0    | 1    | 7   | FT%                 |
| 20    | Justin Mullins    |   | 18:03 | 2-3      | 0-1  | 1-2   | 1  | 3   | 4   | 1  | 1   | 5   | 0  | 0    | 2    | 0    | 0    | -1  | GM FG%              |
| 24    | K.J. Windham      |   | 08:48 | 0-1      | 0-0  | 0-0   | 0  | 0   | 0   | 0  | 0   | 0   | 0  | 1    | 1    | 0    | 0    | 1   | 3PT%                |
| 33    | Luke Hunger       |   | 10:21 | 0-4      | 0-0  | 2-2   | 2  | 2   | 4   | 0  | 1   | 2   | 0  | 0    | 0    | 0    | 2    | 3   | FT%                 |
| 44    | Angelo Ciaravino  |   | 04:01 | 0-0      | 0-0  | 0-0   | 0  | 0   | 0   | 1  | 0   | 0   | 0  | 2    | 0    | 0    | 0    | -5  | Dead B              |
| 43    | Blake Smith       |   | 03:01 | 0-0      | 0-0  | 0-0   | 0  | 0   | 0   | 1  | 0   | 0   | 0  | 1    | 0    | 0    | 0    | -6  |                     |
| Tear  | n                 |   |       |          |      |       | 2  | 1   | 3   |    |     | 0   |    | 0    |      |      |      |     |                     |
| Tota  | ls                |   |       | 20-49    | 8-18 | 18-26 | 12 | 21  | 33  | 15 | 17  | 66  | 15 | 12   | 7    | 2    | 4    | 5   |                     |
|       |                   |   |       |          |      |       |    |     |     |    |     |     | Te | echn | ical | Foul | s::N | ONE |                     |

|         | _   |             |         |
|---------|-----|-------------|---------|
| od by I | Per | riod S      | coring  |
| 1:      | 1st | 2nd         | TOT     |
| LV 2    | 25  | 00          | 61      |
| LV 2    | 25  | 36          | 61      |
|         | 00  | 40          | 66      |
| N 2     | 20  | 40          | 99      |
|         | w   | <b>W</b> 26 | W 26 40 |

### **GAME 9: 12/3/2024 IOWA 80, NORTHWESTERN 79**



Northwestern at lowa

Officials: Jeffrey Anderson, Larry Scirotto, Tim Comer

|      |                   |   |       | FG    | 3P   | FT    | R  | hou | ınds | Fο | ule |    |    |      |      | Blo | cks   |     | Shooti              | na By F  |
|------|-------------------|---|-------|-------|------|-------|----|-----|------|----|-----|----|----|------|------|-----|-------|-----|---------------------|----------|
| NO.  | Name              |   | Min   | M-A   | M-A  | M-A   |    |     | тот  | PF |     | TP | AS | то   | ST   | BS  | BA    | +/- | 1st FG%             | 12-27    |
| 2    | Nick Martinelli   | F | 38:37 | 9-17  | 1-2  | 0-0   | 3  | 2   | 5    | 1  | 2   | 19 | 4  | 1    | 0    | 0   | 2     | 1   | 3PT%                | 4-12     |
| 34   | Matthew Nicholson | С | 17:32 | 0-1   | 0-0  | 1-2   | 1  | 5   | 6    | 0  | 2   | 1  | 1  | 0    | 0    | 1   | 0     | -14 | FT%                 | 6-6      |
| 1    | Jalen Leach       | G | 33:17 | 3-9   | 1-5  | 2-2   | 0  | 2   | 2    | 3  | 4   | 9  | 0  | 3    | 1    | 0   | 0     | -10 | 2 <sup>nd</sup> FG% | 17-33    |
| 3    | Ty Berry          | G | 29:13 | 6-12  | 5-9  | 3-4   | 0  | 1   | 1    | 4  | 2   | 20 | 4  | 1    | 2    | 0   | 0     | 0   | 3PT%                | 4-9      |
| 13   | Brooks Barnhizer  | G | 38:21 | 7-13  | 1-3  | 6-6   | 0  | 10  | 10   | 1  | 3   | 21 | 3  | 4    | 2    | 0   | 0     | -4  | FT%                 | 7-10     |
| 20   | Justin Mullins    |   | 11:09 | 1-1   | 0-0  | 0-0   | 1  | 1   | 2    | 4  | 0   | 2  | 0  | 1    | 2    | 0   | 0     | 18  | GM FG%              | 29-60    |
| 33   | Luke Hunger       |   | 22:15 | 3-6   | 0-1  | 1-2   | 3  | 1   | 4    | 4  | 1   | 7  | 1  | 1    | 0    | 0   | 0     | 14  | 3PT%                | 8-21     |
| 43   | Blake Smith       |   | 08:15 | 0-1   | 0-1  | 0-0   | 0  | 2   | 2    | 2  | 0   | 0  | 0  | 0    | 1    | 0   | 0     | -4  | FT%                 | 13-16    |
| 44   | Angelo Ciaravino  |   | 01:20 | 0-0   | 0-0  | 0-0   | 0  | 0   | 0    | 0  | 0   | 0  | 0  | 0    | 0    | 0   | 0     | -3  | Dead                | Ball Reb |
| 5    | Keenan Fitzmorris |   | 00:01 | 0-0   | 0-0  | 0-0   | 0  | 0   | 0    | 0  | 0   | 0  | 0  | 0    | 0    | 0   | 0     | -3  |                     |          |
| Tear | n                 |   |       |       |      |       | 3  | 1   | 4    |    |     | 0  |    | 1    |      |     |       |     |                     |          |
| Tota | ls                |   |       | 29-60 | 8-21 | 13-16 | 11 | 25  | 36   | 19 | 14  | 79 | 13 | 12   | 8    | 1   | 2     | -1  |                     |          |
|      |                   |   |       |       |      |       |    |     |      |    |     |    | Te | echn | ical | Fou | ls::N | ONE |                     |          |

| 1 | 3110011             | ing by re | iiou       |
|---|---------------------|-----------|------------|
| - | 1 <sup>st</sup> FG% | 12-27     | 44.4%      |
| П | 3PT%                | 4-12      | 33.3%      |
| 4 | FT%                 | 6-6       | 100%       |
| 0 | 2 <sup>nd</sup> FG% | 17-33     | 51.5%      |
| ) | 3PT%                | 4-9       | 44.4%      |
| 4 | FT%                 | 7-10      | 70%        |
| 8 | GM FG%              | 29-60     | 48.3%      |
| 4 | 3PT%                | 8-21      | 38.1%      |
| 4 | FT%                 | 13-16     | 81.3%      |
| 3 | Dead                | Ball Rebo | unds: 2, 0 |
| 3 |                     |           |            |
|   |                     |           |            |

| lowa | - 80            |       | Reco | ord: 7- | 1 (1-0) |       |    |      |      |    |     |    |    |     |     |     |     |     |                   |         |          |
|------|-----------------|-------|------|---------|---------|-------|----|------|------|----|-----|----|----|-----|-----|-----|-----|-----|-------------------|---------|----------|
|      |                 |       |      | FG      | 3P      | FT    | Re | ebou | ınds | Fo | uls | TD | AS | то. | ОТ. | Blo | cks |     | S                 | Shootir | ng By P  |
| NO.  | Name            | M     | n    | M-A     | M-A     | M-A   | OR | DR   | TOT  | PF | FD  | IP | AS | 10  | 51  | BS  | BA  | +/- | 1 <sup>st</sup> F | G%      | 17-26    |
| 13   | Ladji Dembele   | F 16: | 12   | 0-1     | 0-0     | 0-0   | 1  | 0    | 1    | 1  | 1   | 0  | 0  | 1   | 0   | 0   | 0   | 6   | 3                 | PT%     | 6-11     |
| 20   | Payton Sandfort | F 35: | 12   | 6-14    | 4-9     | 4-4   | 0  | 7    | 7    | 3  | 2   | 20 | 4  | 4   | 1   | 1   | 0   | 5   | F                 | T%      | 5-6      |
| 32   | Owen Freeman    | F 31: | 42   | 7-9     | 1-1     | 1-4   | 0  | 3    | 3    | 2  | 4   | 16 | 2  | 2   | 0   | 0   | 0   | 6   | 2 <sup>nd</sup> F | G%      | 13-29    |
| 2    | Brock Harding   | G 32: | 47   | 6-10    | 0-2     | 0-1   | 0  | 1    | - 1  | 2  | 3   | 12 | 8  | 4   | 3   | 1   | 0   | 7   | 3                 | PT%     | 3-12     |
| 4    | Josh Dix        | G 38: | 25   | 9-16    | 3-8     | 1-1   | 0  | 6    | 6    | 1  | 1   | 22 | 1  | 0   | 0   | 0   | 0   | 2   | F                 | T%      | 6-13     |
| 3    | Drew Thelwell   | 23:   | 23   | 0-2     | 0-2     | 1-2   | 1  | 2    | 3    | 3  | 4   | 1  | 1  | 0   | 2   | 0   | 0   | -6  | GM F              | G%      | 30-55    |
| 24   | Pryce Sandfort  | 18:   | 21   | 2-2     | 1-1     | 2-3   | 2  | 1    | 3    | 1  | 2   | 7  | 0  | 1   | 1   | 0   | 0   | -11 | 3                 | PT%     | 9-23     |
| 0    | Even Brauns     | 03:   | 58   | 0-1     | 0-0     | 2-4   | 0  | 0    | 0    | 1  | 2   | 2  | 0  | 0   | 0   | 0   | -1  | -4  | F                 | T%      | 11-19    |
| Tear | n               |       |      |         |         |       | 1  | 1    | 2    |    |     | 0  |    | 0   |     |     |     |     |                   | Dead 8  | Ball Reb |
| Tota | le              |       | - 5  | 30-55   | 9.23    | 11-19 | 5  | 21   | 26   | 14 | 19  | 80 | 16 | 12  | 7   | 2   | - 1 | 1   |                   |         |          |

| Shooti              | ng By Pe | riod  |
|---------------------|----------|-------|
| 1st FG%             | 17-26    | 65.4% |
| 3PT%                | 6-11     | 54.5% |
| FT%                 | 5-6      | 83.3% |
| 2 <sup>nd</sup> FG% | 13-29    | 44.8% |
| 3PT%                | 3-12     | 25.0% |
| FT%                 | 6-13     | 46.2% |
| GM FG%              | 30-55    | 54.5% |
| 3PT%                | 9-23     | 39.1% |
| FT%                 | 11-19    | 57.9% |

| NU                        | IOWA   | F  |
|---------------------------|--|--|
| 6 (2 <sup>nd</sup> 2:15)  | 17 (1st 5:09)  | i  |
| 10(2 <sup>nd</sup> 12:52) | 8(1 <sup>st</sup> 14:41)                                   | F  |
| 6                         |  | S  |
| 3                         |  | F  |
| 08:29                     | 29:31  | Е  |
|                           | 6 (2 <sup>nd</sup> 2:15)<br>10(2 <sup>nd</sup> 12:52)<br>6 | 6 (2 <sup>nd</sup> 2:15) 17 (1 <sup>st</sup> 5:09)<br>10(2 <sup>nd</sup> 12:52) 8(1 <sup>st</sup> 14:41)<br>6<br>3 |

| Points from   | NU | IOWA | Period b | y Pe | riod S | coring |
|---------------|----|------|----------|------|--------|--------|
| Turnovers     | 18 | 18   |          | 1st  | 2nd    | TOT    |
| Paint         | 36 | 38   |          |      |        |        |
| Second Chance | 12 | 3    | NU       | 34   | 45     | 79     |
| ast Breaks    | 4  | 14   | IOWA     | 45   | 35     | 80     |
| Bench         | 9  | 10   | IOWA     | 45   | 35     | 80     |

### **GAME 10: 12/6/2024 NORTHWESTERN 70, #19 ILLINOIS 66 (OT)**



Illinois at Northwestern
12/06/24 Welsh-Ryan Arena, Evanston, II.
2024-25 Men's Basketball

| llinoi | s - 66              |   | Red   | ord: 6-2 | 2 (0-1) |      |    |     |     |    |     |    |    |      |      |     |       |     |                     |           |            |
|--------|---------------------|---|-------|----------|---------|------|----|-----|-----|----|-----|----|----|------|------|-----|-------|-----|---------------------|-----------|------------|
|        |                     |   |       | FG       | 3P      | FT   | Re | bou | nds | Fo | uls | Ŧ  | •  | то   | ОТ.  | Blo | cks   |     | Shooti              | ng By Pe  | eriod      |
| NO.    | Name                |   | Min   | M-A      | M-A     | M-A  | OR | DR  | TOT | PF | FD  | IP | AS | 10   | 51   | BS  | BA    | +/- | 1st FG%             | 11-28     | 39.3%      |
| 3      | Ben Humrichous      | Т | 38:40 | 1-9      | 1-9     | 0-0  | 1  | 4   | 5   | 3  | 1   | 3  | 0  | 0    | 0    | 2   | 0     | -7  | 3PT%                | 2-8       | 25.0%      |
| 13     | Tomislav Ivisic     | С | 38:05 | 5-11     | 2-5     | 3-4  | 3  | 9   | 12  | 2  | 4   | 15 | 5  | 1    | 0    | 1   | -1    | -7  | FT%                 | 3-4       | 75%        |
| 4      | Kylan Boswell       | G | 41:24 | 3-11     | 0-3     | 0-0  | 1  | 4   | 5   | 1  | 0   | 6  | 2  | 3    | 1    | 0   | 1     | -8  | 2 <sup>nd</sup> FG% | 11-31     | 35.5%      |
| 22     | Tre White           | G | 15:23 | 2-3      | 0-1     | 0-0  | 0  | 2   | 2   | 2  | 1   | 4  | 1  | 0    | 0    | 0   | 0     | 0   | 3PT%                | 5-20      | 25.0%      |
| 32     | Kasparas Jakucionis | G | 39:10 | 7-16     | 6-10    | 0-0  | 1  | 9   | 10  | 2  | 4   | 20 | 7  | 4    | 1    | 1   | 3     | 1   | FT%                 | 2-5       | 40%        |
| 7      | Will Riley          |   | 29:41 | 4-12     | 0-6     | 4-6  | 0  | 3   | 3   | 1  | 3   | 12 | 2  | 1    | 0    | 0   | -1    | -4  | :OTFG%              | 3-8       | 37.5%      |
| 21     | Morez Johnson Jr.   |   | 11:29 | 3-4      | 0-0     | 0-1  | 0  | 5   | 5   | 2  | 1   | 6  | 1  | 0    | 0    | 0   | 0     | 5   | 3PT%                | 2-6       | 33.3%      |
| 2      | Dra Gibbs-Lawhorn   |   | 09:27 | 0-0      | 0-0     | 0-0  | 0  | 0   | 0   | 3  | 0   | 0  | 0  | 0    | 0    | 0   | 0     | -2  | FT%                 | 2-2       | 100%       |
| 15     | Jake Davis          |   | 01:41 | 0-1      | 0-0     | 0-0  | 0  | 0   | 0   | 0  | 0   | 0  | 1  | 0    | 0    | 0   | 0     | 2   | GM FG%              | 25-67     | 37.3%      |
| Tean   | 1                   |   |       |          | •       |      | 1  | 1   | 2   |    |     | 0  |    | 2    |      | •   |       |     | 3PT%                | 9-34      | 26.5%      |
| Tota   | ls                  |   |       | 25-67    | 9-34    | 7-11 | 7  | 37  | 44  | 16 | 14  | 66 | 19 | 11   | 2    | 4   | 6     | -4  | FT%                 | 7-11      | 63.6%      |
| _      |                     |   |       |          |         |      |    |     |     |    |     |    | Te | echn | ical | Fou | ls::N | ONE | Dead                | Ball Rebo | unds: 4, 1 |

| North | western - 70          |   | Re    | cord: 7- | 3 (1-1) |       |    |     |      |    |     |     |    |    |     |       |       |      |                     |          |            |
|-------|-----------------------|---|-------|----------|---------|-------|----|-----|------|----|-----|-----|----|----|-----|-------|-------|------|---------------------|----------|------------|
|       |                       |   |       | FG       | 3P      | FT    | Re | bοι | ınds | Fo | uls | TP  | ۸. | то | ст  | Blo   | cks   | +/-  | Shooti              | ng By Pe | eriod      |
| NO.   | Name                  |   | Min   | M-A      | M-A     | M-A   | OR | DR  | TOT  | PF | FD  | ir. | АЗ | 10 | 31  | BS    | BA    | +/-  | 1st FG%             | 11-35    | 31.4%      |
| 2     | Nick Martinelli       | Ŧ | 41:43 | 11-20    | 2-4     | 3-6   | 2  | 4   | 6    | 3  | 4   | 27  | 1  | 0  | 1   | 2     | 1     | 7    | 3PT%                | 2-12     | 16.7%      |
| 34    | Matthew Nicholson     | С | 26:19 | 1-2      | 0-0     | 1-2   | 3  | 6   | 9    | 1  | 3   | 3   | 2  | 1  | 1   | 1     | 0     | 0    | FT%                 | 0-2      | 0%         |
| 1     | Jalen Leach           | G | 43:28 | 6-14     | 0-3     | 4-5   | 1  | 2   | 3    | 2  | 3   | 16  | 5  | 0  | 0   | 0     | 0     | 9    | 2 <sup>nd</sup> FG% | 12-29    | 41.4%      |
| 3     | Ty Berry              | G | 23:48 | 0-3      | 0-2     | 0-0   | 0  | 1   | 1    | 4  | 0   | 0   | 0  | 0  | 0   | 0     | -1    | 5    | 3PT%                | 1-8      | 12.5%      |
| 13    | Brooks Barnhizer      | G | 45:00 | 7-23     | 1-5     | 2-4   | 1  | 9   | 10   | 1  | 5   | 17  | 1  | 3  | 3   | 2     | 1     | 4    | FT%                 | 7-10     | 70%        |
| 33    | Luke Hunger           |   | 16:02 | 1-4      | 0-2     | 0-0   | 0  | 3   | 3    | 2  | 1   | 2   | 0  | 0  | 0   | 0     | 1     | -3   | :OTFG%              | 5-8      | 62.5%      |
| 20    | Justin Mullins        |   | 28:03 | 2-6      | 1-5     | 0-0   | 0  | 6   | 6    | 1  | 0   | 5   | 4  | 0  | 0   | 1     | 0     | -4   | 3PT%                | 1-1      | 100.0%     |
| 43    | Blake Smith           |   | 00:37 | 0-0      | 0-0     | 0-0   | 0  | 0   | 0    | 0  | 0   | 0   | 0  | 0  | 0   | 0     | 0     | 2    | FT%                 | 3-5      | 60%        |
| Tear  | n                     |   |       |          |         |       | 3  | 3   | 6    |    |     | 0   |    | 0  |     | •     |       |      | GM FG%              | 28-72    | 38.9%      |
| Tota  | ls                    |   |       | 28-72    | 4-21    | 10-17 | 10 | 34  | 44   | 14 | 16  | 70  | 13 | 4  | 5   | 6     | 4     | 4    | 3PT%                | 4-21     | 19.0%      |
|       | Technical Fouls::NONE |   |       |          |         |       |    |     |      |    |     |     |    |    | FT% | 10-17 | 58.8% |      |                     |          |            |
|       |                       |   |       |          |         |       |    |     |      |    |     |     |    |    | ··· |       |       | 0.12 | Dead                | Rall Rah | nunde: 3 1 |

|                  | ILL                        | NU                      |               |     |    |      |      |       |       |        |
|------------------|----------------------------|-------------------------|---------------|-----|----|------|------|-------|-------|--------|
|                  | ILL                        | NU                      | Points from   | ILL | NU | Dovi | od b | v Dor | ind C | coring |
| Biggest lead     | 10 (2 <sup>nd</sup> 10:11) | 4 (1St OT2-21)          |               |     |    | Feii |      |       |       |        |
|                  |                            |                         | Turnovers     | 4   | /  |      | 1st  | 2nd   | OT1   | TOT    |
| Best Scoring Run | 10(2 <sup>nd</sup> 11:39)  | 8(2 <sup>nd</sup> 6:51) | Paint         | 30  | 32 |      |      |       |       |        |
| ead Changes      | 1                          | 1                       | Second Chance | 4   | 2  | ILL  | 2/   | 29    | 10    | 66     |
| imes Tied        | 5                          | 5                       | Fast Breaks   | 2   | 6  | NU   | 04   | 32    |       | 70     |
| ime with Lead    | 34:04                      | 06:37                   | Bench         | 18  | 7  | NU   | 24   | 32    | 14    | 70     |

### GAME 11: 12/15/2024 NORTHWESTERN 71, GEORGIA TECH 60



Official Basketball Box Score - Final **Georgia Tech at Northwestern** 12/15/24 Fiserv Forum, Milwaukee 2024-25 Men's Basketball

Game Time: 3:05 PM Game Duration: 1:55

Officials: Doug Sirmons, Ron Groover, Bert Smith

| ieor | gia Tech - 60     |   | ne    | cord: 4-6 |      |      |    |      |      | _  |     | _   |    | _  |    |     |     | _   |                     |           |          |
|------|-------------------|---|-------|-----------|------|------|----|------|------|----|-----|-----|----|----|----|-----|-----|-----|---------------------|-----------|----------|
|      |                   |   |       | FG        | 3P   | FT   | Re | ebou | ınds | Fo | uls | TP  |    | то | от | Blo | cks | +/- | Shooti              | ng By Pe  | riod     |
| NO.  | Name              |   | Min   | M-A       | M-A  | M-A  | OR | DR   | TOT  | PF | FD  | 115 | AS | 10 | 31 | BS  | BA  | +/- | 1 <sup>st</sup> FG% | 9-28      | 32.1%    |
| 11   | Baye Ndongo       | F | 18:51 | 2-4       | 0-0  | 0-2  | 1  | 4    | 5    | 2  | 2   | 4   | 0  | 3  | 0  | 1   | 0   | -20 | 3PT%                | 4-13      | 30.8%    |
| 45   | Doryan Onwuchekwa | С | 07:53 | 0-1       | 0-1  | 0-0  | 0  | 0    | 0    | 3  | 0   | 0   | 0  | 0  | 0  | 0   | 0   | 1   | FT%                 | 4-4       | 100%     |
| 0    | Lance Terry       | G | 34:28 | 7-16      | 2-7  | 1-2  | 1  | 3    | 4    | 0  | 3   | 17  | 2  | 3  | 0  | 1   | 0   | -10 | 2 <sup>nd</sup> FG% | 13-28     | 46.4%    |
| 1    | Naithan George    | G | 30:00 | 1-6       | 1-3  | 0-0  | 0  | 7    | 7    | 2  | 1   | 3   | 7  | 3  | 0  | 0   | 1   | -1  | 3PT%                | 3-11      | 27.3%    |
| 9    | Luke O'Brien      | G | 22:00 | 1-6       | 0-4  | 4-4  | 1  | 1    | 2    | 1  | 2   | 6   | 0  | 1  | 0  | 0   | 0   | -17 | FT%                 | 5-9       | 55.6%    |
| 2    | Javian McCollum   |   | 23:08 | 1-5       | 1-4  | 0-0  | 0  | 2    | 2    | 2  | 0   | 3   | 2  | 1  | 1  | 0   | 1   | -22 | GM FG%              | 22-56     | 39.39    |
| 31   | Duncan Powell     |   | 12:22 | 2-2       | 2-2  | 0-0  | 0  | 5    | 5    | 0  | 0   | 6   | 2  | 2  | 0  | 0   | 0   | 4   | 3PT%                | 7-24      | 29.2%    |
| 12   | Ryan Mutombo      |   | 21:33 | 5-8       | 0-0  | 0-1  | 1  | 6    | 7    | 1  | 2   | 10  | 1  | 1  | 0  | 2   | 2   | 2   | FT%                 | 9-13      | 69.29    |
| 3    | Jaeden Mustaf     |   | 26:30 | 3-8       | 1-3  | 4-4  | 2  | 4    | 6    | 4  | 4   | 11  | 0  | 1  | 0  | 0   | 0   | 1   | Dead                | Ball Rebo | unds: 2, |
| 10   | Darrion Sutton    |   | 03:15 | 0-0       | 0-0  | 0-0  | 0  | 0    | 0    | 0  | 0   | 0   | 0  | 0  | 0  | 0   | 0   | 7   |                     |           |          |
| Tear | n                 |   |       |           |      |      | 2  | 2    | 4    |    |     | 0   |    | 1  |    |     |     |     |                     |           |          |
| Tota | ıls               |   |       | 22-56     | 7-24 | 9-13 | 8  | 34   | 42   | 15 | 14  | 60  | 14 | 16 | 1  | 4   | 4   | -11 |                     |           |          |

|       |                   |         |          |      |       |    |     |      |    |     |     | T  | echr | iical | Fou | ls::N | ONE |                     |             |           |
|-------|-------------------|---------|----------|------|-------|----|-----|------|----|-----|-----|----|------|-------|-----|-------|-----|---------------------|-------------|-----------|
| North | western - 71      | Re      | cord: 8- | 3    |       |    |     |      |    |     |     |    |      |       |     |       |     |                     |             |           |
|       |                   |         | FG       | 3P   | FT    | Re | bou | ınds | Fo | uls | TD  | AS | то   | от    | Blo | cks   | +/- | Sho                 | oting By F  | eriod     |
| NO.   | Name              | Min     | M-A      | M-A  | M-A   | OR | DR  | TOT  | PF | FD  | 11- | AS | 10   | 31    | BS  | BA    | +/- | 1 <sup>st</sup> FG% | 10-31       | 32.3%     |
| 2     | Nick Martinelli   | F 38:15 | 7-12     | 2-3  | 0-0   | 0  | 3   | 3    | 2  | 0   | 16  | 3  | 1    | 1     | 0   | 0     | 12  | 3PT <sup>c</sup>    | % 5-12      | 41.7%     |
| 34    | Matthew Nicholson | 21:36   | 2-4      | 0-0  | 0-2   | 3  | 5   | 8    | 4  | 3   | 4   | 3  | 1    | 0     | 0   | -1    | 14  | FT%                 | 6-8         | 75%       |
| 1     | Jalen Leach       | 3 29:43 | 5-16     | 2-7  | 4-4   | 0  | 1   | 1    | 3  | 4   | 16  | 2  | 2    | 1     | 1   | 0     | 18  | 2nd FG%             | 16-34       | 47.1%     |
| 3     | Ty Berry          | 36:15   | 4-8      | 3-5  | 0-0   | 0  | 5   | 5    | 0  | 2   | 11  | 2  | 0    | 3     | 0   | -1    | 9   | 3PT <sup>c</sup>    | % 4-10      | 40.0%     |
| 13    | Brooks Barnhizer  | 37:12   | 6-18     | 2-5  | 6-10  | 1  | 9   | 10   | 1  | 6   | 20  | 3  | 1    | 3     | 3   | 1     | 13  | FT%                 | 4-8         | 50%       |
| 20    | Justin Mullins    | 19:35   | 1-3      | 0-1  | 0-0   | 1  | 1   | 2    | 1  | 0   | 2   | 0  | 0    | 0     | 0   | 0     | -10 | GM FG%              | 26-65       | 40.0%     |
| 33    | Luke Hunger       | 17:25   | 1-4      | 0-1  | 0-0   | 1  | 0   | 1    | 3  | 0   | 2   | 5  | 1    | 1     | 0   | 1     | -1  | 3PT                 | % 9-22      | 40.9%     |
| Tear  | n                 |         |          |      |       | 3  | 3   | 6    |    |     | 0   |    | 0    |       |     |       | ,   | FT%                 | 10-16       | 62.5%     |
| Tota  | ıls               |         | 26-65    | 9-22 | 10-16 | 9  | 27  | 36   | 14 | 15  | 71  | 18 | 6    | 9     | 4   | 4     | 11  | Des                 | ad Ball Reb | ounds: 2, |

|                  |                           |                           |               |     |     |        | Tec  | chnica | l Fouls: | ::N |
|------------------|---------------------------|---------------------------|---------------|-----|-----|--------|------|--------|----------|-----|
|                  | GAT                       | NTW                       | Points from   | GAT | NTW | Period | b D. |        |          | 1   |
| Biggest lead     | 0 (1 <sup>st</sup> 20:00) | 22 (2 <sup>nd</sup> 6:39) | Turnovers     | 6   | 11  | Period | 1st  | 2nd    | TOT      | 1   |
| Best Scoring Run | 7(2 <sup>nd</sup> 10:45)  | 11(1 <sup>st</sup> 14:50) | Paint         | 28  | 28  |        |      |        |          | ł   |
| Lead Changes     |                           | 0                         | Second Chance | 4   | 6   | GAT    | 26   | 34     | 60       |     |
| Times Tied       |                           | 0                         | Fast Breaks   | 0   | 19  | NTW    | 31   | 40     | 71       | 1   |
| Time with Lead   | 00:00                     | 39:42                     | Bench         | 30  | 4   | 14144  | 31   | 40     | / 1      |     |

### **GAME 12: 12/21/2024 NORTHWESTERN 84, DEPAUL 64**



Official Basketball Box Score - Fina **DePaul at Northwestern** 12/21/24 Welsh-Ryan Arena, Evanston 2024-25 Men's Basketball

|      |                 |       |         |       |       |    |     |      |    |     |    |    |    |     |     | 0   | roiuis. | terry occiroto, | MING DIDGH  | 500, 100 FEE E |
|------|-----------------|-------|---------|-------|-------|----|-----|------|----|-----|----|----|----|-----|-----|-----|---------|-----------------|-------------|----------------|
| DePa | ul - 64         | Re    | cord: 8 | -4    |       |    |     |      |    |     |    |    |    |     |     |     |         |                 |             |                |
|      |                 |       | FG      | 3P    | FT    | Re | bou | ınds | Fo | uls | 7  | AS | τ0 | ОТ. | Blo | cks |         | Shoo            | ting By Pe  | eriod          |
| NO.  | Name            | Min   | M-A     | M-A   | M-A   | OR | DR  | TOT  | PF | FD  | IP | AS | 10 | 51  | BS  | BA  | +/-     | 1st FG%         | 9-23        | 39.1%          |
| 20   | JJ Traynor F    | 11:50 | 0-1     | 0-0   | 0-0   | 0  | 0   | 0    | 2  | 0   | 0  | 0  | 1  | 0   | 0   | 0   | -11     | 3PT%            | 4-10        | 40.0%          |
| 42   | David Skogman F | 26:25 | 4-8     | 2-4   | 1-2   | 3  | 7   | 10   | 1  | 1   | 11 | 2  | 1  | 0   | 0   | 0   | -6      | FT%             | 5-8         | 62.5%          |
| 1    | Isaiah Rivera   | 22:14 | 1-4     | 1-2   | 0-0   | 0  | 3   | 3    | 2  | 0   | 3  | 2  | 0  | 1   | 0   | 0   | -7      | 2nd FG%         | 11-31       | 35.5%          |
| 4    | Conor Enright G | 35:19 | 4-7     | 2-2   | 2-2   | 3  | 4   | 7    | 1  | 3   | 12 | 6  | 5  | 1   | 0   | 0   | -20     | 3PT%            | 8-17        | 47.1%          |
| 12   | Jacob Meyer G   | 24:09 | 6-11    | 4-7   | 2-2   | 0  | 3   | 3    | 0  | 1   | 18 | 0  | 1  | 0   | 1   | 0   | -5      | FT%             | 7-7         | 100%           |
| 0    | Troy D'Amico    | 24:39 | 1-4     | 1-4   | 3-3   | 0  | 0   | 0    | 4  | 1   | 6  | 0  | 2  | 1   | 1   | 0   | -14     | GM FG%          | 20-54       | 37.0%          |
| 35   | N.J. Benson     | 13:35 | 0-1     | 0-0   | 1-2   | 2  | 1   | 3    | 0  | 1   | 1  | 0  | 4  | 0   | 1   | 1   | -14     | 3PT%            | 12-27       | 44.4%          |
| 2    | Layden Blocker  | 22:10 | 1-9     | 1-4   | 0-0   | 1  | 1   | 2    | 4  | 2   | 3  | 2  | 1  | 0   | 0   | 2   | -15     | FT%             | 12-15       | 80.0%          |
| 11   | CJ Gunn         | 19:40 | 3-9     | 1-4   | 3-4   | 1  | 1   | 2    | 2  | 2   | 10 | 1  | 1  | 4   | 1   | 2   | -8      | Dea             | d Ball Rebo | ounds: 4, 0    |
| Tear | n               |       |         |       |       | 0  | 3   | 3    |    |     | 0  |    | 2  |     |     |     |         |                 |             |                |
| Tota | ils             |       | 20-54   | 12-27 | 12-15 | 10 | 23  | 33   | 16 | 11  | 64 | 13 | 18 | 7   | 4   | 5   | -20     |                 |             |                |
|      |                 |       |         |       |       | _  |     |      | _  |     |    |    | _  | _   |     |     | _       |                 |             |                |

Technical Fouls:Blocker 2<sup>nd</sup>0:56

| orth | western - 84      |   | Re    | cord: 9- | 3    |       |    |     |     |    |     |    |    |     |     |     |     |     |                     |           |            |
|------|-------------------|---|-------|----------|------|-------|----|-----|-----|----|-----|----|----|-----|-----|-----|-----|-----|---------------------|-----------|------------|
|      |                   |   |       | FG       | 3P   | FT    | Re | bou | nds | Fo | uls | TD | AS | то. | ОТ. | Blo | cks |     | Shooti              | ng By Pe  | riod       |
| NO.  | Name              |   | Min   | M-A      | M-A  | M-A   | OR | DR  | TOT | PF | FD  | IP | AS | 10  | 51  | BS  | BA  | +/- | 1st FG%             | 16-32     | 50.0%      |
| 2    | Nick Martinelli   | F | 36:06 | 10-19    | 0-1  | 3-5   | 3  | 1   | 4   | 1  | 4   | 23 | 2  | 0   | 0   | 1   | 1   | 19  | 3PT%                | 4-9       | 44.4%      |
| 34   | Matthew Nicholson | С | 25:04 | 6-8      | 0-0  | 2-5   | 2  | 0   | 2   | 0  | 3   | 14 | 0  | 0   | 3   | 0   | 0   | 19  | FT%                 | 1-4       | 25%        |
| 1    | Jalen Leach       | G | 34:40 | 4-10     | 1-3  | 4-4   | 0  | 1   | 1   | 1  | 1   | 13 | 3  | 5   | 5   | 0   | 1   | 12  | 2 <sup>nd</sup> FG% | 18-32     | 56.3%      |
| 3    | Ty Berry          | G | 29:57 | 1-6      | 1-4  | 0-0   | 0  | 3   | 3   | 2  | 1   | 3  | 1  | 0   | 2   | 1   | 0   | 20  | 3PT%                | 1-3       | 33.3%      |
| 13   | Brooks Barnhizer  | G | 38:24 | 9-15     | 1-2  | 2-2   | 0  | 12  | 12  | 0  | 4   | 21 | 6  | 2   | 4   | 3   | 1   | 23  | FT%                 | 10-12     | 83.3%      |
| 20   | Justin Mullins    |   | 17:51 | 3-4      | 2-2  | 0-0   | 0  | 0   | 0   | 5  | 1   | 8  | 2  | 0   | 0   | 0   | -1  | 3   | GM FG%              | 34-64     | 53.1%      |
| 33   | Luke Hunger       |   | 14:00 | 1-2      | 0-0  | 0-0   | 2  | 3   | 5   | 2  | 1   | 2  | 2  | 1   | 0   | 0   | 0   | 1   | 3PT%                | 5-12      | 41.7%      |
| 24   | K.J. Windham      |   | 02:44 | 0-0      | 0-0  | 0-0   | 0  | 1   | 1   | 0  | 0   | 0  | 1  | 0   | 0   | 0   | 0   | 3   | FT%                 | 11-16     | 68.8%      |
| 43   | Blake Smith       |   | 00:56 | 0-0      | 0-0  | 0-0   | 0  | 0   | 0   | 0  | 0   | 0  | 0  | 0   | 0   | 0   | 0   | 0   | Dead                | Ball Rebo | unds: 5, 0 |
| 44   | Angelo Ciaravino  |   | 00:18 | 0-0      | 0-0  | 0-0   | 0  | 0   | 0   | 0  | 0   | 0  | 0  | 0   | 0   | 0   | 0   | 0   |                     |           |            |
| Tear | n                 |   |       |          |      |       | 0  | 2   | 2   |    |     | 0  |    | 0   |     |     |     |     |                     |           |            |
| Tota | ls                |   |       | 34-64    | 5-12 | 11-16 | 7  | 23  | 30  | 11 | 15  | 84 | 17 | 8   | 14  | 5   | 4   | 20  |                     |           |            |
|      |                   |   |       |          | _    |       | _  |     |     | _  |     |    |    |     | _   |     |     | _   |                     |           |            |

|   | 11 | st FG% | 16-32     | 50.0%      |
|---|----|--------|-----------|------------|
| 9 |    | 3PT%   | 4-9       | 44.4%      |
| 9 |    | FT%    | 1-4       | 25%        |
| 2 | 2  | nd FG% | 18-32     | 56.3%      |
| ) |    | 3PT%   | 1-3       | 33.3%      |
| 3 |    | FT%    | 10-12     | 83.3%      |
|   | G  | M FG%  | 34-64     | 53.1%      |
|   |    | 3PT%   | 5-12      | 41.7%      |
|   |    | FT%    | 11-16     | 68.8%      |
| 1 | _  | Dead   | Ball Rebo | unds: 5, 0 |
|   |    |        |           |            |

Technical Fouls::NONE

|                  | DU                       | NU                        |               |    |    |       |        |          |         |
|------------------|--------------------------|---------------------------|---------------|----|----|-------|--------|----------|---------|
| n:               |                          |                           | Points from   | DU | NU | Perio | d by F | Period : | Scorina |
|                  | ,                        | 20 (2 <sup>nd</sup> 0:56) | Turriovers    | 6  | 25 |       | 1st    | 2nd      | TOT     |
| Best Scoring Run | 8(2 <sup>nd</sup> 11:02) | 20(1st 14:30)             | Paint         | 16 | 44 |       |        |          |         |
| Lead Changes     |                          | 1                         | Second Chance | 9  | 10 | DU    | 27     | 37       | 64      |
| Times Tied       |                          | 1                         | Fast Breaks   | 9  | 21 | NU    | 37     | 47       | 84      |
| Time with Lead   | 00:25                    | 38:33                     | Bench         | 20 | 10 | NU    | 3/     | 4/       | 84      |

### **GAME 13: 12/29/2024 NORTHWESTERN 85, NORTHEASTERN 60**



Northeastern at Northwestern 12/29/24 Welsh-Ryan Arena, Evanston 2024-25 Men's Basketball

| Officials: James | Breeding, Ro | b Kueneman, | Chad E | Barlow |
|------------------|--------------|-------------|--------|--------|
|                  |              |             |        |        |

Technical Fouls::NONE

| North | eastern - 60     |   | Re    | ord: 8-5 | i    |     |    |     |     |    |     |    |    |    |     |     |     |     |                     |           |             |
|-------|------------------|---|-------|----------|------|-----|----|-----|-----|----|-----|----|----|----|-----|-----|-----|-----|---------------------|-----------|-------------|
|       |                  |   |       | FG       | 3P   | FT  | Re | bou | nds | Fo | uls | ΤP | 40 | то | ОТ. | Blo | cks | +/- | Shootii             | ng By Pe  | eriod       |
| NO.   | Name             |   | Min   | M-A      | M-A  | M-A | OR | DR  | TOT | PF | FD  | IP | AS | 10 | 51  | BS  | BA  | +/- | 1st FG%             | 12-26     | 46.2%       |
| 45    | Collin Metcalf   | О | 25:09 | 1-1      | 0-0  | 0-0 | 2  | 4   | 6   | 2  | 2   | 2  | 3  | 3  | 0   | 1   | 0   | -3  | 3PT%                | 8-17      | 47.1%       |
| 1     | Masai Troutman   | G | 34:15 | 5-9      | 4-5  | 3-4 | 0  | 1   | 1   | 3  | 4   | 17 | 3  | 3  | 0   | 0   | 0   | -13 | FT%                 | 1-2       | 50%         |
| 3     | LA Pratt         | G | 39:06 | 8-12     | 2-6  | 0-0 | 1  | 6   | 7   | 4  | 5   | 18 | 4  | 4  | 1   | 0   | 0   | -25 | 2 <sup>nd</sup> FG% | 12-21     | 57.1%       |
| 4     | Rashad King      | G | 29:23 | 3-11     | 2-5  | 0-0 | 0  | 3   | 3   | 2  | 0   | 8  | 1  | 3  | 1   | 0   | 1   | -30 | 3PT%                | 1-5       | 20.0%       |
| 10    | Harold Woods     | G | 32:27 | 4-6      | 0-1  | 0-0 | 0  | 2   | 2   | 2  | 2   | 8  | 1  | 6  | 0   | 0   | 0   | -26 | FT%                 | 2-2       | 100%        |
| 2     | Alexander Nwagha |   | 14:17 | 2-2      | 0-0  | 0-0 | 0  | 1   | 1   | 5  | 0   | 4  | 2  | 2  | 0   | 0   | 0   | -8  | GM FG%              | 24-47     | 51.1%       |
| 11    | JB Frankel       |   | 19:07 | 1-6      | 1-5  | 0-0 | 2  | 0   | 2   | 1  | 0   | 3  | 1  | 0  | 1   | 0   | 0   | -10 | 3PT%                | 9-22      | 40.9%       |
| 20    | Ryan Williams    |   | 01:22 | 0-0      | 0-0  | 0-0 | 0  | 0   | 0   | 0  | 0   | 0  | 0  | 0  | 0   | 0   | 0   | -1  | FT%                 | 3-4       | 75.0%       |
| 30    | Sam Thomson      |   | 04:54 | 0-0      | 0-0  | 0-0 | 0  | 0   | 0   | 0  | 0   | 0  | 0  | 0  | 0   | 0   | 0   | -9  | Dead                | Ball Rebo | ounds: 0, 1 |
| Tear  | n                |   |       |          |      |     | 2  | 1   | 3   |    |     | 0  |    | 1  |     |     |     |     |                     |           |             |
| Tota  | ls               |   |       | 24-47    | 9-22 | 3-4 | 7  | 18  | 25  | 19 | 13  | 60 | 15 | 22 | 3   | 1   | 1   | -25 |                     |           |             |

| North | western - 85      |   | Re    | cord: 10 | -3   |       |    |     |     |    |     |    |    |    |     |     |     |     |                     |           |      |
|-------|-------------------|---|-------|----------|------|-------|----|-----|-----|----|-----|----|----|----|-----|-----|-----|-----|---------------------|-----------|------|
|       |                   |   |       | FG       | 3P   | FT    | Re | bou | nds | Fo | uls | Ŧ  |    | то | ОТ. | Blo | cks |     | Shootii             | ng By Pe  | erio |
| NO.   | Name              |   | Min   | M-A      | M-A  | M-A   | OR | DR  | TOT | PF | FD  | IP | AS | 10 | 51  | BS  | BA  | +/- | 1st FG%             | 10-25     | 4    |
| 2     | Nick Martinelli   | F | 33:37 | 6-13     | 1-5  | 3-6   | 1  | 1   | 2   | 2  | 6   | 16 | 1  | 3  | 0   | 0   | 0   | 21  | 3PT%                | 5-15      | 3    |
| 34    | Matthew Nicholson | C | 24:23 | 3-5      | 0-0  | 1-2   | 4  | 2   | 6   | 1  | 1   | 7  | 0  | 0  | 1   | 1   | 0   | 20  | FT%                 | 10-12     | 8    |
| 1     | Jalen Leach       | G | 32:32 | 4-8      | 3-5  | 0-0   | 0  | 0   | 0   | 2  | 2   | 11 | 4  | 2  | 2   | 0   | 0   | 29  | 2 <sup>nd</sup> FG% | 20-31     | 6    |
| 3     | Ty Berry          | G | 32:03 | 8-10     | 5-7  | 2-2   | 2  | 1   | 3   | 2  | 1   | 23 | 2  | 0  | 3   | 0   | 0   | 19  | 3PT%                | 4-10      | 40   |
| 13    | Brooks Barnhizer  | G | 39:17 | 7-13     | 0-3  | 8-10  | 0  | 10  | 10  | 0  | 7   | 22 | 7  | 0  | 5   | 0   | 1   | 23  | FT%                 | 6-10      |      |
| 20    | Justin Mullins    |   | 16:14 | 1-3      | 0-2  | 2-2   | 1  | 1   | 2   | 3  | 2   | 4  | 3  | 0  | 4   | 0   | 0   | 6   | GM FG%              | 30-56     | 5    |
| 33    | Luke Hunger       |   | 15:37 | 0-3      | 0-3  | 0-0   | 0  | 2   | 2   | 1  | 0   | 0  | 0  | 1  | 0   | 0   | 0   | 5   | 3PT%                | 9-25      | 3    |
| 24    | K.J. Windham      |   | 02:47 | 0-0      | 0-0  | 0-0   | 0  | 0   | 0   | 2  | 0   | 0  | 0  | 0  | 0   | 0   | 0   | 0   | FT%                 | 16-22     | 72   |
| 44    | Angelo Ciaravino  |   | 02:47 | 1-1      | 0-0  | 0-0   | 0  | 0   | 0   | 0  | 0   | 2  | 0  | 0  | 0   | 0   | 0   | 0   | Dead                | Ball Rebo | ound |
| 43    | Blake Smith       |   | 00:43 | 0-0      | 0-0  | 0-0   | 0  | 0   | 0   | 0  | 0   | 0  | 0  | 0  | 0   | 0   | 0   | 2   |                     |           |      |
| Tear  | n                 |   |       |          |      |       | 2  | 0   | 2   |    |     | 0  |    | 0  |     |     |     |     |                     |           |      |
| Tota  | ls                |   |       | 30-56    | 9-25 | 16-22 | 10 | 17  | 27  | 13 | 19  | 85 | 17 | 6  | 15  | 1   | 1   | 25  |                     |           |      |

|                  |              |                           |               |    |    |        | Tec    | hnical  | Fouls::N | 0 |
|------------------|--------------|---------------------------|---------------|----|----|--------|--------|---------|----------|---|
|                  | NE           | NW                        | Points from   | NE | NW | Dorio  | d by E | ariad ( | Scorina  |   |
| Biggest lead     | - ( /        | 25 (2 <sup>nd</sup> 2:50) | Turriovers    | 5  | 34 | 1 6110 | 1st    | 2nd     | TOT      |   |
| Best Scoring Run | 9(1st 15:12) | 10(2 <sup>nd</sup> 13:13) | Paint         | 24 | 36 |        |        |         |          |   |
| Lead Changes     | :            | 3                         | Second Chance | 11 | 10 | NE     | 33     | 27      | 60       |   |
| Times Tied       |              | 2                         | Fast Breaks   | 4  | 24 | NW     | 35     | 50      | 85       |   |
| Time with Lead   | 16:20        | 22:03                     | Bench         | 7  | 6  | NVV    | 35     | 50      | 85       |   |

### **GAME 14: 1/2/2025 PENN STATE 84, NORTHWESTERN 80**



Official Basketball Box Score - Final Northwestern at Penn St.

Officials: Paul Szelc, Earl Walton, Will Howard

| North | western - 80      |   | Re    | cord: 10 | -4 (1-2 | )     |    |     |      |    |     |     |    |     |      |      |      |     |
|-------|-------------------|---|-------|----------|---------|-------|----|-----|------|----|-----|-----|----|-----|------|------|------|-----|
|       |                   |   |       | FG       | 3P      | FT    | Re | bou | ınds | Fo | uls | TP  | 40 | то  | от   | Blo  | cks  | +/- |
| NO.   | Name              |   | Min   | M-A      | M-A     | M-A   | OR | DR  | TOT  | PF | FD  | 115 | AS | 10  | 31   | BS   | BA   | +/- |
| 2     | Nick Martinelli   | F | 38:41 | 5-13     | 0-3     | 8-10  | 2  | 3   | 5    | 2  | 6   | 18  | 2  | 3   | 1    | 0    | 3    | -5  |
| 34    | Matthew Nicholson | С | 25:33 | 2-4      | 0-0     | 2-3   | 3  | 4   | 7    | 3  | 2   | 6   | 1  | 1   | 1    | 2    | 0    | 1   |
| 1     | Jalen Leach       | G | 24:18 | 2-5      | 0-2     | 4-4   | 2  | 0   | 2    | 4  | 1   | 8   | 3  | 5   | 3    | 0    | 1    | -6  |
| 3     | Ty Berry          | G | 14:13 | 1-6      | 1-6     | 0-0   | 0  | 1   | 1    | 4  | 0   | 3   | 1  | 0   | 0    | 0    | 0    | -8  |
| 13    | Brooks Barnhizer  | G | 36:05 | 8-16     | 1-2     | 3-3   | 5  | 6   | 11   | 4  | 4   | 20  | 8  | 4   | 3    | 1    | 1    | -6  |
| 20    | Justin Mullins    |   | 18:06 | 3-5      | 0-1     | 1-1   | 0  | 0   | 0    | 4  | 1   | 7   | 1  | 0   | 0    | 0    | 0    | 12  |
| 24    | K.J. Windham      |   | 20:32 | 3-5      | 2-4     | 0-0   | 1  | 0   | 1    | 2  | 2   | 8   | 2  | 1   | 0    | 1    | 0    | -5  |
| 33    | Luke Hunger       |   | 13:23 | 1-2      | 0-0     | 0-0   | 0  | 1   | 1    | 3  | 0   | 2   | 1  | 1   | 0    | 0    | 0    | -8  |
| 44    | Angelo Ciaravino  |   | 09:08 | 3-5      | 2-4     | 0-0   | 0  | 1   | 1    | 4  | 0   | 8   | 0  | 0   | 1    | 0    | 0    | 5   |
| Tear  | n                 |   |       |          |         |       | 3  | 1   | 4    |    |     | 0   |    | 1   |      |      |      |     |
| Tota  | ls                |   |       | 28-61    | 6-22    | 18-21 | 16 | 17  | 33   | 30 | 16  | 80  | 19 | 16  | 9    | 4    | 5    | -4  |
|       |                   |   |       |          |         |       | •  |     |      |    |     |     | Te | chn | ical | Foul | s::N | ONE |

|   | Shootii             | ng By Pe  | riod       |
|---|---------------------|-----------|------------|
| 1 | 1 <sup>st</sup> FG% | 12-28     | 42.9%      |
| 1 | 3PT%                | 4-15      | 26.7%      |
| ı | FT%                 | 6-7       | 85.7%      |
| ı | 2 <sup>nd</sup> FG% | 16-33     | 48.5%      |
| ı | 3PT%                | 2-7       | 28.6%      |
| ı | FT%                 | 12-14     | 85.7%      |
|   | GM FG%              | 28-61     | 45.9%      |
| Т | 3PT%                | 6-22      | 27.3%      |
| ı | FT%                 | 18-21     | 85.7%      |
| ı | Dead                | Ball Rebo | unds: 1, 0 |
| 7 |                     |           |            |

|      |                          |       | FG  | 3P  | FT    | Re | bou | nds | Fo | uls | Ŧ  |    | то |    | Blo | cks | +/- |
|------|--------------------------|-------|-----|-----|-------|----|-----|-----|----|-----|----|----|----|----|-----|-----|-----|
| NO.  | Name                     | Min   | M-A | M-A | M-A   | OR | DR  | TOT | PF | FD  | IP | AS | 10 | 51 | BS  | ВА  | +/  |
| 14   | Yanic Konan Niederhauser | 28:14 | 3-7 | 0-0 | 3-5   | 3  | 6   | 9   | 1  | 3   | 9  | 1  | 2  | 0  | 3   | 0   | 5   |
| 24   | Zach Hicks               | 26:44 | 5-8 | 3-6 | 7-9   | 1  | 2   | 3   | 3  | 5   | 20 | 1  | 0  | 0  | 0   | 1   | 3   |
| 1    | Ace Baldwin Jr. 0        | 40:00 | 1-7 | 0-4 | 15-16 | 1  | 0   | 1   | 1  | 8   | 17 | 7  | 6  | 5  | 0   | 1   | 4   |
| 4    | Freddie Dilione V        | 26:18 | 5-9 | 0-2 | 0-0   | 0  | 2   | 2   | 3  | 2   | 10 | 2  | 3  | 2  | 1   | 0   | -   |
| 5    | Puff Johnson (           | 20:49 | 2-3 | 0-1 | 7-8   | 2  | 1   | 3   | 4  | 6   | 11 | 0  | 1  | 1  | 0   | 0   | -3  |
| 2    | D'Marco Dunn             | 24:45 | 3-6 | 1-2 | 1-1   | 1  | 3   | 4   | 1  | 1   | 8  | 0  | 1  | 0  | 1   | 1   | 1   |
| 3    | Nick Kern                | 23:05 | 3-4 | 0-0 | 3-4   | 0  | 4   | 4   | 4  | 4   | 9  | 2  | 2  | 1  | 0   | 1   | -2  |
| 8    | Miles Goodman            | 09:23 | 0-0 | 0-0 | 0-2   | 0  | 1   | 1   | 0  | 1   | 0  | 0  | 1  | 0  | 0   | 0   | 6   |
| 0    | Jahvin Carter            | 00:41 | 0-0 | 0-0 | 0-0   | 0  | 0   | 0   | 0  | 0   | 0  | 0  | 0  | 0  | 0   | 0   | -2  |
| ear  | n                        |       | 1   | 0   | 1     |    |     | 0   |    | 1   |    |    |    |    |     |     |     |
| Γota | ls                       | 36-45 | 9   | 19  | 28    | 17 | 30  | 84  | 13 | 17  | 9  | 5  | 4  | 4  |     |     |     |

| Shoot               | ing By Pe | eriod       |
|---------------------|-----------|-------------|
| 1 <sup>st</sup> FG% | 11-21     | 52.4%       |
| 3PT%                | 2-6       | 33.3%       |
| FT%                 | 13-17     | 76.5%       |
| 2 <sup>nd</sup> FG% | 11-23     | 47.8%       |
| 3PT%                | 2-9       | 22.2%       |
| FT%                 | 23-28     | 82.1%       |
| GM FG%              | 22-44     | 50.0%       |
| 3PT%                | 4-15      | 26.7%       |
| FT%                 | 36-45     | 80.0%       |
| Dead                | Ball Rebo | ounds: 5, 0 |

| U | Period | by P | eriod S | coring |
|---|--------|------|---------|--------|
| В |        | 1st  | 2nd     | TOT    |
| ŝ | NU     | 34   | 46      | 80     |

|                  |                          |                           |               |      |     | recr   | ınıcaı | Fours: | Dillone | V 1 |
|------------------|--------------------------|---------------------------|---------------|------|-----|--------|--------|--------|---------|-----|
|                  | NU                       | PSU                       | Points from   | MILI | PSU |        |        |        |         |     |
| Biggest lead     | 5 (1 <sup>st</sup> 8:20) | 8 (1 <sup>st</sup> 16:54) | Turnovers     | 19   | 18  | Period |        |        |         | ı   |
| Best Scoring Run | - , ,                    | ,                         | Paint         | 38   | 36  |        | 1st    | 2nd    | TOT     |     |
|                  | - , , ,                  | - 1 - 7                   |               |      |     | NU     | 34     | 46     | 80      | ı   |
| Lead Changes     | 1                        | 14                        | Second Chance |      | 15  |        |        |        |         | ı   |
| Times Tied       | 1                        | 1                         | Fast Breaks   | 10   | 16  | PSU    | 37     | 47     | 84      | ı   |
| Time with Lead   | 09:57                    | 25:12                     | Bench         | 25   | 17  | 130    | 37     | 47     | 04      | ı   |

### **GAME 15: 1/5/2025** #20 PURDUE 79, NORTHWESTERN 61



Northwestern at Purdue 01/05/25 Mackey Arena, West Lafayette 2024-25 Men's Basketball

|       |                   |   |       |          |         |      |    |     |      |    |     |    |    |    |     |     |     |     | y Ogesty, mich      |           |             |
|-------|-------------------|---|-------|----------|---------|------|----|-----|------|----|-----|----|----|----|-----|-----|-----|-----|---------------------|-----------|-------------|
| North | western - 61      |   | Re    | cord: 10 | -5 (1-3 | )    |    |     |      |    |     |    |    |    |     |     |     |     |                     |           |             |
|       |                   |   |       | FG       | 3P      | FT   | Re | bou | ınds | Fo | uls | TP | •  | то | 0.7 | Blo | cks | +/- | Shootii             | ng By Pe  | eriod       |
| NO.   | Name              |   | Min   | M-A      | M-A     | M-A  | OR | DR  | TOT  | PF | FD  | IP | AS | 10 | 51  | BS  | BA  | +/- | 1st FG%             | 7-28      | 25.0%       |
| 2     | Nick Martinelli   | F | 34:54 | 2-8      | 0-2     | 6-7  | 2  | 3   | 5    | 1  | 6   | 10 | 2  | 2  | 1   | 0   | 0   | -14 | 3PT%                | 2-14      | 14.3%       |
| 34    | Matthew Nicholson | С | 12:34 | 0-1      | 0-0     | 0-0  | 1  | 0   | 1    | 1  | 0   | 0  | 1  | 1  | 0   | 0   | 0   | -15 | FT%                 | 2-4       | 50%         |
| 1     | Jalen Leach       | G | 21:54 | 4-8      | 3-7     | 0-2  | 0  | 1   | 1    | 2  | 2   | 11 | 2  | 0  | 1   | 0   | 1   | -22 | 2 <sup>nd</sup> FG% | 16-32     | 50.0%       |
| 3     | Ty Berry          | G | 12:31 | 0-3      | 0-1     | 0-0  | 0  | 1   | 1    | 1  | 1   | 0  | 0  | 0  | 1   | 0   | 0   | -17 | 3PT%                | 5-11      | 45.5%       |
| 13    | Brooks Barnhizer  | G | 34:27 | 4-15     | 1-4     | 2-2  | 2  | 6   | 8    | 2  | 3   | 11 | 5  | 8  | 1   | 3   | 1   | -22 | FT%                 | 6-8       | 75%         |
| 33    | Luke Hunger       |   | 17:06 | 1-3      | 0-1     | 0-0  | 3  | 0   | 3    | 3  | 0   | 2  | 2  | 0  | 0   | 0   | 0   | -8  | GM FG%              | 23-60     | 38.3%       |
| 20    | Justin Mullins    |   | 14:49 | 1-2      | 0-1     | 0-0  | 0  | 1   | 1    | 1  | 0   | 2  | 1  | 0  | 0   | 0   | 0   | -9  | 3PT%                | 7-25      | 28.0%       |
| 24    | K.J. Windham      |   | 18:34 | 2-5      | 0-2     | 0-0  | 0  | 0   | 0    | 2  | 0   | 4  | 0  | 0  | 1   | 0   | 0   | 6   | FT%                 | 8-12      | 66.7%       |
| 44    | Angelo Ciaravino  |   | 20:33 | 8-14     | 3-7     | 0-1  | 2  | 2   | 4    | 3  | 1   | 19 | 0  | 2  | 1   | 0   | 0   | 2   | Dead                | Ball Rebo | ounds: 1, 0 |
| 43    | Blake Smith       |   | 00:27 | 0-0      | 0-0     | 0-0  | 0  | 1   | 1    | 0  | 0   | 0  | 0  | 0  | 0   | 0   | 0   | 0   |                     |           |             |
| 5     | Keenan Fitzmorris |   | 08:47 | 0-0      | 0-0     | 0-0  | 0  | 0   | 0    | 1  | 1   | 0  | 1  | 0  | 1   | 2   | 0   | 8   |                     |           |             |
| 4     | Blake Barkley     |   | 03:05 | 1-1      | 0-0     | 0-0  | 0  | 0   | 0    | 0  | 0   | 2  | 0  | 0  | 0   | 0   | 0   | 1   |                     |           |             |
| 54    | Gus Hurlburt      |   | 00:20 | 0-0      | 0-0     | 0-0  | 0  | 0   | 0    | 0  | 0   | 0  | 0  | 0  | 0   | 0   | 0   | 0   |                     |           |             |
| Tear  | n                 |   | •     | •        |         | •    | 3  | 3   | 6    |    |     | 0  |    | 0  |     |     |     |     |                     |           |             |
| Tota  | ls                |   |       | 23-60    | 7-25    | 8-12 | 13 | 18  | 31   | 17 | 14  | 61 | 14 | 13 | 7   | 5   | 2   | -18 |                     |           |             |

| urau | ıe - 79           |   | не    | cord: 11 |      |       | _  |     |     | _  |     | _  | _  | _  | _  | _   |     |     |
|------|-------------------|---|-------|----------|------|-------|----|-----|-----|----|-----|----|----|----|----|-----|-----|-----|
|      |                   |   |       | FG       | 3P   | FT    | Re | bou | nds | Fo | uls | TP | 46 | то | ет | Blo | cks | +/- |
| NO.  | Name              |   | Min   | M-A      | M-A  | M-A   | OR | DR  | TOT | PF | FD  |    |    | .0 | 31 | BS  | BA  | Ψ/  |
| 1    | Caleb Furst       | F | 25:04 | 2-4      | 0-0  | 1-2   | 1  | 5   | 6   | 1  | 1   | 5  | 1  | 0  | 1  | 0   | 1   | 22  |
| 4    | Trey Kaufman-Renn | F | 28:10 | 6-10     | 0-0  | 0-0   | 4  | 2   | 6   | 2  | 3   | 12 | 4  | 2  | 1  | 1   | 2   | 20  |
| 0    | C.J. Cox          | G | 22:10 | 4-6      | 2-4  | 2-2   | 3  | 5   | 8   | 0  | 2   | 12 | 1  | 1  | 0  | 0   | 0   | 8   |
| 2    | Fletcher Loyer    | G | 25:09 | 3-7      | 0-1  | 3-3   | 0  | 2   | 2   | 3  | 3   | 9  | 0  | 0  | 1  | 0   | 0   | 12  |
| 3    | Braden Smith      | G | 35:28 | 8-16     | 3-8  | 3-3   | 0  | 6   | 6   | 0  | 4   | 22 | 7  | 5  | 2  | 0   | 1   | 2   |
| 5    | Myles Colvin      |   | 13:47 | 2-5      | 2-4  | 1-2   | 0  | 1   | 1   | 1  | 1   | 7  | 1  | 1  | 1  | 1   | 0   | 16  |
| 23   | Camden Heide      |   | 11:51 | 0-0      | 0-0  | 0-0   | 0  | 0   | 0   | 4  | 0   | 0  | 0  | 0  | 0  | 0   | 0   | -2  |
| 24   | Gicarri Harris    |   | 17:49 | 1-3      | 0-1  | 2-2   | 0  | 2   | 2   | 0  | 1   | 4  | 0  | 1  | 1  | 0   | 0   | 0   |
| 34   | Raleigh Burgess   |   | 10:45 | 2-3      | 1-1  | 1-2   | 0  | 1   | 1   | 1  | 1   | 6  | 0  | 0  | 0  | 0   | 1   | -2  |
| 11   | Brian Waddell     |   | 04:32 | 0-1      | 0-1  | 0-0   | 0  | 0   | 0   | 1  | 0   | 0  | 0  | 1  | 0  | 0   | 0   | -3  |
| 44   | Will Berg         |   | 03:05 | 0-0      | 0-0  | 2-2   | 0  | 1   | 1   | 0  | 1   | 2  | 0  | 0  | 0  | 0   | 0   | -2  |
| 7    | Sam King          |   | 01:05 | 0-0      | 0-0  | 0-0   | 0  | 1   | 1   | 1  | 0   | 0  | 0  | 0  | 0  | 0   | 0   | 0   |
| 9    | Jack Lusk         |   | 01:05 | 0-0      | 0-0  | 0-0   | 0  | 0   | 0   | 0  | 0   | 0  | 0  | 0  | 0  | 0   | 0   | 0   |
| Tear | n                 |   |       |          |      |       | 1  | 1   | 2   |    |     | 0  |    | 0  |    |     |     |     |
| Tota | ls                |   |       | 28-55    | 8-20 | 15-18 | 9  | 27  | 36  | 14 | 17  | 79 | 14 | 11 | 7  | 2   | 5   | 18  |

|                  |               |            |     |               |      |     |    |         | Tech  | nical  | Fouls::1 | 10N |
|------------------|---------------|------------|-----|---------------|------|-----|----|---------|-------|--------|----------|-----|
|                  | NWU           | PUR        |     | Points from   | NWII | PUR | -  | l d l   | D.    | -110   |          | r   |
| Biggest lead     | 0 (48) 00.00) | on conduct | 04) | · omes mom    | _    | _   | P  | erioa i | оу Ре | rioa 5 | coring   |     |
| Diggest lead     | 0 (1**20:00)  | 29 (2 11:  | 21) | Turnovers     | 14   | 21  |    |         | 1st   | 2nd    | TOT      |     |
|                  |               |            |     |               |      |     |    |         | 151   | 2110   | 101      |     |
| Best Scoring Run | 7(2114 8:23)  | 10(1st 5:4 | 2)  | Paint         | 26   | 30  | Η. |         |       |        |          |     |
| Lead Changes     |               | 0          |     | Second Chance | 15   | 13  | П  | NWU     | 18    | 43     | 61       |     |
| Times Tied       |               | 0          |     | Fast Breaks   | 11   | 3   | Г  | PUR     | 41    | 38     | 79       |     |
| Time with Lead   | 00:00         | 39:46      |     | Bench         | 29   | 19  |    | FUR     | *1    | - 38   | 19       |     |

### **GAME 16: 1/12/2025 #16 MICHIGAN STATE 78, NORTHWESTERN 68**



Official Basketball Box Score - Final

Michigan State at Northwestern

01/12/25 Welsh-Ryan Arena, Evanston

2024-25 Men's Basketball

| licni | gan State - 78   |   | nei   | FG    | 3P  |       | n. | h  | a da       | г. | uls |    |    |    |    | DI- | cks |     | Chara               | ng By Pe  |             |
|-------|------------------|---|-------|-------|-----|-------|----|----|------------|----|-----|----|----|----|----|-----|-----|-----|---------------------|-----------|-------------|
| NO.   | Name             |   | Min   |       | M-A |       |    |    | nds<br>TOT | PF |     | TP | AS | то | ST | BS  | BA  | +/- | 1 <sup>st</sup> FG% | 18-29     | 62.1%       |
| 0     | Jaxon Kohler     | F | 21:57 | 4-4   | 0-0 | 0-0   | 4  | 1  | 5          | 3  | 2   | 8  | 5  | 2  | 0  | 1   | 0   | 10  | 3PT%                | 4-6       | 66.7%       |
| 10    | Szymon Zapala    | C | 18:51 | 3-5   | 0-0 | 1-3   | 2  | 3  | 5          | 3  | 3   | 7  | 0  | 0  | 0  | 2   | 1   | 2   | FT%                 | 7-9       | 77.8%       |
| 1     | Jeremy Fears Jr. | G | 27:20 | 4-5   | 1-1 | 3-7   | 0  | 1  | 1          | 1  | 6   | 12 | 8  | 1  | 1  | 0   | 0   | 5   | 2 <sup>nd</sup> FG% | 9-25      | 36.0%       |
| 3     | Jaden Akins      | G | 26:09 | 3-11  | 2-3 | 6-6   | 0  | 1  | 1          | 0  | 4   | 14 | 1  | 1  | 5  | 0   | 2   | -1  | 3PT%                | 0-2       | 0.0%        |
| 5     | Tre Holloman     | G | 20:37 | 3-7   | 0-0 | 2-2   | 0  | 3  | 3          | 4  | 0   | 8  | 1  | 3  | 1  | 0   | 0   | 7   | FT%                 | 13-18     | 72.2%       |
| 11    | Jase Richardson  |   | 24:27 | 4-8   | 1-2 | 4-5   | 0  | 2  | 2          | 1  | 3   | 13 | 1  | 1  | 0  | 0   | 0   | 1   | GM FG%              | 27-54     | 50.0%       |
| 55    | Coen Carr        |   | 15:54 | 1-3   | 0-1 | 0-0   | 0  | 4  | 4          | 2  | 0   | 2  | 0  | 1  | 0  | 1   | 0   | 8   | 3PT%                | 4-8       | 50.0%       |
| 15    | Carson Cooper    |   | 14:12 | 1-4   | 0-0 | 2-2   | 1  | 4  | 5          | 5  | 2   | 4  | 2  | 0  | 0  | 0   | 0   | 10  | FT%                 | 20-27     | 74.1%       |
| 34    | Xavier Booker    |   | 14:43 | 1-1   | 0-0 | 0-0   | 0  | 0  | 0          | 3  | 0   | 2  | 0  | 0  | 0  | 0   | 0   | 1   | Dead                | Ball Rebo | ounds: 6, 0 |
| 8     | Frankie Fidler   |   | 15:50 | 3-6   | 0-1 | 2-2   | 1  | 4  | 5          | 0  | 1   | 8  | 0  | 0  | 1  | 1   | 1   | 7   |                     |           |             |
| Tean  | n                |   |       |       | •   |       | 2  | 4  | 6          |    |     | 0  |    | 2  |    |     |     |     |                     |           |             |
| Tota  | ls               |   |       | 27-54 | 4-8 | 20-27 | 10 | 27 | 37         | 22 | 21  | 78 | 18 | 11 | 8  | 5   | 4   | 10  |                     |           |             |

| I echnical Fouls::NONE |                   |   |       |          |          |       |    |     |     |    |     |    |    |    |    |     |     |     |                     |           |          |
|------------------------|-------------------|---|-------|----------|----------|-------|----|-----|-----|----|-----|----|----|----|----|-----|-----|-----|---------------------|-----------|----------|
| North                  | western - 68      |   | Re    | cord: 10 | 0-6 (1-4 | 1)    |    |     |     |    |     |    |    |    |    |     |     |     |                     |           |          |
|                        |                   |   |       | FG       | 3P       | FT    | Re | bou | nds | Fo | uls | ΤD | AS | то | СТ | Blo | cks | +/- | Shoot               | ing By Pe | riod     |
| NO.                    | Name              |   | Min   | M-A      | M-A      | M-A   | OR | DR  | TOT | PF | FD  | 11 | AS | 10 | 31 | BS  | BA  | +/- | 1st FG%             | 10-31     | 32.3%    |
| 2                      | Nick Martinelli   | F | 37:39 | 8-18     | 2-6      | 9-12  | 2  | 0   | 2   | 2  | 10  | 27 | 1  | 1  | 2  | 1   | -1  | -9  | 3PT%                | 4-15      | 26.7%    |
| 34                     | Matthew Nicholson | С | 20:35 | 3-4      | 0-0      | 1-2   | 3  | 1   | 4   | 2  | 3   | 7  | 0  | 0  | 0  | 0   | 1   | -4  | FT%                 | 4-5       | 80%      |
| 1                      | Jalen Leach       | G | 34:58 | 4-10     | 1-4      | 8-9   | 0  | 5   | 5   | 3  | 5   | 17 | 4  | 2  | 0  | 0   | 2   | 1   | 2 <sup>nd</sup> FG% | 11-28     | 39.3%    |
| 3                      | Ty Berry          | G | 16:22 | 1-4      | 0-3      | 0-0   | 0  | 0   | 0   | 4  | 2   | 2  | 0  | 1  | 2  | 0   | 0   | -11 | 3PT%                | 1-10      | 10.0%    |
| 13                     | Brooks Barnhizer  | G | 37:28 | 2-13     | 0-6      | 0-0   | 3  | 5   | 8   | 2  | 1   | 4  | 3  | 2  | 1  | 2   | 0   | -13 | FT%                 | 17-22     | 77.3%    |
| 5                      | Keenan Fitzmorris |   | 18:14 | 0-0      | 0-0      | 1-2   | 1  | 0   | 1   | 1  | 1   | 1  | 0  | 1  | 0  | 1   | 0   | -3  | GM FG%              | 21-59     | 35.6%    |
| 20                     | Justin Mullins    |   | 16:36 | 0-1      | 0-1      | 0-0   | 2  | 4   | 6   | 2  | 0   | 0  | 2  | 3  | 1  | 0   | 0   | -5  | 3PT%                | 5-25      | 20.0%    |
| 44                     | Angelo Ciaravino  |   | 08:15 | 2-6      | 1-3      | 0-0   | 2  | 1   | 3   | 3  | 0   | 5  | 0  | 0  | 0  | 0   | 1   | -5  | FT%                 | 21-27     | 77.8%    |
| 24                     | K.J. Windham      |   | 09:48 | 1-3      | 1-2      | 2-2   | 0  | 0   | 0   | 1  | 0   | 5  | 0  | 1  | 0  | 0   | 0   | 0   | Dead                | Ball Rebo | unds: 3, |
| 43                     | Blake Smith       |   | 00:05 | 0-0      | 0-0      | 0-0   | 0  | 0   | 0   | 1  | 0   | 0  | 0  | 0  | 0  | 0   | 0   | -1  |                     |           |          |
| Tea                    | n                 |   |       |          |          |       | 1  | 0   | 1   |    |     | 0  |    | 1  |    |     |     |     |                     |           |          |
| Tota                   | ıls               |   |       | 21-59    | 5-25     | 21-27 | 14 | 16  | 30  | 22 | 22  | 68 | 10 | 12 | 6  | 4   | 5   | -10 |                     |           |          |

| Period | by Pe | eriod S | coring |  |
|--------|-------|---------|--------|--|
|        | 1st   | 2nd     | TOT    |  |

|                  | MSU  | NU                        |               |     |    |        |       |         |        |
|------------------|--|---------------------------|---------------|-----|----|--------|-------|---------|--------|
| Biggest lead     | 00 (18) 0 (1)  | _                         |               | MSU |    | Period | by Pe | eriod S | coring |
|                  | - ( /  | 5 (1 <sup>st</sup> 14:54) | Turnovers     | 18  | 12 |        | 1st   | 2nd     | TOT    |
| Best Scoring Run | Run 14(1 <sup>st</sup> 8:13) 6(1 <sup>st</sup> 0:42) |                           | Paint         | 36  | 26 |        |       |         |        |
| Lead Changes     |  | 3                         | Second Chance | 7   | 14 | MSU    | 4/    | 31      | 78     |
| Times Tied       |  | 2                         | Fast Breaks   | 4   | 5  | NU     | 28    | 40      | 68     |
| Time with Lead   | 33:30  | 05:49                     | Bench         | 29  | 11 | NU     | 28    | 40      | 68     |

### **GAME 17: 1/16/2025 NORTHWESTERN 76, MARYLAND 74 (OT)**



Maryland at Northwestern

55.6% 33.3% 71.4% 40.7% 37.5% 50.0% 0.0% 100% 48.3% 31.6%

| Officials: Jason Philips, Amy Bonner, Mike Littlewoo |
|--|
|--|

| laryl | and - 74             |   | Re    | cord: 13 | 3-5 (3-4 | 1)    |    |     |      |    |     |     |    |    |    |     |       |     |                     |           |       |
|-------|----------------------|---|-------|----------|----------|-------|----|-----|------|----|-----|-----|----|----|----|-----|-------|-----|---------------------|-----------|-------|
|       |                      |   |       | FG       | 3P       | FT    | Re | bou | ınds | Fo | uls | ΤD  | 40 | то | от | Blo | cks   | +/- | Shoot               | ing By Pe | riod  |
| NO.   | Name                 |   | Min   | M-A      | M-A      | M-A   | OR | DR  | TOT  | PF | FD  | 11- | АЗ | 10 | 31 | BS  | BA    | +/- | 1st FG%             | 11-24     | 45.8  |
| 9     | Selton Miguel        | F | 35:31 | 2-9      | 0-4      | 0-0   | 0  | 4   | 4    | 0  | 0   | 4   | 3  | 1  | 1  | 0   | 2     | 1   | 3PT%                | 4-9       | 44.4  |
| 10    | Julian Reese         | F | 38:09 | 5-13     | 0-0      | 13-14 | 2  | 5   | 7    | 3  | 7   | 23  | 0  | 3  | 0  | 2   | 1     | -2  | FT%                 | 11-11     | 100   |
| 25    | Derik Queen          | С | 33:02 | 4-9      | 0-0      | 1-1   | 5  | 9   | 14   | 4  | 4   | 9   | 1  | 5  | 0  | 1   | 1     | 9   | 2 <sup>nd</sup> FG% | 11-33     | 33.3  |
| 0     | Ja'Kobi Gillespie    | G | 39:31 | 5-15     | 2-6      | 2-2   | 0  | 2   | 2    | 1  | 3   | 14  | 4  | 2  | 3  | 0   | 2     | -9  | 3PT%                | 2-9       | 22.2  |
| 1     | Rodney Rice          | G | 28:27 | 3-9      | 2-5      | 2-2   | 1  | 1   | 2    | 5  | 2   | 10  | 1  | 2  | 0  | 0   | 1     | 1   | FT%                 | 7-9       | 77.8  |
| 5     | DeShawn Harris-Smith |   | 14:47 | 1-2      | 0-1      | 0-0   | 0  | 1   | 1    | 1  | 0   | 2   | 0  | 0  | 1  | 0   | 0     | -10 | :OTFG%              | 2-6       | 33.3  |
| 6     | Tafara Gapare        |   | 13:26 | 3-5      | 2-4      | 1-1   | 0  | 1   | 1    | 0  | 1   | 9   | 0  | 0  | 0  | 0   | 0     | -10 | 3PT%                | 0-2       | 0.0   |
| 8     | Jayhlon Young        |   | 19:40 | 1-1      | 0-0      | 1-2   | 0  | 1   | 1    | 1  | 1   | 3   | 3  | 1  | 2  | 0   | 0     | 8   | FT%                 | 2-2       | 100   |
| 22    | Jordan Geronimo      |   | 02:27 | 0-0      | 0-0      | 0-0   | 0  | 1   | 1    | 0  | 0   | 0   | 0  | 0  | 0  | 0   | 0     | 2   | GM FG%              | 24-63     | 38.1  |
| Tear  | n                    |   |       |          |          |       | 5  | 1   | 6    |    |     | 0   |    | 2  |    |     |       |     | 3PT%                | 6-20      | 30.0  |
| Tota  | ls                   |   |       | 24-63    | 6-20     | 20-22 | 13 | 26  | 39   | 15 | 18  | 74  | 12 | 16 | 7  | 3   | 7     | -2  | FT%                 | 20-22     | 90.9  |
| _     |                      |   |       |          |          |       | _  |     |      | _  |     |     | -  |    |    | F   | I N I | ONE | Dead                | Ball Rebo | unds: |

| North | western - 76      |   | Re    | cord: 1 | 1-6 (2-4 | 1)    |    |      |      |    |     |    |    |    |    |     |     |     |                     |            |
|-------|-------------------|---|-------|---------|----------|-------|----|------|------|----|-----|----|----|----|----|-----|-----|-----|---------------------|------------|
|       |                   |   |       | FG      | 3P       | FT    | Re | ebou | ınds | Fo | uls | ΤP |    | то | ОТ | Blo | cks |     | Shooti              | ng By Per  |
| NO.   | . Name            |   | Min   | M-A     | M-A      | M-A   | OR | DR   | TOT  | PF | FD  | IP | AS | 10 | 51 | BS  | BA  | +/- | 1st FG%             | 15-27      |
| 2     | Nick Martinelli   | F | 45:00 | 9-14    | 1-2      | 3-4   | 0  | 3    | 3    | 3  | 3   | 22 | 3  | 5  | 0  | 1   | 0   | 2   | 3PT%                | 3-9        |
| 34    | Matthew Nicholson | С | 21:32 | 2-3     | 0-0      | 1-4   | 2  | 5    | 7    | 4  | 2   | 5  | 0  | 0  | 0  | 0   | -1  | 2   | FT%                 | 5-7        |
| 1     | Jalen Leach       | G | 39:42 | 3-8     | 0-1      | 2-3   | 1  | 3    | 4    | 4  | 3   | 8  | 6  | 1  | 1  | 1   | 0   | 5   | 2 <sup>nd</sup> FG% | 11-27      |
| 13    | Brooks Barnhizer  | G | 42:34 | 8-17    | 1-4      | 3-5   | 1  | 9    | 10   | 1  | 3   | 20 | 5  | 5  | 2  | 2   | -1  | 5   | 3PT%                | 3-8        |
| 44    | Angelo Ciaravino  | G | 16:14 | 1-3     | 0-2      | 1-1   | 0  | 0    | 0    | 1  | 1   | 3  | 1  | 1  | 0  | 0   | 0   | -2  | FT%                 | 5-10       |
| 5     | Keenan Fitzmorris |   | 18:46 | 0-0     | 0-0      | 0-0   | 2  | 0    | 2    | 2  | 0   | 0  | 0  | 0  | 0  | 3   | 0   | 4   | :OTFG%              | 3-6        |
| 3     | Ty Berry          |   | 32:34 | 5-13    | 3-8      | 2-2   | 1  | 2    | 3    | 1  | 3   | 15 | 2  | 1  | 0  | 0   | 1   | 0   | 3PT%                | 0-2        |
| 24    | K.J. Windham      |   | 06:18 | 1-2     | 1-2      | 0-0   | 0  | 0    | 0    | 0  | 0   | 3  | 0  | 0  | 0  | 0   | 0   | -4  | FT%                 | 2-2        |
| 4     | Blake Barkley     |   | 02:14 | 0-0     | 0-0      | 0-0   | 0  | 0    | 0    | 2  | 0   | 0  | 0  | 0  | 0  | 0   | 0   | 0   | GM FG%              | 29-60      |
| 43    | Blake Smith       |   | 00:06 | 0-0     | 0-0      | 0-0   | 0  | 0    | 0    | 0  | 0   | 0  | 0  | 0  | 0  | 0   | 0   | -2  | 3PT%                | 6-19       |
| Tea   | m                 |   |       |         |          |       | 2  | 2    | 4    |    |     | 0  |    | 0  |    |     |     |     | FT%                 | 12-19      |
| Tota  | ale.              |   |       | 20.60   | 6 10     | 12.10 | 0  | 24   | 22   | 10 | 15  | 76 | 17 | 12 | 2  | 7   | 2   | 2   | Dood                | Pall Pahai |

|      | шмг               |   |       |       |      |       |   |    | Te | chn | ical | Foul | s::N | ONE |   |   |   |    |
|------|-------------------|---|-------|-------|------|-------|---|----|----|-----|------|------|------|-----|---|---|---|----|
| Tota | ıls               |   |       | 29-60 | 6-19 | 12-19 | 9 | 24 | 33 | 18  | 15   | 76   | 17   | 13  | 3 | 7 | 3 | 2  |
| Tear | n                 |   |       |       |      |       | 2 | 2  | 4  |     |      | 0    |      | 0   |   |   |   |    |
| 43   | Blake Smith       |   | 00:06 | 0-0   | 0-0  | 0-0   | 0 | 0  | 0  | 0   | 0    | 0    | 0    | 0   | 0 | 0 | 0 | -2 |
| 4    | Blake Barkley     |   | 02:14 | 0-0   | 0-0  | 0-0   | 0 | 0  | 0  | 2   | 0    | 0    | 0    | 0   | 0 | 0 | 0 | 0  |
| 24   | K.J. Windham      |   | 06:18 | 1-2   | 1-2  | 0-0   | 0 | 0  | 0  | 0   | 0    | 3    | 0    | 0   | 0 | 0 | 0 | -4 |
| 3    | Ty Berry          |   | 32:34 | 5-13  | 3-8  | 2-2   | 1 | 2  | 3  | 1   | 3    | 15   | 2    | 1   | 0 | 0 | 1 | 0  |
| 5    | Keenan Fitzmorris |   | 18:46 | 0-0   | 0-0  | 0-0   | 2 | 0  | 2  | 2   | 0    | 0    | 0    | 0   | 0 | 3 | 0 | 4  |
| 44   | Angelo Ciaravino  | G | 16:14 | 1-3   | 0-2  | 1-1   | 0 | 0  | 0  | 1   | 1    | 3    | 1    | 1   | 0 | 0 | 0 | -2 |
|      |                   |   |       |       |      |       |   |    |    |     |      |      |      |     |   |   |   |    |

|                  | UMD                        | NU                         | Points fr |
|------------------|----------------------------|----------------------------|-----------|
| Biggest lead     | 6 (1st 11:33)              | 10 (2 <sup>nd</sup> 10:56) | Turnove   |
| Best Scoring Run | 8(1 <sup>st OT</sup> 4:38) | 13(2 <sup>nd</sup> 10:56)  | Paint     |
| Lead Changes     | 1                          | 5                          | Second    |
| Times Tied       | 1                          | 6                          | Fast Bre  |
| Time with Lead   | 14:25                      | 22:10                      | Bench     |

| oints from   | UMD | NU | Period | d by | Perio | od Sc | oring |
|--------------|-----|----|--------|------|-------|-------|-------|
| urnovers     | 7   | 19 |        | 1st  | 2nd   | OT1   | TOT   |
| aint         | 30  | 40 | UMD    | -    |       |       | ٠.    |
| econd Chance | 13  | 11 | UMD    | 3/   | 31    | ь     | 74    |
| ast Breaks   | 11  | 5  | NU     | 38   | 00    | ۰     | 76    |
| ench         | 14  | 18 | NU     | 38   | 30    | 8     | 76    |
|              |     |    |        |      |       |       |       |

### **GAME 18: 1/19/2025 #20 MICHIGAN 80, NORTHWESTERN 76 (OT)**



Northwestern at Michigan

Officials: Terry Oglesby, Deldre Carr, Owen Shortt

| North | western - 76      |   | Re    | cord: 11 | -7 (2-5 | )     |    |     |     |    |     |    |    |    |    |     |     |     |                     |           |            |
|-------|-------------------|---|-------|----------|---------|-------|----|-----|-----|----|-----|----|----|----|----|-----|-----|-----|---------------------|-----------|------------|
|       |                   |   |       | FG       | 3P      | FT    | Re | bou | nds | Fo | uls | τn | •  | то | ОТ | Blo | cks |     | Shooti              | ng By Pe  | eriod      |
| NO.   | Name              |   | Min   | M-A      | M-A     | M-A   | OR | DR  | TOT | PF | FD  | IP | AS | 10 | 51 | BS  | BA  | +/- | 1st FG%             | 13-27     | 48.1%      |
| 2     | Nick Martinelli   | F | 44:59 | 5-17     | 1-3     | 9-12  | 2  | 4   | 6   | 3  | 10  | 20 | 0  | 4  | 0  | 0   | 3   | -3  | 3PT%                | 3-12      | 25.0%      |
| 34    | Matthew Nicholson | С | 30:08 | 0-1      | 0-0     | 4-6   | 4  | 12  | 16  | 3  | 3   | 4  | 1  | 0  | 1  | 1   | 0   | -2  | FT%                 | 6-6       | 100%       |
| 1     | Jalen Leach       | G | 26:47 | 8-12     | 3-5     | 0-0   | 1  | 0   | 1   | 3  | 2   | 19 | 5  | 3  | 0  | 0   | 0   | 5   | 2 <sup>nd</sup> FG% | 10-26     | 38.5%      |
| 13    | Brooks Barnhizer  | G | 42:12 | 5-14     | 1-5     | 10-13 | 2  | 6   | 8   | 4  | 7   | 21 | 1  | 5  | 0  | 0   | 1   | -2  | 3PT%                | 4-9       | 44.4%      |
| 44    | Angelo Ciaravino  | G | 21:57 | 0-1      | 0-0     | 0-0   | 1  | 1   | 2   | 1  | 0   | 0  | 0  | 0  | 0  | 0   | 1   | 0   | FT%                 | 6-10      | 60%        |
| 3     | Ty Berry          |   | 37:32 | 5-12     | 2-8     | 0-0   | 0  | 7   | 7   | 3  | 0   | 12 | 0  | 0  | 5  | 0   | 0   | -5  | :OTFG%              | 0-5       | 0.0%       |
| 5     | Keenan Fitzmorris |   | 06:59 | 0-0      | 0-0     | 0-0   | 0  | 0   | 0   | 4  | 0   | 0  | 0  | 0  | 0  | 2   | 0   | 0   | 3PT%                | 0-1       | 0.0%       |
| 24    | K.J. Windham      |   | 06:36 | 0-1      | 0-1     | 0-0   | 0  | 0   | 0   | 1  | 0   | 0  | 0  | 0  | 1  | 0   | 0   | -8  | FT%                 | 11-15     | 73.3%      |
| 4     | Blake Barkley     |   | 00:26 | 0-0      | 0-0     | 0-0   | 0  | 0   | 0   | 1  | 0   | 0  | 0  | 0  | 0  | 0   | 0   | -2  | GM FG%              | 23-58     | 39.7%      |
| 43    | Blake Smith       |   | 07:18 | 0-0      | 0-0     | 0-0   | 0  | 0   | 0   | 1  | 0   | 0  | 0  | 0  | 0  | 0   | 0   | -3  | 3PT%                | 7-22      | 31.8%      |
| 20    | Justin Mullins    |   | 00:05 | 0-0      | 0-0     | 0-0   | 0  | 0   | 0   | 0  | 0   | 0  | 0  | 0  | 0  | 0   | 0   | 0   | FT%                 | 23-31     | 74.2%      |
| Tear  | n                 |   |       |          |         |       | 1  | 0   | 1   |    |     | 0  |    | 2  |    |     |     |     | Dead                | Ball Rebo | unds: 6, 1 |
| Tota  | ıls               |   |       | 23-58    | 7-22    | 23-31 | 11 | 30  | 41  | 24 | 22  | 76 | 7  | 14 | 7  | 3   | 5   | -4  |                     |           |            |

Technical Fouls::NONE

| Michi | gan - 80         |   | Re    | cord: 14 | I-4 (6-1 | )     |    |     |      |    |     |    |    |      |      |      |      |     | _                   |            |
|-------|------------------|---|-------|----------|----------|-------|----|-----|------|----|-----|----|----|------|------|------|------|-----|---------------------|------------|
|       |                  |   |       | FG       | 3P       | FT    | Re | bou | ınds | Fo | uls | ΤP | 40 | то   | ОТ.  | Blo  | cks  |     | Shoot               | ing By Per |
| NO.   | Name             |   | Min   | M-A      | M-A      | M-A   | OR | DR  | TOT  | PF | FD  | IP | AS | 10   | 51   | BS   | BA   | +/- | 1st FG%             | 9-31       |
| 1     | Danny Wolf       | F | 39:52 | 0-7      | 0-2      | 4-8   | 3  | 10  | 13   | 1  | 5   | 4  | 2  | 1    | 0    | 1    | 1    | -4  | 3PT%                | 5-19       |
| 50    | Vladislav Goldin | С | 37:29 | 9-16     | 3-6      | 10-12 | 4  | 4   | 8    | 3  | 8   | 31 | 2  | 3    | 1    | 4    | 1    | 4   | FT%                 | 7-11       |
| 3     | Tre Donaldson    | G | 38:13 | 3-12     | 0-4      | 4-4   | 0  | 1   | 1    | 3  | 3   | 10 | 4  | 3    | 1    | 0    | 1    | 1   | 2 <sup>nd</sup> FG% | 10-26      |
| 4     | Nimari Burnett   | G | 29:20 | 4-10     | 2-8      | 3-4   | 2  | 4   | 6    | 5  | 3   | 13 | 3  | 3    | 3    | 0    | 0    | 5   | 3PT%                | 2-7        |
| 11    | Roddy Gayle Jr.  | G | 33:25 | 4-10     | 0-1      | 2-3   | 0  | 4   | 4    | 3  | 2   | 10 | 1  | 0    | 0    | 0    | 0    | -1  | FT%                 | 13-16      |
| 42    | Will Tschetter   |   | 09:29 | 0-1      | 0-1      | 2-2   | 2  | 0   | 2    | 1  | 1   | 2  | 0  | 1    | 1    | 0    | 0    | 4   | :OTFG%              | 3-4        |
| 24    | Sam Walters      |   | 07:34 | 0-1      | 0-1      | 2-2   | 1  | 1   | 2    | 2  | 1   | 2  | 0  | 0    | 0    | 0    | 0    | 7   | 3PT%                | 0-1        |
| 15    | Rubin Jones      |   | 24:31 | 2-3      | 2-3      | 2-2   | 0  | 2   | 2    | 3  | 1   | 8  | 2  | 0    | 2    | 0    | 0    | 5   | FT%                 | 9-10       |
| 10    | Justin Pippen    |   | 03:56 | 0-1      | 0-1      | 0-0   | 0  | 0   | 0    | 1  | 0   | 0  | 0  | 0    | 0    | 0    | 0    | 2   | GM FG%              | 22-61      |
| Tear  | n                |   |       |          |          |       | 1  | 0   | -1   |    |     | 0  |    | 0    |      |      |      |     | 3PT%                | 7-27       |
| Tota  | ıls              |   |       | 22-61    | 7-27     | 29-37 | 13 | 26  | 39   | 22 | 24  | 80 | 14 | 11   | 8    | 5    | 3    | 4   | FT%                 | 29-37      |
|       |                  |   |       |          |          |       |    |     |      |    |     |    | Te | echn | ical | Foul | s::N | ONE | Dead                | Ball Rebou |

| 4 | :OTFG% | 3-4   | 75.0% |
|---|--------|-------|-------|
| 7 | 3PT%   | 0-1   | 0.0%  |
| 5 | FT%    | 9-10  | 90%   |
| 2 | GM FG% | 22-61 | 36.1% |
|   | 3PT%   | 7-27  | 25.9% |
|   |        |       |       |

9-37 78.4%

38.5%

|                  | Nwstrn                    | Mich                     |               |        |      |        |      |      |       |      |
|------------------|---------------------------|--------------------------|---------------|--------|------|--------|------|------|-------|------|
|                  |                           | _                        | Points from   | Nwstrn | Mich | Period | hv D | orio | d Sec | ring |
| Biggest lead     | 7 (1 <sup>st</sup> 17:03) | 5 (1 <sup>st</sup> 5:19) | Turnovers     | 11     | 9    |        |      |      |       | TOT  |
| Best Scoring Run | 7(1st 17:03)              | 9(1st 6:38)              | Paint         | 14     | 24   |        |      |      | ٠     |      |
| Lead Changes     | 19                        | 9                        | Second Chance | 11     | 15   | Nwstrn | 35   | 30   | 11    | 76   |
| Times Tied       | 10                        | 0                        | Fast Breaks   | 6      | 4    | Mich   | 30   | 35   | 15    | 80   |
| Time with Lead   | 23:23                     | 14:24                    | Bench         | 12     | 12   | WICH   | 30   | 33   | 15    | 00   |
|                  |                           |                          |               |        |      |        |      |      |       |      |

### **GAME 19: 1/22/2025 NORTHWESTERN 79, INDIANA 70**



Indiana at Northwestern

| India | na - 70          |   | Re    | cord: 14 | l-6 (5-4 | )     |    |     |      |    |     |    |    |      |      |     |       |     |                     |           |            |
|-------|------------------|---|-------|----------|----------|-------|----|-----|------|----|-----|----|----|------|------|-----|-------|-----|---------------------|-----------|------------|
|       |                  |   |       | FG       | 3P       | FT    | Re | bou | ınds | Fo | uls | Ŧ  | •  | то   | ОТ.  | Blo | cks   | +/- | Shooti              | ng By Pe  | riod       |
| NO.   | Name             |   | Min   | M-A      | M-A      | M-A   | OR | DR  | TOT  | PF | FD  | IP | AS | 10   | 51   | BS  | BA    | +/- | 1 <sup>st</sup> FG% | 10-28     | 35.7%      |
| 21    | Mackenzie Mgbako | F | 26:27 | 8-14     | 3-7      | 1-1   | 0  | 5   | 5    | 1  | 1   | 20 | 0  | 3    | 2    | 0   | 0     | -3  | 3PT%                | 3-9       | 33.3%      |
| 11    | Oumar Ballo      | С | 36:11 | 5-10     | 0-0      | 5-8   | 5  | 2   | 7    | 3  | 7   | 15 | 7  | 3    | 1    | 1   | -1    | -9  | FT%                 | 8-10      | 80%        |
| 1     | Myles Rice       | G | 27:32 | 4-9      | 1-3      | 2-2   | 1  | 3   | 4    | 4  | 2   | 11 | 0  | 3    | 2    | 0   | 1     | -3  | 2 <sup>nd</sup> FG% | 14-29     | 48.3%      |
| 3     | Anthony Leal     | G | 27:32 | 0-1      | 0-1      | 1-2   | 1  | 4   | 5    | 4  | 1   | 1  | 3  | 5    | 2    | 1   | 0     | -2  | 3PT%                | 6-11      | 54.5%      |
| 10    | Luke Goode       | G | 32:49 | 5-8      | 4-5      | 0-0   | 0  | 4   | 4    | 4  | 2   | 14 | 0  | 0    | 0    | 0   | 0     | -13 | FT%                 | 5-7       | 71.4%      |
| 32    | Trey Galloway    |   | 24:44 | 2-8      | 1-3      | 2-2   | 0  | 0   | 0    | 0  | 1   | 7  | 5  | 3    | 0    | 1   | 2     | -4  | GM FG%              | 24-57     | 42.1%      |
| 5     | Malik Reneau     |   | 10:37 | 0-6      | 0-0      | 2-2   | 2  | 1   | 3    | 0  | 2   | 2  | 0  | 0    | 0    | 0   | 2     | -11 | 3PT%                | 9-20      | 45.0%      |
| 9     | Kanaan Carlyle   |   | 14:08 | 0-1      | 0-1      | 0-0   | 0  | 0   | 0    | 1  | 0   | 0  | 2  | 0    | 0    | 0   | 0     | 0   | FT%                 | 13-17     | 76.5%      |
| Tear  | n                |   |       |          |          |       | 4  | 2   | 6    |    |     | 0  |    | 0    |      |     |       |     | Dead                | Ball Rebo | unds: 4, 0 |
| Tota  | ls               |   |       | 24-57    | 9-20     | 13-17 | 13 | 21  | 34   | 17 | 16  | 70 | 17 | 17   | 7    | 3   | 6     | -9  |                     |           |            |
|       |                  |   |       |          |          |       |    |     |      |    |     |    | T  | echn | ical | Fou | ls::N | ONE |                     |           |            |

| orth | western - 79      |   | Re    | cord: 12 | 2-7 (3-5) |       |    |     |     |    |     |     |    |    |    |     |     |    |
|------|-------------------|---|-------|----------|-----------|-------|----|-----|-----|----|-----|-----|----|----|----|-----|-----|----|
|      |                   |   |       | FG       | 3P        | FT    | Re | bou | nds | Fo | uls | ΤD  | AS | то | от | Blo | cks | +/ |
| NO.  | Name              |   | Min   | M-A      | M-A       | M-A   | OR | DR  | TOT | PF | FD  | 11- | AS | 10 | 31 | BS  | BA  | +/ |
| 2    | Nick Martinelli   | Т | 35:41 | 7-11     | 2-3       | 2-2   | 3  | 3   | 6   | 4  | 3   | 18  | 1  | 3  | 0  | 1   | 0   | 14 |
| 34   | Matthew Nicholson | С | 30:03 | 0-1      | 0-0       | 0-0   | 4  | 2   | 6   | 3  | 1   | 0   | 2  | 3  | 3  | 2   | 0   | 7  |
| 1    | Jalen Leach       | G | 38:35 | 5-12     | 3-7       | 2-2   | 0  | 0   | 0   | 2  | 1   | 15  | 7  | 2  | 0  | 0   | 1   | 6  |
| 13   | Brooks Barnhizer  | G | 37:58 | 8-14     | 1-4       | 4-9   | 2  | 6   | 8   | 2  | 6   | 21  | 6  | 2  | 6  | 0   | 0   | 6  |
| 44   | Angelo Ciaravino  | G | 07:28 | 0-2      | 0-2       | 2-4   | 0  | 1   | 1   | 0  | 3   | 2   | 0  | 1  | 0  | 0   | 0   | 3  |
| 3    | Ty Berry          |   | 32:10 | 8-13     | 7-10      | 0-0   | 3  | 4   | 7   | 3  | 2   | 23  | 1  | 0  | 1  | 2   | 0   | 12 |
| 5    | Keenan Fitzmorris |   | 06:37 | 0-0      | 0-0       | 0-0   | 0  | 1   | 1   | 1  | 1   | 0   | 0  | 0  | 0  | 0   | 0   | 5  |
| 24   | K.J. Windham      |   | 03:10 | 0-2      | 0-0       | 0-0   | 0  | 1   | 1   | 1  | 0   | 0   | 1  | 0  | 1  | 1   | 2   | 6  |
| 43   | Blake Smith       |   | 01:32 | 0-0      | 0-0       | 0-0   | 0  | 0   | 0   | 0  | 0   | 0   | 0  | 0  | 0  | 0   | 0   | -5 |
| 33   | Luke Hunger       |   | 03:20 | 0-1      | 0-0       | 0-0   | 0  | 0   | 0   | 0  | 0   | 0   | 0  | 0  | 0  | 0   | 0   | -3 |
| 20   | Justin Mullins    |   | 03:26 | 0-2      | 0-1       | 0-0   | 0  | 1   | 1   | 0  | 0   | 0   | 0  | 0  | 0  | 0   | 0   | -6 |
| Tear | n                 | , |       |          |           |       | 0  | 0   | 0   |    |     | 0   |    | 0  |    |     |     |    |
| Tota | ls                |   |       | 28-58    | 13-27     | 10-17 | 12 | 19  | 31  | 16 | 17  | 79  | 18 | 11 | 11 | 6   | 3   | 9  |

|                  | IU                       | NU                        | Points from   | IU | NU  | <u> </u> |        |        |        |
|------------------|--------------------------|---------------------------|---------------|----|-----|----------|--------|--------|--------|
| Biggest lead     | nd                       | nd                        |               | 2  | IVU | Perio    | d by F | Period | Scorin |
|                  | , , ,                    | 14 (2 <sup>nd</sup> 3:12) | Turnovers     | 19 | 21  |          | 1st    | 2nd    | TOT    |
| Best Scoring Run | 10(2 <sup>nd</sup> 9:25) | 13(2 <sup>nd</sup> 5:49)  | Paint         | 28 | 24  |          |        |        |        |
| Lead Changes     |                          | 6                         | Second Chance | 13 | 15  | IU       | 31     | 39     | 70     |
| Times Tied       |                          | 3                         | Fast Breaks   | 9  | 5   | NU       | 25     | 54     | 79     |
| Time with Lead   | 07:26                    | 30:18                     | Bench         | 9  | 23  | NU       | 25     | 54     | 79     |

### **GAME 20: 1/26/2025** NO. 17 ILLINOIS 83, NORTHWESTERN 74



Biggest lead

Lead Changes

Northwestern at Illinois 01/26/25 State Farm Center, Champaign, Ill. 2024-25 Fighting Illini Men's Basketball

| `     |                   |   |       |          |          |     |    |     |     |    |     |    |    |    |     | 0   | fficial | s: Doug | g Sirmons, Andy     | O'Brien, R | onald Groove |
|-------|-------------------|---|-------|----------|----------|-----|----|-----|-----|----|-----|----|----|----|-----|-----|---------|---------|---------------------|------------|--------------|
| North | western - 74      |   | Re    | cord: 12 | -8 (3-6) |     |    |     |     |    |     |    |    |    |     |     |         |         |                     |            |              |
|       |                   |   |       | FG       | 3P       | FT  | Re | bou | nds | Fo | uls | ΤP | AS | τ0 | от. | Blo | cks     |         | Shoot               | ng By Pe   | riod         |
| NO.   | Name              |   | Min   | M-A      | M-A      | M-A | OR | DR  | TOT | PF | FD  | IP | AS | 10 | 51  | BS  | BA      | +/-     | 1st FG%             | 8-31       | 25.8%        |
| 2     | Nick Martinelli   | F | 36:16 | 7-19     | 3-9      | 0-0 | 1  | 1   | 2   | 2  | 2   | 17 | 1  | 0  | 0   | 0   | 3       | -16     | 3PT%                | 4-12       | 33.3%        |
| 34    | Matthew Nicholson | С | 13:54 | 0-0      | 0-0      | 0-0 | 2  | 1   | 3   | 2  | 0   | 0  | 0  | 2  | 0   | 2   | 0       | -9      | FT%                 | 1-2        | 50%          |
| 1     | Jalen Leach       | G | 34:38 | 7-15     | 2-5      | 1-2 | 0  | 2   | 2   | 3  | 1   | 17 | 4  | 1  | 1   | 0   | 2       | -13     | 2 <sup>nd</sup> FG% | 22-37      | 59.5%        |
| 13    | Brooks Barnhizer  | G | 25:56 | 1-7      | 0-1      | 1-2 | 0  | 3   | 3   | 1  | 2   | 3  | 2  | 1  | 1   | 0   | 0       | -14     | 3PT%                | 6-13       | 46.2%        |
| 44    | Angelo Ciaravino  | G | 19:34 | 1-4      | 0-1      | 0-0 | 2  | 2   | 4   | 0  | 0   | 2  | 2  | 0  | 1   | 1   | 0       | 3       | FT%                 | 3-4        | 75%          |
| 3     | Ty Berry          |   | 30:19 | 4-10     | 2-4      | 0-0 | 1  | 5   | 6   | 2  | 2   | 10 | 2  | 0  | 2   | 0   | 0       | -12     | GM FG%              | 30-68      | 44.1%        |
| 5     | Keenan Fitzmorris |   | 14:07 | 3-4      | 0-0      | 2-2 | 1  | 2   | 3   | 2  | 3   | 8  | 1  | 0  | 0   | 0   | 1       | 4       | 3PT%                | 10-25      | 40.0%        |
| 24    | K.J. Windham      |   | 12:02 | 3-3      | 1-1      | 0-0 | 0  | 0   | 0   | 4  | 0   | 7  | 3  | 1  | 1   | 0   | 0       | 6       | FT%                 | 4-6        | 66.7%        |
| 20    | Justin Mullins    |   | 04:56 | 2-3      | 1-2      | 0-0 | 0  | 0   | 0   | 1  | 0   | 5  | 0  | 0  | 0   | 0   | 0       | 7       | Dead                | Ball Rebo  | unds: 2, 3   |
| 33    | Luke Hunger       |   | 08:18 | 2-3      | 1-2      | 0-0 | 1  | 0   | 1   | 0  | 0   | 5  | 0  | 0  | 0   | 0   | 0       | -1      |                     |            |              |
| Tear  | n                 |   |       | •        |          |     | 1  | 2   | 3   |    |     | 0  |    | 1  |     |     |         |         |                     |            |              |
| Tota  | ls                |   |       | 30-68    | 10-25    | 4-6 | 9  | 18  | 27  | 17 | 10  | 74 | 15 | 6  | 6   | 3   | 6       | -9      |                     |            |              |

| llino | is - 83             |   | Re    | cord: 14  | l-6 (6-4  | )         |    |           |             |    |           |    |    |    |    |     |           |      |
|-------|---------------------|---|-------|-----------|-----------|-----------|----|-----------|-------------|----|-----------|----|----|----|----|-----|-----------|------|
| NO.   | Name                |   | Min   | FG<br>M-A | 3P<br>M-A | FT<br>M-A |    | bou<br>DR | Inds<br>TOT |    | uls<br>FD | TP | AS | то | ST | Blo | CKS<br>BA | +/-  |
| 3     | Ben Humrichous      | F | 29:23 | 4-12      | 4-9       | 2-2       | 2  | 2         | 4           | 1  | 2         | 14 | 1  | 1  | 0  | 1   | 0         | 13   |
| 21    | Morez Johnson Jr.   | F | 34:29 | 5-8       | 0-0       | 5-9       | 5  | 4         | 9           | 3  | 5         | 15 | 1  | 2  | 0  | 3   | 2         | 6    |
| 4     | Kylan Boswell       | G | 27:57 | 4-8       | 0-3       | 9-10      | 2  | 4         | 6           | 0  | 7         | 17 | 4  | 3  | 0  | 1   | 0         | -4   |
| 22    | Tre White           | G | 20:23 | 4-8       | 0-3       | 0-0       | 1  | 2         | 3           | 0  | 0         | 8  | 3  | 0  | 1  | 0   | 0         | 17   |
| 32    | Kasparas Jakucionis | G | 35:20 | 5-10      | 1-5       | 0-1       | 3  | 7         | 10          | 0  | 1         | 11 | 7  | 3  | 1  | 1   | 0         | 14   |
| 2     | Dra Gibbs-Lawhorn   |   | 19:16 | 1-3       | 1-3       | 0-2       | 0  | 4         | 4           | 2  | 1         | 3  | 2  | 1  | 0  | 0   | 0         | -1   |
| 15    | Jake Davis          |   | 16:08 | 4-7       | 3-6       | 0-0       | 1  | 2         | 3           | 1  | 0         | 11 | 0  | 0  | 0  | 0   | 0         | -1   |
| 7     | Will Riley          |   | 17:04 | 2-9       | 0-3       | 0-0       | 3  | 2         | 5           | 3  | 1         | 4  | 0  | 2  | 0  | 0   | 1         | 1    |
| Tear  | n                   |   |       | •         |           | •         | 4  | 2         | 6           |    |           | 0  |    | 1  |    |     |           |      |
| Tota  | ls                  |   |       | 16-24     | 21        | 29        | 50 | 10        | 17          | 83 | 18        | 13 | 2  | 6  | 3  | 9   |           |      |
|       |                     |   |       |           |           |           |    |           |             |    |           |    | Τ. |    |    | F   | N. I.     | ONIE |

NW ILL

1 (1st 18:20) 25 (2nd 17:36) Best Scoring Run 7(2<sup>nd</sup> 3:13) 15(1<sup>st</sup> 9:37)

| (6-4) | )       |      |     |     |     |     |      |      |      |      |      |      |     |    |        |           |            |
|-------|---------|------|-----|-----|-----|-----|------|------|------|------|------|------|-----|----|--------|-----------|------------|
| 3P    | FT      | Re   | bou | nds | Fo  | uls | TP   | ۸.   | то   | ST   | Blo  | cks  | +/- |    | Shooti | ng By Pe  | eriod      |
| I-A   | M-A     | OR   | DR  | TOT | PF  | FD  | IP   | AS   | 10   | 51   | BS   | ВА   | +/- | 15 | t FG%  | 16-34     | 47.1%      |
| -9    | 2-2     | 2    | 2   | 4   | 1   | 2   | 14   | 1    | 1    | 0    | 1    | 0    | 13  |    | 3PT%   | 6-16      | 37.5%      |
| 1-0   | 5-9     | 5    | 4   | 9   | 3   | 5   | 15   | 1    | 2    | 0    | 3    | 2    | 6   |    | FT%    | 5-6       | 83.3%      |
| 1-3   | 9-10    | 2    | 4   | 6   | 0   | 7   | 17   | 4    | 3    | 0    | 1    | 0    | -4  | 2r | d FG%  | 13-31     | 41.9%      |
| 1-3   | 0-0     | 1    | 2   | 3   | 0   | 0   | 8    | 3    | 0    | 1    | 0    | 0    | 17  |    | 3PT%   | 3-16      | 18.8%      |
| -5    | 0-1     | 3    | 7   | 10  | 0   | 1   | 11   | 7    | 3    | 1    | 1    | 0    | 14  |    | FT%    | 11-18     | 61.1%      |
| -3    | 0-2     | 0    | 4   | 4   | 2   | 1   | 3    | 2    | 1    | 0    | 0    | 0    | -1  | GI | M FG%  | 29-65     | 44.6%      |
| -6    | 0-0     | 1    | 2   | 3   | 1   | 0   | 11   | 0    | 0    | 0    | 0    | 0    | -1  |    | 3PT%   | 9-32      | 28.1%      |
| 1-3   | 0-0     | 3    | 2   | 5   | 3   | 1   | 4    | 0    | 2    | 0    | 0    | 1    | 1   |    | FT%    | 16-24     | 66.7%      |
|       |         | 4    | 2   | 6   |     |     | 0    |      | 1    |      |      |      |     |    | Dead   | Ball Rebo | unds: 2, 0 |
| 32    | 16-24   | 21   | 29  | 50  | 10  | 17  | 83   | 18   | 13   | 2    | 6    | 3    | 9   |    |        |           |            |
|       |         |      |     |     |     |     |      | Te   | chn  | ical | Foul | s::N | ONE |    |        |           |            |
|       |         |      |     |     |     |     |      |      |      |      |      |      |     |    |        |           |            |
| oint  | ts from |      | N   | W   | ILL | P   | erio | yd b | Peri | od S | cori | ng   |     |    |        |           |            |
| urn   | overs   |      | 2   | 4   | 2   | Г   |      | 1st  | 2    | nd   | TO   | Т    |     |    |        |           |            |
| aint  | t       |      | 2   | 8   | 32  | ١t. |      |      | ۲.   |      |      | -1   |     |    |        |           |            |
| есо   | nd Cha  | ance | 7   | 7   | 13  | 1   | W    | 21   |      | 3    | 74   |      |     |    |        |           |            |
| ast   | Breaks  | ;    | 1   | 0   | 9   | Ι.  | LL   | 40   | Ι.   |      | 83   | ╗    |     |    |        |           |            |
| enc   | :h      |      | 3   | 5   | 18  | П,  | LL   | 43   | 1 4  | ю    | 83   |      |     |    |        |           |            |

Technical Fouls::NONE

NORTHWESTERN BASKETBALL ★ ★ ★ ★

### **GAME 21: 1/29/2025 RUTGERS 79, NORTHWESTERN 72**



**Rutgers at Northwestern** 

| Rutge | ers - 79           |     | Re    | cord: 11 | -10 (4- | -6)   |    |      |      |    |     |    |    |     |     |     |     |     |                     |           |           |
|-------|--------------------|-----|-------|----------|---------|-------|----|------|------|----|-----|----|----|-----|-----|-----|-----|-----|---------------------|-----------|-----------|
|       |                    |     |       | FG       | 3P      | FT    | Re | eboι | ınds | Fo | uls | TD | AS | то. | ОТ. | Blo | cks | +/- | Shooti              | ing By Pe | eriod     |
| NO.   | Name               |     | Min   | M-A      | M-A     | M-A   | OR | DR   | TOT  | PF | FD  | IP | AS | 10  | 51  | BS  | BA  | +/- | 1st FG%             | 16-24     | 66.7%     |
| 9     | Dylan Grant        | F:  | 26:03 | 3-5      | 0-1     | 0-2   | 2  | 3    | 5    | 2  | 2   | 6  | 0  | 1   | 0   | 0   | 0   | -6  | 3PT%                | 5-8       | 62.5%     |
| 24    | Lathan Sommerville | C : | 26:58 | 3-7      | 0-0     | 3-3   | 1  | 5    | 6    | 1  | 3   | 9  | 0  | 2   | 0   | 0   | 1   | 2   | FT%                 | 6-12      | 50%       |
| 0     | Jordan Derkack     | G   | 13:09 | 0-1      | 0-0     | 1-4   | 0  | 1    | 1    | 2  | 3   | 1  | 0  | 2   | 0   | 0   | 0   | -13 | 2 <sup>nd</sup> FG% | 12-25     | 48.0%     |
| 4     | Ace Bailey         | G:  | 35:23 | 13-20    | 5-8     | 6-6   | 1  | 5    | 6    | 4  | 7   | 37 | 0  | 1   | 0   | 3   | 1   | 4   | 3PT%                | 3-6       | 50.0%     |
| 25    | Jeremiah Williams  | G   | 15:18 | 0-1      | 0-0     | 3-6   | 0  | 0    | 0    | 1  | 3   | 3  | 2  | 1   | 0   | 0   | 0   | -11 | FT%                 | 9-13      | 69.2%     |
| 1     | Jamichael Davis    | - 2 | 25:55 | 3-6      | 1-2     | 0-0   | 0  | 1    | 1    | 3  | 0   | 7  | 8  | 1   | 3   | 0   | 2   | 19  | GM FG%              | 28-49     | 57.1%     |
| 99    | Zach Martini       |     | 15:54 | 1-2      | 1-2     | 0-0   | 0  | 1    | 1    | 0  | 0   | 3  | 2  | 0   | 1   | 0   | 0   | 17  | 3PT%                | 8-14      | 57.1%     |
| 8     | Bryce Dortch       | -   | 13:02 | 0-0      | 0-0     | 0-2   | 0  | 2    | 2    | 2  | 1   | 0  | 0  | 0   | 1   | 1   | 0   | 5   | FT%                 | 15-25     | 60.0%     |
| 5     | Tyson Acuff        | 1   | 28:19 | 5-7      | 1-1     | 2-2   | 0  | 3    | 3    | 1  | 1   | 13 | 4  | 0   | 0   | 0   | 1   | 18  | Dead                | Ball Rebo | ounds: 4, |
| Tear  | n                  |     |       |          |         |       | 1  | 0    | 1    |    |     | 0  |    | 0   |     |     |     |     |                     |           |           |
| T-4-  | 1-                 |     |       | 00.40    | 0.44    | 45.05 | г  | 04   | 00   | 40 | 00  | 70 | 40 | 0   | r   | 4   | -   | 7   |                     |           |           |

| North | western - 72      |   | Re    | cord: 12 | 2-9 (3-7 | )   |    |      |      |    |     |     |    |    |    |     |     |     |   |        |           |            |
|-------|-------------------|---|-------|----------|----------|-----|----|------|------|----|-----|-----|----|----|----|-----|-----|-----|---|--------|-----------|------------|
|       |                   |   |       | FG       | 3P       | FT  | Re | eboι | ınds | Fo | uls | TP  | 40 | то | от | Blo | cks | +/- | Г | Shooti | ng By Pe  | riod       |
| NO.   | Name              |   | Min   | M-A      | M-A      | M-A | OR | DR   | TOT  | PF | FD  | 115 | AS | 10 | 31 | BS  | BA  | +/- | 1 | st FG% | 13-24     | 54.2%      |
| 2     | Nick Martinelli   | F | 40:00 | 5-16     | 1-3      | 5-7 | 2  | 8    | 10   | 2  | 6   | 16  | 2  | 3  | 0  | 0   | 2   | -7  | ı | 3PT%   | 4-8       | 50.0%      |
| 34    | Matthew Nicholson | C | 29:48 | 3-4      | 0-0      | 2-2 | 1  | 4    | 5    | 4  | 2   | 8   | 1  | 2  | 0  | 1   | 1   | 7   | П | FT%    | 5-6       | 83.3%      |
| 1     | Jalen Leach       | G | 31:02 | 8-12     | 3-5      | 4-4 | 0  | 0    | 0    | 3  | 3   | 23  | 4  | 2  | 0  | 0   | 1   | 3   | 2 | nd FG% | 12-35     | 34.3%      |
| 13    | Brooks Barnhizer  | G | 37:12 | 4-12     | 1-5      | 1-1 | 3  | 6    | 9    | 3  | 1   | 10  | 6  | 3  | 1  | 1   | 0   | -7  | П | 3PT%   | 3-14      | 21.4%      |
| 44    | Angelo Ciaravino  | G | 18:12 | 1-4      | 0-2      | 3-4 | 1  | 2    | 3    | 3  | 2   | 5   | 2  | 0  | 1  | 3   | 0   | 5   | П | FT%    | 10-12     | 83.3%      |
| 3     | Ty Berry          |   | 26:04 | 3-9      | 2-7      | 0-0 | 0  | 0    | 0    | 1  | 1   | 8   | 1  | 0  | 1  | 0   | 0   | -14 | G | M FG%  | 25-59     | 42.4%      |
| 5     | Keenan Fitzmorris |   | 05:57 | 1-1      | 0-0      | 0-0 | 0  | 1    | 1    | 3  | 1   | 2   | 0  | 0  | 0  | 0   | 0   | -9  | П | 3PT%   | 7-22      | 31.8%      |
| 20    | Justin Mullins    |   | 07:35 | 0-1      | 0-0      | 0-0 | 0  | 0    | 0    | 1  | 0   | 0   | 0  | 0  | 0  | 0   | 0   | -8  | П | FT%    | 15-18     | 83.3%      |
| 33    | Luke Hunger       |   | 04:10 | 0-0      | 0-0      | 0-0 | 1  | 0    | 1    | 0  | 0   | 0   | 0  | 0  | 0  | 0   | 0   | -5  | _ | Dead   | Ball Rebo | unds: 4, 0 |
| Too   | n                 |   | •     |          | •        |     | 3  | 1    | 4    |    |     | ٥   |    | ٨  |    | •   |     |     |   |        |           |            |

25-59 7-22 15-18 11 22 33 20 16 72 16 10 3 5 4 -7

|                  | RU                        | NU                        |               |    |    |       |        |          |         |
|------------------|---------------------------|---------------------------|---------------|----|----|-------|--------|----------|---------|
| E                |                           | _                         | Points from   | RU | NU | Perio | d by F | Period 5 | Scorina |
|                  | 15 (2 <sup>nd</sup> 6:27) | 9 (1 <sup>st</sup> 14:45) | Turnovers     | 7  | 9  |       | 1st    | 2nd      | TOT     |
| Best Scoring Run | 8(1 <sup>st</sup> 9:16)   | 9(1st 14:45)              | Paint         | 28 | 32 |       |        |          |         |
| Lead Changes     | 2                         | 2                         | Second Chance | 11 | 13 | RU    | 43     | 36       | 79      |
| Times Tied       |                           | 5                         | Fast Breaks   | 7  | 7  | NU    | 35     | 37       | 72      |
| Time with Lead   | 29:17                     | 07:49                     | Bench         | 23 | 10 | 140   | 35     | 3/       | 12      |

### **GAME 22: 2/1/2025 WISCONSIN 75, NORTHWESTERN 69**



Wisconsin at Northwestern

| Wisc | onsin - 75       | Re    | cord: 17 | 7-5 (7-4) |       |    |     |     |     |     |     |    |    |    |     |     |     |                     |           |            |
|------|------------------|-------|----------|-----------|-------|----|-----|-----|-----|-----|-----|----|----|----|-----|-----|-----|---------------------|-----------|------------|
|      |                  |       | FG       | 3P        | FT    | Re | bou | nds | Fo  | uls | TD  | AS | то | от | Blo | cks | +/- | Shootii             | ng By Pe  | riod       |
| NO.  | Name             | Min   | M-A      | M-A       | M-A   | OR | DR  | TOT | PF  | FD  | 11- | AS | 10 | 31 | BS  | BA  | +/- | 1st FG%             | 8-28      | 28.6%      |
| 22   | Steven Crowl F   | 27:45 | 1-4      | 1-3       | 0-0   | 0  | 7   | 7   | 3   | 1   | 3   | 1  | 1  | 0  | 1   | 0   | -4  | 3PT%                | 5-18      | 27.8%      |
| 31   | Nolan Winter F   | 20:19 | 2-5      | 2-4       | 4-6   | 1  | 4   | 5   | 2   | 4   | 10  | 1  | 2  | 0  | 0   | 0   | 2   | FT%                 | 4-5       | 80%        |
| 9    | John Tonje G     | 37:32 | 8-18     | 5-11      | 6-6   | 1  | 1   | 2   | 0   | 4   | 27  | 3  | 2  | 0  | 0   | 2   | 2   | 2 <sup>nd</sup> FG% | 14-25     | 56.0%      |
| 11   | Max Klesmit G    | 27:01 | 3-7      | 1-4       | 4-4   | 0  | 4   | 4   | 1   | 2   | 11  | 2  | 1  | 0  | 0   | 0   | 1   | 3PT%                | 8-14      | 57.1%      |
| 25   | John Blackwell G | 25:40 | 2-8      | 1-3       | 0-0   | 0  | 2   | 2   | 3   | 1   | 5   | 1  | 1  | 1  | 0   | 1   | 4   | FT%                 | 14-16     | 87.5%      |
| 4    | Kamari McGee     | 22:16 | 1-2      | 0-0       | 2-3   | 1  | 1   | 2   | 1   | 2   | 4   | 3  | 1  | 1  | 0   | 1   | 10  | GM FG%              | 22-53     | 41.5%      |
| 7    | Carter Gilmore   | 24:05 | 5-7      | 3-5       | 2-2   | 2  | 5   | 7   | 2   | 2   | 15  | 1  | 0  | 0  | 0   | 0   | 11  | 3PT%                | 13-32     | 40.6%      |
| 33   | Jack Janicki     | 07:54 | 0-2      | 0-2       | 0-0   | 1  | 0   | 1   | 1   | 0   | 0   | 1  | 0  | 0  | 0   | 0   | 2   | FT%                 | 18-21     | 85.7%      |
| 13   | Xavier Amos      | 07:28 | 0-0      | 0-0       | 0-0   | 0  | 1   | 1   | 1   | 0   | 0   | 0  | 0  | 0  | 0   | 0   | 2   | Dead                | Ball Rebo | unds: 1, 1 |
| Tear | n                |       |          |           |       | 5  | 2   | 7   |     |     | 0   |    | 2  |    |     |     |     |                     |           |            |
| Tota | le.              |       | 22.53    | 12.32     | 18.21 | 11 | 27  | 38  | 1/1 | 16  | 75  | 13 | 10 | 2  | 1   | 4   | 6   |                     |           |            |

| North | western - 69      |   | Re    | cord: 12 | -10 (3-8) |     |    |     |      |    |     |     |    |    |    |     |     |     |                     |           |            |
|-------|-------------------|---|-------|----------|-----------|-----|----|-----|------|----|-----|-----|----|----|----|-----|-----|-----|---------------------|-----------|------------|
|       |                   |   |       | FG       | 3P        | FT  | Re | bou | ınds | Fo | uls | TP  | AS | то | от | Blo | cks | +/- | Shoot               | ing By Pe | eriod      |
| NO.   | Name              |   | Min   | M-A      | M-A       | M-A | OR | DR  | TOT  | PF | FD  | 115 | AS | 10 | 31 | BS  | BA  | +/- | 1st FG%             | 11-26     | 42.3%      |
| 2     | Nick Martinelli   | F | 40:00 | 6-18     | 1-5       | 2-3 | 1  | 6   | 7    | 2  | 5   | 15  | 2  | 2  | 2  | 0   | 0   | -6  | 3PT%                | 7-17      | 41.2%      |
| 34    | Matthew Nicholson | C | 29:23 | 4-5      | 0-0       | 2-2 | 3  | 3   | 6    | 2  | 1   | 10  | 2  | 0  | 0  | 2   | 1   | 6   | FT%                 | 2-2       | 100%       |
| 1     | Jalen Leach       | G | 37:12 | 8-14     | 5-8       | 2-2 | 2  | 5   | 7    | 2  | 5   | 23  | 7  | 0  | 0  | 0   | 0   | 0   | 2 <sup>nd</sup> FG% | 14-33     | 42.4%      |
| 3     | Ty Berry          | G | 27:17 | 4-10     | 4-8       | 2-2 | 0  | 4   | 4    | 4  | 1   | 14  | 1  | 1  | 1  | 0   | 0   | 0   | 3PT%                | 4-11      | 36.4%      |
| 44    | Angelo Ciaravino  | G | 20:31 | 0-6      | 0-3       | 0-0 | 0  | 1   | 1    | 2  | 1   | 0   | 2  | 2  | 1  | 1   | 0   | -3  | FT%                 | 6-7       | 85.7%      |
| 20    | Justin Mullins    |   | 25:06 | 2-4      | 1-3       | 0-0 | 0  | 1   | 1    | 3  | 0   | 5   | 1  | 0  | 1  | 0   | 0   | -14 | GM FG%              | 25-59     | 42.4%      |
| 5     | Keenan Fitzmorris |   | 10:33 | 1-1      | 0-0       | 0-0 | 0  | 0   | 0    | 1  | 0   | 2   | 1  | 0  | 0  | 1   | 0   | -12 | 3PT%                | 11-28     | 39.3%      |
| 24    | K.J. Windham      |   | 09:18 | 0-1      | 0-1       | 0-0 | 0  | 2   | 2    | 0  | 1   | 0   | 0  | 0  | 0  | 0   | 0   | 1   | FT%                 | 8-9       | 88.9%      |
| 43    | Blake Smith       |   | 00:40 | 0-0      | 0-0       | 0-0 | 0  | 0   | 0    | 1  | 0   | 0   | 0  | 0  | 0  | 0   | 0   | -2  | Dead                | Ball Rebo | unds: 0, 0 |
| Tear  | n                 |   |       | 1        | 0         | -1  |    |     | 0    |    | 0   |     |    |    |    |     |     |     |                     |           |            |
| Tota  | ıle               |   |       | 25,59    | 11-28     | 8.9 | 7  | 22  | 29   | 17 | 14  | 69  | 16 | 5  | 5  | 4   | 1   | -6  |                     |           |            |

Technical Fouls:Mullins 1st6:54

|                  | UW                      | NU                        |               |    |    |        |        |         |         |
|------------------|-------------------------|---------------------------|---------------|----|----|--------|--------|---------|---------|
|                  |                         |                           | Points from   | UW | NU | Perior | d by F | eriod 9 | Scoring |
|                  | ,                       | 9 (2 <sup>nd</sup> 14:40) | Turnovers     | 0  | 7  |        | 1st    | 2nd     | TOT     |
| Best Scoring Run | 8(1 <sup>st</sup> 5:46) | 8(1 <sup>st</sup> 17:19)  | Paint         | 16 | 18 | uw     | 25     | 50      | 70      |
| Lead Changes     |                         | 3                         | Second Chance | 12 | 14 | UW     | 25     | 50      | 75      |
| Times Tied       |                         | 7                         | Fast Breaks   | 2  | 7  | NU     | 31     | 38      | 69      |
| Time with Lead   | 10:16                   | 25:15                     | Bench         | 19 | 7  | NU     | 31     | 38      | 69      |

### **GAME 23: 2/4/2025 NORTHWESTERN 77, USC 75**



Shooting By Period

1st FG% 13.38 34.2%,
3PT% 3.12 25.0%,
FT% 45 80%,
2nd FG% 14-28 50.0%,
3PT% 3.7 42.9%,
FT% 13-18 72.2%,
GM FG% 27-66 40.9%,
3PT% 6-19 31.6%,
FF% 17-23 73.9%,
Dead Ball Rebounds: 2.1

| South | nern California - 75 |   | Re    | cord: 13 | -9 (5-6 | )     |    |     |      |    |     |     |    |    |    |     |     |     |                     |           |            |
|-------|----------------------|---|-------|----------|---------|-------|----|-----|------|----|-----|-----|----|----|----|-----|-----|-----|---------------------|-----------|------------|
|       |                      |   |       | FG       | 3P      | FT    | Re | bou | ınds | Fo | uls | тп  | 40 | то | от | Blo | cks | +/- | Shoot               | ing By Pe | eriod      |
| NO.   | Name                 |   | Min   | M-A      | M-A     | M-A   | OR | DR  | TOT  | PF | FD  | 11- | AS | 10 | 31 | BS  | BA  | +/- | 1st FG%             | 11-24     | 45.8%      |
| 0     | Saint Thomas         | F | 39:33 | 2-7      | 0-2     | 0-0   | 0  | 8   | 8    | 4  | 2   | 4   | 8  | 4  | 0  | 0   | 0   | 0   | 3PT%                | 2-5       | 40.0%      |
| 12    | Rashaun Agee         | F | 23:25 | 2-7      | 2-4     | 1-2   | 0  | 4   | 4    | 5  | 2   | 7   | 2  | 0  | 0  | 1   | 1   | -5  | FT%                 | 7-10      | 70%        |
| 6     | Wesley Yates III     | G | 30:06 | 3-8      | 2-4     | 7-8   | 1  | 1   | 2    | 2  | 6   | 15  | 2  | 2  | 1  | 0   | 0   | 3   | 2 <sup>nd</sup> FG% | 15-27     | 55.6%      |
| 7     | Chibuzo Agbo         | G | 31:18 | 5-9      | 1-3     | 3-5   | 3  | 0   | 3    | 1  | 3   | 14  | 0  | 0  | 0  | 0   | 0   | 2   | 3PT%                | 7-13      | 53.8%      |
| 32    | Clark Slajchert      | G | 30:14 | 9-11     | 4-4     | 2-4   | 1  | 1   | 2    | 3  | 3   | 24  | 2  | 1  | 0  | 0   | 1   | -10 | FT%                 | 7-11      | 63.6%      |
| 3     | Matt Knowling        |   | 31:56 | 3-5      | 0-0     | 1-2   | 1  | 4   | 5    | 1  | 2   | 7   | 1  | 1  | 0  | 0   | 0   | -1  | GM FG%              | 26-51     | 51.0%      |
| 33    | Josh Cohen           |   | 03:02 | 0-0      | 0-0     | 0-0   | 0  | 0   | 0    | 0  | 0   | 0   | 0  | 0  | 0  | 0   | 0   | -2  | 3PT%                | 9-18      | 50.0%      |
| 8     | Kevin Patton Jr.     |   | 10:26 | 2-4      | 0-1     | 0-0   | 0  | 2   | 2    | 4  | 0   | 4   | 0  | 1  | 1  | 3   | 0   | 3   | FT%                 | 14-21     | 66.7%      |
| Tear  | n                    |   |       |          |         |       | 1  | 0   | 1    |    |     | 0   |    | 0  |    | •   |     |     | Dead                | Ball Rebo | unds: 4, 0 |
| Tota  | ıls                  |   |       | 26-51    | 9-18    | 14-21 | 7  | 20  | 27   | 20 | 18  | 75  | 15 | 9  | 2  | 4   | 2   | -2  |                     |           |            |

| North | western - 77      |   | Re    | cord: 13 | -10 (4- | 8)    |    |     |     |    |     |     |    |    |    |     |     |     |
|-------|-------------------|---|-------|----------|---------|-------|----|-----|-----|----|-----|-----|----|----|----|-----|-----|-----|
|       |                   |   |       | FG       | 3P      | FT    | Re | bou | nds | Fo | uls | TD  | AS | то | от | Blo | cks | +/  |
| NO.   | Name              |   | Min   | M-A      | M-A     | M-A   | OR | DR  | TOT | PF | FD  | ir. | AS | 10 | 31 | BS  | BA  | +/- |
| 2     | Nick Martinelli   | F | 40:00 | 11-25    | 0-2     | 5-7   | 10 | 3   | 13  | 2  | 9   | 27  | 2  | 0  | 0  | 0   | 1   | 2   |
| 34    | Matthew Nicholson | C | 26:49 | 4-7      | 0-0     | 1-2   | 2  | 4   | 6   | 1  | 0   | 9   | 0  | 0  | 1  | 2   | 0   | -6  |
| 1     | Jalen Leach       | G | 32:09 | 2-10     | 0-2     | 2-2   | 2  | 1   | 3   | 3  | 3   | 6   | 6  | 1  | 1  | 0   | 3   | 5   |
| 3     | Ty Berry          | G | 32:20 | 3-13     | 2-8     | 1-1   | 1  | 5   | 6   | 3  | 1   | 9   | 3  | 2  | 1  | 0   | 0   | 1   |
| 44    | Angelo Ciaravino  | G | 03:39 | 0-0      | 0-0     | 0-0   | 0  | 0   | 0   | 2  | 0   | 0   | 0  | 2  | 0  | 0   | 0   | -4  |
| 20    | Justin Mullins    |   | 37:26 | 5-6      | 4-5     | 0-1   | 1  | 6   | 7   | 3  | 2   | 14  | 1  | 1  | 0  | 0   | 0   | 7   |
| 5     | Keenan Fitzmorris |   | 09:03 | 2-3      | 0-0     | 4-4   | 3  | 0   | 3   | 1  | 2   | 8   | 0  | 0  | 0  | 0   | 0   | 7   |
| 24    | K.J. Windham      |   | 05:23 | 0-2      | 0-2     | 0-0   | 0  | 0   | 0   | 0  | 0   | 0   | 1  | 0  | 0  | 0   | 0   | 1   |
| 43    | Blake Smith       |   | 13:11 | 0-0      | 0-0     | 4-6   | 0  | 0   | 0   | 3  | 3   | 4   | 1  | 0  | 0  | 0   | 0   | -3  |
| Tear  | n                 |   |       |          |         |       | 4  | 1   | 5   |    |     | 0   |    | 1  |    |     |     |     |
| Tota  | ls                |   |       | 27-66    | 6-19    | 17-23 | 23 | 20  | 43  | 18 | 20  | 77  | 14 | 7  | 3  | 2   | 4   | 2   |

|                  |                         |                            |               |     |    |        | Tec  | hnical  | Fouls:: | NONE |
|------------------|-------------------------|----------------------------|---------------|-----|----|--------|------|---------|---------|------|
|                  | USC                     | NU                         | Points from   | HSC | NU | l      |      |         |         | ı    |
| Biggest lead     | E (481 40 40)           | 15 (2 <sup>nd</sup> 10:01) |               | 000 | _  | Period | by P | erioa S | coring  |      |
| biggest lead     | 5 (1** 18:49)           | 15 (2" 10:01)              | Turnovers     | 9   | 12 |        | 1st  | 2nd     | TOT     |      |
| Best Scoring Run | 6(2 <sup>nd</sup> 4:34) | 8(1 <sup>st</sup> 10:55)   | Paint         | 28  | 32 |        |      |         |         |      |
| Lead Changes     |                         | 1                          | Second Chance | 11  | 24 | USC    | 31   | 44      | 75      |      |
| Times Tied       |                         | 3                          | Fast Breaks   | 5   | 0  | NU     | 33   | 44      | 77      |      |
| Time with Lead   | 02:25                   | 35:59                      | Bench         | 11  | 26 | NU     | 33   | 44      | 11      |      |

### **GAME 24: 2/8/2025 WASHINGTON 76, NORTHWESTERN 71**



Northwestern at Washington

Officials: Jeffrey Anderson, Kevin Brill, Verne Harris

| North | western - 71        | Re    | cord: 13 | 3-11 (4- | 9)    |    |      |      |    |     |     |    |    |    |     |     |     |                     |           |             |
|-------|---------------------|-------|----------|----------|-------|----|------|------|----|-----|-----|----|----|----|-----|-----|-----|---------------------|-----------|-------------|
|       |                     |       | FG       | 3P       | FT    | Re | ebou | ınds | Fo | uls | ΤD  | 40 | то | ст | Blo | cks | +/- | Shooti              | ng By Pe  | eriod       |
| NO.   | Name                | Min   | M-A      | M-A      | M-A   | OR | DR   | TOT  | PF | FD  | 11- | AS | 10 | 31 | BS  | BA  | +/- | 1st FG%             | 10-24     | 41.7%       |
| 2     | Nick Martinelli F   | 38:14 | 9-19     | 2-5      | 3-3   | 3  | 7    | 10   | 3  | 5   | 23  | 3  | 3  | 1  | 0   | 0   | -5  | 3PT%                | 2-6       | 33.3%       |
| 34    | Matthew Nicholson C | 28:31 | 3-3      | 0-0      | 2-2   | 0  | 3    | 3    | 3  | 2   | 8   | 0  | 0  | 2  | 1   | 0   | -5  | FT%                 | 8-8       | 100%        |
| 3     | Ty Berry G          | 34:11 | 6-12     | 2-7      | 0-0   | 0  | 3    | 3    | 2  | 1   | 14  | 0  | 0  | 2  | 0   | 0   | -10 | 2 <sup>nd</sup> FG% | 16-30     | 53.3%       |
| 11    | Jordan Clayton G    | 26:01 | 2-7      | 1-5      | 2-2   | 0  | 1    | 1    | 0  | 1   | 7   | 5  | 0  | 1  | 0   | 0   | -12 | 3PT%                | 6-18      | 33.3%       |
| 20    | Justin Mullins G    | 33:20 | 4-6      | 3-5      | 2-2   | 0  | 2    | 2    | 1  | 1   | 13  | 2  | 1  | 1  | 0   | 0   | -7  | FT%                 | 3-3       | 100%        |
| 5     | Keenan Fitzmorris   | 11:29 | 2-3      | 0-0      | 0-0   | 0  | 0    | 0    | 3  | 1   | 4   | 0  | 0  | 0  | 0   | 0   | 0   | GM FG%              | 26-54     | 48.1%       |
| 24    | K.J. Windham        | 13:59 | 0-2      | 0-2      | 0-0   | 0  | 0    | 0    | 0  | 0   | 0   | 2  | 2  | 1  | 0   | 0   | 7   | 3PT%                | 8-24      | 33.3%       |
| 33    | Luke Hunger         | 02:53 | 0-1      | 0-0      | 0-0   | 0  | 0    | 0    | 0  | 0   | 0   | 0  | 0  | 0  | 1   | 1   | -5  | FT%                 | 11-11     | 100.0%      |
| 44    | Angelo Ciaravino    | 11:22 | 0-1      | 0-0      | 2-2   | 0  | 2    | 2    | 1  | 1   | 2   | 0  | 1  | 1  | 0   | 0   | 12  | Dead                | Ball Rebo | ounds: 0, 0 |
| Tear  | n                   |       |          |          |       | 0  | 1    | 1    |    |     | 0   |    | 0  |    |     |     |     |                     |           |             |
| Tota  | ls                  |       | 26-54    | 8-24     | 11-11 | 3  | 19   | 22   | 15 | 12  | 71  | 12 | 7  | 9  | 2   | 1   | -5  |                     |           |             |

| Technical F | Fouls:Coach | 1st3:28Coach | 1 <sup>st</sup> 3:28 |
|-------------|-------------|--------------|----------------------|
|             |             |              |                      |

| Vash | ngton - 76          |   | Re    | cord: 12 | 2-11 (3- | 9)    |    |     |      |    |     |     |    |    |    |     |     |     |   |
|------|---------------------|---|-------|----------|----------|-------|----|-----|------|----|-----|-----|----|----|----|-----|-----|-----|---|
|      |                     |   |       | FG       | 3P       | FT    | Re | bou | ınds | Fo | uls | ΤP  | ۸. | то | от | Blo | cks | +/- | 1 |
| NO.  | Name                |   | Min   | M-A      | M-A      | M-A   | OR | DR  | TOT  | PF | FD  | 11- | АЗ | 10 | 31 | BS  | BA  | +/- | ı |
| 1    | Great Osobor        | F | 36:26 | 7-15     | 0-3      | 2-2   | 2  | 7   | 9    | 2  | 4   | 16  | 0  | 3  | 1  | 0   | 0   | 7   | 1 |
| 32   | Wilhelm Breidenbach | F | 16:12 | 0-1      | 0-1      | 0-0   | 0  | 3   | 3    | 3  | 0   | 0   | 0  | 2  | 0  | 0   | 1   | -8  | ı |
| 0    | Mekhi Mason         | G | 34:49 | 3-6      | 1-3      | 1-2   | 1  | 4   | 5    | 1  | 1   | 8   | 3  | 2  | 0  | 0   | 0   | 7   | ı |
| 8    | Tyler Harris        | G | 28:52 | 7-10     | 4-6      | 0-1   | 1  | 4   | 5    | 3  | 1   | 18  | 0  | 0  | 1  | 0   | 0   | -1  | ı |
| 9    | Zoom Diallo         | G | 22:45 | 5-6      | 0-0      | 0-1   | 1  | 1   | 2    | 0  | 3   | 10  | 1  | 5  | 0  | 0   | 1   | 3   | l |
| 6    | Tyree Ihenacho      |   | 22:43 | 2-5      | 0-2      | 1-2   | 2  | 4   | 6    | 1  | 1   | 5   | 3  | 1  | 1  | 0   | 0   | 8   | ı |
| 11   | Franck Kepnang      |   | 11:20 | 1-2      | 0-0      | 2-2   | 2  | 0   | 2    | 1  | 2   | 4   | 0  | 1  | 0  | 1   | 0   | 4   | l |
| 4    | DJ Davis            |   | 26:53 | 3-8      | 3-7      | 6-6   | 0  | 1   | 1    | 1  | 1   | 15  | 1  | 1  | 0  | 0   | 0   | 5   | ı |
| Tear | n                   |   |       | •        |          | •     | 1  | 0   | 1    |    |     | 0   |    | 1  |    |     |     | •   | 1 |
| Tota | ls                  |   |       | 28-53    | 8-22     | 12-16 | 10 | 24  | 34   | 12 | 13  | 76  | 8  | 16 | 3  | 1   | 2   | 5   | 1 |

|   | ST | Blo | cks | +/- | Shooti              | ng By Pe  | eriod      |
|---|----|-----|-----|-----|---------------------|-----------|------------|
| • | 31 | BS  | BA  | +/- | 1st FG%             | 15-31     | 48.4%      |
|   | 1  | 0   | 0   | 7   | 3PT%                | 5-13      | 38.5%      |
|   | 0  | 0   | 1   | -8  | FT%                 | 4-5       | 80%        |
|   | 0  | 0   | 0   | 7   | 2 <sup>nd</sup> FG% | 13-22     | 59.1%      |
|   | 1  | 0   | 0   | -1  | 3PT%                | 3-9       | 33.3%      |
|   | 0  | 0   | 1   | 3   | FT%                 | 8-11      | 72.7%      |
|   | 1  | 0   | 0   | 8   | GM FG%              | 28-53     | 52.8%      |
|   | 0  | 1   | 0   | 4   | 3PT%                | 8-22      | 36.4%      |
|   | 0  | 0   | 0   | 5   | FT%                 | 12-16     | 75.0%      |
|   |    |     |     |     | Dead                | Ball Rebo | unds: 0, 1 |
|   | ^  | •   | ^   | -   |                     |           |            |

Technical Fouls::NONE

|                 | NU                        | WASH                       |               |    |      |           |       |      |       |
|-----------------|---------------------------|----------------------------|---------------|----|------|-----------|-------|------|-------|
|                 |                           |                            | Points from   | NU | WASH | Period b  | v Dor | od S | orina |
| liggest lead    | 4 (1st 17:59)             | 14 (2 <sup>nd</sup> 17:11) | Turnovers     | 22 | 3    | r eriou b |       | 2nd  | TOT   |
| est Scoring Run | 11(2 <sup>nd</sup> 13:12) | 10(1st 12:33)              | Paint         | 26 | 34   |           |       |      |       |
| ead Changes     |                           | 3                          | Second Chance | 5  | 14   | NU        | 30    | 41   | 71    |
| imes Tied       |                           | 2                          | Fast Breaks   | 11 | 5    | WASH      | 39    | 37   | 76    |
| ime with Lead   | 05:05                     | 33:05                      | Bench         | 6  | 24   | WASH      | 39    | 3/   | 76    |
|                 |                           |                            |               |    |      |           |       |      |       |

### GAME 25: 2/11/2025 **OREGON 81, NORTHWESTERN 75**



Northwestern at Oregon 02/11/25 Matthew Knight Arena, Eugene

| North | western - 75      |   | Re    | cord: 13 | -12 (4- | 10)  |    |      |      |    |     |     |    |    |    |     |     |     |                     |           |             |
|-------|-------------------|---|-------|----------|---------|------|----|------|------|----|-----|-----|----|----|----|-----|-----|-----|---------------------|-----------|-------------|
|       |                   |   |       | FG       | 3P      | FT   | Re | ebou | ınds | Fo | uls | TD  | AS | то | от | Blo | cks | +/- | Shooti              | ng By Pe  | eriod       |
| NO.   | Name              |   | Min   | M-A      | M-A     | M-A  | OR | DR   | TOT  | PF | FD  | ir. | AS | 10 | 31 | BS  | BA  | +/- | 1st FG%             | 10-26     | 38.5%       |
| 2     | Nick Martinelli   | F | 38:44 | 7-18     | 0-1     | 2-5  | 3  | 3    | 6    | 3  | 6   | 16  | 2  | 2  | 1  | 0   | 2   | -6  | 3PT%                | 3-10      | 30.0%       |
| 34    | Matthew Nicholson | С | 22:45 | 2-2      | 0-0     | 0-0  | 1  | 4    | 5    | 2  | 0   | 4   | 4  | 1  | 1  | 1   | 0   | -1  | FT%                 | 2-2       | 100%        |
| 3     | Ty Berry          | G | 38:14 | 8-10     | 4-5     | 3-3  | 0  | 2    | 2    | 3  | 3   | 23  | 0  | 1  | 0  | 0   | 0   | -1  | 2 <sup>nd</sup> FG% | 21-34     | 61.8%       |
| 11    | Jordan Clayton    | G | 15:05 | 3-7      | 0-2     | 0-0  | 0  | 2    | 2    | 0  | 0   | 6   | 0  | 4  | 0  | 0   | 1   | -13 | 3PT%                | 5-9       | 55.6%       |
| 20    | Justin Mullins    | G | 34:03 | 1-6      | 0-3     | 0-1  | 3  | 2    | 5    | 3  | 2   | 2   | 4  | 0  | 0  | 0   | 0   | -1  | FT%                 | 3-8       | 37.5%       |
| 5     | Keenan Fitzmorris |   | 16:40 | 1-1      | 0-0     | 0-0  | 0  | 1    | 1    | 0  | 0   | 2   | 0  | 0  | 1  | 1   | 0   | -3  | GM FG%              | 31-60     | 51.7%       |
| 24    | K.J. Windham      |   | 27:11 | 8-14     | 4-7     | 0-1  | 0  | 2    | 2    | 3  | 3   | 20  | 3  | 1  | 1  | 0   | 0   | 7   | 3PT%                | 8-19      | 42.1%       |
| 44    | Angelo Ciaravino  |   | 05:13 | 1-1      | 0-0     | 0-0  | 0  | 1    | 1    | 1  | 0   | 2   | 0  | 1  | 0  | 1   | 0   | -8  | FT%                 | 5-10      | 50.0%       |
| 33    | Luke Hunger       |   | 02:05 | 0-1      | 0-1     | 0-0  | 0  | 1    | 1    | 1  | 0   | 0   | 0  | 1  | 0  | 0   | 0   | -4  | Dead                | Ball Rebo | ounds: 1, 0 |
| Tear  | n                 |   |       |          |         |      | 0  | 2    | 2    |    |     | 0   |    | 0  |    |     |     |     |                     |           |             |
| Tota  | ls                |   |       | 31-60    | 8-19    | 5-10 | 7  | 20   | 27   | 16 | 14  | 75  | 13 | 11 | 4  | 3   | 3   | -6  |                     |           |             |

| Orego | on - 81             |   | Re    | cord: 17 | '-8 (6-8 | 3)    |    |     |      |    |     |    |    |    |    |     |     |     |                     |           |            |
|-------|---------------------|---|-------|----------|----------|-------|----|-----|------|----|-----|----|----|----|----|-----|-----|-----|---------------------|-----------|------------|
|       |                     |   |       | FG       | 3P       | FT    | Re | bou | ınds | Fo | uls | тп | 40 | то | от | Blo | cks | +/- | Shooti              | ng By Pe  | riod       |
| NO.   | Name                |   | Min   | M-A      | M-A      | M-A   | OR | DR  | TOT  | PF | FD  | IP | AS | 10 | 51 | BS  | BA  | +/- | 1st FG%             | 15-30     | 50.0%      |
| 21    | Brandon Angel       | F | 22:38 | 2-4      | 0-1      | 4-4   | 3  | 2   | 5    | 3  | 2   | 8  | 2  | 2  | 0  | 0   | 0   | 5   | 3PT%                | 5-12      | 41.7%      |
| 32    | Nate Bittle         | С | 27:19 | 5-12     | 0-3      | 4-4   | 0  | 7   | 7    | 3  | 2   | 14 | 1  | 0  | 1  | 2   | 1   | 17  | FT%                 | 4-4       | 100%       |
| 3     | Jackson Shelstad    | G | 33:17 | 8-11     | 4-6      | 6-6   | 0  | 1   | 1    | 2  | 3   | 26 | 4  | 2  | 1  | 0   | 1   | 8   | 2 <sup>nd</sup> FG% | 9-21      | 42.9%      |
| 5     | TJ Bamba            | G | 31:31 | 2-6      | 0-2      | 0-0   | 0  | 3   | 3    | 3  | 1   | 4  | 3  | 1  | 4  | 0   | 1   | 4   | 3PT%                | 3-9       | 33.3%      |
| 9     | Keeshawn Barthelemy | G | 29:47 | 5-10     | 4-6      | 5-6   | 1  | 3   | 4    | 0  | 3   | 19 | 2  | 0  | 2  | 0   | 0   | 0   | FT%                 | 21-24     | 87.5%      |
| 2     | Jadrian Tracey      |   | 09:47 | 0-0      | 0-0      | 1-2   | 0  | 2   | 2    | 1  | 1   | 1  | 1  | 1  | 1  | 0   | 0   | -1  | GM FG%              | 24-51     | 47.1%      |
| 7     | Supreme Cook        |   | 12:29 | 1-4      | 0-0      | 2-2   | 1  | 3   | 4    | 0  | 1   | 4  | 0  | 1  | 2  | 0   | 0   | -11 | 3PT%                | 8-21      | 38.1%      |
| 10    | Kwame Evans Jr.     |   | 16:04 | 0-0      | 0-0      | 1-2   | 1  | 1   | 2    | 0  | 2   | 1  | 2  | 0  | 0  | 1   | 0   | 1   | FT%                 | 25-28     | 89.3%      |
| 0     | Ra'Heim Moss        |   | 15:50 | 1-3      | 0-2      | 2-2   | 0  | 0   | 0    | 2  | 1   | 4  | 0  | 1  | 0  | 0   | 0   | 7   | Dead                | Ball Rebo | unds: 2, 1 |
| 11    | Mookie Cook         |   | 01:18 | 0-1      | 0-1      | 0-0   | 1  | 0   | 1    | 0  | 0   | 0  | 1  | 0  | 0  | 0   | 0   | 0   |                     |           |            |
| Tear  | n                   |   |       |          |          |       | 1  | 3   | 4    |    |     | 0  |    | 0  |    |     |     |     |                     |           |            |
| Tota  | ls                  |   |       | 24-51    | 8-21     | 25-28 | 8  | 25  | 33   | 14 | 16  | 81 | 16 | 8  | 11 | 3   | 3   | 6   |                     |           |            |

|                         |               |     |     |        | Te   | chnica | I Fouls | ::N |
|-------------------------|---------------|-----|-----|--------|------|--------|---------|-----|
| ORE                     | Points from   | NOR | ORE | Period | b D. |        |         |     |
| 17 (1st 1:12)           |               | -   | -   | Period |      |        |         |     |
|                         | Turnovers     | 14  | 18  |        | 1st  | 2nd    | TOT     |     |
| 9(1 <sup>st</sup> 1:12) | Paint         | 36  | 24  |        | 25   |        | 75      | i   |
| 2                       | Second Chance | 9   | 9   | NOR    | 25   | 50     | /5      |     |
| 2                       | Fast Breaks   | 2   | 16  | ORE    | 39   | 42     | 81      | i   |
| 00 00                   |               | •   | 40  | URE    | 39   | 42     | 81      |     |

### **GAME 26: 2/16/2025 NEBRASKA 68, NORTHWESTERN 64**



Official Basketball Box Score - Final Nebraska at Northwestern

Officials: Paul Szelc, Kelly Pfeifer, Terry Oglesby

| Nebra | ıska - 68        | Re    | cord: 17 | -9 (7-8 | )     |    |     |     |    |     |     |    |    |    |     |     |     |                     |           |            |
|-------|------------------|-------|----------|---------|-------|----|-----|-----|----|-----|-----|----|----|----|-----|-----|-----|---------------------|-----------|------------|
|       |                  |       | FG       | 3P      | FT    | Re | bou | nds | Fo | uls | TD  | 40 | то | от | Blo | cks | +/- | Shooti              | ng By Pe  | eriod      |
| NO.   | Name             | Min   | M-A      | M-A     | M-A   | OR | DR  | TOT | PF | FD  | ir. | AS | 10 | 31 | BS  | BA  | +/- | 1 <sup>st</sup> FG% | 6-22      | 27.3%      |
| 4     | Juwan Gary F     | 32:49 | 4-7      | 2-3     | 7-7   | 1  | 0   | 1   | 3  | 5   | 17  | 0  | 3  | 2  | 1   | 1   | 7   | 3PT%                | 1-10      | 10.0%      |
| 23    | Andrew Morgan F  | 17:18 | 2-5      | 0-0     | 5-8   | 2  | 2   | 4   | 1  | 4   | 9   | 1  | 2  | 1  | 3   | 0   | -7  | FT%                 | 8-12      | 66.7%      |
| 1     | Sam Hoiberg G    | 25:09 | 0-1      | 0-1     | 0-0   | 0  | 2   | 2   | 3  | 0   | 0   | 3  | 1  | 3  | 0   | 0   | 1   | 2 <sup>nd</sup> FG% | 14-23     | 60.9%      |
| 3     | Brice Williams G | 38:44 | 6-14     | 1-5     | 8-10  | 0  | 4   | 4   | 1  | 7   | 21  | 4  | 4  | 3  | 0   | 2   | 4   | 3PT%                | 5-8       | 62.5%      |
| 24    | Rollie Worster G | 27:25 | 0-4      | 0-2     | 0-0   | 1  | 2   | 3   | 1  | 1   | 0   | 4  | 0  | 0  | 0   | 0   | -1  | FT%                 | 14-16     | 87.5%      |
| 0     | Connor Essegian  | 23:18 | 3-7      | 2-5     | 0-0   | 0  | 4   | 4   | 0  | 0   | 8   | 2  | 1  | 1  | 0   | 0   | 12  | GM FG%              | 20-45     | 44.4%      |
| 34    | Braxton Meah     | 22:38 | 4-5      | 0-0     | 2-3   | 0  | 7   | 7   | 1  | 3   | 10  | 0  | 2  | 0  | 2   | 0   | 9   | 3PT%                | 6-18      | 33.3%      |
| 2     | Ahron Ulis       | 03:02 | 0-0      | 0-0     | 0-0   | 0  | 0   | 0   | 2  | 0   | 0   | 0  | 1  | 0  | 0   | 0   | -5  | FT%                 | 22-28     | 78.6%      |
| 12    | Gavin Griffiths  | 08:35 | 1-2      | 1-2     | 0-0   | 0  | 0   | 0   | 1  | 1   | 3   | 0  | 0  | 1  | 0   | 0   | 0   | Dead                | Ball Rebo | unds: 2, 1 |
| 31    | Cale Jacobsen    | 01:02 | 0-0      | 0-0     | 0-0   | 0  | 0   | 0   | 0  | 0   | 0   | 0  | 0  | 0  | 0   | 0   | 0   |                     |           |            |
| Tear  | n                |       |          |         |       | 1  | 1   | 2   |    |     | 0   |    | 0  |    | •   |     |     |                     |           |            |
| Tota  | ls               |       | 20-45    | 6-18    | 22-28 | 5  | 22  | 27  | 13 | 21  | 68  | 14 | 14 | 11 | 6   | 3   | 4   |                     |           |            |

| North | western - 64      |   | Red   | cord: 13 | -13 (4-1 | 11) |    |     |     |    |     |    |     |      |       |     |        |     |
|-------|-------------------|---|-------|----------|----------|-----|----|-----|-----|----|-----|----|-----|------|-------|-----|--------|-----|
|       |                   |   |       | FG       | 3P       | FT  | Re | bou | nds | Fo | uls | TP | 4.0 | то   | СТ    | Blo | cks    | +/- |
| NO.   | Name              |   | Min   | M-A      | M-A      | M-A | OR | DR  | TOT | PF | FD  | IP | AS  | 10   | 51    | BS  | BA     | +/- |
| 2     | Nick Martinelli   | F | 39:00 | 11-25    | 0-1      | 1-2 | 5  | 4   | 9   | 3  | 2   | 23 | 2   | 4    | 3     | 1   | 1      | -7  |
| 34    | Matthew Nicholson | C | 27:58 | 2-7      | 0-0      | 0-1 | 5  | 7   | 12  | 2  | 3   | 4  | 2   | 2    | 1     | 1   | 0      | 3   |
| 3     | Ty Berry          | G | 35:42 | 7-18     | 6-15     | 3-3 | 1  | 1   | 2   | 4  | 4   | 23 | 2   | 3    | 0     | 0   | 0      | -10 |
| 11    | Jordan Clayton    | G | 21:08 | 0-3      | 0-0      | 0-0 | 0  | 2   | 2   | 2  | 1   | 0  | 2   | 1    | 0     | 0   | 0      | 2   |
| 20    | Justin Mullins    | G | 32:42 | 2-5      | 0-0      | 0-0 | 0  | 3   | 3   | 1  | 1   | 4  | 2   | 3    | 2     | 1   | 3      | 8   |
| 5     | Keenan Fitzmorris |   | 11:58 | 2-2      | 0-0      | 0-0 | 4  | 2   | 6   | 2  | 0   | 4  | 1   | 1    | 0     | 0   | 0      | -6  |
| 24    | K.J. Windham      |   | 18:43 | 0-7      | 0-3      | 0-0 | 0  | 2   | 2   | 5  | 1   | 0  | 3   | 0    | 0     | 0   | 1      | -4  |
| 44    | Angelo Ciaravino  |   | 12:49 | 2-5      | 1-1      | 1-2 | 4  | 1   | 5   | 2  | 1   | 6  | 0   | 2    | 2     | 0   | 1      | -6  |
| Tear  | n                 |   |       |          |          | •   | 4  | 1   | 5   |    |     | 0  |     | 0    |       |     |        |     |
| Tota  | ls                |   |       | 26-72    | 7-20     | 5-8 | 23 | 23  | 46  | 21 | 13  | 64 | 14  | 16   | 8     | 3   | 6      | -4  |
|       |                   |   |       |          |          |     |    |     |     |    |     |    | T   | echi | nical | Fou | ıls::N | ONE |

| -/-  | Shooti              | ng By Pe  | eriod      |
|------|---------------------|-----------|------------|
| ,,,, | 1st FG%             | 14-38     | 36.8%      |
| 7    | 3PT%                | 5-17      | 29.4%      |
| 3    | FT%                 | 3-6       | 50%        |
| 10   | 2 <sup>nd</sup> FG% | 12-34     | 35.3%      |
| 2    | 3PT%                | 2-3       | 66.7%      |
| 8    | FT%                 | 2-2       | 100%       |
| 6    | GM FG%              | 26-72     | 36.1%      |
| 4    | 3PT%                | 7-20      | 35.0%      |
| 6    | FT%                 | 5-8       | 62.5%      |
|      | Dead                | Ball Rebo | unds: 3, 1 |
|      |                     |           |            |

Technical Fouls::NONE

|                  | UNL  | NU                         |               |     |    |        |       |         |        |
|------------------|--|----------------------------|---------------|-----|----|--------|-------|---------|--------|
|                  |  |                            | Points from   | UNL | NU | Period | by Pe | eriod S | corina |
| Biggest lead     | 4 (2 <sup>nd</sup> 0:01)                                 | 20 (2 <sup>nd</sup> 19:15) | Turnovers     | 17  | 9  |        | 1st   | 2nd     | TOT    |
| Best Scoring Run | ng Run 11(2 <sup>nd</sup> 11:47) 8(1 <sup>st</sup> 8:06) |                            | Paint         | 18  | 36 |        |       |         |        |
| ead Changes      |  | 3                          | Second Chance | 8   | 18 | UNL    | 21    | 47      | 68     |
| imes Tied        |  | 4                          | Fast Breaks   | 10  | 10 | NU     | 36    | 28      | 64     |
| ime with Lead    | 01:52  | 36:06                      | Bench         | 21  | 10 | NU     | 36    | 28      | 64     |

### **GAME 27: 2/20/2025 NORTHWESTERN 70, OHIO STATE 49**



Biggest lead

1 (1<sup>st</sup> 11:44) Best Scoring Run 7(1st 12:51) Lead Changes

Official Basketball Box Score - Final Northwestern at Ohio State 02/20/25 Value City Arena, Columbus, Ohio 2024-25 Men's Basketball

NC44

|      |                   |   |       | FG    | 3P   | FT    | Re | bou | nds | Fo | uls |    |    |    |    | Blo | cks |     | Shootii             | ng By Pe  | eriod      |
|------|-------------------|---|-------|-------|------|-------|----|-----|-----|----|-----|----|----|----|----|-----|-----|-----|---------------------|-----------|------------|
| NO.  | Name              |   | Min   | M-A   | M-A  | M-A   | OR | DR  | TOT |    | FD  | TP | AS | то | ST | BS  | ВА  | +/- | 1 <sup>st</sup> FG% | 13-30     | 43.3%      |
| 2    | Nick Martinelli   | F | 32:52 | 7-15  | 0-3  | 4-4   | 0  | 5   | 5   | 2  | 3   | 18 | 0  | 3  | 0  | 0   | 0   | 19  | 3PT%                | 1-6       | 16.7%      |
| 34   | Matthew Nicholson | С | 30:53 | 5-6   | 0-0  | 0-1   | 3  | 1   | 4   | 2  | 1   | 10 | 0  | 0  | 1  | 2   | 0   | 12  | FT%                 | 4-5       | 80%        |
| 3    | Ty Berry          | G | 38:08 | 6-12  | 0-4  | 3-3   | 2  | 4   | 6   | 3  | 4   | 15 | 1  | 1  | 1  | 0   | 0   | 21  | 2nd FG%             | 12-24     | 50.0%      |
| 11   | Jordan Clayton    | G | 11:03 | 0-2   | 0-1  | 0-0   | 0  | 3   | 3   | 3  | 0   | 0  | 2  | 1  | 0  | 0   | 1   | 7   | 3PT%                | 1-8       | 12.5%      |
| 20   | Justin Mullins    | G | 23:49 | 1-5   | 0-2  | 0-0   | 3  | 3   | 6   | 1  | 0   | 2  | 0  | 1  | 1  | 0   | 0   | 6   | FT%                 | 14-14     | 100%       |
| 24   | K.J. Windham      |   | 29:02 | 4-9   | 2-4  | 5-5   | 0  | 3   | 3   | 1  | 4   | 15 | 2  | 2  | 0  | 0   | 0   | 14  | GM FG%              | 25-54     | 46.3%      |
| 5    | Keenan Fitzmorris |   | 09:07 | 1-3   | 0-0  | 2-2   | 1  | 0   | 1   | 1  | 1   | 4  | 0  | 1  | 0  | 0   | 0   | 9   | 3PT%                | 2-14      | 14.3%      |
| 44   | Angelo Ciaravino  |   | 25:01 | 1-2   | 0-0  | 4-4   | 2  | 3   | 5   | 3  | 5   | 6  | 0  | 0  | 1  | 0   | 0   | 17  | FT%                 | 18-19     | 94.7%      |
| 43   | Blake Smith       |   | 00:05 | 0-0   | 0-0  | 0-0   | 0  | 0   | 0   | 0  | 0   | 0  | 0  | 0  | 0  | 0   | 0   | 0   | Dead                | Ball Rebo | unds: 0. 0 |
| Tear | n                 |   |       |       |      |       | 2  | 1   | 3   |    |     | 0  |    | 2  |    |     |     |     |                     |           |            |
| Tota | ls                |   |       | 25-54 | 2-14 | 18-19 | 13 | 23  | 36  | 16 | 18  | 70 | 5  | 11 | 4  | 2   | 1   | 21  |                     |           |            |

|      |                 |   |       | FG    | 3P   | FT    | Re | bou | ınds | Fo | uls | į  | •• | то |    | Blo | cks | ٠,  |
|------|-----------------|---|-------|-------|------|-------|----|-----|------|----|-----|----|----|----|----|-----|-----|-----|
| NO.  | Name            |   | Min   | M-A   | M-A  | M-A   | OR | DR  | TOT  | PF | FD  | TP | AS | 10 | SI | BS  | BA  | +/- |
| 8    | Micah Parrish   | F | 34:10 | 5-13  | 3-9  | 3-4   | 0  | 1   | 1    | 2  | 4   | 16 | 0  | 2  | 1  | 0   | 0   | -20 |
| 13   | Sean Stewart    | F | 25:47 | 2-3   | 0-0  | 0-0   | 3  | 5   | 8    | 3  | 1   | 4  | 0  | 2  | 0  | 1   | 0   | -10 |
| 21   | Devin Royal     | F | 26:33 | 0-4   | 0-0  | 4-4   | 2  | 2   | 4    | 3  | 3   | 4  | 1  | 4  | 0  | 0   | 1   | -6  |
| 0    | John Mobley Jr. | G | 24:53 | 1-8   | 0-5  | 2-2   | 0  | 0   | 0    | 2  | 2   | 4  | 2  | 3  | 1  | 0   | 0   | -19 |
| 2    | Bruce Thornton  | G | 34:09 | 6-12  | 0-3  | 1-2   | 0  | 1   | 1    | 2  | 4   | 13 | 4  | 2  | 2  | 0   | 1   | -18 |
| 17   | Ivan Njegovan   |   | 05:37 | 0-0   | 0-0  | 0-0   | 0  | 1   | 1    | 1  | 0   | 0  | 0  | 0  | 0  | 0   | 0   | -6  |
| 6    | Ques Glover     |   | 22:56 | 2-10  | 1-3  | 1-1   | 1  | 1   | 2    | 1  | 2   | 6  | 1  | 2  | 0  | 0   | 0   | -5  |
| 12   | Evan Mahaffey   |   | 13:47 | 1-1   | 0-0  | 0-0   | 1  | 1   | 2    | 2  | 0   | 2  | 0  | 0  | 1  | 0   | 0   | -14 |
| 20   | Colin White     |   | 09:53 | 0-1   | 0-1  | 0-0   | 0  | 1   | 1    | 2  | 0   | 0  | 0  | 0  | 0  | 0   | 0   | -4  |
| 25   | Austin Parks    |   | 02:15 | 0-0   | 0-0  | 0-0   | 0  | 0   | 0    | 0  | 0   | 0  | 0  | 0  | 0  | 0   | 0   | -3  |
| Tear | n               |   |       |       |      |       | 3  | 4   | 7    |    |     | 0  |    | 1  |    |     |     |     |
| Tota | ls              |   |       | 17-52 | 4-21 | 11-13 | 10 | 17  | 27   | 18 | 16  | 49 | 8  | 16 | 5  | 1   | 2   | -2  |

|                  |                           |                         |               |    |     |        | 160   | iiiicai | i ouis. |
|------------------|---------------------------|-------------------------|---------------|----|-----|--------|-------|---------|---------|
|                  | NU                        | OSU                     | Points from   | NU | osu |        |       |         |         |
| Biggest lead     | 28 (2 <sup>nd</sup> 9:24) | 0 (48] 40.00)           |               |    |     | Period | by Pe | eriod S | coring  |
|                  | ,                         | - (                     | Turnovers     | 18 | 6   |        | 1st   | 2nd     | TOT     |
| Best Scoring Run | 14(2 <sup>nd</sup> 14:59) | 7(2 <sup>nd</sup> 5:49) | Paint         | 40 | 22  |        |       |         | 70      |
| Lead Changes     | 1                         |                         | Second Chance | 11 | 5   | NU     | 31    | 39      | 70      |
| Times Tied       | 0                         | 1                       | Fast Breaks   | 2  | 2   | osu    | 24    | 25      | 49      |
| Time with Lead   | 34:21                     | 04:42                   | Bench         | 25 | 8   | 030    | 24    | 23      | 49      |
|                  |                           |                         |               |    |     |        |       |         |         |

|   | 3110011             | ng by Pe  | riou       |
|---|---------------------|-----------|------------|
|   | 1 <sup>st</sup> FG% | 10-28     | 35.7%      |
| ) | 3PT%                | 2-11      | 18.2%      |
| ) | FT%                 | 2-2       | 100%       |
| ı | 2 <sup>nd</sup> FG% | 7-24      | 29.2%      |
| ) | 3PT%                | 2-10      | 20.0%      |
|   | FT%                 | 9-11      | 81.8%      |
|   | GM FG%              | 17-52     | 32.7%      |
|   | 3PT%                | 4-21      | 19.0%      |
| ŀ | FT%                 | 11-13     | 84.6%      |
| Т | Dead                | Ball Rebo | unds: 4, 0 |
| L |                     |           |            |
|   |                     |           |            |

| Shoot               | ing By Pe | eriod |
|---------------------|-----------|-------|
| 1st FG%             | 10-28     | 35.7% |
| 3PT%                | 2-11      | 18.2% |
| FT%                 | 2-2       | 100%  |
| 2 <sup>nd</sup> FG% | 7-24      | 29.2% |
| 3PT%                | 2-10      | 20.0% |
| FT%                 | 9-11      | 81.8% |
| GM FG%              | 17-52     | 32.7% |
| 3PT%                | 4-21      | 19.0% |
| FT%                 | 11-13     | 84.6% |

| 0 | -4  | Dead Ball Rebounds: 4, 0 |
|---|-----|--------------------------|
| 0 | -3  |                          |
|   |     |                          |
| 2 | -21 |                          |

|                  | NWU                       | UMN                     |
|------------------|---------------------------|-------------------------|
| Biggest lead     | 17 (2 <sup>nd</sup> 7:05) | 0 (1st 20:00)           |
| Best Scoring Run | 10(1 <sup>st</sup> 17:45) | 8(1 <sup>st</sup> 7:04) |
| Lead Changes     | C                         |                         |
| Times Tied       | 1                         |                         |
| Time with Lead   | 39:23                     | 00:00                   |

### **GAME 28: 2/25/2025 NORTHWESTERN 75, MINNESOTA 63**

Official Basketball Box Score - Final **Northwestern at Minnesota** 02/25/25 Williams Arena, Minneapolis 2024-25 Men's Basketball

|      |                   |   |       | FG    | 3P   | FT    | Re | bou | nds | Fo | uls | Ŧ  | 40 | то  |      | Blo  | cks  | +/- | Shooti              | ng By Pe  | riod     |
|------|-------------------|---|-------|-------|------|-------|----|-----|-----|----|-----|----|----|-----|------|------|------|-----|---------------------|-----------|----------|
| NO.  | Name              |   | Min   | M-A   | M-A  | M-A   | OR | DR  | тот | PF | FD  | IP | AS | 10  | 51   | BS   | BA   | +/- | 1st FG%             | 14-28     | 50.0%    |
| 2    | Nick Martinelli   | F | 34:06 | 11-20 | 3-5  | 4-5   | 2  | 3   | 5   | 3  | 5   | 29 | 1  | 3   | 1    | 0    | 1    | 9   | 3PT%                | 7-11      | 63.6%    |
| 34   | Matthew Nicholson | С | 20:01 | 1-2   | 0-0  | 2-4   | 0  | 3   | 3   | 3  | 6   | 4  | 3  | 0   | 0    | 0    | 1    | 9   | FT%                 | 1-1       | 100%     |
| 3    | Ty Berry          | G | 31:15 | 3-7   | 2-4  | 1-1   | 0  | 7   | 7   | 1  | 1   | 9  | 3  | 1   | 0    | 0    | 1    | 12  | 2 <sup>nd</sup> FG% | 14-29     | 48.3%    |
| 11   | Jordan Clayton    | G | 20:31 | 2-4   | 2-3  | 0-0   | 0  | 0   | 0   | 2  | 1   | 6  | 3  | 1   | 1    | 0    | 0    | 19  | 3PT%                | 2-7       | 28.6%    |
| 20   | Justin Mullins    | G | 36:46 | 4-6   | 0-2  | 0-2   | 0  | 6   | 6   | 3  | 2   | 8  | 1  | 0   | 1    | 0    | 0    | 7   | FT%                 | 9-15      | 60%      |
| 24   | K.J. Windham      |   | 23:56 | 2-5   | 1-3  | 3-4   | 1  | 1   | 2   | 1  | 2   | 8  | 7  | 3   | 3    | 0    | 0    | -1  | GM FG%              | 28-57     | 49.1%    |
| 5    | Keenan Fitzmorris |   | 07:28 | 0-0   | 0-0  | 0-0   | 0  | 0   | 0   | 1  | 0   | 0  | 0  | 0   | 0    | 1    | 0    | 3   | 3PT%                | 9-18      | 50.0%    |
| 44   | Angelo Ciaravino  |   | 08:35 | 1-4   | 1-1  | 0-0   | 0  | 1   | 1   | 1  | 0   | 3  | 1  | 0   | 0    | 1    | 0    | 1   | FT%                 | 10-16     | 62.5%    |
| 33   | Luke Hunger       |   | 17:22 | 4-9   | 0-0  | 0-0   | 2  | 2   | 4   | 2  | 0   | 8  | 2  | 0   | 0    | 0    | 3    | 1   | Dead                | Ball Rebo | unds: 3, |
| Tear | n                 |   |       |       |      |       | 3  | 2   | 5   |    |     | 0  |    | 0   |      |      |      |     |                     |           |          |
| Tota | ls                |   |       | 28-57 | 9-18 | 10-16 | 8  | 25  | 33  | 17 | 17  | 75 | 21 | 8   | 6    | 2    | 6    | 12  |                     |           |          |
|      |                   |   |       |       |      |       |    |     |     |    |     |    | Τe | chn | ical | Foul | s::N | ONE |                     |           |          |

|      |                   |   |       | FG    | 3P   | FT    | Re | bou | ınds | Fo | uls | į  | •• |    |    | Blo | cks |     | Shooti              | ng By Pe  | riod     |
|------|-------------------|---|-------|-------|------|-------|----|-----|------|----|-----|----|----|----|----|-----|-----|-----|---------------------|-----------|----------|
| NO.  | Name              |   | Min   | M-A   | M-A  | M-A   | OR | DR  | TOT  | PF | FD  | IP | AS | то | SI | BS  | BA  | +/- | 1st FG%             | 12-28     | 42.9%    |
| 3    | Dawson Garcia     | F | 40:00 | 9-20  | 3-7  | 5-5   | 3  | 6   | 9    | 2  | 5   | 26 | 1  | 1  | 0  | 1   | 1   | -12 | 3PT%                | 4-9       | 44.4%    |
| 23   | Parker Fox        | F | 16:01 | 3-3   | 0-0  | 0-0   | 1  | 1   | 2    | 4  | 1   | 6  | 1  | 0  | 0  | 0   | 0   | -16 | FT%                 | 3-5       | 60%      |
| 2    | Mike Mitchell Jr. | G | 30:40 | 0-6   | 0-4  | 0-0   | 0  | 1   | 1    | 2  | 0   | 0  | 4  | 0  | 1  | 0   | 0   | -10 | 2 <sup>nd</sup> FG% | 12-29     | 41.4%    |
| 11   | Femi Odukale      | G | 39:53 | 2-7   | 0-1  | 3-5   | 1  | 6   | 7    | 2  | 5   | 7  | 5  | 4  | 0  | 3   | 1   | -12 | 3PT%                | 1-10      | 10.0%    |
| 25   | Lu'cye Patterson  | G | 21:16 | 3-10  | 1-4  | 0-0   | 1  | 0   | 1    | 2  | 2   | 7  | 1  | 3  | 2  | 0   | 0   | -21 | FT%                 | 7-9       | 77.8%    |
| 00   | Frank Mitchell    |   | 15:21 | 4-5   | 0-0  | 2-4   | 2  | 2   | 4    | 2  | 3   | 10 | 0  | 1  | 0  | 2   | 0   | 1   | GM FG%              | 24-57     | 42.1%    |
| 1    | Isaac Asuma       |   | 29:13 | 2-4   | 0-1  | 0-0   | 2  | 4   | 6    | 2  | 1   | 4  | 2  | 2  | 0  | 0   | 0   | 10  | 3PT%                | 5-19      | 26.3%    |
| 24   | Brennan Rigsby    |   | 07:36 | 1-2   | 1-2  | 0-0   | 0  | 1   | 1    | 1  | 0   | 3  | 1  | 0  | 0  | 0   | 0   | 0   | FT%                 | 10-14     | 71.4%    |
| Tear | n                 |   |       |       |      |       | 2  | 3   | 5    |    |     | 0  |    | 2  |    |     |     |     | Dead                | Ball Rebo | unds: 0, |
| Tota | ls                |   |       | 24-57 | 5-19 | 10-14 | 12 | 24  | 36   | 17 | 17  | 63 | 15 | 13 | 3  | 6   | 2   | -12 |                     |           |          |

|                  |                           |                         |               |      |     |        | 160   | iiiiica | rouis. | .IVOI |
|------------------|---------------------------|-------------------------|---------------|------|-----|--------|-------|---------|--------|-------|
|                  | NWU                       | UMN                     | Points from   | NWII | UMN |        |       |         |        | r     |
| Biggest lead     | 17 (2 <sup>nd</sup> 7:05) | 0 (1st 20:00)           |               | 12   | 4   | Period | by Pe | 2nd     | TOT    | ŀ     |
| Best Scoring Run | 10(1 <sup>st</sup> 17:45) | 8(1 <sup>st</sup> 7:04) | Paint         | 36   | 38  |        |       |         |        | ſ     |
| Lead Changes     | (                         | )                       | Second Chance | 16   | 14  | NWU    | 36    | 39      | 75     | ı     |
| Times Tied       | 1                         |                         | Fast Breaks   | 2    | 2   | UMN    | 31    | 32      | 63     | i     |
| Time with Lead   | 39:23                     | 00:00                   | Bench         | 19   | 17  | UMIN   | 31    | 32      | 63     | 1     |

### **GAME 29: 2/28/2025 NORTHWESTERN 68, IOWA 57**



lowa at Northwestern 02/28/25 Welsh-Ryan Arena, Evanston, III. 2024-25 Men's Basketball

| lowa | - 57             |   | Red   | ord: 15 | -14 (6- | 12)  |    |     |      |    |     |     |    |      |       |     |       |     |                 |         |           |          |
|------|------------------|---|-------|---------|---------|------|----|-----|------|----|-----|-----|----|------|-------|-----|-------|-----|-----------------|---------|-----------|----------|
|      |                  |   |       | FG      | 3P      | FT   | Re | bou | ınds | Fo | uls | ΤP  | AS | то   | ет    | Blo | cks   | +/- |                 | Shootii | ng By Pe  | riod     |
| NO.  | Name             |   | Min   | M-A     | M-A     | M-A  | OR | DR  | TOT  | PF | FD  | ir. | АЗ | 10   | 31    | BS  | BA    | +/- | 1 <sup>st</sup> | FG%     | 10-29     | 34.5%    |
| 7    | Seydou Traore    | F | 11:12 | 1-3     | 0-0     | 0-0  | 0  | 3   | 3    | 1  | 0   | 2   | 0  | 1    | 1     | 0   | 2     | -5  |                 | зрт%    | 4-11      | 36.4%    |
| 13   | Ladji Dembele    | F | 24:29 | 2-6     | 0-2     | 0-0  | 0  | 3   | 3    | 3  | 0   | 4   | 2  | 1    | 0     | 1   | 1     | -6  |                 | FT%     | 2-2       | 100%     |
| 20   | Payton Sandfort  | F | 30:11 | 3-13    | 0-4     | 3-4  | 3  | 6   | 9    | 3  | 5   | 9   | 3  | 2    | 0     | 0   | 0     | -17 | 2 <sup>nd</sup> | FG%     | 11-29     | 37.9%    |
| 3    | Drew Thelwell    | G | 33:03 | 5-7     | 4-4     | 0-0  | 0  | 1   | -1   | 1  | 2   | 14  | 3  | 0    | 1     | 0   | 0     | -9  |                 | зрт%    | 4-14      | 28.6%    |
| 4    | Josh Dix         | G | 34:15 | 3-12    | 2-7     | 2-2  | 0  | 4   | 4    | 3  | 2   | 10  | 2  | 0    | 0     | 0   | 0     | -11 |                 | FT%     | 5-8       | 62.5%    |
| 2    | Brock Harding    |   | 25:55 | 2-7     | 0-2     | 0-1  | 1  | 3   | 4    | 3  | 2   | 4   | 7  | 1    | 2     | 0   | 2     | -8  | GM              | FG%     | 21-58     | 36.2%    |
| 24   | Pryce Sandfort   |   | 17:49 | 3-8     | 2-6     | 0-0  | 1  | 0   | 1    | 1  | 1   | 8   | 0  | 1    | 0     | 0   | 0     | 3   |                 | зрт%    | 8-25      | 32.0%    |
| 0    | Even Brauns      |   | 12:15 | 2-2     | 0-0     | 1-1  | 0  | 1   | 1    | 3  | 2   | 5   | 0  | 0    | 0     | 0   | 0     | -3  |                 | FT%     | 7-10      | 70.0%    |
| 14   | Carter Kingsbury |   | 07:35 | 0-0     | 0-0     | 1-2  | 0  | 0   | 0    | 0  | 1   | 1   | 0  | 0    | 0     | 0   | 0     | 3   |                 | Dead    | Ball Rebo | unds: 1, |
| 44   | Riley Mulvey     |   | 03:16 | 0-0     | 0-0     | 0-0  | 1  | 2   | 3    | 0  | 0   | 0   | 0  | 0    | 0     | 0   | 0     | -2  |                 |         |           |          |
| Tear | n                |   |       |         |         |      | 3  | 0   | 3    |    |     | 0   |    | 1    |       |     |       |     |                 |         |           |          |
| Tota | ls               |   |       | 21-58   | 8-25    | 7-10 | 9  | 23  | 32   | 18 | 15  | 57  | 17 | 7    | 4     | 1   | 5     | -11 |                 |         |           |          |
|      |                  |   |       |         |         |      |    |     |      |    |     |     | Т  | echi | nical | Fou | ls::N | ONE |                 |         |           |          |

| hwestern - 68 | Record: 16-13 (7-11) |
|---------------|----------------------|

| North | western - 68      |   | Re    | cord: 16 | -13 (7- | 11)   |    |     |      |    |     |    |    |    |    |     |     |      |
|-------|-------------------|---|-------|----------|---------|-------|----|-----|------|----|-----|----|----|----|----|-----|-----|------|
|       |                   |   |       | FG       | 3P      | FT    | Re | bou | ınds | Fo | uls | TP | •  | то | ОТ | Blo | cks |      |
| NO.   | Name              |   | Min   | M-A      | M-A     | M-A   | OR | DR  | TOT  | PF | FD  | IP | AS | 10 | 51 | BS  | BA  | +/-  |
| 2     | Nick Martinelli   | F | 39:20 | 5-14     | 0-1     | 6-6   | 3  | 6   | 9    | 1  | 4   | 16 | 3  | 2  | 0  | 0   | 1   | 11   |
| 34    | Matthew Nicholson | C | 17:27 | 0-0      | 0-0     | 3-4   | 1  | 5   | 6    | 0  | 3   | 3  | 3  | 0  | 1  | 3   | 0   | 2    |
| 3     | Ty Berry          | G | 38:50 | 3-8      | 2-6     | 0-0   | 1  | 5   | 6    | 1  | 2   | 8  | 4  | 0  | 2  | 0   | 0   | 12   |
| 11    | Jordan Clayton    | G | 15:14 | 1-4      | 1-3     | 0-0   | 0  | 1   | 1    | 4  | 0   | 3  | 0  | 0  | 0  | 0   | 0   | 3    |
| 20    | Justin Mullins    | G | 31:24 | 3-7      | 2-4     | 2-5   | 0  | 3   | 3    | 3  | 2   | 10 | 3  | 2  | 0  | 0   | 0   | 9    |
| 24    | K.J. Windham      |   | 26:39 | 6-10     | 4-7     | 4-6   | 1  | 4   | 5    | 2  | 3   | 20 | 2  | 2  | 0  | 0   | 0   | 8    |
| 44    | Angelo Ciaravino  |   | 09:47 | 1-4      | 0-2     | 0-0   | 2  | 2   | 4    | 2  | 0   | 2  | 0  | 0  | 1  | 0   | 0   | 1    |
| 33    | Luke Hunger       |   | 12:45 | 2-3      | 0-0     | 0-2   | 1  | 1   | 2    | 1  | 4   | 4  | 0  | 0  | 0  | 0   | 0   | 7    |
| 5     | Keenan Fitzmorris |   | 08:35 | 1-2      | 0-0     | 0-0   | 0  | 2   | 2    | 1  | 0   | 2  | 1  | 0  | 0  | 2   | 0   | 2    |
| Tear  | n                 |   |       |          |         |       | 0  | 0   | 0    |    |     | 0  |    | 1  |    |     |     |      |
| Tota  | ıls               |   |       | 22-52    | 9-23    | 15-23 | 9  | 29  | 38   | 15 | 18  | 68 | 16 | 7  | 4  | 5   | 1   | 11   |
|       |                   |   |       |          |         |       |    |     |      |    |     |    | Τ. |    |    | F   | N I | ONIE |

| Shooti              | ng By Pe | eriod |
|---------------------|----------|-------|
| 1st FG%             | 9-28     | 32.1% |
| 3PT%                | 5-13     | 38.5% |
| FT%                 | 7-11     | 63.6% |
| 2 <sup>nd</sup> FG% | 13-24    | 54.2% |
| 3PT%                | 4-10     | 40.0% |
| FT%                 | 8-12     | 66.7% |
| GM FG%              | 22-52    | 42.3% |
| 3PT%                | 9-23     | 39.1% |
| FT%                 | 15-23    | 65.2% |

57

|                  | IOWA                      | NU                        | Г  |
|------------------|---------------------------|---------------------------|----|
| Biggest lead     | 0 (1 <sup>st</sup> 20:00) | 13 (2 <sup>nd</sup> 0:49) | ŀ  |
| Best Scoring Run | 8(1 <sup>st</sup> 10:24)  | 10(1 <sup>st</sup> 12:05) | lt |
| Lead Changes     |                           | 0                         | ı  |
| Times Tied       |                           | 2                         | П  |
| Time with Lead   | 00:00                     | 38:00                     | П  |

| oints from   | IOWA | NU |       | Period b | y Pe | riod S |   |
|--------------|------|----|-------|----------|------|--------|---|
| ırnovers     | 3    | 4  |       |          | 1st  | 2nd    | ı |
| aint         | 20   | 24 |       |          |      | 31     | ı |
| econd Chance | 4    | 14 |       | IOWA     | 26   | 31     |   |
| st Breaks    | 6    | 0  |       | AULI     | 00   | 38     | ı |
| anch         | 18   | 28 | 10000 | 38       |      |        |   |

### **GAME 30: 3/3/2025 UCLA 73, NORTHWESTERN 69**



UCLA at Northwestern 03/03/25 Welsh-Ryan Arena, Evanston 2024-25 Men's Basketball

Officials: Earl Walton, D.J. Carstensen, Tim Comer

| UCLA | i - 73           | Re      | cord: 21  | -9 (12-   | 7)        |    |    |             |    |           |    |    |      |      |      |           |     |                     |
|------|------------------|---------|-----------|-----------|-----------|----|----|-------------|----|-----------|----|----|------|------|------|-----------|-----|---------------------|
| NO.  | Name             | Min     | FG<br>M-A | 3P<br>M-A | FT<br>M-A |    |    | Inds<br>TOT |    | uls<br>FD | TP | AS | то   | ST   | Blo  | CKS<br>BA | +/- | Shooti<br>1st FG%   |
| 3    | Eric Dailey Jr.  | F 24:11 | 3-6       | 2-3       | 4-4       | 1  | 5  | 6           | 3  | 3         | 12 | 1  | 0    | 0    | 0    | 1         | 2   | 3PT%                |
| 34   | Tyler Bilodeau   | F 23:45 | 8-14      | 1-5       | 2-2       | 2  | 1  | 3           | 4  | 1         | 19 | 2  | 3    | 1    | 0    | 0         | 3   | FT%                 |
| 0    | Kobe Johnson     | G 30:45 | 2-4       | 1-3       | 0-0       | 2  | 5  | 7           | 2  | 1         | 5  | 3  | 1    | 2    | 1    | 0         | 3   | 2 <sup>nd</sup> FG% |
| 2    | Dylan Andrews    | G 30:07 | 2-7       | 0-3       | 0-1       | 0  | 2  | 2           | 0  | 2         | 4  | 3  | 4    | 0    | 1    | 0         | -6  | 3PT%                |
| 55   | Skyy Clark       | G 25:38 | 3-9       | 1-5       | 3-4       | 1  | 3  | 4           | 0  | 3         | 10 | 7  | 2    | 2    | 1    | 1         | 4   | FT%                 |
| 10   | Lazar Stefanovic | 15:20   | 2-3       | 1-2       | 2-2       | 0  | 1  | 1           | 2  | 1         | 7  | 0  | 1    | 0    | 0    | 0         | 6   | GM FG%              |
| 12   | Sebastian Mack   | 21:52   | 2-6       | 1-1       | 0-0       | 1  | 4  | 5           | 2  | 1         | 5  | 2  | 0    | 0    | 0    | 0         | 10  | 3PT%                |
| 24   | William Kyle III | 06:40   | 0-0       | 0-0       | 0-0       | 0  | 0  | 0           | 1  | 2         | 0  | 0  | 0    | 1    | 0    | 0         | -3  | FT%                 |
| 15   | Aday Mara        | 15:38   | 5-8       | 0-0       | 1-3       | 6  | 4  | 10          | 1  | 2         | 11 | 1  | 1    | 0    | 3    | 1         | 3   | Dead                |
| 1    | Trent Perry      | 06:05   | 0-1       | 0-1       | 0-0       | 0  | 0  | 0           | 1  | 0         | 0  | 0  | 0    | 0    | 0    | 0         | -2  |                     |
| Tear | n                |         |           |           |           | 0  | 0  | 0           |    |           | 0  |    | 0    |      |      |           |     |                     |
| Tota | ils              |         | 27-58     | 7-23      | 12-16     | 13 | 25 | 38          | 16 | 16        | 73 | 19 | 12   | 6    | 6    | 3         | 4   | i                   |
|      |                  |         |           |           |           |    |    |             |    |           |    | Te | echn | ical | Foul | s::N      | ONE |                     |

| -/- | Shooti              | ng By Pe  | eriod      |
|-----|---------------------|-----------|------------|
|     | 1st FG%             | 14-31     | 45.2%      |
| 2   | 3PT%                | 6-15      | 40.0%      |
| 3   | FT%                 | 0-0       | 0%         |
| 3   | 2 <sup>nd</sup> FG% | 13-27     | 48.1%      |
| -6  | 3PT%                | 1-8       | 12.5%      |
| 4   | FT%                 | 12-16     | 75%        |
| 6   | GM FG%              | 27-58     | 46.6%      |
| 10  | 3PT%                | 7-23      | 30.4%      |
| -3  | FT%                 | 12-16     | 75.0%      |
| 3   | Dead                | Ball Rebo | unds: 2, 0 |

| lorth | western - 69      |   | Re    | cord: 16 |      |       |    |     |      |    |     |     |    |      |      |     |       |     |
|-------|-------------------|---|-------|----------|------|-------|----|-----|------|----|-----|-----|----|------|------|-----|-------|-----|
|       |                   |   |       | FG       | 3P   | FT    | Re | bou | ınds | Fo | uls | TP  | AS | то   | от   | Blo | cks   | +/- |
| NO.   | Name              |   | Min   | M-A      | M-A  | M-A   | OR | DR  | TOT  | PF | FD  | 11- | АЗ | 10   | 31   | BS  | BA    | +/- |
| 2     | Nick Martinelli   | F | 38:47 | 6-13     | 0-2  | 8-10  | 2  | 4   | 6    | 2  | 7   | 20  | 3  | 1    | 1    | 0   | 2     | 0   |
| 34    | Matthew Nicholson | С | 31:40 | 3-5      | 0-0  | 0-0   | 2  | 1   | 3    | 3  | 3   | 6   | 1  | 1    | 0    | 2   | 1     | -1  |
| 3     | Ty Berry          | G | 34:28 | 7-13     | 4-9  | 4-4   | 0  | 7   | 7    | 4  | 3   | 22  | 2  | 2    | 3    | 0   | 1     | -10 |
| 11    | Jordan Clayton    | G | 20:40 | 0-3      | 0-2  | 0-0   | 0  | 6   | 6    | 2  | 1   | 0   | 7  | 1    | 1    | 0   | 1     | -3  |
| 20    | Justin Mullins    | G | 34:30 | 2-4      | 1-1  | 0-0   | 0  | 0   | 0    | 0  | 0   | 5   | 2  | 2    | 0    | 0   | 0     | 1   |
| 24    | K.J. Windham      |   | 27:51 | 4-11     | 2-5  | 0-0   | 0  | 2   | 2    | 2  | 2   | 10  | 2  | 1    | 1    | 1   | 1     | 4   |
| 5     | Keenan Fitzmorris |   | 08:02 | 3-4      | 0-0  | 0-0   | 0  | 0   | 0    | 3  | 0   | 6   | 0  | 0    | 0    | 0   | 0     | -4  |
| 44    | Angelo Ciaravino  |   | 04:03 | 0-0      | 0-0  | 0-0   | 0  | 0   | 0    | 0  | 0   | 0   | 0  | 0    | 0    | 0   | 0     | -7  |
| Tear  | n                 |   |       |          |      |       | 0  | 0   | 0    |    |     | 0   |    | 0    |      |     |       |     |
| Tota  | ls                |   |       | 25-53    | 7-19 | 12-14 | 4  | 20  | 24   | 16 | 16  | 69  | 17 | 8    | 6    | 3   | 6     | -4  |
|       |                   |   |       |          |      |       |    |     |      |    |     |     | Te | echn | ical | Fou | ls::N | ON  |

| - | 1 <sup>st</sup> FG% | 11-24     | 45.8%      |
|---|---------------------|-----------|------------|
| 0 | 3PT%                | 5-10      | 50.0%      |
| 1 | FT%                 | 8-10      | 80%        |
| 0 | 2 <sup>nd</sup> FG% | 14-29     | 48.3%      |
| 3 | 3PT%                | 2-9       | 22.2%      |
| ı | FT%                 | 4-4       | 100%       |
| 1 | GM FG%              | 25-53     | 47.2%      |
| 4 | 3PT%                | 7-19      | 36.8%      |
| 7 | FT%                 | 12-14     | 85.7%      |
|   | Dead                | Ball Rebo | unds: 1, 0 |

|                  | UCLA                      | NU                       | Points from   | UCLA | MILL | -        |     |     |     |
|------------------|---------------------------|--------------------------|---------------|------|------|----------|-----|-----|-----|
| Biggest lead     | 14 (2 <sup>nd</sup> 3:07) | 4 (1St 2-17)             |               |      | _    | Period b |     |     |     |
|                  |                           |                          | TUTTIOVETS    | 10   | 19   |          | 1st | 2nd | TOT |
| Best Scoring Run | 8(2 <sup>nd</sup> 4:36)   | 13(2 <sup>nd</sup> 0:21) | Paint         | 30   | 32   | UCLA     | 34  | 39  | 73  |
| Lead Changes     | 1-                        | 4                        | Second Chance | 17   | 5    | UCLA     | 34  | 39  | /3  |
| Times Tied       | 7                         | 7                        | Fast Breaks   | 5    | 6    | NU       | 35  | 34  |     |
| Time with Lead   | 28:06                     | 06:46                    | Bench         | 23   | 16   | NU       | 35  | 34  | 69  |
|                  |                           |                          |               |      |      |          |     |     |     |

### **GAME 31: 3/8/2025 MARYLAND 74, NORTHWESTERN 61**



|      |                   |   |       | FG    | 3P   | FT    | Re | bou | nds | Fo | uls |    |    |    |    | Blo | cks |     | Shooti              | ng By Pe  | riod       |
|------|-------------------|---|-------|-------|------|-------|----|-----|-----|----|-----|----|----|----|----|-----|-----|-----|---------------------|-----------|------------|
| NO.  | Name              |   | Min   | M-A   | M-A  | M-A   | OR | DR  | тот | PF | FD  | TP | AS | то | ST | BS  | ВА  | +/- | 1 <sup>st</sup> FG% | 10-28     | 35.7%      |
| 2    | Nick Martinelli   | F | 38:24 | 8-19  | 1-5  | 11-11 | 2  | 5   | 7   | 4  | 7   | 28 | 1  | 4  | 0  | 1   | 2   | -13 | 3PT%                | 2-10      | 20.0%      |
| 34   | Matthew Nicholson | С | 23:22 | 2-6   | 0-0  | 1-2   | 2  | 3   | 5   | 5  | 1   | 5  | 3  | 1  | 0  | 2   | 1   | 0   | FT%                 | 7-8       | 87.5%      |
| 3    | Ty Berry          | G | 35:17 | 3-7   | 2-4  | 2-4   | 1  | 0   | 1   | 3  | 1   | 10 | 2  | 0  | 0  | 0   | 0   | -14 | 2 <sup>nd</sup> FG% | 10-27     | 37.0%      |
| 11   | Jordan Clayton    | G | 16:31 | 2-5   | 0-2  | 0-0   | 0  | 1   | 1   | 3  | 0   | 4  | 1  | 0  | 1  | 0   | 0   | -1  | 3PT%                | 2-9       | 22.2%      |
| 20   | Justin Mullins    | G | 35:42 | 3-5   | 0-2  | 1-1   | 0  | 2   | 2   | 1  | 2   | 7  | 2  | 1  | 3  | 1   | 0   | -14 | FT%                 | 10-12     | 83.3%      |
| 24   | K.J. Windham      |   | 26:50 | 2-10  | 1-6  | 2-2   | 0  | 2   | 2   | 2  | 2   | 7  | 4  | 3  | 1  | 0   | 1   | -9  | GM FG%              | 20-55     | 36.4%      |
| 33   | Luke Hunger       |   | 09:24 | 0-2   | 0-0  | 0-0   | 1  | 0   | 1   | 2  | 0   | 0  | 0  | 1  | 0  | 0   | 0   | -5  | 3PT%                | 4-19      | 21.1%      |
| 44   | Angelo Ciaravino  |   | 07:16 | 0-0   | 0-0  | 0-0   | 0  | 0   | 0   | 1  | 0   | 0  | 0  | 0  | 0  | 0   | 0   | -1  | FT%                 | 17-20     | 85.0%      |
| 5    | Keenan Fitzmorris |   | 07:14 | 0-1   | 0-0  | 0-0   | 0  | 1   | 1   | 1  | 0   | 0  | 0  | 1  | 0  | 1   | 0   | -8  | Dead                | Ball Rebo | unds: 3. ( |
| Tear | n                 |   |       |       |      |       | 0  | 3   | 3   |    |     | 0  |    | 2  |    |     |     |     |                     |           |            |
| Tota | ls                |   |       | 20-55 | 4-19 | 17-20 | 6  | 17  | 23  | 22 | 13  | 61 | 13 | 13 | 5  | 5   | 4   | -13 |                     |           |            |

| Maryl | and - 74             |   | Re    | cord: 24 | l-7 (14- | 6)    |    |     |     |    |     |     |    |    |    |     |     |     |
|-------|----------------------|---|-------|----------|----------|-------|----|-----|-----|----|-----|-----|----|----|----|-----|-----|-----|
|       |                      |   |       | FG       | 3P       | FT    | Re | bou | nds | Fo | uls | TD  | AS | то | от | Blo | cks | +/- |
| NO.   | Name                 |   | Min   | M-A      | M-A      | M-A   | OR | DR  | TOT | PF | FD  | ir. | АЗ | 10 | 31 | BS  | BA  | +/- |
| 9     | Selton Miguel        | F | 26:13 | 3-11     | 3-7      | 2-2   | 0  | 5   | 5   | 1  | 2   | 11  | 1  | 2  | 1  | 0   | 1   | 0   |
| 10    | Julian Reese         | F | 34:49 | 4-10     | 0-0      | 11-13 | 6  | 5   | 11  | 2  | 7   | 19  | 1  | 1  | 1  | 2   | 3   | 13  |
| 25    | Derik Queen          | С | 31:05 | 3-7      | 0-0      | 4-5   | 3  | 7   | 10  | 4  | 7   | 10  | 1  | 5  | 0  | 2   | 0   | -2  |
| 0     | Ja'Kobi Gillespie    | G | 31:27 | 5-10     | 3-4      | 4-4   | 1  | 3   | 4   | 2  | 3   | 17  | 2  | 3  | 4  | 0   | 1   | 5   |
| 1     | Rodney Rice          | G | 38:08 | 4-11     | 1-5      | 2-3   | 0  | 3   | 3   | 2  | 1   | 11  | 4  | 2  | 0  | 0   | 0   | 15  |
| 22    | Jordan Geronimo      |   | 13:42 | 2-2      | 0-0      | 0-0   | 2  | 2   | 4   | 2  | 0   | 4   | 0  | 2  | 1  | 0   | 0   | 15  |
| 8     | Jayhlon Young        |   | 10:23 | 1-1      | 0-0      | 0-0   | 0  | 0   | 0   | 0  | 1   | 2   | 0  | 0  | 1  | 0   | 0   | 6   |
| 5     | DeShawn Harris-Smith |   | 13:45 | 0-0      | 0-0      | 0-1   | 0  | 0   | 0   | 1  | 1   | 0   | 0  | 2  | 0  | 0   | 0   | 13  |
| 40    | Ben Murphy           |   | 00:22 | 0-0      | 0-0      | 0-0   | 0  | 0   | 0   | 0  | 0   | 0   | 0  | 0  | 0  | 0   | 0   | 0   |
| 6     | Tafara Gapare        |   | 00:02 | 0-0      | 0-0      | 0-0   | 0  | 0   | 0   | 0  | 0   | 0   | 0  | 0  | 0  | 0   | 0   | 0   |
| 7     | Malachi Palmer       |   | 00:02 | 0-0      | 0-0      | 0-0   | 0  | 0   | 0   | 0  | 0   | 0   | 0  | 0  | 0  | 0   | 0   | 0   |
| 30    | Lukas Sotell         |   | 00:02 | 0-0      | 0-0      | 0-0   | 0  | 0   | 0   | 0  | 0   | 0   | 0  | 0  | 0  | 0   | 0   | 0   |
| Tean  | n                    |   |       |          |          |       | 4  | 4   | 8   |    |     | 0   |    | 1  |    |     |     |     |
| Tota  | ls                   |   |       | 22-52    | 7-16     | 23-28 | 16 | 29  | 45  | 14 | 22  | 74  | 9  | 18 | 8  | 4   | 5   | 13  |

| /- | Shooting By Period  |           |            |  |  |  |
|----|---------------------|-----------|------------|--|--|--|
|    | 1st FG%             | 11-25     | 44.0%      |  |  |  |
| 0  | 3PT%                | 1-5       | 20.0%      |  |  |  |
| 3  | FT%                 | 9-11      | 81.8%      |  |  |  |
| 2  | 2 <sup>nd</sup> FG% | 11-27     | 40.7%      |  |  |  |
| 5  | 3PT%                | 6-11      | 54.5%      |  |  |  |
| 5  | FT%                 | 14-17     | 82.4%      |  |  |  |
| 5  | GM FG%              | 22-52     | 42.3%      |  |  |  |
| ŝ  | 3PT%                | 7-16      | 43.8%      |  |  |  |
| 3  | FT%                 | 23-28     | 82.1%      |  |  |  |
| 0  | Dead                | Ball Rebo | unds: 2, 0 |  |  |  |
| 0  |                     |           |            |  |  |  |

Technical Fouls:Queen 1st9:04

|                  | NOR          | UMD                                    | Points from   | MOD | UMD |                          |     |     |     |
|------------------|--------------|--|---------------|-----|-----|--------------------------|-----|-----|-----|
| Biggest lead     | 7 (48) 0 40) | 45 (and 4 ac)                          | FUIIIS ITUIII | _   | -   | Period by Period Scoring |     |     |     |
|                  |              | 3) 15 (2 <sup>nd</sup> 1:33) Turnovers |               | 16  | 14  |                          | 1st | 2nd | TOT |
| Best Scoring Run | 7(1st 16:24) | 8(1st 5:45)                            | Paint         | 22  | 26  |                          |     |     |     |
| Lead Changes     | , ,          | 7                                      | Second Chance | 4   | 14  | NOR                      | 29  | 32  | 61  |
| Times Tied       |              | 5                                      | Fast Breaks   | 9   | 7   | UMD                      | 32  | 42  | 74  |
| Time with Lead   | 12:43        | 25:24                                  | Bench         | 7   | 6   | OWD                      | 32  | 42  | /4  |

### **NORTHWESTERN BIG TEN TOURNAMENT RECORDS**

| T                                     | EAM STATS   |
|---------------------------------------|---|
| <b>Points</b><br>Game:<br>First Half: | 833/9/17 vs. Rutgers<br>423/9/17 vs. Rutgers  |
| Second Half:                          | 463/9/22 vs. Nebraska<br>463/11/10 vs. Indiana<br>463/13/03 vs. Minnesota   |
| Points Allowed<br>Most:               | 1123/10/22 vs. lowa   |
| Fewest:                               | 443/4/99 vs. Penn State   |
| Field Goals Made                      | 313/10/22 vs. lowa  |
| Field Goals Attempted                 | 723/13/19 vs. Illinois  |
| Field Goal Percentage                 | .600 (30-50)3/9/17 vs. Rutgers  |
| 3-Pt. Field Goals Made                | 113/13/14 vs. lowa<br>113/8/12 vs. Minnesota<br>113/8/07 vs. Minnesota  |
| 3-Pt. Field Goals Att.                | 363/13/19 vs. Illinois<br>313/10/11 vs. Minnesota<br>313/11/10 vs. Indiana<br>313/9/06 vs. Penn State               |
| 3-Pt. Field Goal Percenta             | <b>ge (min. 10 attempts)</b><br>.500 (9-18)3/13/08 vs. Minnesota<br>est is .667 (6-9) on 3/5/99 vs. Michigan State) |
| Free Throws Made                      | 223/14/03 vs. Illinois  |
| Free Throws Attempted                 | 293/5/98 vs. Minnesota  |
| Free Throw Percentage                 | .957 (22-23)3/14/03 vs. Illinois  |
| Rebounds                              | 2/4/00 D C  |
| Total:<br>Offensive:                  | 443/4/99 vs. Penn State<br>173/11/10 vs. Indiana  |
| Defensive:                            | 343/4/99 vs. Penn State   |
| Personal Fouls                        | 283/12/10 vs. Purdue  |
| Assists                               | 193/9/17 vs. Rutgers<br>193/8/01 vs. lowa   |
| <b>Turnovers</b><br>High:<br>Low:     | 193/11/05 vs. Illinois<br>53/11/11 vs. Ohio State   |
|                                       | 53/10/11 vs. Minnesota  |
| Assist/Turnover Ratio                 | 3.00 (12/4)3/10/23 vs. Penn State<br>3.00 (15/5)3/10/11 vs. Minnesota   |
| Blocked Shots                         | 73/11/20 vs. Minnesota<br>73/14/13 vs. Iowa   |

22.....3/11/04 vs. Penn State

### **INDIVIDUAL STATS**

| Points                               |  |
|--------------------------------------|--|
| 35                                   | Michael Thompson (3/10/11 vs. Minnesota)   |
| 30                                   | Evan Eschmeyer (3/5/99 vs. Michigan State)   |
| Field Goals Made                     |  |
|                                      | Michael Thompson (3/10/11 vs. Minnesota)   |
|                                      | Evan Eschmeyer (3/5/99 vs. Michigan State)   |
|                                      | ,  |
| Field Goals Attempte                 |  |
| 22                                   | Michael Thompson (3/10/11 vs. Minnesota)   |
| Field Goal Percentag                 | ge (min. 5 attempts)   |
|                                      | Evan Eschmeyer (3/5/99 vs. Michigan State)   |
|                                      | JerShon Cobb (3/8/12 vs. Minnesota)  |
| _                                    |  |
| 3-Pt. FG Made                        | D = D. i = (2/15/24 ) Misses air)  |
|                                      | Boo Buie (3/15/24 vs. Wisconsin)Ben Johnson (3/8/01 vs. Iowa)                                  |
| 0                                    |  |
| 3-Pt. FG Attempted                   |  |
|                                      | Craig Moore (3/12/09 vs. Minnesota)  |
| 12                                   | Michael Thompson (3/10/11 vs. Minnesota)   |
| 2 Dt. EC Dougoutous                  | (min E attamata)   |
| <b>3-Pt. FG Percentage</b> 667 (6-9) | Ben Johnson (3/8/01 vs. lowa)  |
|                                      | Tre Demps (3/13/14 vs. lowa)   |
|                                      | μ, , , , , , , , , , , , , , , , , , ,   |
| FT Made                              |  |
| 9                                    | Davor Duvancic (3/14/03 vs. Illinois)  |
| FT Attempted                         |  |
| -                                    | Jitim Young (3/12/04 vs. Michigan State)   |
|                                      | Evan Eschmeyer (3/5/98 vs. Minnesota)  |
|                                      |  |
| FT Percentage (min.                  |  |
|                                      | Davor Duvancic (3/14/03 vs. Illinois) Michael Thompson (3/10/11 vs. Minnesota)                 |
|                                      | Evan Eschmeyer (3/5/99 vs. Michigan State)   |
|                                      |  |
| Rebounds                             |  |
|                                      | Brooks Barnhizer (3/15/24 vs. Wisconsin)   |
| 115x, most rece                      | ently Brooks Barnhizer (3/10/23 vs. Penn State)  |
| Assists                              |  |
|                                      | Steve Lepore (3/5/99 vs. Michigan State)   |
|                                      |  |
|                                      |  |
| Blocked Shots                        |  |
| 2                                    | Joronny Nost (2/12/10 vs. D)   |
|                                      | Jeremy Nash (3/12/10 vs. Purdue)   |
| 3                                    | Tavaras Hardy (3/7/02 vs. Michigan)  |
| 3                                    |  |
| 3                                    | Tavaras Hardy (3/7/02 vs. Michigan)<br>Alex Olah (3/14/13 vs. Iowa)                            |
| 3                                    | Tavaras Hardy (3/7/02 vs. Michigan)Alex Olah (3/14/13 vs. Iowa)Reggie Hearn (3/14/13 vs. Iowa) |
| 3                                    | Tavaras Hardy (3/7/02 vs. Michigan)<br>Alex Olah (3/14/13 vs. Iowa)                            |

Steals

### **NORTHWESTERN POSTSEASON RESULTS**

2018 (New York)

**BIG TEN TOURNAMENT HISTORY** 

|   | BIG TEN TOURNAMENT HISTOR  | 11   | 2018 (N   |  | 1 65 57  |
|---|--|--|---|--|--|
| 4000/6  |  |  | 3/1   | #10 Northwestern vs. #7 Penn State   | L, 03-3/   |
|   | ihicago)   | 1 64 56  | 2019 (  | Chicago)   |  |
| 3/5   | #8 Minnesota vs. #9 Northwestern   | L, 64-56   | 3/1   | #14 Nothwestern vs. # 11 Illinois  | I 74-69 (OT)   |
| 1000 (6   | ihicago)   |  | 3/1   | "14 NOCHWESCHI VS. " 11 HIIIOIS  |  |
| 3/4   | #8 Northwestern vs. #9 Penn State  | W 51-11  | 2020 (I   | ndianapolis)   |  |
| 3/5   | #1 Michigan State vs. #11 Northwestern   |  | 3/11  | #13 Nothwestern vs. # 12 Minnesota   | L. 74-57   |
| 3/3   | #1 Michigan State vs. #11 Northwestern   | L, 01-39   | -,  |  | _,   |
| 2000 (0   | ihicago)   |  | 2021 (li  | ndianapolis)   |  |
| 3/9   | #6 Wisconsin vs. #11 Northwestern  | J . 51-41  | 3/10  | #12 Nothwestern vs. # 13 Minnesota   | L, 51-46   |
| 3, 5  |  |  |   |  |  |
| 2001 (0   | ihicago)   |  | 2022 (I   | ndianapolis)   |  |
| 3/8   | #6 lowa vs. #11 Northwestern   | L, 72-55   | 3/9   | #12 Nothwestern vs. # 13 Nebraska  | W, 71-69   |
|   |  | ,  | 3/10  | #5 Iowa vs. #12 Northwestern   | L, 112-76  |
| 2002 (I   | ndianapolis)   |  |   |  |  |
| 3/7   | #7 Northwestern vs. #10 Michigan   | L, 72-51   | 2023 (C   | Chicago)   |  |
|   | -  |  | 3/9   | #2 Northwestern vs. #10 Penn State   | L, 67-65 (OT)  |
| 2003 (0   | ihicago)   |  |   |  |  |
| 3/13  | #10 Northwestern vs. #7 Minnesota  | W, 76-64   | 2024 (N   | Minneapolis)   |  |
| 3/14  | #2 Illinois vs. #10 Northwestern   | L, 94-65   | 3/9   | #4 Northwestern vs. #5 Wisconsin   | L, 70-61   |
|   |  |  |   |  |  |
| 2004 (I   | ndianapolis)   |  |   | NCAA TOURNAMENT HIST   | ORY  |
| 3/11  | #6 Northwestern vs. #11 Penn State   | ,  |   |  |  |
| 3/12  | #3 Michigan State vs. #6 Northwestern  | L, 68-55   | 2017 (S   | Salt Lake City)  |  |
|   |  |  | 3/16  | #8 Northwestern vs. #9 Vanderbilt  | W, 68-66   |
| 2005 (C   | hicago)  |  | 3/18  | #1 Gonzaga vs. #8 Northwestern   | L, 79-73   |
| 3/10  | #8 Northwestern vs. #9 Michigan  |  |   |  |  |
| 3/11  | #1 Illinois vs. #8 Northwestern  | L, 68-51   | 2023 (S   | jacramento)  |  |
|   |  |  | 3/16  | #7 Northwestern vs. #10 Boise State  | W, 75-67   |
| 2006 (I   | ndianapolis)   |  | 3/18  | #2 UCLA vs. #7 Northwestern  | L, 68-63   |
| 3/7   | #8 Penn State vs. #9 Northwestern  | L, 60-42   |   |  |  |
|   |  |  | 2024 (B   | Brooklyn)  |  |
|   | ndianapolis)   |  | 3/22  | #8 Florida Atlantic vs. #9 Northwestern  | W, 77-65 (OT)  |
| 3/8   | #7 Michigan State vs. #10 Northwestern   | L, 62-57   | 3/24  | #1 UConn vs. #9 Northwestern   | L, 58-75   |
| //  |  |  |   |  |  |
|   | ndianapolis)   | 1 55 52  |   |  |  |
| 3/13  | #6 Minnesota vs. #11 Northwestern  | L, 55-52   |   | NATIONAL INVITATION TOURNAME   | NT HISTORY   |
| 2000 (1   | ndianapolis)   |  |   |  |  |
| 3/12  | #8 Minnesota vs. #9 Northwestern   | 1 66-53  | 1983  |  |  |
| 3/12  | #6 Millinesota vs. #9 Northwestern   | L, 00-33   |   |  |  |
| 2010 (  |  |  | 3/17  | Northwestern vs. Notre Dame*   | ,  |
| 2010(1  | ndiananolis)   |  | 3/17<br>3/21  | Northwestern vs. Notre Dame*<br>Northwestern at DePaul   | ,  |
| 3/11  | ndianapolis)<br>#7 Northwestern vs. #10 Indiana  | W 73-58  | 3/21  |  | ,  |
| 3/11  | #7 Northwestern vs. #10 Indiana  |  | 3/21<br><b>1994</b>   | Northwestern at DePaul   | L, 65-63   |
| 3/11<br>3/12  |  |  | 3/21<br><b>1994</b><br>3/16   | Northwestern at DePaul   |  |
| 3/12  | #7 Northwestern vs. #10 Indiana<br>#2 Purdue vs. #7 Northwestern   |  | 3/21<br><b>1994</b>   | Northwestern at DePaul   |  |
| 3/12<br><b>2011 (l</b>  | #7 Northwestern vs. #10 Indiana#2 Purdue vs. #7 Northwestern   | L, 69-61   | 3/21<br>1994<br>3/16<br>3/21  | Northwestern at DePaul   |  |
| 3/12<br><b>2011 (l</b> i<br>3/10  | #7 Northwestern vs. #10 Indiana<br>#2 Purdue vs. #7 Northwestern<br>ndianapolis)<br>#8 Northwestern vs. #9 Minnesota | L, 69-61   | 3/21<br>1994<br>3/16<br>3/21<br>1999  | Northwestern at DePaul  Northwestern vs. DePaul  Northwestern vs. Xavier   | W, 69-68<br>L, 83-79 (OT)  |
| 3/12<br><b>2011 (l</b>  | #7 Northwestern vs. #10 Indiana#2 Purdue vs. #7 Northwestern   | L, 69-61   | 3/21<br>1994<br>3/16<br>3/21  | Northwestern at DePaul   | W, 69-68<br>L, 83-79 (OT)  |
| 3/12<br><b>2011 (I</b> )<br>3/10<br>3/11  | #7 Northwestern vs. #10 Indiana  | L, 69-61   | 3/21<br>1994<br>3/16<br>3/21<br>1999<br>3/10  | Northwestern at DePaul  Northwestern vs. DePaul  Northwestern vs. Xavier   | W, 69-68<br>L, 83-79 (OT)  |
| 3/12<br>2011 (II<br>3/10<br>3/11<br>2012 (II  | #7 Northwestern vs. #10 Indiana  | L, 69-61<br>W, 75-65<br>L, 68-61 (OT)  | 3/21<br>1994<br>3/16<br>3/21<br>1999<br>3/10<br>2009                                  | Northwestern at DePaul  Northwestern vs. DePaul  Northwestern vs. Xavier  Northwestern at DePaul   | W, 69-68<br>L, 83-79 (OT)  |
| 3/12<br><b>2011 (I</b> )<br>3/10<br>3/11  | #7 Northwestern vs. #10 Indiana  | L, 69-61<br>W, 75-65<br>L, 68-61 (OT)  | 3/21<br>1994<br>3/16<br>3/21<br>1999<br>3/10  | Northwestern at DePaul  Northwestern vs. DePaul  Northwestern vs. Xavier   | W, 69-68<br>L, 83-79 (OT)  |
| 3/12<br>2011 (II<br>3/10<br>3/11<br>2012 (II<br>3/8   | #7 Northwestern vs. #10 Indiana  | L, 69-61<br>W, 75-65<br>L, 68-61 (OT)  | 3/21<br>1994<br>3/16<br>3/21<br>1999<br>3/10<br>2009<br>3/18                          | Northwestern at DePaul  Northwestern vs. DePaul  Northwestern vs. Xavier  Northwestern at DePaul   | W, 69-68<br>L, 83-79 (OT)  |
| 3/12 2011 (III 3/10 3/11 2012 (III 3/8 2013 (C  | #7 Northwestern vs. #10 Indiana  | L, 69-61L, 75-65L, 68-61 (OT)L, 75-68 (OT)   | 3/21<br>1994<br>3/16<br>3/21<br>1999<br>3/10<br>2009<br>3/18<br>2010                  | Northwestern at DePaul  Northwestern vs. DePaul  Northwestern vs. Xavier  Northwestern at DePaul  Northwestern at Tulsa  |  |
| 3/12<br>2011 (II<br>3/10<br>3/11<br>2012 (II<br>3/8   | #7 Northwestern vs. #10 Indiana  | L, 69-61L, 75-65L, 68-61 (OT)L, 75-68 (OT)   | 3/21<br>1994<br>3/16<br>3/21<br>1999<br>3/10<br>2009<br>3/18                          | Northwestern at DePaul  Northwestern vs. DePaul  Northwestern vs. Xavier  Northwestern at DePaul   |  |
| 3/12 2011 (lt 3/10 3/11 2012 (lt 3/8 2013 (C 3/14   | #7 Northwestern vs. #10 Indiana  | L, 69-61L, 75-65L, 68-61 (OT)L, 75-68 (OT)   | 3/21 1994 3/16 3/21 1999 3/10 2009 3/18 2010 3/17                                     | Northwestern at DePaul  Northwestern vs. DePaul  Northwestern vs. Xavier  Northwestern at DePaul  Northwestern at Tulsa  |  |
| 3/12<br>2011 (II<br>3/10<br>3/11<br>2012 (II<br>3/8<br>2013 (C<br>3/14<br>2014 (II  | #7 Northwestern vs. #10 Indiana  | L, 69-61L, 75-65L, 68-61 (OT)L, 75-68 (OT)   | 3/21 1994 3/16 3/21 1999 3/10 2009 3/18 2010 3/17 2011                                | Northwestern at DePaul  Northwestern vs. DePaul  Northwestern vs. Xavier  Northwestern at DePaul  Northwestern at Tulsa  Northwestern at Rhode Island  |  |
| 3/12<br>2011 (li<br>3/10<br>3/11<br>2012 (li<br>3/8<br>2013 (C<br>3/14<br>2014 (li<br>3/13  | #7 Northwestern vs. #10 Indiana  | L, 69-61L, 75-65L, 68-61 (OT)L, 75-68 (OT)L, 73-59   | 3/21 1994 3/16 3/21 1999 3/10 2009 3/18 2010 3/17 2011 3/16                           | Northwestern at DePaul  Northwestern vs. DePaul  Northwestern vs. Xavier  Northwestern at DePaul  Northwestern at Tulsa  Northwestern at Rhode Island  Northwestern vs. Milwaukee  |  |
| 3/12<br>2011 (II<br>3/10<br>3/11<br>2012 (II<br>3/8<br>2013 (C<br>3/14<br>2014 (II  | #7 Northwestern vs. #10 Indiana  | L, 69-61L, 75-65L, 68-61 (OT)L, 75-68 (OT)L, 73-59   | 3/21  1994 3/16 3/21  1999 3/10  2009 3/18  2010 3/17  2011 3/16 3/19                 | Northwestern at DePaul  Northwestern vs. DePaul  Northwestern vs. Xavier  Northwestern at DePaul  Northwestern at Tulsa  Northwestern at Rhode Island  Northwestern vs. Milwaukee  Northwestern vs. Milwaukee  |  |
| 3/12<br>2011 (li<br>3/10<br>3/11<br>2012 (li<br>3/8<br>2013 (C<br>3/14<br>2014 (li<br>3/13<br>3/14  | #7 Northwestern vs. #10 Indiana  | L, 69-61L, 75-65L, 68-61 (OT)L, 75-68 (OT)L, 73-59   | 3/21 1994 3/16 3/21 1999 3/10 2009 3/18 2010 3/17 2011 3/16                           | Northwestern at DePaul  Northwestern vs. DePaul  Northwestern vs. Xavier  Northwestern at DePaul  Northwestern at Tulsa  Northwestern at Rhode Island  Northwestern vs. Milwaukee  |  |
| 3/12<br>2011 (li<br>3/10<br>3/11<br>2012 (li<br>3/8<br>2013 (C<br>3/14<br>2014 (li<br>3/13<br>3/14<br>2015 (C   | #7 Northwestern vs. #10 Indiana  | L, 69-61L, 75-65L, 68-61 (OT)L, 75-68 (OT)L, 73-59L, 67-62L, 67-51   | 3/21 1994 3/16 3/21 1999 3/10 2009 3/18 2010 3/17 2011 3/16 3/19 3/23                 | Northwestern at DePaul  Northwestern vs. DePaul  Northwestern vs. Xavier  Northwestern at DePaul  Northwestern at Tulsa  Northwestern at Rhode Island  Northwestern vs. Milwaukee  Northwestern vs. Milwaukee  |  |
| 3/12<br>2011 (li<br>3/10<br>3/11<br>2012 (li<br>3/8<br>2013 (C<br>3/14<br>2014 (li<br>3/13<br>3/14  | #7 Northwestern vs. #10 Indiana  | L, 69-61L, 75-65L, 68-61 (OT)L, 75-68 (OT)L, 73-59L, 67-62L, 67-51   | 3/21  1994 3/16 3/21  1999 3/10  2009 3/18  2010 3/17  2011 3/16 3/19 3/23  2012      | Northwestern vs. DePaul  Northwestern vs. Xavier  Northwestern at DePaul  Northwestern at Tulsa  Northwestern at Rhode Island  Northwestern vs. Milwaukee  Northwestern at Boston College  Nortwestern at Washington State   |  |
| 3/12<br>2011 (II<br>3/10<br>3/11<br>2012 (II<br>3/8<br>2013 (C<br>3/14<br>2014 (II<br>3/13<br>3/14<br>2015 (C<br>3/12                                       | #7 Northwestern vs. #10 Indiana  | L, 69-61L, 75-65L, 68-61 (OT)L, 75-68 (OT)L, 73-59L, 67-62L, 67-51   | 3/21  1994 3/16 3/21  1999 3/10  2009 3/18  2010 3/17  2011 3/16 3/19 3/23  2012 3/13 | Northwestern vs. DePaul  Northwestern vs. Xavier  Northwestern at DePaul  Northwestern at Tulsa  Northwestern at Rhode Island  Northwestern vs. Milwaukee  Northwestern at Boston College  Northwestern at Washington State  | L, 65-63L, 69-68L, 69-64L, 68-59L, 76-64L, 76-64L, 76-64L, 76-64L, 76-64L, 76-64L, 76-64 |
| 3/12<br>2011 (II<br>3/10<br>3/11<br>2012 (II<br>3/8<br>2013 (C<br>3/14<br>2014 (II<br>3/13<br>3/14<br>2015 (C<br>3/12                                       | #7 Northwestern vs. #10 Indiana  | L, 69-61L, 75-65L, 68-61 (OT)L, 75-68 (OT)L, 73-59L, 67-62L, 67-51   | 3/21  1994 3/16 3/21  1999 3/10  2009 3/18  2010 3/17  2011 3/16 3/19 3/23  2012      | Northwestern vs. DePaul  Northwestern vs. Xavier  Northwestern at DePaul  Northwestern at Tulsa  Northwestern at Rhode Island  Northwestern vs. Milwaukee  Northwestern at Boston College  Nortwestern at Washington State   | L, 65-63L, 69-68L, 69-64L, 68-59L, 76-64L, 76-64L, 76-64L, 76-64L, 76-64L, 76-64L, 76-64 |
| 3/12<br>2011 (II<br>3/10<br>3/11<br>2012 (II<br>3/8<br>2013 (C<br>3/14<br>2014 (II<br>3/13<br>3/14<br>2015 (C<br>3/12<br>2016 (II                           | #7 Northwestern vs. #10 Indiana  | L, 69-61L, 75-65L, 68-61 (OT)L, 75-68 (OT)L, 73-59L, 67-62L, 67-51   | 3/21 1994 3/16 3/21 1999 3/10 2009 3/18 2010 3/17 2011 3/16 3/19 3/23 2012 3/13 3/16  | Northwestern vs. DePaul  Northwestern vs. Xavier  Northwestern at DePaul  Northwestern at Tulsa  Northwestern at Rhode Island  Northwestern vs. Milwaukee  Northwestern at Boston College  Nortwestern at Washington State  Northwestern vs. Akron  Northwestern at Washington | L, 65-63L, 69-68L, 69-64L, 68-59L, 76-64L, 76-64L, 76-64W, 70-61W, 85-67L, 69-66 (OT)    |
| 3/12<br>2011 (li<br>3/10<br>3/11<br>2012 (li<br>3/8<br>2013 (C<br>3/14<br>2014 (li<br>3/13<br>3/14<br>2015 (C<br>3/10                                       | #7 Northwestern vs. #10 Indiana  | L, 69-61L, 75-65L, 68-61 (OT)L, 75-68 (OT)L, 73-59L, 67-62L, 67-51   | 3/21 1994 3/16 3/21 1999 3/10 2009 3/18 2010 3/17 2011 3/16 3/19 3/23 2012 3/13 3/16  | Northwestern vs. DePaul  Northwestern vs. Xavier  Northwestern at DePaul  Northwestern at Tulsa  Northwestern at Rhode Island  Northwestern vs. Milwaukee  Northwestern at Boston College  Northwestern at Washington State  | L, 65-63L, 69-68L, 69-64L, 68-59L, 76-64L, 76-64L, 76-64W, 70-61W, 85-67L, 69-66 (OT)    |
| 3/12<br>2011 (li<br>3/10<br>3/11<br>2012 (li<br>3/8<br>2013 (C<br>3/14<br>2014 (li<br>3/13<br>3/14<br>2015 (C<br>3/10                                       | #7 Northwestern vs. #10 Indiana  | L, 69-61L, 75-65L, 75-68 (OT)L, 73-59L, 67-62L, 67-51L, 71-56  | 3/21 1994 3/16 3/21 1999 3/10 2009 3/18 2010 3/17 2011 3/16 3/19 3/23 2012 3/13 3/16  | Northwestern vs. DePaul  Northwestern vs. Xavier  Northwestern at DePaul  Northwestern at Tulsa  Northwestern at Rhode Island  Northwestern vs. Milwaukee  Northwestern at Boston College  Nortwestern at Washington State  Northwestern vs. Akron  Northwestern at Washington | L, 65-63L, 69-68L, 69-64L, 68-59L, 76-64L, 76-64L, 76-64W, 70-61W, 85-67L, 69-66 (OT)    |
| 3/12<br>2011 (li<br>3/10<br>3/11<br>2012 (li<br>3/8<br>2013 (C<br>3/14<br>2014 (li<br>3/13<br>3/14<br>2015 (C<br>3/12<br>2016 (li<br>3/10                   | #7 Northwestern vs. #10 Indiana  | L, 69-61L, 75-65L, 68-61 (OT)L, 75-68 (OT)L, 73-59L, 67-62L, 67-51L, 71-56L, 71-56L, 72-70 (OT)L, 72-70 (OT) | 3/21 1994 3/16 3/21 1999 3/10 2009 3/18 2010 3/17 2011 3/16 3/19 3/23 2012 3/13 3/16  | Northwestern vs. DePaul  Northwestern vs. Xavier  Northwestern at DePaul  Northwestern at Tulsa  Northwestern at Rhode Island  Northwestern vs. Milwaukee  Northwestern at Boston College  Nortwestern at Washington State  Northwestern vs. Akron  Northwestern at Washington | L, 65-63L, 69-68L, 69-64L, 68-59L, 76-64L, 76-64L, 76-64W, 70-61W, 85-67L, 69-66 (OT)    |
| 3/12<br>2011 (li<br>3/10<br>3/11<br>2012 (li<br>3/8<br>2013 (C<br>3/14<br>2014 (li<br>3/13<br>3/14<br>2015 (C<br>3/12<br>2016 (li<br>3/10<br>2017 (V<br>3/9 | #7 Northwestern vs. #10 Indiana  | L, 69-61L, 75-65L, 68-61 (OT)L, 75-68 (OT)L, 73-59L, 67-62L, 67-51L, 71-56L, 71-56L, 72-70 (OT)L, 72-70 (OT) | 3/21 1994 3/16 3/21 1999 3/10 2009 3/18 2010 3/17 2011 3/16 3/19 3/23 2012 3/13 3/16  | Northwestern vs. DePaul  Northwestern vs. Xavier  Northwestern at DePaul  Northwestern at Tulsa  Northwestern at Rhode Island  Northwestern vs. Milwaukee  Northwestern at Boston College  Nortwestern at Washington State  Northwestern vs. Akron  Northwestern at Washington | L, 65-63W, 69-68L, 69-64L, 68-59L, 76-64W, 70-61W, 85-67W, 76-74                         |