

# 2024 DEMOGRAPHIC DATA REPORT





# Demographic Data Collection And Preparation

Under Section 220511(2)(B) of the Ted Stevens Act, the USOPC is required to report annual demographic data from the previous year as of December 31. Once the data is collected, the USOPC works with a consultant to compile more than 4,000 data points into unique profiles for each NGB and one for the USOPC.

## **Significant Definitions**

**Board of Directors:** The Board of Directors is the governing body of a nonprofit. Individuals who sit on the Board are responsible for overseeing the organization's activities.

**Standing Committees:** A permanent committee of the Board that meets regularly.

**Professional Staff:** Any paid full-time employee of an NGB.

**NGB Membership:** All individuals who are paying members of an NGB. This includes grassroots athletes through masters, as well as National Team athletes.

**National Teams (Athletes):** Athletes who are currently on a National Team as defined by the NGB. This includes the teams selected for that year's national or world championships or the Olympic/Paralympic Games. **National Teams (Coaches and Other Non-Athletes):** Staff who assist with the National Teams as defined by the NGB. This includes coaches, trainers, logistics coordinators, medical personnel, etc.

**Developmental National Teams (Athletes):** Teams typically composed of emerging athletes who are training to eventually compete on the National Teams. These athletes are usually highly skilled individuals who are not fully ready to compete for the National Team.

Developmental National Teams (Coaches and Other Non-Athletes): Staff who assist with the Developmental National Teams as defined by the NGB. This includes coaches, trainers, logistics coordinators, medical personnel, etc.

**Part-Time Employees/Interns:** These are employees who assist with the operations of an NGB. They differ from professional staff in that they may be temporary or part-time employees.

### **National Percentages**

National percentages are based off the latest data on the American Community Survey (ACS) data updated annually by the U.S. Census Bureau.

### **Chart Key**

0.00% - Precent of Member/Staff - Demographic Data - National Percentage 0.00% - National Percentage



### PEOPLE OF COLOR

	Total Number	% People of Color	National %
Board of Directors	24	8.33	39.50
Standing Committees	215	6.51	39.50
Professional Staff	115	9.56	39.50
NGB Membership	672,690	10.69	39.50
National Team Athletes	138	9.42	39.50
National Team Non-Athlete (Coaches and Support Staff)	48	2.08	39.50
Development National Team Athlete	111	15.31	39.50
Development National Team Non-Athlete (Coaches and Support Staff)	23	4.34	39.50
Part-Time Staff/Inters	11	0.00	39.50
Total	673,375	10.69	
Average		7.36	

### Year-Over-Year Averages (Past 5-Years)



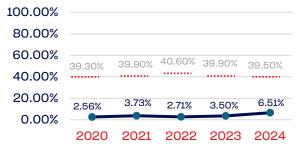


### PEOPLE OF COLOR





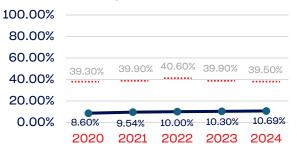
### **Standing Committees**



### **Professional Staff**



#### **NGB Membership**



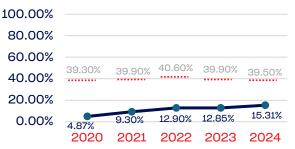
### National Team Athletes



### National Team Non-Athlete



#### **Development National Team**



### Development National Team Non-Athlete

100.00% 80.00%					
60.00%	39.30%	39.90%	40.60%	39.90%	00.50%
40.00%	39.30%	00.00%		00.0078	39.50%
20.00% 0.00%	0.00%	0.00%	0.00%	0.00%	4.34%
0.00%	2020	2021	2022	2023	2024

### Part-Time Staff/Interns

100.00%					
80.00%					
60.00%		39.90%	40.60%	39.90%	00 50%
40.00%	39.30%	39.90%		39.90%	39.50%
20.00%	0.00%	0.00%	0.00%	0.00%	0.00%
0.00%	0.00%			0.00%	0.00%
	2020	2021	2022	2023	2024

USA HOCKEY | 2024 DEMOGRAPHIC DATA | p. 3

Click here to return to the online directory



### WOMEN

	Total Number	% Women	National %
Board of Directors	24	20.83	50.50
Standing Committees	215	17.67	50.50
Professional Staff	115	38.26	50.50
NGB Membership	672690	19.20	50.50
National Team Athletes	138	34.78	50.50
National Team Non-Athlete (Coaches and Support Staff)	48	22.91	50.50
Development National Team Athlete	111	16.21	50.50
Development National Team Non-Athlete (Coaches and Support Staff)	23	26.08	50.50
Part-Time Staff/Inters	11	54.54	50.50
Total	673375	19.21	
Average		27.83	

### Year-Over-Year Averages (Past 5-Years)



# **USA BASEBALL** 2024 DEMOGRAPHIC DATA



### WOMEN

#### Board of Directors



### **Standing Committees**



### **Professional Staff**



### **NGB Membership**



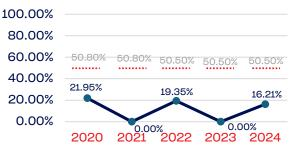
### National Team Athletes



### National Team Non-Athlete



#### Development National Team



### **Development National Team Non-Athlete**



#### Part-Time Staff/Interns



USA HOCKEY | 2024 DEMOGRAPHIC DATA | p. 5

Click here to return to the online directory



## PERSONS WITH A DISABILITY

	Total Number	% Disability	National %
Board of Directors	24	0.00	13.00
Standing Committees	215	0.00	13.00
Professional Staff	115	0.00	13.00
NGB Membership	672690	0.00	13.00
National Team Athletes	138	0.00	13.00
National Team Non-Athlete (Coaches and Support Staff)	48	0.00	13.00
Development National Team Athlete	111	0.00	13.00
Development National Team Non-Athlete (Coaches and Support Staff)	23	0.00	13.00
Part-Time Staff/Inters	11	0.00	13.00
Total	673375	0	
Average		0	

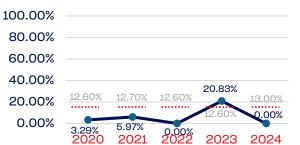
### Year-Over-Year Averages (Past 5-Years)





### PERSONS WITH A DISABILITY

#### **Board of Directors**



### **Standing Committees**

100.00%					
80.00%					
60.00%					
40.00%					
20.00%	12.60%	12.70%	12.60%	12.60%	13.00%
0.00%	2.56%	3.73%	0.00%	2.50%	0.00%
	2020	2021	2022	2023	2024

### **Professional Staff**



### NGB Membership



### National Team Athletes



### National Team Non-Athlete



#### Development National Team



### **Development National Team Non-Athlete**

100.00%					
80.00%					
60.00%					
40.00%					
20.00%	12.60%	12.70%	12.60%	12.60%	13.00%
0.00%	0.00%	0.00%	0.00%	0.00%	0.00%
	2020	2021	2022	2023	2024

#### Part-Time Staff/Interns

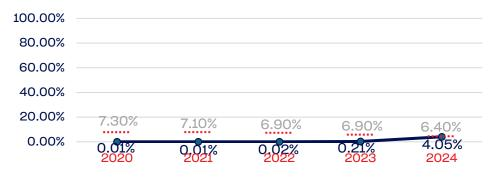
100.00%					
80.00%					
60.00%					
40.00%					
20.00%	12.60%	12.70%	12.60%	12.60%	13.00%
0.00%	0.00%	0.00%	0.00%	0.00%	0.00%
0.00%	2020	2021	2022	2023	2024



### Veterans

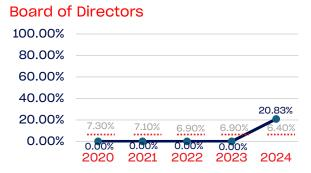
	Total Number	% Veterans	National %
Board of Directors	24	20.83	6.4
Standing Committees	215	2.79	6.4
Professional Staff	115	0.00	6.4
NGB Membership	672690	0.53	6.4
National Team Athletes	138	12.31	6.4
National Team Non-Athlete (Coaches and Support Staff)	48	0.00	6.4
Development National Team Athlete	111	0.00	6.4
Development National Team Non-Athlete (Coaches and Support Staff)	23	0.00	6.4
Part-Time Staff/Inters	11	0.00	6.4
Total	673375	0.53	
Average		4.05	

### Year-Over-Year Averages (Past 5-Years)





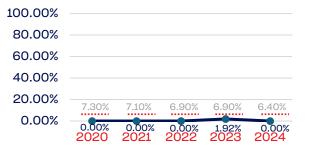
### VETERANS



### **Standing Committees**

100.00%					
80.00%					
60.00%					
40.00%					
20.00%	7.30%	7.10%	6.90%	6.90%	6.40%
0.00%					
0.00%	0.0 <mark>0%</mark> 2020	0.00% 2021	0.00% 2022	0.00% 2023	0.03% 2024

### **Professional Staff**



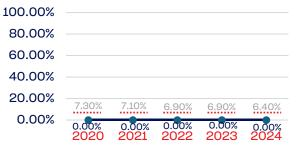
#### NGB Membership



### National Team Athletes

100.00%					
80.00%					
60.00%					
40.00%					
20.00%	7.30%	7 10%	6 90%	6.90%	12.31%
0.00%		7.1078	0.0078	0.50%	6.40%
0.00%	0.00%	0.00%	0.00%	0.00%	2024
	2020	2021	2022	2020	LULT

### National Team Non-Athlete



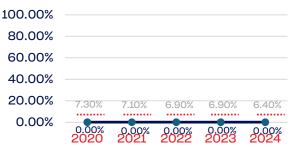
#### Development National Team

0.00%	0.00% 2020	0.00% 2021	0.00% 2022	0.00% 2023	2024
0.00%					
20.00%	7.30%	7.10%	6.90%	6.90%	6.40%
40.00%					
60.00%					
80.00%					
100.00%					

### Development National Team Non-Athlete

100.00%					
80.00%					
60.00%					
40.00%					
20.00%	7.30%	7 10%	6.90%	0.00%	C 40%
0.00%		7.10%	0.90%	6.90%	6.40%
			0.0004	0.0004	0.000/
0.00%	0.00%	0.00%	0.00%	0.00%	0.00%

### Part-Time Staff/Interns



USA HOCKEY | 2024 DEMOGRAPHIC DATA | p. 9