

2024 DEMOGRAPHIC DATA REPORT

USA BASKETBALL





Demographic Data Collection And Preparation

Under Section 220511(2)(B) of the Ted Stevens Act, the USOPC is required to report annual demographic data from the previous year as of December 31. Once the data is collected, the USOPC works with a consultant to compile more than 4,000 data points into unique profiles for each NGB and one for the USOPC.

Significant Definitions

Board of Directors: The Board of Directors is the governing body of a nonprofit. Individuals who sit on the Board are responsible for overseeing the organization's activities.

Standing Committees: A permanent committee of the Board that meets regularly.

Professional Staff: Any paid full-time employee of an NGB.

NGB Membership: All individuals who are paying members of an NGB. This includes grassroots athletes through masters, as well as National Team athletes.

National Teams (Athletes): Athletes who are currently on a National Team as defined by the NGB. This includes the teams selected for that year's national or world championships or the Olympic/Paralympic Games.

National Teams (Coaches and Other Non-Athletes): Staff who assist with the National Teams as defined by the NGB. This includes coaches, trainers, logistics coordinators, medical personnel, etc.

Developmental National Teams (Athletes): Teams typically composed of emerging athletes who are training to eventually compete on the National Teams. These athletes are usually highly skilled individuals who are not fully ready to compete for the National Team.

Developmental National Teams (Coaches and Other Non-Athletes): Staff who assist with the Developmental National Teams as defined by the NGB. This includes coaches, trainers, logistics coordinators, medical personnel, etc.

Part-Time Employees/Interns: These are employees who assist with the operations of an NGB. They differ from professional staff in that they may be temporary or part-time employees.

National Percentages

National percentages are based off the latest data on the American Community Survey (ACS) data updated annually by the U.S. Census Bureau.

Chart Key

0.00% - Precent of Member/Staff

- Demographic Data

------ - National Percentage



PEOPLE OF COLOR

	Total Number	% People of Color	National %
Board of Directors	15	60.00	39.50
Standing Committees	9	44.44	39.50
Professional Staff	30	36.66	39.50
NGB Membership	0	0.00	39.50
National Team Athletes	63	60.31	39.50
National Team Non-Athlete (Coaches and Support Staff)	145	52.41	39.50
Development National Team Athlete	38	68.42	39.50
Development National Team Non-Athlete (Coaches and Support Staff)	259	50.57	39.50
Part-Time Staff/Inters	4	0.00	39.50
Total	563	52.40	
Average		46.60	

Year-Over-Year Averages (Past 5-Years)



Program and Initiative Notes/Highlights

USA Basketball is an organization inclusive of all people of color.

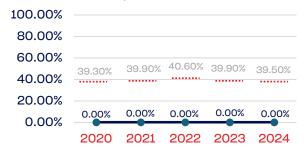


PEOPLE OF COLOR

Board of Directors



NGB Membership



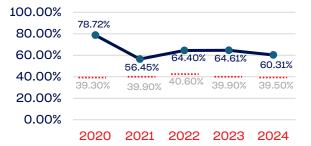
Development National Team



Standing Committees



National Team Athletes



Development National Team Non-Athlete



Professional Staff



National Team Non-Athlete



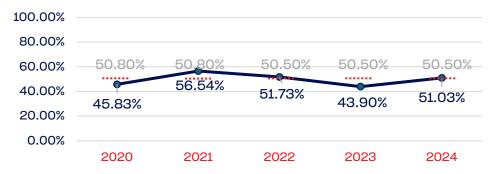




WOMEN

	Total Number	% Women	National %
Board of Directors	15	46.66	50.50
Standing Committees	9	55.55	50.50
Professional Staff	30	40.00	50.50
NGB Membership	0	0.00	50.50
National Team Athletes	63	44.44	50.50
National Team Non-Athlete (Coaches and Support Staff)	145	42.75	50.50
Development National Team Athlete	38	57.89	50.50
Development National Team Non-Athlete (Coaches and Support Staff)	259	45.94	50.50
Part-Time Staff/Inters	4	75.00	50.50
Total	563	45.83	
Average		51.03	

Year-Over-Year Averages (Past 5-Years)



Program and Initiative Notes/Highlights

USA Basketball is an organization inclusive and considerate of all genders.

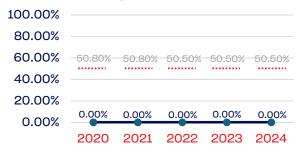


WOMEN

Board of Directors



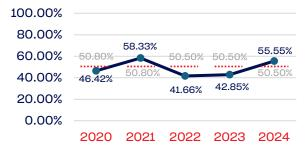
NGB Membership



Development National Team



Standing Committees



National Team Athletes



Development National Team Non-Athlete



Professional Staff



National Team Non-Athlete



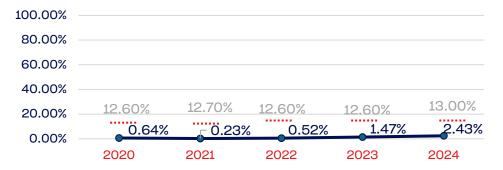




PERSONS WITH A DISABILITY

	Total Number	% Disability	National %
Board of Directors	15	13.33	13.00
Standing Committees	9	0.00	13.00
Professional Staff	30	0.00	13.00
NGB Membership	0	0.00	13.00
National Team Athletes	63	0.00	13.00
National Team Non-Athlete (Coaches and Support Staff)	145	3.44	13.00
Development National Team Athlete	38	0.00	13.00
Development National Team Non-Athlete (Coaches and Support Staff)	259	2.70	13.00
Part-Time Staff/Inters	4	0.00	13.00
Total	563	2.48	
Average		2.43	

Year-Over-Year Averages (Past 5-Years)



Program and Initiative Notes/Highlights

USA Basketball is an organization that is considerate of all persons with disabilities.

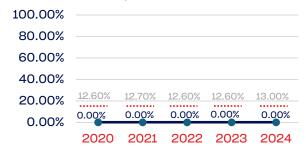


PERSONS WITH A DISABILITY

Board of Directors



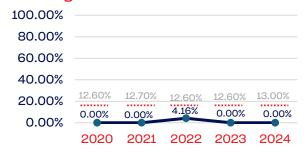
NGB Membership



Development National Team



Standing Committees



National Team Athletes



Development National Team Non-Athlete

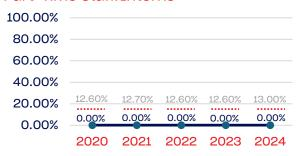


Professional Staff



National Team Non-Athlete



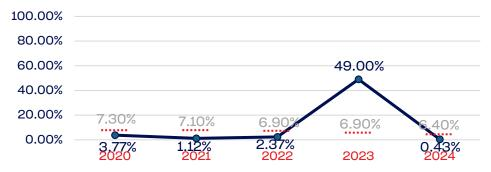




Veterans

	Total Number	% Veterans	National %
Board of Directors	15	0.00	6.4
Standing Committees	9	0.00	6.4
Professional Staff	30	0.00	6.4
NGB Membership	0	0.00	6.4
National Team Athletes	63	1.58	6.4
National Team Non-Athlete (Coaches and Support Staff)	145	0.68	6.4
Development National Team Athlete	38	0.00	6.4
Development National Team Non-Athlete (Coaches and Support Staff)	259	1.15	6.4
Part-Time Staff/Inters	4	0.00	6.4
Total	563	0.88	
Average		0.43	

Year-Over-Year Averages (Past 5-Years)



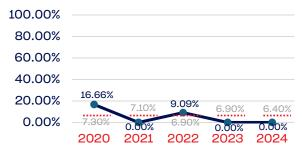
Program and Initiative Notes/Highlights

USA Basketball is an organization that is inclusive and considerate of all veterans.

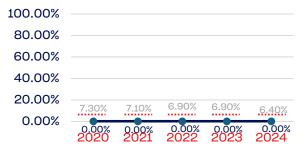


VETERANS

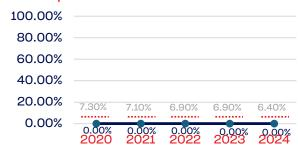
Board of Directors



NGB Membership



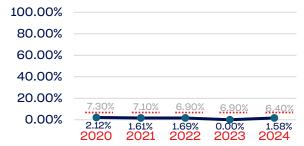
Development National Team



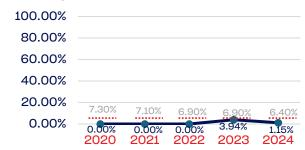
Standing Committees



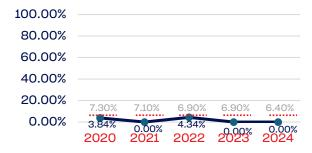
National Team Athletes



Development National Team Non-Athlete



Professional Staff



National Team Non-Athlete



