

2024 DEMOGRAPHIC DATA REPORT

USA VOLLEYBALL





Demographic Data Collection And Preparation

Under Section 220511(2)(B) of the Ted Stevens Act, the USOPC is required to report annual demographic data from the previous year as of December 31. Once the data is collected, the USOPC works with a consultant to compile more than 4,000 data points into unique profiles for each NGB and one for the USOPC.

Significant Definitions

Board of Directors: The Board of Directors is the governing body of a nonprofit. Individuals who sit on the Board are responsible for overseeing the organization's activities.

Standing Committees: A permanent committee of the Board that meets regularly.

Professional Staff: Any paid full-time employee of an NGB.

NGB Membership: All individuals who are paying members of an NGB. This includes grassroots athletes through masters, as well as National Team athletes.

National Teams (Athletes): Athletes who are currently on a National Team as defined by the NGB. This includes the teams selected for that year's national or world championships or the Olympic/Paralympic Games.

National Teams (Coaches and Other Non-Athletes): Staff who assist with the National Teams as defined by the NGB. This includes coaches, trainers, logistics coordinators, medical personnel, etc.

Developmental National Teams (Athletes): Teams typically composed of emerging athletes who are training to eventually compete on the National Teams. These athletes are usually highly skilled individuals who are not fully ready to compete for the National Team.

Developmental National Teams (Coaches and Other Non-Athletes): Staff who assist with the Developmental National Teams as defined by the NGB. This includes coaches, trainers, logistics coordinators, medical personnel, etc.

Part-Time Employees/Interns: These are employees who assist with the operations of an NGB. They differ from professional staff in that they may be temporary or part-time employees.

National Percentages

National percentages are based off the latest data on the American Community Survey (ACS) data updated annually by the U.S. Census Bureau.

Chart Key

----- - National Percentage



PEOPLE OF COLOR

	Total Number	% People of Color	National %
Board of Directors	30	23.33	39.50
Standing Committees	68	27.94	39.50
Professional Staff	102	28.43	39.50
NGB Membership	476,185	26.27	39.50
National Team Athletes	263	25.47	39.50
National Team Non-Athlete (Coaches and Support Staff)	151	31.12	39.50
Development National Team Athlete	775	27.35	39.50
Development National Team Non-Athlete (Coaches and Support Staff)	139	27.33	39.50
Part-Time Staff/Inters	6	33.33	39.50
Total	477,719	26.28	
Average		27.84	

Year-Over-Year Averages (Past 5-Years)

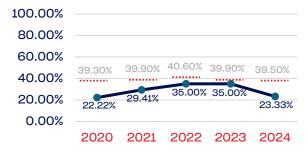


Program and Initiative Notes/Highlights

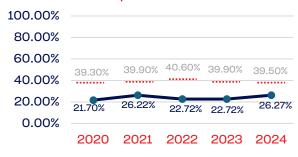


PEOPLE OF COLOR

Board of Directors



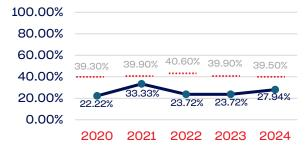
NGB Membership



Development National Team



Standing Committees



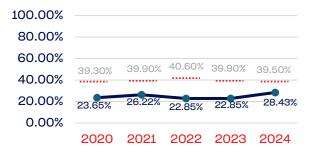
National Team Athletes



Development National Team Non-Athlete



Professional Staff



National Team Non-Athlete







WOMEN

	Total Number	% Women	National %
Board of Directors	30	26.66	50.50
Standing Committees	68	42.64	50.50
Professional Staff	102	52.94	50.50
NGB Membership	476185	88.12	50.50
National Team Athletes	263	54.37	50.50
National Team Non-Athlete (Coaches and Support Staff)	151	31.78	50.50
Development National Team Athlete	775	62.58	50.50
Development National Team Non-Athlete (Coaches and Support Staff)	139	33.81	50.50
Part-Time Staff/Inters	6	66.66	50.50
Total	477719	88.01	
Average		51.06	

Year-Over-Year Averages (Past 5-Years)



Program and Initiative Notes/Highlights

Volleyball continues to be the largest team participation sport for high school girls in the country according to NFHS data. – Two professional women's volleyball leagues were launched in 2024, both of which USAV partners with more being formed. – Because volleyball is a female dominated sport, USAV makes efforts to increase male participation. This includes increasing coverage of men's college programs to bring them more attention.



WOMEN

Board of Directors



Standing Committees

100.00%					
80.00%					
60.00%	50.80%	50.80%	50.50%	50.50%	50.50%
40.00%	47.22%				
40.00%		46.66%	45.76%	45.76%	42.64%
20.00%		46.66%	45.76%	45.76%	42.64%
		46.66%	45.76%	45.76%	42.64%

Professional Staff

100.00%					
80.00%					
60.00%	53.76%	50.81%	57.14%	57.14%	52.94%
40.00%	50.80%	50.80%	50.50%	50.50%	50.50%
20.00%					
0.00%					
	2020	2021	2022	2023	2024

NGB Membership

100.00%	88.77%	89.89%	88.12%	88.12%	88.12%
80.00%					
60.00%	50.80%	50.80%	50.50%	50.50%	50.50%
40.00%					
20.00%					
0.00%					
	2020	2021	2022	2023	2024

National Team Athletes

100.00%					
80.00%					
60.00%	53.15%	52.23%	51.14%	51.76%	54.37%
40.00%	50.80%	50.80%		50.50%	50.50%
20.00%					
0.00%					
	2020	2021	2022	2023	2024

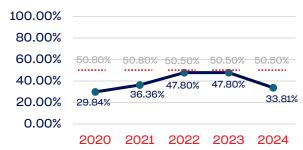
National Team Non-Athlete

100.00%					
80.00%					
60.00%	50.80%	50.80%	50.50%	50.50%	50.50%
40.00%			_		
40.00% 20.00%	31.25%	27.45%	36.27%	36.27%	31.78%
	31.25%	27.45%	36.27%	36.27%	31.78%

Development National Team

100.00%					
80.00%	00.07%		50.1.0		62.58%
60.00%	60.07%	55.87%	58.14%	58.14%	02.00%
40.00%	50.80%	50.80%	50.50%	50.50%	50.50%
20.00%					
0.00%					
	2020	2021	2022	2023	2024

Development National Team Non-Athlete



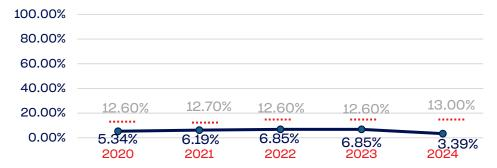




PERSONS WITH A DISABILITY

	Total Number	% Disability	National %
Board of Directors	30	6.66	13.00
Standing Committees	68	7.35	13.00
Professional Staff	102	2.94	13.00
NGB Membership	476185	0.53	13.00
National Team Athletes	263	3.80	13.00
National Team Non-Athlete (Coaches and Support Staff)	151	5.29	13.00
Development National Team Athlete	775	1.03	13.00
Development National Team Non-Athlete (Coaches and Support Staff)	139	2.87	13.00
Part-Time Staff/Inters	6	0.00	13.00
Total	477719	0.53	
Average		3.39	

Year-Over-Year Averages (Past 5-Years)



Program and Initiative Notes/Highlights

For the 23–24 season, USAV implemented sitting volleyball recruitment banners for use at all junior events, in order to increase awareness for the sport of sitting volleyball. – Efforts were made internationally prior to the Paris games to gain traction and attention for Beach ParaVolley. – USAV provides a dedicated pool of funds to assist athletes participating in National Team Development Program (NTDP) events for the sitting. Athletes and their families can apply for financial assistance through an application process, which has made it possible to attend NTDP events when registration fees would otherwise be a barrier to participation.

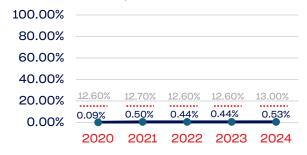


PERSONS WITH A DISABILITY

Board of Directors



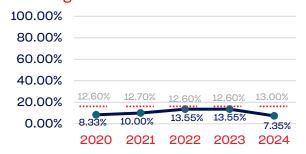
NGB Membership



Development National Team



Standing Committees



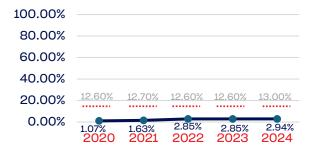
National Team Athletes



Development National Team Non-Athlete



Professional Staff



National Team Non-Athlete



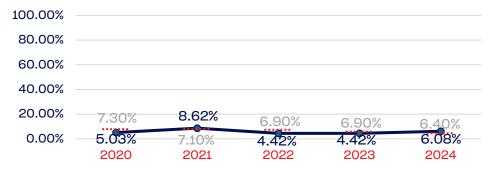




Veterans

	Total Number	% Veterans	National %
Board of Directors	30	10.00	6.4
Standing Committees	68	22.05	6.4
Professional Staff	102	0.98	6.4
NGB Membership	476185	0.59	6.4
National Team Athletes	263	15.58	6.4
National Team Non-Athlete (Coaches and Support Staff)	151	0.00	6.4
Development National Team Athlete	775	4.12	6.4
Development National Team Non-Athlete (Coaches and Support Staff)	139	1.43	6.4
Part-Time Staff/Inters	6	0.00	6.4
Total	477719	0.61	
Average		6.08	

Year-Over-Year Averages (Past 5-Years)



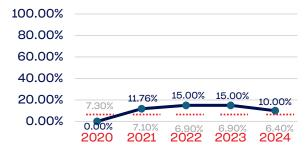
Program and Initiative Notes/Highlights

83% of USA Volleyball's membership base falls under the required age for military service.

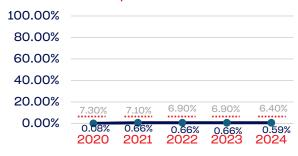


VETERANS

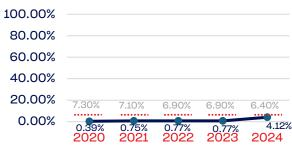
Board of Directors



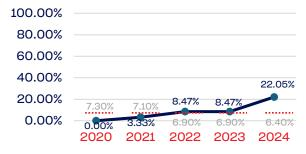
NGB Membership



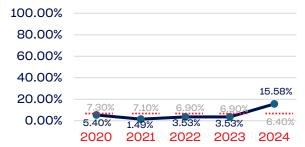
Development National Team



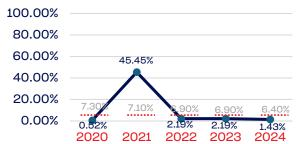
Standing Committees



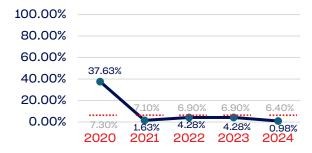
National Team Athletes



Development National Team Non-Athlete



Professional Staff



National Team Non-Athlete

