

# 2024 DEMOGRAPHIC DATA REPORT

# USA PENTATHLON





# Demographic Data Collection And Preparation

Under Section 220511(2)(B) of the Ted Stevens Act, the USOPC is required to report annual demographic data from the previous year as of December 31. Once the data is collected, the USOPC works with a consultant to compile more than 4,000 data points into unique profiles for each NGB and one for the USOPC.

# **Significant Definitions**

**Board of Directors:** The Board of Directors is the governing body of a nonprofit. Individuals who sit on the Board are responsible for overseeing the organization's activities.

**Standing Committees:** A permanent committee of the Board that meets regularly.

**Professional Staff:** Any paid full-time employee of an NGB.

**NGB Membership:** All individuals who are paying members of an NGB. This includes grassroots athletes through masters, as well as National Team athletes.

**National Teams (Athletes):** Athletes who are currently on a National Team as defined by the NGB. This includes the teams selected for that year's national or world championships or the Olympic/Paralympic Games. **National Teams (Coaches and Other Non-Athletes):** Staff who assist with the National Teams as defined by the NGB. This includes coaches, trainers, logistics coordinators, medical personnel, etc.

**Developmental National Teams (Athletes):** Teams typically composed of emerging athletes who are training to eventually compete on the National Teams. These athletes are usually highly skilled individuals who are not fully ready to compete for the National Team.

Developmental National Teams (Coaches and Other Non-Athletes): Staff who assist with the Developmental National Teams as defined by the NGB. This includes coaches, trainers, logistics coordinators, medical personnel, etc.

**Part-Time Employees/Interns:** These are employees who assist with the operations of an NGB. They differ from professional staff in that they may be temporary or part-time employees.

### **National Percentages**

National percentages are based off the latest data on the American Community Survey (ACS) data updated annually by the U.S. Census Bureau.

### **Chart Key**

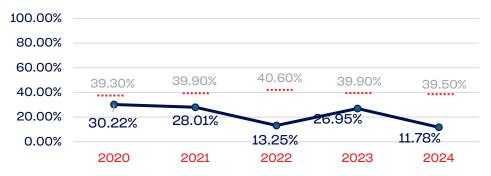
0.00% - Precent of Member/Staff - Demographic Data - National Percentage 0.00% - National Percentage



## PEOPLE OF COLOR

	Total Number	% People of Color	National %
Board of Directors	12	16.67	39.50
Standing Committees	12	8.33	39.50
Professional Staff	9	16.67	39.50
NGB Membership	126	73.02	39.50
National Team Athletes	8	37.5	39.50
National Team Non-Athlete (Coaches and Support Staff)	6	16.67	39.50
Development National Team Athlete	8	50.00	39.50
Development National Team Non-Athlete (Coaches and Support Staff)	6	16.67	39.50
Part-Time Staff/Inters	0	0.00	39.50
Total	187	56.68	
Average		11.78	

#### Year-Over-Year Averages (Past 5-Years)





# PEOPLE OF COLOR



#### **Standing Committees**



#### **Professional Staff**



#### NGB Membership



#### National Team Athletes



#### National Team Non-Athlete



#### Development National Team



#### **Development National Team Non-Athlete**



#### Part-Time Staff/Interns



USA PENTATHLON | 2024 DEMOGRAPHIC DATA | p. 3

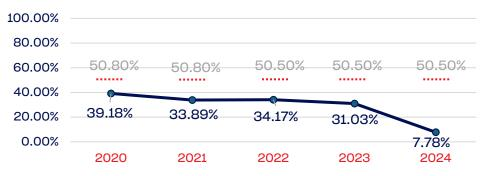
Click here to return to the online directory



### WOMEN

	Total Number	% Women	National %
Board of Directors	12	16.67	50.50
Standing Committees	12	16.67	50.50
Professional Staff	9	33.33	50.50
NGB Membership	126	42.06	50.50
National Team Athletes	8	50.00	50.50
National Team Non-Athlete (Coaches and Support Staff)	6	16.67	50.50
Development National Team Athlete	8	50.00	50.50
Development National Team Non-Athlete (Coaches and Support Staff)	6	16.67	50.50
Part-Time Staff/Inters	0	0.00	50.50
Total	187	37.43	
Average		7.78	

### Year-Over-Year Averages (Past 5-Years)





### WOMEN

#### Board of Directors



#### **Standing Committees**



#### **Professional Staff**



#### **NGB Membership**



#### National Team Athletes



#### National Team Non-Athlete



#### Development National Team

100.00%					
80.00%					
60.00%		-	-	-	-
40.00%	50.00%	50.00%	50.00%	50.00%	50.00%
20.00%					
0.00%					
	2020	2021	2022	2023	2024

#### **Development National Team Non-Athlete**



#### Part-Time Staff/Interns



USA PENTATHLON | 2024 DEMOGRAPHIC DATA | p. 5

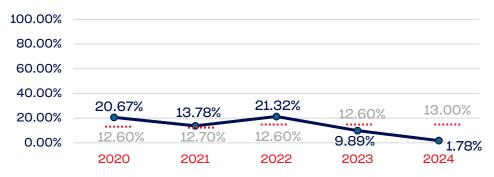
Click here to return to the online directory



# PERSONS WITH A DISABILITY

	Total Number	% Disability	National %
Board of Directors	12	16.67	13.00
Standing Committees	12	33.33	13.00
Professional Staff	9	11.11	13.00
NGB Membership	126	5.56	13.00
National Team Athletes	8	0.00	13.00
National Team Non-Athlete (Coaches and Support Staff)	6	16.67	13.00
Development National Team Athlete	8	0.00	13.00
Development National Team Non-Athlete (Coaches and Support Staff)	6	16.67	13.00
Part-Time Staff/Inters	0	0.00	13.00
Total	187	8.56	
Average		1.78	

#### Year-Over-Year Averages (Past 5-Years)





### PERSONS WITH A DISABILITY

#### **Board of Directors**



#### **Standing Committees**



#### **Professional Staff**



#### NGB Membership



#### National Team Athletes



#### National Team Non-Athlete



#### Development National Team

100.00%					
80.00%					
60.00%					
40.00%					
20.00%	12.60%	12.70%	12.60%	12.60%	13.00%
0.00%	0.00%	5.00%	0.00%	0.00%	0.00%
2.00%	2020	2021	2022	2023	2024

#### **Development National Team Non-Athlete**



#### Part-Time Staff/Interns



USA PENTATHLON | 2024 DEMOGRAPHIC DATA | p. 7

Click here to return to the online directory



### Veterans

	Total Number	% Veterans	National %
Board of Directors	12	25.00	6.4
Standing Committees	12	33.33	6.4
Professional Staff	9	11.11	6.4
NGB Membership	126	11.90	6.4
National Team Athletes	8	25.00	6.4
National Team Non-Athlete (Coaches and Support Staff)	6	50.00	6.4
Development National Team Athlete	8	0.00	6.4
Development National Team Non-Athlete (Coaches and Support Staff)	6	16.67	6.4
Part-Time Staff/Inters	0	0.00	6.4
Total	187	15.51	
Average		3.22	

#### Year-Over-Year Averages (Past 5-Years)





## VETERANS



#### **Standing Committees**



#### **Professional Staff**



#### **NGB Membership**



#### National Team Athletes



#### National Team Non-Athlete



#### Development National Team

	2020	0.00% 2021	0.00% 2022	0.00% 2023	2024
0.00%	7.30%				
20.00%	13.33%	7.10%	6.90%	6.90%	6.40%
40.00%					
60.00%					
80.00%					
100.00%					

#### Development National Team Non-Athlete

100.00%					
80.00%					
60.00%					
40.00%					
20.00%	20.00%	16.66%	16.66%	16.66%	16.67%
0.00%	7.30% 2020	7.10% 2021	6.90% 2022	6.90% <b>2023</b>	6.40% <b>2024</b>

#### Part-Time Staff/Interns

