

2024 DEMOGRAPHIC DATA REPORT

USA BASEBALL





Demographic Data Collection And Preparation

Under Section 220511(2)(B) of the Ted Stevens Act, the USOPC is required to report annual demographic data from the previous year as of December 31. Once the data is collected, the USOPC works with a consultant to compile more than 4,000 data points into unique profiles for each NGB and one for the USOPC.

Significant Definitions

Board of Directors: The Board of Directors is the governing body of a nonprofit. Individuals who sit on the Board are responsible for overseeing the organization's activities.

Standing Committees: A permanent committee of the Board that meets regularly.

Professional Staff: Any paid full-time employee of an NGB.

NGB Membership: All individuals who are paying members of an NGB. This includes grassroots athletes through masters, as well as National Team athletes.

National Teams (Athletes): Athletes who are currently on a National Team as defined by the NGB. This includes the teams selected for that year's national or world championships or the Olympic/Paralympic Games.

National Teams (Coaches and Other Non-Athletes): Staff who assist with the National Teams as defined by the NGB. This includes coaches, trainers, logistics coordinators, medical personnel, etc.

Developmental National Teams (Athletes): Teams typically composed of emerging athletes who are training to eventually compete on the National Teams. These athletes are usually highly skilled individuals who are not fully ready to compete for the National Team.

Developmental National Teams (Coaches and Other Non-Athletes): Staff who assist with the Developmental National Teams as defined by the NGB. This includes coaches, trainers, logistics coordinators, medical personnel, etc.

Part-Time Employees/Interns: These are employees who assist with the operations of an NGB. They differ from professional staff in that they may be temporary or part-time employees.

National Percentages

National percentages are based off the latest data on the American Community Survey (ACS) data updated annually by the U.S. Census Bureau.

Chart Key

----- - National Percentage 0.00% - National Percentage



PEOPLE OF COLOR

	Total Number	% People of Color	National %
Board of Directors	14	35.71	39.50
Standing Committees	12	33.33	39.50
Professional Staff	44	15.90	39.50
NGB Membership	0	0.00	39.50
National Team Athletes	166	36.74	39.50
National Team Non-Athlete (Coaches and Support Staff)	84	32.14	39.50
Development National Team Athlete	114	40.35	39.50
Development National Team Non-Athlete (Coaches and Support Staff)	21	28.57	39.50
Part-Time Staff/Inters	114	18.42	39.50
Total	569	31.11	
Average		30.14	

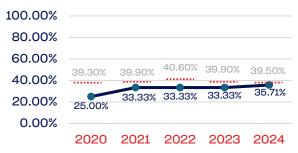
Year-Over-Year Averages (Past 5-Years)



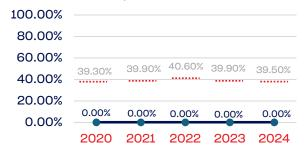


PEOPLE OF COLOR

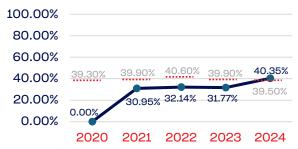
Board of Directors



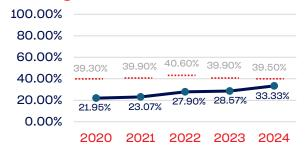
NGB Membership



Development National Team



Standing Committees



National Team Athletes



Development National Team Non-Athlete



Professional Staff



National Team Non-Athlete







WOMEN

	Total Number	% W0men	National %
Board of Directors	14	14.28	50.50
Standing Committees	12	33.33	50.50
Professional Staff	44	40.90	50.50
NGB Membership	0	0.00	50.50
National Team Athletes	166	12.04	50.50
National Team Non-Athlete (Coaches and Support Staff)	84	15.47	50.50
Development National Team Athlete	114	0.00	50.50
Development National Team Non-Athlete (Coaches and Support Staff)	21	0.00	50.50
Part-Time Staff/Inters	114	37.71	50.50
Total	569	17.57	
Average		19.22	

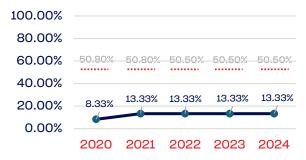
Year-Over-Year Averages (Past 5-Years)



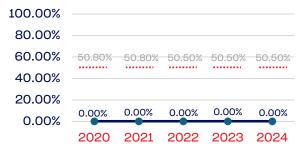


WOMEN

Board of Directors



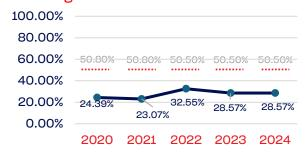
NGB Membership



Development National Team



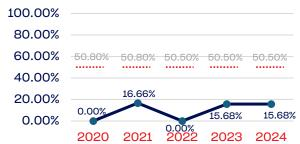
Standing Committees



National Team Athletes



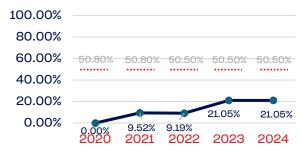
Development National Team Non-Athlete



Professional Staff



National Team Non-Athlete



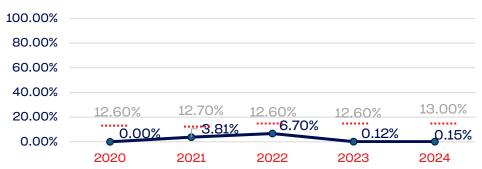




PERSONS WITH A DISABILITY

	Total Number	% Disability	National %
Board of Directors	14	0.00	13.00
Standing Committees	12	0.00	13.00
Professional Staff	44	0.00	13.00
NGB Membership	0	0.00	13.00
National Team Athletes	166	0.00	13.00
National Team Non-Athlete (Coaches and Support Staff)	84	1.19	13.00
Development National Team Athlete	114	0.00	13.00
Development National Team Non-Athlete (Coaches and Support Staff)	21	0.00	13.00
Part-Time Staff/Inters	114	0.00	13.00
Total	569	0.17	
Average		0.15	

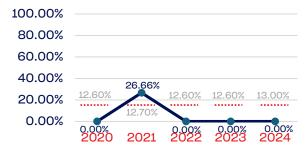
Year-Over-Year Averages (Past 5-Years)



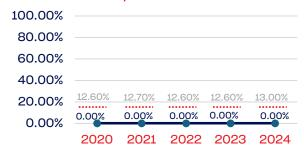


PERSONS WITH A DISABILITY

Board of Directors



NGB Membership



Development National Team



Standing Committees



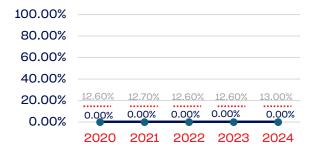
National Team Athletes



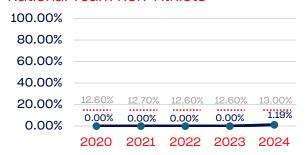
Development National Team Non-Athlete



Professional Staff



National Team Non-Athlete



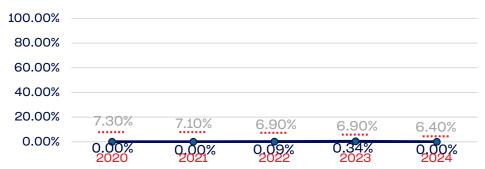




Veterans

	Total Number	% Veterans	National %
Board of Directors	14	0.00	6.4
Standing Committees	12	0.00	6.4
Professional Staff	44	0.00	6.4
NGB Membership	0	0.00	6.4
National Team Athletes	166	0.00	6.4
National Team Non-Athlete (Coaches and Support Staff)	84	0.00	6.4
Development National Team Athlete	114	0.00	6.4
Development National Team Non-Athlete (Coaches and Support Staff)	21	0.00	6.4
Part-Time Staff/Inters	114	0.00	6.4
Total	569	0	
Average		0	

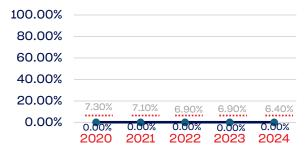
Year-Over-Year Averages (Past 5-Years)



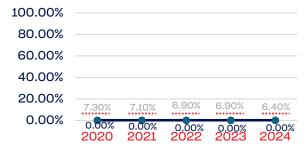


VETERANS

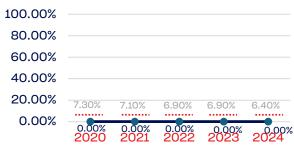
Board of Directors



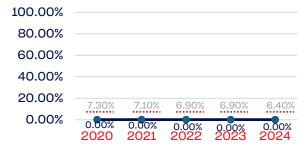
NGB Membership



Development National Team



Standing Committees



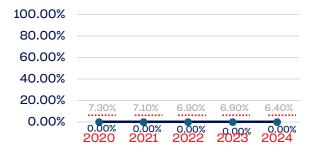
National Team Athletes



Development National Team Non-Athlete



Professional Staff



National Team Non-Athlete



