

# 2020-21

# SOUTHERN CONFERENCE MEN'S BASKETBALL



702 North Pine Street, Spartanburg, SC 29303 • 864-591-5100 • Fax: 864-591-3448

Phil Perry, Assistant Commissioner for Media Relations (MBK contact)

facebook.com/SouthernConference • twitter.com/SoConSports • instagram.com/SouthernConference

## 2020-21 SOUTHERN CONFERENCE BASKETBALL STANDINGS

	Conference					Overall					
	W-L	Pct.	H	A	ST	W-L	Pct.	H	A	N	ST
UNCG	10-3	0.769	4-2	6-1	W2	15-6	0.714	6-2	8-2	1-2	W2
ETSU	8-4	0.667	5-1	3-3	W1	12-8	0.600	8-2	3-4	1-2	W1
Wofford	9-5	0.643	4-3	5-2	L2	12-8	0.600	7-3	5-4	0-1	L2
Furman	7-4	0.636	4-1	3-3	W1	13-7	0.650	9-1	4-6	0-0	W1
Chattanooga	7-5	0.583	3-3	4-2	W4	16-5	0.762	7-3	9-2	0-0	W4
VMI	6-6	0.500	5-1	1-5	W1	11-10	0.524	10-1	1-9	0-0	W1
Mercer	5-7	0.417	3-3	2-4	L1	12-8	0.600	7-3	5-5	0-0	L1
The Citadel	4-8	0.333	4-3	0-5	L1	11-8	0.579	10-3	1-5	0-0	L1
Samford	2-8	0.200	2-4	0-4	L4	6-11	0.353	4-5	2-6	0-0	L4
Western Carolina	2-10	0.167	2-3	0-7	L1	9-12	0.429	5-3	3-8	1-1	L1

## NOTES

- Chattanooga hosts ETSU in Monday's lone Southern Conference game. The squads will be meeting for the second time in 10 days, as the Mocs claimed a 67-65 win on Feb. 6.
- Chattanooga enters Monday's game having won four straight, the longest active winning streak in the league. The Mocs downed Western Carolina, ETSU and Wofford on the road, the latter of which was atop the SoCon standings at the time, before returning home to top The Citadel on Saturday.
- The Mocs downed The Citadel 70-66 to split the season series. Chattanooga got double-doubles from Malachi Smith and KC Hankton and led by as many as 11 in the second half before holding on for the win. Smith had 17 points and 10 rebounds, while Hankton recorded his first double-double of the season with 13 points and 11 boards.
- ETSU got a season-high 30 points from Ledarrus Brewer in Saturday's 71-49 win over Wofford, which vaulted the Bucs past the Terriers and into second place in the SoCon standings. David Sloan added 16 points as the duo accounted for well over half of ETSU's scoring on the day.
- The Bucs led wire-to-wire and held Wofford to its second-lowest point total of the season to avenge a 67-62 loss from Feb. 1.
- This season's first meeting between Chattanooga and ETSU had a thrilling finish, as Ty Brewer hit a 3-pointer with 11.9 seconds left to give ETSU its first lead of the day before A.J. Caldwell hit a 3-pointer of his own with exactly 1 second left to give UTC the win.
- David Jean-Baptiste and Malachi Smith had 18 points each in that contest to the lead the Mocs, while Darius Banks added 14. Redshirt freshman Damari Monsanto had a game-high 22 points for the Bucs, with David Sloan joining him in double figures with 14 off the bench.
- In other SoCon action Saturday, league-leading UNCG survived a late Mercer run to down the Bears 77-74. The Spartans' Isaiah Miller needs just two steals to move into second in SoCon history. With 291 in his career, he trails only App State's D.J. Thompson (293 from 2003-06) and ETSU's Keith "Mister" Jennings (334, 1988-91).
- VMI's Greg Parham reached 1,000 points for his career in an 85-56 win over Samford, which was the largest margin of victory for the Keydets in a conference game under Dan Earl. VMI moved to 10-1 at home this season.
- Furman earned its 11th straight win over Western Carolina, using a 30-6 first-half run in the eventual 88-70 win. Noah Gurley and Jalen Slawson each scored 16 for the Paladins in the win.
- The SoCon announced on Friday that the Feb. 27 game between Furman and Wofford will be the Ingles SoCon Game of the Week on select Nexstar affiliates. The league also announced the first two football games in the league's Nexstar package, which will occur on Feb. 20 and 27, creating football-men's basketball doubleheaders those days.

## UPCOMING SCHEDULE (ALL TIMES EASTERN)

- Feb. 15 (Monday)**  
\*ETSU at Chattanooga, 7 p.m. ESPN+
- Feb. 17 (Wednesday)**  
\*Mercer at ETSU, 7 p.m. ESPN+  
\*Samford at Furman, 7 p.m. ESPN+  
\*Western Carolina at Chattanooga, 7 p.m. ESPN+  
\*UNCG at VMI, 7 p.m. ESPN+  
\*The Citadel at Wofford, 7 p.m. ESPN+
- Feb. 20 (Saturday)**  
\*VMI at The Citadel, 1 p.m. ESPN+  
\*Wofford at Western Carolina, 1 p.m. ESPN+  
\*Furman at Mercer, 2 p.m. ESPN+  
\*Chattanooga at UNCG, 5 p.m. Nexstar/ESPN+  
\*ETSU at Samford, 8 p.m. ESPN+

## Ingles SoCon Game of the Week Nexstar affiliates

WGHP (Greensboro/High Point)  
WMUB (Macon)  
WWCW (Lynchburg/Roanoke)  
WYCW (Greenville/Spartanburg/Asheville)

**Play-by-play:** David Jackson  
**Analyst:** Matt Matheny

## SoCon 100th Anniversary

The SoCon is celebrating its 100th anniversary in 2021. The fifth-oldest NCAA Division I college athletic association, the SoCon contested the first-ever collegiate conference basketball tournament in 1921, tackled freshman eligibility in 1922, became the first conference to adopt the 3-point field goal in basketball in 1980 and developed women's championships in 1984.



## SoCon Player of the Week (2/9)

PRESENTED BY **GEICO**

**Jake Stephens, Jr., C**  
VMI

In VMI's lone game of the week, Stephens shared game-high honors with 22 points and fell one rebound shy of a double-double, again sharing game-high honors with nine, in an 84-80 overtime win over league-leading Wofford. The 6-10 junior center from Bunker Hill, West Virginia, was 9-for-12 from the floor (.750) and 2-for-3 from 3-point range, including a make with just 1:43 left in regulation to kickstart an 8-0 VMI run that sent the game to overtime.

Stephens hit both of his free-throw attempts on the evening and added four assists and four blocked shots.

VMI's win over Wofford, which entered the game atop the SoCon standings and ranked No. 24 in the Colleg Insider.com Mid-Major Top 25, was its first over the Terriers since Feb. 10, 2001, and the first over Wofford in Spartanburg since 1998.



# SoCon RECORD BOOK

## INDIVIDUAL

### Coaching wins at a SoCon school

1.	447	Bob McKillop, DAV (1992-14)
2.	299	Mike Young, WOF (2002-19)
3.	243	Mack McCarthy, UTC (1985-97)
	243	Burton Shipley, MD (1923-47)
5.	230	Bill Reinhart, GW (1941-42; 1949-66)
6.	226	Eddie Cameron, Duke (1928-42)
	226	Bobby Cremins, APP (1975-81); CofC (2006-12)
8.	223	Lyles Alley, FUR (1945-49; 1950-66)
9.	213	Les Robinson, CIT (1974-85); ETSU (1985-90)
10.	196	Murray Greason, WF (1936-43; 44-53)
11.	194	Norman Shepard, UNC (1923-24); DAV (1937-49)
12.	193	Larry Hunter, WCU (2005-18)
13.	187	Everett Case, NCSU (1946-53)
14.	179	<b>Wes Miller, UNCG (2011-present)</b>
15.	176	Lefty Driesell, DAV (1960-69)
16.	168	Malcolm U. Pitt, RICH (1935-52)
17.	148	Herman J. Stegeman, UGA (1921-31)
18.	147	Lester Hooker Jr., RICH (1952-63)
19.	146	Fred Schaus, WVU (1954-60)
20.	145	Steve Cottrell, WCU (1977-87)
	145	John Shulman, UTC (2004-13)
22.	142	Joe Williams, FUR (1970-78)
23.	141	Tom Scott, UNC (1946-52); DAV (1955-60)
24.	139	Ron Shumate, UTC (1972-79)
	139	Tom Apke, APP (1986-96)

### Coaching wins per season (min. two seasons) (entering 2020-21 season)

Avg.	Wins	Yrs.		
1.	26.7	187	7	Everett Case, NCSU 1946-53
2.	26.0	52	2	Ben Carnevale, UNC 1944-46
	26.0	130	5	Steve Forbes, ETSU 2015-20
4.	24.3	146	6	Fred Schaus, WVU 1954-60
	<b>24.3</b>	<b>73</b>	<b>3</b>	<b>Bob Richey, FUR 2017-pr.</b>
6.	23.8	95	4	John Kresse, CofC 1998-02

### Steals Career

1.	334	Keith Jennings, ETSU	1988-91
2.	293	D.J. Thompson, APP	2003-06
3.	291	<b>Isaiah Miller, UNCG</b>	<b>2017-pr.</b>
4.	285	Brigham Waginger, WCU	2006-10
	285	Josh Sharkey, SAM	2016-20
6.	250	Derek Rucker, DAV	1985-88
7.	247	Tyson Patterson, APP	1996-00
8.	246	Zakee Wadood, ETSU	2001-02
9.	240	Jason Bell, VMI	1995-98
10.	236	Ricky Hickman, UNCG	2003-07
	236	Rodney Peel, APP	1988-92

### 3-point field goals made Career

1.	509	Fletcher Magee, WOF	2015-19
2.	414	Stephen Curry, DAV	2006-09
3.	396	Andrew Goudelock, CofC	2007-11
	396	Francis Alonso, UNCG	2015-19
3.	358	Donald Sims, APP	2007-11
6.	324	Matt Frieron, CIT	2015-19
7.	312	Karl Cochran, WOF	2011-15
8.	299	Ian Chadwick, WOF	1997-01
9.	298	Nathan Hoover, WOF	2016-20
10.	295	Zach Urbanus, CIT	2007-11
11.	288	Jordan Lyons, FUR	2016-20
12.	282	<b>Matt Halvorsen, WCU</b>	<b>2017-pr.</b>
13.	278	Jake Robinson, WCU	2006-10
14.	273	Eric Webb, FUR	2004-97
15.	270	D.J. Thompson, APP	2003-06

## TEAM

### Scoring Game

1.	154	FUR vs. The Citadel	1/8/55
2.	149	FUR vs. Newberry	2/13/54
3.	148	CIT vs. Mid-Atlantic Christian	11/12/18
4.	146	CIT vs. Johnson	11/11/16
5.	144	CIT vs. Toccoa Falls	12/7/16
6.	141	WCU vs. Toccoa Falls	1/17/12
7.	137	CIT vs. Johnson	11/14/18
8.	133	WCU vs. Toccoa Falls	11/26/01
	133	VMI vs. Mid-Atlantic Christian	12/2/14
	<b>133</b>	<b>SAM vs. Belhaven</b>	<b>12/21/20</b>

### Field-goal percentage Game

Pct.	FG-FGA		
1.	77.4	24-31	UR vs. CIT 1975-76
2.	72.3	34-47	UTC vs. APP 3/6/03
3.	71.9	41-57	Elon vs. W&L 11/8/13
4.	71.7	33-46	DAV vs. VMI 3/3/83
5.	71.4	20-28	FUR vs. JMU 12/1/84
6.	71.0	44-62	APP vs. Tenn. Wesleyan 12/30/99
7.	70.3	45-64	WOF vs. Allen 11/15/16
8.	<b>70.0</b>	<b>42-60</b>	<b>FUR vs. S.C. State 12/21/20</b>
9.	69.8	37-53	VMI vs. Christendom 11/20/19
10.	69.3	43-62	CIT vs. Indiana State 12/19/88

### 3-point field goals made Game

1.	24	VMI vs. Furman	2/12/15
2.	23	CIT vs. Mid-Atlantic Christian	11/12/18
	23	CIT vs. High Point	11/27/18
4.	22	GSU vs. Chattanooga	1/17/05
	22	CIT vs. UNCG	2/28/19
	<b>22</b>	<b>SAM vs. Belhaven</b>	<b>12/21/20</b>
7.	21	FUR vs. Virginia Intermont	12/29/04
	21	VMI vs. Johnson	11/18/14
	21	CIT vs. Ogelthorpe	11/10/17
	21	FUR vs. North Greenville	11/15/18
	<b>21</b>	<b>VMI vs. Camp-Harrodsburg</b>	<b>12/15/20</b>
	<b>21</b>	<b>FUR vs. S.C. State</b>	<b>12/21/20</b>

### Rebounds Game

1.	78	GWU vs. Georgetown	1968-69
2.	76	DAV vs. VMI	1/8/70
3.	70	VMI vs. Mid-Atlantic Christian	12/2/14
4.	68	DAV vs. Emory	11/9/07
5.	67	CIT vs. Clemson	11/25/00
	67	CIT vs. Johnson	11/13/16
7.	65	GSU vs. UC Davis	11/12/06
8.	64	ETSU vs. Reinhardt	12/3/18
9.	63	ETSU vs. UVa-Wise	11/18/14
	63	CIT vs. Mid-Atlantic Christian	11/12/18
	<b>63</b>	<b>UNCG at N.C. A&amp;T</b>	<b>12/22/20</b>

### Assists Game

1.	42	CIT vs. Mid-Atlantic Christian	11/19/15
2.	39	DAV vs. Warren Wilson	12/9/91
3.	38	MAR vs. South Carolina	12/1/80
4.	37	CIT vs. Mid-Atlantic Christian	11/12/18
5.	36	UTC vs. Emmanuel	11/29/03
	<b>36</b>	<b>SAM vs. Belhaven</b>	<b>12/21/20</b>
7.	35	DAV vs. Mount St. Mary	12/15/06
	35	UTC vs. Tennessee Wesleyan	11/26/03
9.	34	CIT vs. Johnson	11/13/16
	34	WOF vs. UVa-Wise	12/6/16

# ACTIVE SoCon CAREER LEADERS

### Points scored (SoCon career rank)

1,777	Isaiah Miller, UNCG, Sr.
1,242	Storm Murphy, Wofford, Sr.
1,228	Clay Mounce, Furman, Sr.
1,218	David Jean-Baptiste, Chattanooga, R-Sr.
1,206	Matt Halvorsen, Western Carolina, Sr.

### Points scored per game (min. 800 points)

17.06	Mason Faulkner, Western Carolina, R-Sr.
14.45	Isaiah Miller, UNCG, Sr.
12.02	Noah Gurley, Furman, Jr.
11.84	Ross Cummings, Mercer, R-Sr.
11.53	Kaiden Rice, The Citadel, Sr.

### Field-goal percentage (min. 240 made)

.515	Clay Mounce, Furman, Sr.
.491	Hayden Brown, The Citadel, R-Jr.
.489	Noah Gurley, Furman, Jr.
.478	Mike Bothwell, Furman, Jr.
.476	Isaiah Miller, UNCG, Sr.

### 3-point field goals made

282	Matt Halvorsen, Western Carolina, Sr.	(12)
263	Kaiden Rice, The Citadel, Sr.	
232	Ross Cummings, Mercer, R-Sr.	
213	Storm Murphy, Wofford, Sr.	
190	Alex Hunter, Furman, Sr.	

### 3-point field-goal percentage (min. 120 made)

.417	Triston Chambers, Samford, R-Sr.
.416	Storm Murphy, Wofford, Sr.
.414	Ross Cummings, Mercer, R-Sr.
.395	Kamdyn Curfman, VMI, So.
.381	Fletcher Abee, The Citadel, So.

### Free-throw percentage (min. 110 made)

.855	Storm Murphy, Wofford, Sr.
.843	Matt Halvorsen, Western Carolina, Sr.
.843	Stefan Kenic, Chattanooga, Sr.
.830	Preston Parks, Samford, Gr.
.826	Myron Gordon, Samford, R-Sr.

### Rebounds

593	Clay Mounce, Furman, Sr.
566	Isaiah Miller, UNCG, Sr.
452	Myles Lewis, VMI, Sr.
420	Jake Stephens, VMI, Jr.
408	Hayden Brown, The Citadel, R-Jr.

### Rebounds per game (min. 280 rebounds)

6.80	Jalen Dupree, Samford, R-Sr.
5.84	Mason Faulkner, Western Carolina, R-Sr.
5.44	Hayden Brown, The Citadel, R-Jr.
5.16	Clay Mounce, Furman, Sr.
4.88	Jake Stephens, VMI, Jr.

### Blocked shots

88	Jake Stephens, VMI, Jr.
77	Clay Mounce, Furman, Sr.
67	Noah Gurley, Furman, Jr.
66	Jalen Slawson, Furman, Jr.
62	Maciej Bender, Mercer, R-Sr.

### Steals

291	Isaiah Miller, UNCG, Sr.	(3)
117	Clay Mounce, Furman, Sr.	
107	David Jean-Baptiste, Chattanooga, R-Sr.	
101	Alex Hunter, Furman, Sr.	
99	Storm Murphy, Wofford, Sr.	

### Assists

453	Storm Murphy, Wofford, Sr.
339	Alex Hunter, Furman, Sr.
296	Isaiah Miller, UNCG, Sr.
288	Greg Parham, VMI, Sr.
276	Mason Faulkner, Western Carolina, R-Sr.

### Assists per game (min. 150 assists)

5.52	Mason Faulkner, Western Carolina, R-Sr.
3.71	Storm Murphy, Wofford, Sr.
3.09	Preston Parks, Samford, Gr.
2.87	Alex Hunter, Furman, Sr.
2.53	Greg Parham, VMI, Sr.

# SoCon COACHING RECORDS

Coach, school	Career (yrs.)	School (yrs.)	SoCon (yrs.)
Duggar Baucom, The Citadel	250-292 (18th)	62-114 (6th)	27-94 (7th)
Jason Shay, ETSU	12-8 (1st)	Same	8-4 (1st)
Bob Richey, Furman	86-33 (4th)	Same	48-17 (4th)
Greg Gary, Mercer	45-67 (4th)	29-23 (2nd)	16-14 (2nd)
Wes Miller, UNCG	179-132 (10th)	Same	106-64 (10th)
Bucky McMillan, Samford	6-11 (1st)	Same	2-8 (1st)
Lamont Paris, Chattanooga	58-61 (4th)	Same	27-39 (4th)
Dan Earl, VMI	55-121 (6th)	Same	24-78 (6th)
Mark Prosser, Western Carolina	40-72 (4th)	35-49 (3rd)	16-32 (3rd)
Jay McAuley, Wofford	31-24 (2nd)	Same	17-15 (2nd)

**American Athletic (0-2)**

12/9 Cincinnati 78, Furman 73  
 12/12 USF 58, Wofford 56  
 (Holiday Hoops giving; Atlanta, Ga.)

**ASUN (3-0)**

12/9 Chattanooga 77, Bellarmine 68  
 12/19 Samford 65, Kennesaw State 63  
 12/22 Mercer 81, Kennesaw State 71

**Atlantic 10 (0-4)**

12/2 Duquesne 81, UNCG 68  
 (Wade Houston Tipoff Classic; Louisville, Ky.)  
 12/7 #19 Richmond 77, Wofford 72  
 12/15 VCU 93, Western Carolina 68  
 12/21 George Mason 68, VMI 66

**Atlantic Coast (1-1)**

11/27 Mercer 83, Georgia Tech 73  
 12/3 #16 Virginia Tech 64, VMI 57

**Big South (9-3)**

11/28 Furman 91, USC Upstate 63  
 (Furman Multi Team Event)  
 11/28 Western Carolina 83, UNC Asheville 81 (OT)  
 (Mako Medical Asheville Classic)  
 12/1 VMI 84, Longwood 71  
 12/1 Winthrop 75, UNCG 67  
 (Louisville, Ky.)  
 12/13 VMI 79, Hampton 64  
 (Keydet Classic)  
 12/15 ETSU 65, Gardner-Webb 60  
 12/15 UNCG 65, USC Upstate 57  
 12/16 Chattanooga 69, UNC Asheville 66  
 12/18 Gardner-Webb 88, VMI 77  
 12/19 The Citadel 91, Longwood 89  
 12/19 Winthrop 81, Furman 71  
 12/22 The Citadel 94, Presbyterian 82

**Big Ten (0-1)**

11/28 Penn State 86, VMI 65

**Colonial (4-0)**

11/25 Western Carolina 98, UNCW 76  
 (Asheville, N.C.)  
 12/5 Furman 81, College of Charleston 57  
 12/18 Western Carolina 76, Col. of Charleston 70 (OT)  
 12/19 UNCG 71, Elon 64

**Conference USA (3-1)**

11/27 ETSU 57, Middle Tennessee 43  
 (Gulf Coast Showcase; Estero, Fla.)  
 12/7 Chattanooga 80, Middle Tennessee 70  
 12/12 UAB 65, ETSU 61  
 12/19 Chattanooga 69, UAB 66

**Horizon (1-0)**

12/5 Chattanooga 79, Northern Kentucky 72

**Mid-Eastern Athletic (5-1)**

12/3 The Citadel 78, North Carolina A&T 70  
 12/10 Coppin State 85, UNCG 80  
 12/12 Western Carolina 104, North Carolina A&T 98 (OT)  
 12/13 UNCG 64, Norfolk State 47  
 12/21 Furman 118, South Carolina State 52  
 12/22 UNCG 86, North Carolina A&T 65

**Non-Division I (23-0)**

11/25 Mercer 79, North Georgia 48  
 11/25 Chattanooga 99, Lander 63  
 11/25 The Citadel 89, Piedmont 64  
 11/25 Furman 95, Tusculum 62  
 11/25 Wofford 88, Toccoa Falls 49  
 11/25 VMI 90, St. Andrews 63  
 11/28 Wofford 111, Carver 37  
 11/30 Western Carolina 96, Piedmont 58  
 12/1 Samford 97, Covenant 73  
 12/2 Furman 89, Southern Wesleyan 49  
 (Furman Multi Team Event)  
 12/3 Western Carolina 91, Newberry 84  
 12/5 Mercer 88, Columbia International 62  
 12/5 The Citadel 100, Toccoa Falls 58  
 12/6 Mercer 96, Southern Wesleyan 85  
 12/7 The Citadel 96, Columbia International 57  
 12/8 VMI 100, Greensboro College 65  
 12/9 The Citadel 102, Carver 51  
 12/11 North Carolina Wesleyan at UNCG, ppd.  
 12/12 Furman 86, Flagler 61  
 12/12 Chattanooga 81, North Georgia 63  
 12/15 VMI 106, Campbellsville Harrodsburg 72  
 12/17 ETSU 96, Columbia International 54  
 12/19 ETSU 62, Lee 53  
 12/21 Samford 133, Belhaven 84

**Ohio Valley (4-1)**

11/26 Austin Peay 67, ETSU 66  
 (Gulf Coast Showcase; Estero, Fla.)  
 11/30 Chattanooga 62, Tennessee Tech 54  
 12/5 Samford 96, Belmont 83  
 12/6 Western Carolina 76, Tennessee Tech 75 (OT)  
 12/22 Chattanooga 66, Tennessee State 63

**Southeastern (0-4)**

12/12 Georgia 79, Samford 75  
 12/15 Alabama 83, Furman 80  
 12/21 Texas A&M 70, Wofford 52  
 12/22 Alabama 85, ETSU 69

**Southland (0-1)**

11/25 Abilene Christian 70, ETSU 47  
 (Gulf Coast Showcase; Estero, Fla.)

**Southwestern Athletic (0-1)**

11/29 Alabama A&M 78, Samford 76

**Sun Belt (4-3)**

11/27 Troy 66, Western Carolina 64  
 (Mako Medical Asheville Classic; Asheville, N.C.)  
 11/27 UNCG 77, Little Rock 70  
 (Wade Houston Tipoff Classic; Louisville, Ky.)  
 11/30 Mercer 86, Georgia State 69  
 12/13 Mercer 77, Georgia Southern 75  
 12/15 Wofford 88, Coastal Carolina 77  
 12/16 Georgia State 88, Mercer 81  
 12/16 Troy 79, Samford 71

Schedule subject to change

American Athletic.....	0-2
ASUN.....	3-0
Atlantic 10.....	0-4
Atlantic Coast.....	1-1
Big South.....	9-3
Big Ten.....	0-1
Colonial.....	4-0
Conference USA.....	3-1
Horizon.....	1-0
Mid-Eastern Athletic.....	5-1
Non-Division I.....	23-0
Ohio Valley.....	4-1
Southeastern.....	0-4
Southland.....	0-1
Southwestern Athletic.....	0-1
Sun Belt.....	4-3
<b>Total.....</b>	<b>57-23</b>
Home.....	37-2
Away.....	17-15
Neutral.....	3-6
vs. Top 25.....	0-1



## SPECIALTY STATS LEADERS

30-point games	Ovr.	SoCon
Hayden Brown, CIT.....	2	1
Ledarius Brewer, ETSU.....	1	1
Mike Bothwell, FUR.....	1	1
Isaiah Miller, UNCG.....	1	1
Jake Stephens, VMI.....	1	1

20-point games	Ovr.	SoCon
Hayden Brown, CIT.....	10	5
Greg Parham, VMI.....	10	8
Isaiah Miller, UNCG.....	9	6
Kaiden Rice, CIT.....	8	5
Clay Mounce, FUR.....	8	4
Storm Murphy, WOF.....	8	6
Ross Cummings, MER.....	7	5
Ledarius Brewer, ETSU.....	6	5
Damari Monsanto, ETSU.....	6	5
Mike Bothwell, FUR.....	6	2
David Jean-Baptiste, UTC.....	6	4
Mason Faulkner, WCU.....	6	3
Malachi Smith, UTC.....	4	3
Jake Stephens, VMI.....	4	3
Matt Halvorsen, WCU.....	4	0
Maciej Bender, MER.....	3	1
Xavier Cork, WCU.....	3	1
Noah Gurley, FUR.....	2	1
Neftali Alvarez, MER.....	2	2
Christian Guess, SAM.....	2	1
Myron Gordon, SAM.....	2	0
Stefan Kenic, UTC.....	2	1
Sean Conway, VMI.....	2	2
Tray Hollowell, WOF.....	2	1
Fletcher Abee, CIT.....	1	1
Ty Brewer, ETSU.....	1	1
Serrel Smith Jr., ETSU.....	1	1
Alex Hunter, FUR.....	1	0
Felipe Haase, MER.....	1	1
Leon Ayers III, MER.....	1	1
Kaleb Hunter, UNCG.....	1	1
Keyshaun Langley, UNCG.....	1	0
Triston Chambers, SAM.....	1	0
Logan Dye, SAM.....	1	0
A.J. Staton-McCray, SAM.....	1	0
Trey Bonham, VMI.....	1	1
Cory Hightower, WCU.....	1	1
Travion McCray, WCU.....	1	0
Sin'Cere McMahon, WCU.....	1	0
Messiah Jones, WOF.....	1	0
Morgan Safford, WOF.....	1	0

20-rebound games	Ovr.	SoCon
Hayden Brown, CIT.....	1	0

15-rebound games	Ovr.	SoCon
Hayden Brown, CIT.....	5	3
Felipe Haase, MER.....	2	0
Clay Mounce, FUR.....	1	1

10-rebound games	Ovr.	SoCon
Hayden Brown, CIT.....	11	7
Malachi Smith, UTC.....	10	3
Myles Lewis, VMI.....	5	1
Damari Monsanto, ETSU.....	4	4
Clay Mounce, FUR.....	4	3
Felipe Haase, MER.....	4	0
Christian Guess, SAM.....	4	1
Jake Stephens, VMI.....	4	2
Silas Adheke, ETSU.....	3	2
Jalen Slawson, FUR.....	3	1
Mohammed Abdulsala, UNCG.....	3	2
Xavier Cork, WCU.....	3	1
Stephen Clark, CIT.....	2	1
Noah Gurley, FUR.....	2	2
Kaleb Hunter, UNCG.....	2	0
Isaiah Miller, UNCG.....	2	2
Sean Conway, VMI.....	2	2
Tyler Harris, WCU.....	2	1
Messiah Jones, WOF.....	2	0
Derek Webster Jr., CIT.....	1	1
Ledarius Brewer, ETSU.....	1	1
Jalen Dupree, SAM.....	1	1
Myron Gordon, SAM.....	1	0
A.J. Caldwell, UTC.....	1	1
KC Hankton, UTC.....	1	1

Cory Hightower, WCU.....	1	1
Nick Pringle, WOF.....	1	0

10-assist games	Ovr.	SoCon
Tyler Mofte, CIT.....	2	1
Storm Murphy, WOF.....	1	1

5-block games	Ovr.	SoCon
Stephen Clark, CIT.....	3	2
Hayden Koval, UNCG.....	2	0
Jalen Slawson, FUR.....	1	1
Jake Stephens, VMI.....	1	1
Xavier Cork, WCU.....	1	0

Double-doubles	Ovr.	SoCon
Hayden Brown, CIT.....	11	7
Malachi Smith, UTC.....	9	2
Clay Mounce, FUR.....	4	3
Christian Guess, SAM.....	4	1
Jake Stephens, VMI.....	4	2
Damari Monsanto, ETSU.....	3	3
Jalen Slawson, FUR.....	3	1
Myles Lewis, VMI.....	3	0
Tyler Mofte, CIT.....	2	1
Silas Adheke, ETSU.....	2	1
Felipe Haase, MER.....	2	0
Isaiah Miller, UNCG.....	2	2
Xavier Cork, WCU.....	2	0
Messiah Jones, WOF.....	2	0
Stephen Clark, CIT.....	1	0
Derek Webster Jr., CIT.....	1	1
Ledarius Brewer, ETSU.....	1	1
Noah Gurley, FUR.....	1	1
Mohammed Abdulsala, UNCG.....	1	1
Kaleb Hunter, UNCG.....	1	0
Jalen Dupree, SAM.....	1	1
Myron Gordon, SAM.....	1	0
A.J. Caldwell, UTC.....	1	1
KC Hankton, UTC.....	1	1
Sean Conway, VMI.....	1	1
Cory Hightower, WCU.....	1	1
Storm Murphy, WOF.....	1	1
Nick Pringle, WOF.....	1	0

30/20 games	Ovr.	SoCon
Hayden Brown, CIT.....	1	0

30/10 games	Ovr.	SoCon
Hayden Brown, CIT.....	2	1
Isaiah Miller, UNCG.....	1	1
Jake Stephens, VMI.....	1	1

20/15 games	Ovr.	SoCon
Hayden Brown, CIT.....	3	1

20/10 games	Ovr.	SoCon
Hayden Brown, CIT.....	7	3
Clay Mounce, FUR.....	3	2
Damari Monsanto, ETSU.....	2	2
Isaiah Miller, UNCG.....	1	1
Christian Guess, SAM.....	1	0
Malachi Smith, UTC.....	1	0
Sean Conway, VMI.....	1	1
Jake Stephens, VMI.....	1	1
Xavier Cork, WCU.....	1	0
Messiah Jones, WOF.....	1	0
Storm Murphy, WOF.....	1	1

## 3-POINTER STREAKS

Six SoCon student-athletes have streaks of at least 10 consecutive games with a made 3-pointer, led by the 19-game streak by Chattanooga's David Jean-Baptiste, which stretches back to last season.

Consecutive games with a 3-pointer	Player, school	'20-21	'19-20	Total
19	David Jean-Baptiste, UTC, Sr.	17	3	20
19	Kaiden Rice, CIT, Sr.	19	x	19
18	Ledarius Brewer, ETSU, R-Jr.	18	x	18
18	Malachi Smith, UTC, R-So.	18	x	18
17	Sean Conway, VMI, So.	17	x	17
15	Alex Hunter, FUR, Sr.	15	x	15

## Preseason predictions

UNC Greensboro is the coaches' preseason favorite and Furman is the media's pick to win the 2020-21 SoCon men's basketball title in polling of the league's 10 men's basketball coaches and media. UNCG senior guard Isaiah Miller, the reigning SoCon Player of the Year and two-time defending SoCon Defensive Player of the Year, is the coaches' preseason player of the year selection for the second straight season.

### Preseason Player of the Year

Isaiah Miller, Sr., G, UNCG

### Preseason All-Southern Conference Team

Ledarius Brewer, R-Jr., G, ETSU  
 Ty Brewer, Jr., F, ETSU  
 Mike Bothwell, Jr., G, Furman  
 Noah Gurley, Jr., F, Furman  
 Clay Mounce, Sr., F, Furman  
 Ross Cummings, R-Sr., G, Mercer  
 Jeff Gary, R-Jr., G, Mercer  
 Isaiah Miller, Sr., G, UNCG  
 David Jean-Baptiste, R-Sr., G, Chattanooga  
 Mason Faulkner, R-Sr., G, Western Carolina  
 Storm Murphy, Sr., G, Wofford

Coaches poll		Media poll	
Team (1st)	Total	Team (1st)	Total
1. UNCG (4)	76	1. Furman (16)	278
2. Furman (5)	74	2. UNCG (9)	274
3. ETSU (1)	63	3. ETSU (4)	211
4. Mercer	56	4. Mercer (1)	190
5. Wofford	47	5. Wofford	184
6. Western Carolina	44	6. Western Carolina	175
7. Chattanooga	38	7. Chattanooga	150
8. Samford	23	8. Samford	79
9. VMI	15	9. VMI	61
10. The Citadel	14	10. The Citadel	48

## COLLEGEINSIDER.COM MID-MAJOR TOP 25

Team	PS	N30	D7	D14	D21	D28	J4	J11	J18	J25	F1	F8
Gonzaga (31)	1	1	1	1	1	1	1	1	1	1	1	1
Belmont	13	5	17	12	12	12	6	5	5	4	3	2
Loyola Chicago	3	4	3	2	8	8	8	15	8	6	4	3
Drake	-	22	18	9	7	4	3	3	3	3	2	4
BYU	7	3	4	6	6	6	5	6	6	5	7	5
Winthrop	9	14	6	5	2	2	2	2	2	2	5	6
Toledo	-	-	-	-	23	17	12	11	13	8	6	7
Liberty	-	15	8	8	9	9	10	7	9	9	8	8
Wright State	20	25	-	18	17	15	16	17	18	17	11	9
Abilene Christian	-	24	22	24	18	18	13	13	12	15	13	10
<b>Furman</b>	<b>6</b>	<b>2</b>	<b>2</b>	<b>3</b>	<b>5</b>	<b>5</b>	<b>4</b>	<b>4</b>	<b>4</b>	<b>7</b>	<b>9</b>	<b>11</b>
South Dakota State	5	13	7	11	11	14	11	10	10	10	10	12
Sam Houston	-	-	-	-	-	-	-	-	19	14	16	13
Georgia State	11	6	12	10	4	3	9	9	7	13	14	14
<b>UNCG</b>	<b>12</b>	<b>12</b>	<b>21</b>	-	-	-	-	-	-	-	<b>21</b>	<b>15</b>
Eastern Kentucky	-	-	-	21	-	-	25	18	14	12	12	16
Southern Utah	-	-	-	-	-	24	17	16	17	18	17	17
Morehead State	-	-	-	-	-	-	-	-	-	-	25	18
Akron	-	-	-	-	-	-	-	-	-	-	18	19
Louisiana	-	-	-	-	22	22	23	24	25	21	15	20
Saint Mary's	15	7	5	4	3	7	7	8	16	16	20	21
<b>Wofford</b>	-	-	-	-	-	-	-	-	-	<b>22</b>	<b>24</b>	<b>22</b>
<b>ETSU</b>	-	-	-	-	-	-	-	-	-	-	<b>19</b>	<b>23</b>
Texas State	-	-	-	-	-	-	-	21	19	-	24	24
Cleveland State	-	-	-	-	-	-	-	-	-	-	-	25
Coastal Carolina	-	-	-	-	-	-	-	22	23	20	22	-
Missouri State	-	-	-	-	-	19	20	12	11	11	23	-
Siena	21	23	25	-	-	-	-	-	22	23	-	-
Bowling Green	18	19	15	22	24	23	14	14	15	24	-	-
Appalachian State	-	-	-	-	-	-	-	-	-	25	-	-
Southern Illinois	-	-	-	17	14	10	15	20	20	-	-	-
Navy	-	-	-	-	-	-	-	-	24	-	-	-
Little Rock	4	8	14	13	13	-	18	19	-	-	-	-
<b>Mercer</b>	-	-	<b>11</b>	<b>7</b>	<b>10</b>	<b>11</b>	<b>21</b>	<b>21</b>	-	-	-	-
<b>Chattanooga</b>	-	-	-	<b>25</b>	<b>16</b>	<b>13</b>	<b>22</b>	<b>23</b>	-	-	-	-
Bryant	-	-	-	-	-	-	-	25	-	-	-	-
Bradley	16	18	-	-	20	20	19	-	-	-	-	-
San Francisco	24	21	13	14	21	21	24	-	-	-	-	-
New Mexico State	19	20	20	15	15	16	-	-	-	-	-	-
UMBC	-	-	-	-	-	25	-	-	-	-	-	-
Murray State	10	10	16	19	19	-	-	-	-	-	-	-
Santa Clara	-	-	-	-	25	-	-	-	-	-	-	-
South Alabama	-	-	-	16	-	-	-	-	-	-	-	-
Austin Peay	8	11	10	20	-	-	-	-	-	-	-	-
Ohio	-	-	19	23	-	-	-	-	-	-	-	-
Northern Iowa	2	9	9	-	-	-	-	-	-	-	-	-
Vermont	17	17	23	-	-	-	-	-	-	-	-	-
Eastern Washington	14	16	24	-	-	-	-	-	-	-	-	-
Boston University	22	-	-	-	-	-	-	-	-	-	-	-
UC Irvine	23	-	-	-	-	-	-	-	-	-	-	-
UCSB	25	-	-	-	-	-	-	-	-	-	-	-

## SoCon PLAYERS OF THE WEEK

PRESENTED BY **GEICO**

Dec. 1	Neftali Alvarez, R-So., G, Mercer
Dec. 8	Myron Gordon, R-Sr., G, Samford
Dec. 15	Myron Gordon, R-Sr., G, Samford
Dec. 22	Malachi Smith, R-So., G, Chattanooga
Jan. 5	Mike Bothwell, Jr., G, Furman
Jan. 12	Hayden Brown, R-Jr., F, The Citadel
Jan. 19	Greg Parham, Sr., G, VMI
Jan. 26	Greg Parham, Sr., G, VMI
Feb. 2	Damari Monsanto, R-Fr., G, ETSU
Feb. 9	Jake Stephens, Jr., C, VMI
Feb. 16	
Feb. 23	
March 1	

## SoCon PLAYERS OF THE MONTH

December	Malachi Smith, R-So., G, Chattanooga
January	Greg Parham, Sr., G, VMI
February	

## SoCon STUDENT-ATHLETE OF THE WEEK

Jan. 6	Ross Cummings, R-Sr., G, Mercer
--------	---------------------------------

## NATIONAL HONORS

### Lou Henson Award (top mid-major player)

#### Initial watch list

Noah Gurley, Furman, Jr.  
Clay Mounce, Furman, Sr.  
Isaiah Miller, UNCG, Sr.  
Mason Faulkner, Western Carolina, R-Sr.

#### Midseason watch list

Hayden Brown, The Citadel, R-Jr.  
Ledarius Brewer, ETSU, R-Jr.  
Mike Bothwell, Furman, Jr.  
Isaiah Miller, UNCG, Sr.  
Storm Murphy, Wofford, Sr.

### Lute Olson Award watch list (top DI player)

Isaiah Miller, UNCG, Sr.

### Senior CLASS Award candidate

Ross Cummings, Mercer, R-Sr.

## SoCon 20-WIN SUCCESS


• The SoCon boasted four 20-game winners last season in ETSU, Furman, UNCG and Chattanooga. The SoCon has had four teams with 20 wins for a league-record four straight seasons, and prior to the recent run, the league only had two other seasons in which four teams reached the plateau – 1952-53 (Furman, NC State, Richmond and Wake Forest) and 2009-10 (Appalachian State, College of Charleston, Western Carolina and Wofford).

• ETSU has reached the milestone in a school-record five straight seasons, a streak that is tied for the fifth-longest in SoCon history. Furman and UNCG have both turned in four straight 20-win seasons, school records for both squads and tied for seventh in SoCon history.

### Consecutive 20-win seasons, SoCon history

School	No.	From	To
West Virginia	8	1955-56	1962-63
Chattanooga	8	1980-81	1987-88
NC State	7	1946-47	1953-54
College of Charleston	6	1998-99	2003-04
Davidson	5	2004-05	2008-09
<b>ETSU</b>	<b>5</b>	<b>2015-16</b>	<b>present</b>
Davidson	4	1962-63	1965-66
ETSU	4	1988-89	1991-92
<b>Furman</b>	<b>4</b>	<b>2016-17</b>	<b>present</b>
<b>UNCG</b>	<b>4</b>	<b>2016-17</b>	<b>present</b>

• That level of collective success is unprecedented in league history. Since the SoCon's first season in 1921-22, there had never been an instance of the same three teams reaching the 20-win mark in consecutive seasons until ETSU, Furman and UNCG did so in 2016-17 and again 2017-18; now, they've run that streak to a collective four straight seasons.



**The Citadel**  
(11-8, 4-8 SoCon)


N25	PIEDMONT (ESPN+)	W, 89-64
D3	NORTH CAROLINA A&T (ESPN+)	W, 78-70
D5	TOCCOA FALLS (ESPN+)	W, 100-58
D7	COLUMBIA INTERNATIONAL (ESPN+)	W, 96-57
D9	CARVER (ESPN+)	W, 102-51
D19	at Longwood (ESPN+)	W, 91-89
D22	PRESBYTERIAN (ESPN+)	W, 94-82
D30	*UNCG (ESPN+)	ppd.
J2	*at Western Carolina (ESPN+)	ppd.
J6	*at Mercer (ESPN+)	ppd.
J9	*CHATTANOOGA (Nexstar/ESPN+)	W, 92-87
J13	*FURMAN (ESPN+)	L, 88-94
J16	*at VMI (ESPN+)	L, 103-110
J18	*at UNCG (ESPN+)	L, 73-87
J20	*MERCER (ESPN+)	L, 63-83
J23	*at Samford (ESPN+)	ppd.
J27	*WOFFORD (ESPN+)	W, 77-69
J30	*at ETSU (ESPN+)	L, 84-112
F1	*at Western Carolina (ESPN+)	L, 75-76
F3	*UNCG (ESPN+)	L, 66-85
F6	*WESTERN CAROLINA (ESPN+)	W, 74-63
F10	*ETSU (ESPN+)	W, 79-71
F13	*at Chattanooga (ESPN+)	L, 66-70
F17	*at Wofford (ESPN+)	7 p.m.
F20	*VMI (ESPN+)	1 p.m.
F22	*at Mercer (ESPN+)	7 p.m.
F24	*at Furman (ESPN+)	7 p.m.
F27	*SAMFORD (ESPN+)	1 p.m.
M5-8	at SoCon Championship (Asheville, N.C.)	



**ETSU**  
(12-8, 8-4 SoCon)

N25	vs. Abilene Christian^ (FloHoops)	L, 47-70
N26	vs. Austin Peay^ (FloHoops)	L, 66-67
N27	vs. Middle Tennessee^ (FloHoops)	W, 57-43
D12	UAB (ESPN+)	L, 61-65
D15	GARDNER-WEBB (ESPN+)	W, 65-60
D17	COLUMBIA INTERNATIONAL (ESPN+)	W, 96-54
D19	LEE (ESPN+)	W, 62-53
D22	at Alabama (SEC Network+)	L, 69-85
D30	*WESTERN CAROLINA (ESPN+)	W, 86-78
J2	*at UNCG (Nexstar/ESPN+)	W, 71-61
J6	*VMI (ESPN+)	ppd.
J9	*at Wofford (ESPN+)	ppd.
J13	*SAMFORD (ESPN+)	ppd.
J16	*at Furman (ESPNU)	L, 66-78
J18	*VMI (ESPN+)	W, 92-81
J20	*at Western Carolina (ESPN+)	W, 59-48
J23	*FURMAN (ESPN+)	W, 71-62
J27	*CHATTANOOGA (ESPN+)	ppd.
J30	*THE CITADEL (ESPN+)	W, 112-84
F1	*SAMFORD (ESPN+)	ppd.
F1	*at Wofford (ESPN+)	L, 62-67
F3	*at Mercer (ESPN+)	W, 70-64
F6	*CHATTANOOGA (ESPN+)	L, 65-67
F10	*at The Citadel (ESPN+)	L, 71-79
F13	*WOFFORD (ESPN+)	W, 71-49
F15	*at Chattanooga (ESPN+)	7 p.m.
F17	*MERCER (ESPN+)	7 p.m.
F20	*at Samford (ESPN+)	8 p.m.
F24	*at VMI (ESPN+)	7 p.m.
F27	*UNCG (ESPN+)	4 p.m.
M5-8	at SoCon Championship (Asheville, N.C.)	


^ - Gulf Coast Showcase (Estero, Fla.)  
# - Harrah's Cherokee Center Asheville (Asheville, N.C.)



**Furman**  
(13-7, 7-4 SoCon)


N25	TUSCULUM (ESPN+)	W, 95-62
N28	USC UPSTATE^ (ESPN+)	W, 91-63
D2	SOUTHERN WESLEYAN^ (ESPN+)	W, 89-49
D5	at College of Charleston (FloHoops)	W, 81-57
D9	at Cincinnati (ESPN+)	L, 73-78
D12	FLAGLER (ESPN+)	W, 86-61
D15	at Alabama (SEC Network)	L, 80-83
D19	at Winthrop (ESPN+)	L, 71-87
D21	SOUTH CAROLINA STATE (ESPN+)	W, 118-52
D30	*at Chattanooga (ESPN+)	W, 77-73
J2	*MERCER (ESPN+)	W, 83-80
J6	*at Western Carolina (ESPN+)	ppd.
J9	*VMI (ESPN+)	ppd.
J13	*at The Citadel (ESPN+)	W, 94-88
J16	*ETSU (ESPNU)	W, 78-66
J20	*at VMI (ESPN+)	L, 73-74
J23	*at ETSU (ESPN+)	L, 62-71
J25	*UNCG (ESPNU)	ppd.
J30	*CHATTANOOGA (ESPN+)	ppd.
J30	*at Western Carolina (Nexstar/ESPN+)	W, 75-69
F3	*at Samford (ESPN+)	ppd.
F6	*WOFFORD (Nexstar/ESPN+)	L, 67-75
F8	*UNCG (ESPNU)	W, 68-49
F10	*at UNCG (ESPNU)	L, 58-64
F13	*WESTERN CAROLINA (ESPN+)	W, 88-70
F17	*SAMFORD (ESPN+)	7 p.m.
F20	*at Mercer (ESPN+)	2 p.m.
F22	*VMI (ESPN+)	7 p.m.
F24	*THE CITADEL (ESPN+)	7 p.m.
F27	*at Wofford (Nexstar/ESPN+)	7 p.m.
M5-8	at SoCon Championship (Asheville, N.C.)	

^ - Furman Multi Team Event



**Mercer**  
(12-8, 5-7 SoCon)

N25	NORTH GEORGIA (ESPN+)	W, 79-48
N27	at Georgia Tech (Fox Sports South)	W, 83-73
N30	GEORGIA STATE (ESPN+)	W, 86-69
D5	COLUMBIA INTERNATIONAL (ESPN+)	W, 88-62
D6	SOUTHERN WESLEYAN (ESPN+)	W, 96-85
D10	*at VMI (ESPN+)	ppd.
D13	at Georgia Southern (ESPN+)	W, 77-75
D16	at Georgia State (ESPN+)	L, 81-88
D22	at Kennesaw State (ESPN+)	W, 81-71
D29	*WOFFORD (ESPNU)	L, 65-78
J2	*at Furman (ESPN+)	L, 80-83
J6	*THE CITADEL (ESPN+)	ppd.
J9	*at UNCG (ESPN+)	ppd.
J13	*at Chattanooga (ESPN+)	L, 80-83
J16	*WESTERN CAROLINA (Nexstar/ESPN+)	W, 78-76
J20	*at The Citadel (ESPN+)	W, 83-63
J23	*VMI (Nexstar/ESPN+)	W, 83-80
J27	*SAMFORD (ESPN+)	ppd.
J27	*at UNCG (ESPN+)	L, 68-81
J30	*at Wofford (ESPN+)	L, 69-72
F3	*ETSU (ESPN+)	L, 64-70
F6	*SAMFORD (ESPN+)	ppd.
F8	*SAMFORD (ESPN+)	W, 89-82 (2OT)
F10	*at Samford (ESPN+)	W, 77-70 (OT)
F13	*UNCG (ESPN+)	L, 74-77
F17	*at ETSU (ESPN+)	7 p.m.
F20	*FURMAN (ESPN+)	2 p.m.
F22	*THE CITADEL (ESPN+)	7 p.m.
F24	*CHATTANOOGA (ESPN+)	7 p.m.
F27	*at Western Carolina (ESPN+)	1 p.m.
M5-8	at SoCon Championship (Asheville, N.C.)	



**UNCG**  
(15-6, 10-3 SoCon)


N27	vs. Little Rock^ (ESPN3)	W, 77-70
D1	vs. Winthrop# (ESPN3)	L, 67-75
D2	vs. Duquesne^ (ESPN3)	L, 68-81
D10	at Coppin State (Ustream)	L, 80-86
D11	NORTH CAROLINA WESLEYAN	ppd.
D13	NORFOLK STATE (ESPN+)	W, 64-47
D15	USC UPSTATE (ESPN+)	W, 65-57
D19	at Elon (FloHoops)	W, 71-64
D22	at North Carolina A&T (Aggies All-Access)	W, 86-65
D30	*at The Citadel (ESPN+)	ppd.
J2	*ETSU (Nexstar/ESPN+)	L, 61-71
J6	*at Wofford (ESPN+)	W, 84-75
J9	*MERCER (ESPN+)	ppd.
J9	*WOFFORD (ESPN+)	L, 45-48
J13	*at Western Carolina (ESPN+)	ppd.
J14	*at Samford (ESPN+)	W, 87-63
J16	*at Samford (ESPN+)	W, 82-70
J18	*THE CITADEL (ESPN+)	W, 87-73
J23	*at Chattanooga (ESPN+)	W, 74-66
J25	*at Furman (ESPNU)	ppd.
J27	*MERCER (ESPN+)	W, 81-66
J30	*VMI (ESPN+)	W, 76-59
F3	*at The Citadel (ESPN+)	W, 85-66
F8	*at Furman (ESPN+)	L, 49-68
F10	*FURMAN (ESPNU)	W, 64-58
F13	*at Mercer (ESPN+)	W, 77-74
F17	*at VMI (ESPN+)	7 p.m.
F20	*CHATTANOOGA (Nexstar/ESPN+)	5 p.m.
F22	*at Western Carolina (ESPN+)	TBD
F24	*WESTERN CAROLINA (ESPN+)	7 p.m.
F27	*at ETSU (ESPN+)	4 p.m.
M5-8	at SoCon Championship (Asheville, N.C.)	

^ - Wade Houston Tipoff Classic (Louisville, Ky.)  
# - Louisville, Ky.




**Samford**  
(6-11, 2-8 SoCon)

N25	GREENVILLE (ESPN+) (exh.)	W, 174-99
N29	ALABAMA A&M (ESPN+)	L, 76-78
D1	COVENANT (ESPN+)	W, 97-73
D5	at Belmont (ESPN+)	W, 96-83
D12	at Georgia (SEC Network+)	L, 75-79
D16	at Troy (ESPN+)	L, 71-79
D19	at Kennesaw State (ESPN+)	W, 65-63
D21	BELHAVEN (ESPN+)	W, 133-84
D30	*VMI (ESPN+)	W, 84-71
J2	*at Wofford (ESPN+)	L, 84-94
J6	*at Chattanooga (ESPN+)	L, 68-73
J9	*WESTERN CAROLINA (ESPN+)	ppd.
J13	*at ETSU (ESPN+)	ppd.
J14	*UNCG (ESPN+)	L, 63-87
J16	*UNCG (ESPN+)	L, 70-82
J18	*WESTERN CAROLINA (ESPN+)	W, 82-78
J20	*CHATTANOOGA (ESPN+)	L, 64-70
J23	*THE CITADEL (ESPN+)	ppd.
J27	*at Mercer (ESPN+)	ppd.
J30	*at Western Carolina (Nexstar/ESPN+)	ppd.
F1	*at ETSU (ESPN+)	ppd.
F3	*FURMAN (ESPN+)	ppd.
F6	*at Mercer (ESPN+)	ppd.
F8	*at Mercer (ESPN+)	L, 82-89 (2OT)
F10	*MERCER (ESPN+)	L, 70-77 (OT)
F13	*at VMI (Nexstar/ESPN+)	L, 56-85
F17	*at Furman (ESPN+)	7 p.m.
F20	*ETSU (ESPN+)	8 p.m.
F22	*WOFFORD (ESPNU)	7 p.m.
F27	*at The Citadel (ESPN+)	1 p.m.
M5-8	at SoCon Championship (Asheville, N.C.)	



**Chattanooga**  
(16-5, 7-5 SoCon)


N 25	LANDER (ESPN+)	W, 99-63
N30	at Tennessee Tech (ESPN+)	W, 62-54
D5	NORTHERN KENTUCKY (ESPN+)	W, 79-72
D7	at Middle Tennessee (CUSA.TV)	W, 80-70
D9	at Bellarmine (ESPN+)	W, 77-68
D12	NORTH GEORGIA (ESPN+)	W, 81-63
D16	UNC ASHEVILLE (ESPN+)	W, 69-66
D19	at UAB (CUSA.TV)	W, 69-66
D22	at Tennessee State (ESPN+)	W, 66-63
D30	*FURMAN (ESPN+)	L, 73-77
J2	*at VMI (ESPN+)	L, 79-84
J6	*SAMFORD (ESPN+)	W, 73-68
J9	*at The Citadel (Nexstar/ESPN+)	L, 87-92
J13	*MERCER (ESPN+)	W, 83-80
J16	*WOFFORD (ESPN+)	L, 59-77
J20	*at Samford (ESPN+)	W, 70-64
J23	*UNCG (ESPN+)	L, 66-74
J27	*at ETSU (ESPN+)	ppd.
J30	*at Furman (ESPN+)	ppd.
F3	*at Western Carolina (ESPN+)	W, 74-67
F6	*at ETSU (ESPN+)	W, 67-65
F10	*at Wofford (ESPN+)	W, 78-66
F13	*THE CITADEL (ESPN+)	W, 70-66
F15	*ETSU (ESPN+)	7 p.m.
F17	*WESTERN CAROLINA (ESPN+)	7 p.m.
F20	*at UNCG (Nexstar/ESPN+)	5 p.m.
F24	*at Mercer (ESPN+)	7 p.m.
F27	*VMI (ESPN+)	7 p.m.
M5-8	at SoCon Championship (Asheville, N.C.)	



**VMI**  
(11-10, 6-6 SoCon)

N25	ST. ANDREWS (ESPN+)	W, 90-63
N28	at Penn State (Big Ten Network+)	L, 65-86
D1	LONGWOOD (ESPN+)	W, 84-71
D3	at No. 16 Virginia Tech (ACC Network)	L, 57-64
D8	GREENSBORO COLLEGE (ESPN+)	W, 100-65
D10	*MERCER (ESPN+)	ppd.
D13	HAMPTON^ (ESPN+)	W, 79-64
D15	CAMPBELLVILLE HARRODSBURG (ESPN+)	W, 106-72
D18	at Gardner-Webb (ESPN+)	L, 77-88
D21	at George Mason (ESPN+)	L, 66-68
D30	*at Samford (ESPN+)	L, 71-84
J2	*CHATTANOOGA (ESPN+)	W, 84-79
J6	*at ETSU (ESPN+)	ppd.
J9	*at Furman (ESPN+)	ppd.
J13	*WOFFORD (ESPN+)	L, 78-80
J16	*THE CITADEL (ESPN+)	W, 110-103
J18	*at ETSU (ESPN+)	L, 81-92
J20	*FURMAN (ESPN+)	W, 74-73
J23	*at Mercer (Nexstar/ESPN+)	L, 80-83
J27	*WESTERN CAROLINA (ESPN+)	W, 87-61
J30	*at UNCG (ESPN+)	L, 59-76
F3	*at Wofford (ESPN+)	W, 84-80 (OT)
F10	*at Western Carolina (ESPN+)	L, 72-74
F13	*SAMFORD (Nexstar/ESPN+)	W, 85-56
F17	*UNCG (ESPN+)	7 p.m.
F20	*at The Citadel (ESPN+)	1 p.m.
F22	*at Furman (ESPN+)	7 p.m.
F24	*ETSU (ESPN+)	7 p.m.
F27	*at Chattanooga (ESPN+)	7 p.m.
M5-8	at SoCon Championship (Asheville, N.C.)	


^ - Keydet Classic



**Western Carolina**  
(9-12, 2-10 SoCon)

N25	vs. UNCW^ (ESPN+)	W, 98-76
N27	vs. Troy# (ESPN+)	L, 64-66
N28	at UNC Asheville# (ESPN+)	W, 83-81 (OT)
N30	PIEDMONT (ESPN+)	W, 96-58
D3	NEWBERRY (ESPN+)	W, 91-84
D6	TENNESSEE TECH (ESPN+)	W, 76-75 (OT)
D12	at North Carolina A&T (Aggie All-Access)	W, 104-98 (OT)
D15	at VCU (MASN/ESPN+)	L, 68-93
D18	at College of Charleston (FloHoops)	W, 76-70 (OT)
D30	*at ETSU (ESPN+)	L, 78-86
J2	*THE CITADEL (ESPN+)	ppd.
J6	*FURMAN (ESPN+)	ppd.
J9	*at Samford (ESPN+)	ppd.
J13	*UNCG (ESPN+)	ppd.
J16	*at Mercer (Nexstar/ESPN+)	L, 76-78
J18	*at Samford (ESPN+)	L, 78-82
J20	*ETSU (ESPN+)	L, 48-59
J23	*at Wofford (ESPN+)	L, 78-91
J27	*at VMI (ESPN+)	L, 61-87
J30	*SAMFORD (Nexstar/ESPN+)	ppd.
J30	*FURMAN (Nexstar/ESPN+)	L, 69-75
F1	*THE CITADEL (ESPN+)	W, 76-75
F3	*CHATTANOOGA (ESPN+)	L, 67-74
F6	*at The Citadel (ESPN+)	L, 63-74
F10	*VMI (ESPN+)	W, 74-72
F13	*at Furman (ESPN+)	L, 70-88
F17	*at Chattanooga (ESPN+)	7 p.m.
F20	*WOFFORD (ESPN+)	1 p.m.
F22	*UNCG (ESPN+)	TBD
F24	*at UNCG (ESPN+)	7 p.m.
F27	*MERCER (ESPN+)	1 p.m.
M5-8	at SoCon Championship (Asheville, N.C.)	

^ - Asheville, N.C.  
# - Mako Medical Asheville Classic (Asheville, N.C.)



**Wofford**  
(12-8, 9-5 SoCon)

N25	TOCCOA FALLS (ESPN+)	W, 88-49
N18	CARVER (ESPN+)	W, 111-37
D7	at No. 19 Richmond (ESPN+)	L, 72-77
D12	vs. USF^ (ESPNNews)	L, 56-58
D15	COASTAL CAROLINA (ESPN+)	W, 88-77
D21	at Texas A&M (SEC Network)	L, 52-70
D29	*at Mercer (ESPN+)	W, 78-65
J2	*SAMFORD (ESPN+)	W, 94-84
J6	*UNCG (ESPN+)	L, 75-84
J9	*ETSU (ESPN+)	ppd.
J9	*at UNCG (ESPN+)	W, 48-45
J13	*at VMI (ESPN+)	W, 80-78
J16	*at Chattanooga (ESPN+)	W, 77-59
J23	*WESTERN CAROLINA (ESPN+)	W, 91-78
J27	*at The Citadel (ESPN+)	L, 69-77
J30	*MERCER (ESPN+)	W, 72-69
F1	*ETSU (ESPN+)	W, 67-62
F3	*VMI (ESPN+)	L, 80-84 (OT)
F6	*at Furman (Nexstar/ESPN+)	W, 75-67
F10	*CHATTANOOGA (ESPN+)	L, 66-78
F13	*at ETSU (ESPN+)	L, 49-71
F17	*THE CITADEL (ESPN+)	7 p.m.
F20	*at Western Carolina (ESPN+)	1 p.m.
F22	*at Samford (ESPN+)	7 p.m.
F27	*FURMAN (Nexstar/ESPN+)	7 p.m.
M5-8	at SoCon Championship (Asheville, N.C.)	

^ - Holiday Hoopsgiving (Atlanta, Ga.)

### Southern Conference men's basketball media relations information

<p><b>The Citadel (CitadelSports.com)</b> Currie McFayden (cmcfayde@citadel.edu) Office: 843-953-6567</p> <p><b>ETSU (ETSUBucs.com)</b> Kevin Brown (brownk@etsu.edu) Office: 423-439-5263</p> <p><b>Furman (FurmanPaladins.com)</b> Jordan Caskey (jordan.caskey@furman.edu) Office: 864-294-3065</p> <p><b>Mercer (MercerBears.com)</b> Kraig Doremus (doremus_kj@mercer.edu) Office: 478-301-5218</p> <p><b>UNCG (UNCGSpartans.com)</b> Rob Knox (reknox@uncg.edu) Office: 336-334-5615</p> <p><b>Samford (SamfordSports.com)</b> Joey Mullins (jmmulli1@samford.edu) Office: 205-726-2799</p>	<p><b>Chattanooga (GoMocs.com)</b> Jim Horten (james-horten@utc.edu) Office: 423-425-2350</p> <p><b>VMI (VMIKeydets.com)</b> Wade Branner (brannerwh@vmi.edu) Office: 540-464-7515</p> <p><b>Western Carolina (CatamountSports.com)</b> Steven Grandy (sgrandy@email.wcu.edu) Office: 828-227-2655</p> <p><b>Wofford (WoffordTerriers.com)</b> Carroll Rich (richcm@wofford.edu) Office: 864-597-4092</p> <p><b>Southern Conference (SoConSports.com)</b> Phil Perry (pperry@socon.org) Office: 864-591-5100 // Cell: 864-525-5174</p>
---	--



2020-21 Southern Conference  
CONFERENCE BASKETBALL STATISTICS  
Through games of Feb 14, 2021 (All games)

SCORING OFFENSE	G	W-L	Pts	Avg/G
1. The Citadel	19	11-8	1590	83.7
2. VMI	21	11-10	1689	80.4
3. Furman	20	13-7	1607	80.3
4. Mercer	20	12-8	1581	79.1
5. Samford	17	6-11	1337	78.6
6. Western Carolina	21	9-12	1594	75.9
7. Wofford	20	12-8	1488	74.4
8. Chattanooga	21	16-5	1561	74.3
9. UNCG	21	15-6	1530	72.9
10. ETSU	20	12-8	1419	70.9

SCORING DEFENSE	G	Pts	Avg/G
1. ETSU	20	1315	65.8
2. UNCG	21	1404	66.9
3. Wofford	20	1369	68.4
4. Furman	20	1371	68.6
5. Chattanooga	21	1465	69.8
6. Mercer	20	1486	74.3
7. VMI	21	1582	75.3
8. The Citadel	19	1478	77.8
9. Western Carolina	21	1642	78.2
10. Samford	17	1345	79.1

SCORING MARGIN	G	Offense	Defense	Margin
1. Furman	20	80.3	68.6	+11.8
2. UNCG	21	72.9	66.9	+6.0
3. Wofford	20	74.4	68.4	+6.0
4. The Citadel	19	83.7	77.8	+5.9
5. ETSU	20	70.9	65.8	+5.2
6. VMI	21	80.4	75.3	+5.1
7. Mercer	20	79.1	74.3	+4.8
8. Chattanooga	21	74.3	69.8	+4.6
9. Samford	17	78.6	79.1	-0.5
10. Western Carolina	21	75.9	78.2	-2.3

FREE THROW PCT	G	FTM	FTA	Pct.
1. VMI	21	274	349	.785
2. Chattanooga	21	280	359	.780
3. Furman	20	240	331	.725
4. Western Carolina	21	311	432	.720
5. The Citadel	19	272	392	.694
6. ETSU	20	240	346	.694
7. Wofford	20	212	307	.691
8. Mercer	20	236	343	.688
9. Samford	17	208	303	.686
10. UNCG	21	228	333	.685

FIELD GOAL PERCENTAGE	G	FGM	FGA	Pct.
1. Mercer	20	584	1206	.484
2. Furman	20	586	1216	.482
3. VMI	21	590	1263	.467
4. Wofford	20	534	1147	.466
5. The Citadel	19	551	1191	.463
6. Western Carolina	21	559	1232	.454
7. Samford	17	496	1095	.453
8. Chattanooga	21	556	1236	.450
9. ETSU	20	507	1143	.444
10. UNCG	21	574	1360	.422

FIELD GOAL PCT DEFENSE	G	FGM	FGA	Pct.
1. UNCG	21	473	1155	.410
2. ETSU	20	456	1096	.416
3. VMI	21	575	1354	.425
4. Samford	17	440	1021	.431
5. Furman	20	498	1145	.435
6. Wofford	20	501	1146	.437
7. The Citadel	19	551	1252	.440
8. Mercer	20	550	1238	.444
9. Chattanooga	21	564	1219	.463
10. Western Carolina	21	604	1303	.464

3-POINT FG PCT	G	3FGM	3FGA	Pct.
1. VMI	21	235	601	.391
2. The Citadel	19	216	560	.386
3. Mercer	20	177	472	.375
4. Chattanooga	21	169	461	.367
5. ETSU	20	165	466	.354
6. Wofford	20	208	588	.354
7. Furman	20	195	574	.340
8. Western Carolina	21	165	506	.326
9. Samford	17	137	436	.314
10. UNCG	21	154	527	.292

3-POINT FG PCT DEFENSE	G	3FGM	3FGA	Pct.
1. UNCG	21	143	469	.305
2. The Citadel	19	120	393	.305
3. Furman	20	147	457	.322
4. Mercer	20	145	444	.327
5. Chattanooga	21	145	434	.334
6. ETSU	20	166	495	.335
7. Samford	17	171	502	.341
8. Wofford	20	164	480	.342
9. VMI	21	203	587	.346
10. Western Carolina	21	184	513	.359

REBOUNDING OFFENSE	G	Rebounds	Avg/G
1. Samford	17	677	39.8
2. UNCG	21	833	39.7
3. The Citadel	19	735	38.7
4. VMI	21	803	38.2
5. ETSU	20	727	36.3
6. Mercer	20	726	36.3
7. Furman	20	724	36.2
8. Wofford	20	706	35.3
9. Western Carolina	21	737	35.1
10. Chattanooga	21	711	33.9

REBOUNDING DEFENSE	G	Rebounds	Avg/G
1. ETSU	20	658	32.9
2. Wofford	20	659	33.0
3. Furman	20	670	33.5
4. Mercer	20	680	34.0
5. Chattanooga	21	724	34.5
6. Western Carolina	21	725	34.5
7. VMI	21	752	35.8
8. Samford	17	614	36.1
9. UNCG	21	765	36.4
10. The Citadel	19	696	36.6



2020-21 Southern Conference  
CONFERENCE BASKETBALL STATISTICS  
Through games of Feb 14, 2021 (All games)

REBOUNDING MARGIN	G	Team	Avg.	Opp.	Avg.	Margin
1. Samford	17	677	39.8	614	36.1	+3.7
2. ETSU	20	727	36.3	658	32.9	+3.4
3. UNCG	21	833	39.7	765	36.4	+3.2
4. Furman	20	724	36.2	670	33.5	+2.7
5. VMI	21	803	38.2	752	35.8	+2.4
6. Wofford	20	706	35.3	659	33.0	+2.3
7. Mercer	20	726	36.3	680	34.0	+2.3
8. The Citadel	19	735	38.7	696	36.6	+2.1
9. Western Carolina	21	737	35.1	725	34.5	+0.6
10. Chattanooga	21	711	33.9	724	34.5	-0.6

BLOCKED SHOTS	G	No.	Avg/G
1. The Citadel	19	94	4.9
2. UNCG	21	83	4.0
3. Mercer	20	69	3.5
4. Furman	20	65	3.3
5. VMI	21	64	3.0
6. Western Carolina	21	63	3.0
7. Samford	17	43	2.5
8. ETSU	20	45	2.3
9. Wofford	20	40	2.0
10. Chattanooga	21	36	1.7

ASSISTS	G	No.	Avg/G
1. Mercer	20	345	17.3
2. Furman	20	343	17.2
3. The Citadel	19	320	16.8
4. VMI	21	336	16.0
5. Samford	17	265	15.6
6. Wofford	20	284	14.2
7. Western Carolina	21	274	13.0
8. UNCG	21	264	12.6
9. Chattanooga	21	261	12.4
10. ETSU	20	243	12.2

STEALS	G	No.	Avg/G
1. Furman	20	172	8.6
2. ETSU	20	150	7.5
3. UNCG	21	157	7.5
4. Mercer	20	139	7.0
5. Chattanooga	21	145	6.9
6. Wofford	20	136	6.8
7. Samford	17	115	6.8
8. VMI	21	120	5.7
9. The Citadel	19	105	5.5
10. Western Carolina	21	109	5.2

TURNOVER MARGIN	G	Team	Avg.	Opp.	Avg.	Margin
1. UNCG	21	253	12.0	324	15.4	+3.4
2. Chattanooga	21	230	11.0	286	13.6	+2.7
3. Furman	20	262	13.1	315	15.8	+2.6
4. ETSU	20	276	13.8	286	14.3	+0.5
5. Wofford	20	268	13.4	266	13.3	-0.1
6. Mercer	20	263	13.2	254	12.7	-0.4
7. The Citadel	19	242	12.7	219	11.5	-1.2
8. Samford	17	276	16.2	252	14.8	-1.4
9. Western Carolina	21	302	14.4	255	12.1	-2.2
10. VMI	21	279	13.3	230	11.0	-2.3

ASSIST/TURNOVER RATIO	G	Ast.	Avg.	T/O	Avg.	Ratio
1. The Citadel	19	320	16.8	242	12.7	1.3
2. Mercer	20	345	17.3	263	13.2	1.3
3. Furman	20	343	17.2	262	13.1	1.3
4. VMI	21	336	16.0	279	13.3	1.2
5. Chattanooga	21	261	12.4	230	11.0	1.1
6. Wofford	20	284	14.2	268	13.4	1.1
7. UNCG	21	264	12.6	253	12.0	1.0
8. Samford	17	265	15.6	276	16.2	1.0
9. Western Carolina	21	274	13.0	302	14.4	0.9
10. ETSU	20	243	12.2	276	13.8	0.9

OFFENSIVE REBOUNDS	G	No.	Avg/G
1. UNCG	21	276	13.1
2. Samford	17	198	11.6
3. ETSU	20	208	10.4
4. The Citadel	19	191	10.1
5. Furman	20	194	9.7
Wofford	20	194	9.7
7. Mercer	20	180	9.0
8. Western Carolina	21	178	8.5
9. VMI	21	175	8.3
10. Chattanooga	21	174	8.3

DEFENSIVE REBOUNDS	G	No.	Avg/G
1. VMI	21	628	29.9
2. The Citadel	19	544	28.6
3. Samford	17	479	28.2
4. Mercer	20	546	27.3
5. Western Carolina	21	559	26.6
6. UNCG	21	557	26.5
7. Furman	20	530	26.5
8. ETSU	20	519	26.0
9. Wofford	20	512	25.6
10. Chattanooga	21	537	25.6

DEFENSIVE REB PCT.	G	D-Reb	Opp. OR	D-Reb%
1. Chattanooga	21	537	170	.760
2. Western Carolina	21	559	181	.755
3. VMI	21	628	209	.750
4. Samford	17	479	164	.745
5. Mercer	20	546	190	.742
6. ETSU	20	519	183	.739
7. The Citadel	19	544	192	.739
8. UNCG	21	557	200	.736
9. Furman	20	530	192	.734
10. Wofford	20	512	186	.734

OFFENSIVE REB PCT.	G	O-Reb	Opp. DR	O-Reb%
1. UNCG	21	276	565	.328
2. Samford	17	198	450	.306
3. ETSU	20	208	475	.305
4. Wofford	20	194	473	.291
5. Furman	20	194	478	.289
6. The Citadel	19	191	504	.275
7. Mercer	20	180	490	.269
8. Western Carolina	21	178	544	.247
9. VMI	21	175	543	.244
10. Chattanooga	21	174	554	.239

2020-21 Southern Conference  
CONFERENCE BASKETBALL STATISTICS  
Through games of Feb 14, 2021 (All games)

3-POINT FG MADE	G	No.	Avg/G
1. The Citadel	19	216	11.4
2. VMI	21	235	11.2
3. Wofford	20	208	10.4
4. Furman	20	195	9.8
5. Mercer	20	177	8.9
6. ETSU	20	165	8.3
7. Samford	17	137	8.1
8. Chattanooga	21	169	8.0
9. Western Carolina	21	165	7.9
10. UNCG	21	154	7.3

2020-21 Southern Conference  
CONFERENCE BASKETBALL STATISTICS  
Through games of Feb 14, 2021 (All games)

Team	Conference	Pct.	PF	PA	Overall	Pct.	PF	PA	Current unbeaten streak
UNCG	10-3	.769	73.2	66.1	15-6	.714	72.9	66.9	Chattanooga -- 4
ETSU	8-4	.667	74.7	68.2	12-8	.600	70.9	65.8	UNCG -- 2
Wofford	9-5	.643	72.9	71.5	12-8	.600	74.4	68.4	Furman -- 1
Furman	7-4	.636	74.8	70.8	13-7	.650	80.3	68.6	ETSU -- 1
Chattanooga	7-5	.583	73.2	73.3	16-5	.762	74.3	69.8	VMI -- 1
VMI	6-6	.500	80.4	78.4	11-10	.524	80.4	75.3	
Mercer	5-7	.417	75.8	76.2	12-8	.600	79.1	74.3	
The Citadel	4-8	.333	78.3	83.9	11-8	.579	83.7	77.8	
Samford	2-8	.200	72.3	80.6	6-11	.353	78.6	79.1	
Western Carolina	2-10	.167	69.8	78.4	9-12	.429	75.9	78.2	

TEAM SUMMARIES	G	PF-PA	Avg score	Margin	FG-FGA	Pct.	3FG-FGA	Pct.	FT-FTA	Pct.	RebF	RebA	Margin
Chattanooga	21	1561-1465	74.3-69.8	+4.6	556-1236	.450	169-461	.367	280-359	.780	711	724	-0.6
ETSU	20	1419-1315	70.9-65.8	+5.2	507-1143	.444	165-466	.354	240-346	.694	727	658	+3.4
Furman	20	1607-1371	80.3-68.6	+11.8	586-1216	.482	195-574	.340	240-331	.725	724	670	+2.7
Mercer	20	1581-1486	79.1-74.3	+4.8	584-1206	.484	177-472	.375	236-343	.688	726	680	+2.3
Samford	17	1337-1345	78.6-79.1	-0.5	496-1095	.453	137-436	.314	208-303	.686	677	614	+3.7
The Citadel	19	1590-1478	83.7-77.8	+5.9	551-1191	.463	216-560	.386	272-392	.694	735	696	+2.1
UNCG	21	1530-1404	72.9-66.9	+6.0	574-1360	.422	154-527	.292	228-333	.685	833	765	+3.2
VMI	21	1689-1582	80.4-75.3	+5.1	590-1263	.467	235-601	.391	274-349	.785	803	752	+2.4
Western Carolina	21	1594-1642	75.9-78.2	-2.3	559-1232	.454	165-506	.326	311-432	.720	737	725	+0.6
Wofford	20	1488-1369	74.4-68.4	+6.0	534-1147	.466	208-588	.354	212-307	.691	706	659	+2.3

ATTENDANCE	Home	Average	Away	Average	Neutral	Average	Total	Average
Chattanooga	10-971	97	11-4379	398	0-0	0	21-5350	255
ETSU	10-4243	424	7-3898	557	3-150	50	20-8291	415
Furman	10-2500	250	10-4438	444	0-0	0	20-6938	347
Mercer	10-8120	812	10-3808	381	0-0	0	20-11928	596
Samford	9-4246	472	8-3428	428	0-0	0	17-7674	451
The Citadel	13-5625	433	6-1839	306	0-0	0	19-7464	393
UNCG	8-310	39	10-2984	298	3-3013	1004	21-6307	300
VMI	11-2068	188	10-2893	289	0-0	0	21-4961	236
Western Carolina	8-0	0	11-4869	443	2-0	0	21-4869	232
Wofford	10-0	0	9-2690	299	1-0	0	20-2690	134
Totals	99-28083	284	92-35226	383	9-3163	351	200-66472	332

2020-21 Southern Conference  
INDIVIDUAL BASKETBALL STATISTICS  
Through games of Feb 14, 2021 (All games)

To be ranked, a player must appear in at least 75.0% of their team's games.

SCORING								REBOUNDING							
	Cl	G	FG	3FG	FT	Pts	Avg/G		Cl	G	Off	Def	Total	Avg/G	
1. Hayden Brown-CIT	Jr	18	123	25	92	363	20.2	1. Hayden Brown-CIT	Jr	18	42	156	198	11.0	
2. Kaiden Rice-CIT	Sr	19	120	81	29	350	18.4	2. Malachi Smith-UTC	So	21	31	158	189	9.0	
3. Isaiah Miller-UNCG	Sr	20	158	6	45	367	18.4	3. Felipe Haase-MER	Jr	20	28	127	155	7.8	
4. Greg Parham-VMI	Sr	21	140	59	46	385	18.3	4. Damari Monsanto-ETSU	Fr	20	36	116	152	7.6	
5. Storm Murphy-WOF	Sr	20	120	58	55	353	17.7	5. Jake Stephens-VMI	Jr	21	26	130	156	7.4	
6. David Jean-Baptiste-UTC	Sr	17	110	47	26	293	17.2	6. Myles Lewis-VMI	Sr	18	32	94	126	7.0	
7. Malachi Smith-UTC	So	21	126	29	70	351	16.7	7. Mohammed Abdulsalam-UNCG	Jr	21	60	85	145	6.9	
8. Ledarrus Brewer-ETSU	Jr	19	116	47	34	313	16.5	8. Isaiah Miller-UNCG	Sr	20	28	104	132	6.6	
9. Mason Faulkner-WCU	Sr	19	97	25	84	303	15.9	9. Clay Mounce-FUR	Sr	20	44	85	129	6.5	
10. Mike Bothwell-FUR	Jr	20	115	27	59	316	15.8	10. Silas Adheke-ETSU	Sr	20	44	81	125	6.3	
11. Ross Cummings-MER	Sr	20	109	59	35	312	15.6	11. Sean Conway-VMI	So	21	24	97	121	5.8	
12. Clay Mounce-FUR	Sr	20	115	44	30	304	15.2	12. Mason Faulkner-WCU	Sr	19	22	85	107	5.6	
13. Jake Stephens-VMI	Jr	21	98	26	84	306	14.6	13. Xavier Cork-WCU	So	21	42	73	115	5.5	
14. Neftali Alvarez-MER	So	18	84	17	61	246	13.7	14. Noah Gurley-FUR	Jr	20	21	87	108	5.4	
15. Xavier Cork-WCU	So	21	119	0	47	285	13.6	15. Jalen Slawson-FUR	Jr	20	23	84	107	5.4	
16. Noah Gurley-FUR	Jr	20	100	26	40	266	13.3	16. Tyler Harris-WCU	So	21	30	80	110	5.2	
17. Leon Ayers III-MER	Jr	20	103	21	34	261	13.1	17. Messiah Jones-WOF	So	16	42	41	83	5.2	
18. Matt Halvorsen-WCU	Sr	21	75	68	49	267	12.7	18. Mike Bothwell-FUR	Jr	20	34	66	100	5.0	
19. Kamdyn Curfman-VMI	So	21	89	59	28	265	12.6	19. A.J. Caldwell-UTC	Jr	21	8	90	98	4.7	
20. Damari Monsanto-ETSU	Fr	20	87	45	29	248	12.4	20. Stephen Clark-CIT	So	19	25	63	88	4.6	
21. Stefan Kenic-UTC	Sr	21	80	24	66	250	11.9								
22. Tray Hollowell-WOF	Sr	20	82	51	18	233	11.7								
23. Fletcher Abee-CIT	So	19	70	47	34	221	11.6								
24. Felipe Haase-MER	Jr	20	83	34	27	227	11.4								
25. David Sloan-ETSU	Sr	19	70	22	50	212	11.2								
26. Sean Conway-VMI	So	21	75	48	22	220	10.5								
27. Alex Hunter-FUR	Sr	20	72	48	15	207	10.4								
28. A.J. Staton-McCray-SAM	Fr	17	57	26	35	175	10.3								
29. Maciej Bender-MER	Sr	20	82	0	30	194	9.7								
30. Tyler Moffe-CIT	Sr	16	53	18	29	153	9.6								

FIELD GOAL PCT						ASSISTS				
	Cl	G	FGM	FGA	Pct.		Cl	G	No.	Avg/G
1. Xavier Cork-WCU	So	21	119	179	.665	1. Tyler Moffe-CIT	Sr	16	77	4.8
2. Leon Ayers III-MER	Jr	20	103	192	.536	2. Neftali Alvarez-MER	So	18	84	4.7
3. Ross Cummings-MER	Sr	20	109	211	.517	3. Mason Faulkner-WCU	Sr	19	88	4.6
4. Hayden Brown-CIT	Jr	18	123	241	.510	4. David Sloan-ETSU	Sr	19	83	4.4
5. Greg Parham-VMI	Sr	21	140	280	.500	5. Storm Murphy-WOF	Sr	20	85	4.3
6. Clay Mounce-FUR	Sr	20	115	235	.489	6. Alex Hunter-FUR	Sr	20	77	3.9
7. Storm Murphy-WOF	Sr	20	120	252	.476	7. Greg Parham-VMI	Sr	21	79	3.8
8. Ledarrus Brewer-ETSU	Jr	19	116	245	.473	8. Keyshaun Langley-UNCG	So	21	76	3.6
9. Mike Bothwell-FUR	Jr	20	115	246	.467	9. Isaiah Miller-UNCG	Sr	20	70	3.5
10. Isaiah Miller-UNCG	Sr	20	158	339	.466	Jeff Gary-MER	Jr	20	70	3.5
11. David Jean-Baptiste-UTC	Sr	17	110	240	.458	11. Malachi Smith-UTC	So	21	71	3.4
12. Noah Gurley-FUR	Jr	20	100	220	.455	12. Jake Stephens-VMI	Jr	21	69	3.3
13. Malachi Smith-UTC	So	21	126	282	.447	13. Richardson Maitre-SAM	Sr	15	47	3.1
14. Kaiden Rice-CIT	Sr	19	120	275	.436	14. Felipe Haase-MER	Jr	20	61	3.1
15. Mason Faulkner-WCU	Sr	19	97	224	.433	15. Ryan Larson-WOF	Jr	17	51	3.0



2020-21 Southern Conference  
INDIVIDUAL BASKETBALL STATISTICS  
Through games of Feb 14, 2021 (All games)

FREE THROW PCT					
	Cl	G	FTM	FTA	Pct.
1. Stefan Kenic-UTC	Sr	21	66	76	.868
2. Storm Murphy-WOF	Sr	20	55	64	.859
3. Jake Stephens-VMI	Jr	21	84	101	.832
4. Mike Bothwell-FUR	Jr	20	59	72	.819
5. Malachi Smith-UTC	So	21	70	86	.814
6. Neftali Alvarez-MER	So	18	61	79	.772
7. Mason Faulkner-WCU	Sr	19	84	109	.771
8. David Sloan-ETSU	Sr	19	50	67	.746
9. Hayden Brown-CIT	Jr	18	92	127	.724

STEALS				
	Cl	G	No.	Avg/G
1. Isaiah Miller-UNCG	Sr	20	50	2.5
2. David Jean-Baptiste-UTC	Sr	17	30	1.8
3. Mike Bothwell-FUR	Jr	20	33	1.7
4. A.J. Staton-McCray-SAM	Fr	17	28	1.6
5. Ledarrus Brewer-ETSU	Jr	19	31	1.6
6. Jeff Gary-MER	Jr	20	30	1.5
Neftali Alvarez-MER	So	18	27	1.5
8. Malachi Smith-UTC	So	21	31	1.5
9. A.J. Caldwell-UTC	Jr	21	28	1.3
10. Jalen Slawson-FUR	Jr	20	25	1.3
11. Mason Faulkner-WCU	Sr	19	23	1.2
12. Trey Bonham-VMI	Fr	20	24	1.2
Alex Hunter-FUR	Sr	20	24	1.2
14. Leon Ayers III-MER	Jr	20	23	1.2
15. Keyshaun Langley-UNCG	So	21	24	1.1

3-POINT FG PCT					
	Cl	G	3FG	FGA	Pct.
1. Greg Parham-VMI	Sr	21	59	127	.465
2. Ross Cummings-MER	Sr	20	59	133	.444
3. Kamdyn Curfman-VMI	So	21	59	141	.418
4. David Jean-Baptiste-UTC	Sr	17	47	113	.416
5. Sean Conway-VMI	So	21	48	117	.410
6. A.J. Caldwell-UTC	Jr	21	32	79	.405
7. Storm Murphy-WOF	Sr	20	58	147	.395
8. Ledarrus Brewer-ETSU	Jr	19	47	120	.392
Fletcher Abee-CIT	So	19	47	120	.392
10. Kaiden Rice-CIT	Sr	19	81	207	.391
11. Matt Halvorsen-WCU	Sr	21	68	174	.391
12. Alex Hunter-FUR	Sr	20	48	124	.387
13. Jeff Gary-MER	Jr	20	32	85	.376
14. Damari Monsanto-ETSU	Fr	20	45	123	.366
15. Felipe Haase-MER	Jr	20	34	97	.351

3-POINT FG MADE				
	Cl	G	3FG	Avg/G
1. Kaiden Rice-CIT	Sr	19	81	4.3
2. Matt Halvorsen-WCU	Sr	21	68	3.2
3. Ross Cummings-MER	Sr	20	59	3.0
4. Storm Murphy-WOF	Sr	20	58	2.9
5. Kamdyn Curfman-VMI	So	21	59	2.8
Greg Parham-VMI	Sr	21	59	2.8
7. David Jean-Baptiste-UTC	Sr	17	47	2.8
8. Tray Hollowell-WOF	Sr	20	51	2.6
9. Ledarrus Brewer-ETSU	Jr	19	47	2.5
Fletcher Abee-CIT	So	19	47	2.5
11. Alex Hunter-FUR	Sr	20	48	2.4
12. Sean Conway-VMI	So	21	48	2.3
13. Damari Monsanto-ETSU	Fr	20	45	2.3
14. Clay Mounce-FUR	Sr	20	44	2.2
15. Angelo Allegri-UNCG	Jr	21	38	1.8

BLOCKED SHOTS				
	Cl	G	No.	Avg/G
1. Hayden Koval-UNCG	Sr	21	50	2.4
2. Stephen Clark-CIT	So	19	39	2.1
3. Jake Stephens-VMI	Jr	21	35	1.7
4. Xavier Cork-WCU	So	21	32	1.5
5. Jalen Slawson-FUR	Jr	20	27	1.4
Maciej Bender-MER	Sr	20	27	1.4
7. Noah Gurley-FUR	Jr	20	20	1.0
8. Jacob Tryon-SAM	Sr	17	15	0.9
9. Silas Adheke-ETSU	Sr	20	16	0.8
10. Sam Godwin-WOF	Fr	18	14	0.8
11. Tyler Harris-WCU	So	21	15	0.7
12. Brady Spence-CIT	So	16	11	0.7
13. Myles Lewis-VMI	Sr	18	12	0.7
14. Ledarrus Brewer-ETSU	Jr	19	11	0.6
15. Tyler Moffe-CIT	Sr	16	9	0.6

ASSIST/TURNOVER RATIO					
	Cl	G	Ast.	T/O	Ratio
1. Jeff Gary-MER	Jr	20	70	25	2.8
2. Alex Hunter-FUR	Sr	20	77	28	2.8
3. Tyler Moffe-CIT	Sr	16	77	39	2.0
4. Felipe Haase-MER	Jr	20	61	33	1.8
5. Keyshaun Langley-UNCG	So	21	76	42	1.8
6. Greg Parham-VMI	Sr	21	79	48	1.6
7. Ryan Larson-WOF	Jr	17	51	31	1.6
8. David Sloan-ETSU	Sr	19	83	53	1.6
9. Storm Murphy-WOF	Sr	20	85	56	1.5
10. Richardson Maitre-SAM	Sr	15	47	32	1.5
11. Mason Faulkner-WCU	Sr	19	88	63	1.4
12. Jake Stephens-VMI	Jr	21	69	52	1.3
13. Neftali Alvarez-MER	So	18	84	66	1.3
14. Isaiah Miller-UNCG	Sr	20	70	60	1.2
15. Malachi Smith-UTC	So	21	71	63	1.1

2020-21 Southern Conference  
INDIVIDUAL BASKETBALL STATISTICS  
Through games of Feb 14, 2021 (All games)

OFFENSIVE REBOUNDS			
	Cl	G	No. Avg/G
1. Mohammed Abdulsalam-UNCG	Jr	21	60 2.9
2. Messiah Jones-WOF	So	16	42 2.6
3. Hayden Brown-CIT	Jr	18	42 2.3
4. Sam Godwin-WOF	Fr	18	41 2.3
5. Clay Mounce-FUR	Sr	20	44 2.2
Silas Adheke-ETSU	Sr	20	44 2.2
7. Xavier Cork-WCU	So	21	42 2.0
8. Damari Monsanto-ETSU	Fr	20	36 1.8
9. Kaleb Hunter-UNCG	Jr	19	34 1.8
10. Myles Lewis-VMI	Sr	18	32 1.8
11. Mike Bothwell-FUR	Jr	20	34 1.7
12. Maciej Bender-MER	Sr	20	33 1.7
13. Vonnice Patterson-ETSU	Sr	20	32 1.6
14. Khyre Thompson-UNCG	So	21	32 1.5
15. Malachi Smith-UTC	So	21	31 1.5

DEFENSIVE REBOUNDS			
	Cl	G	No. Avg/G
1. Hayden Brown-CIT	Jr	18	156 8.7
2. Malachi Smith-UTC	So	21	158 7.5
3. Felipe Haase-MER	Jr	20	127 6.4
4. Jake Stephens-VMI	Jr	21	130 6.2
5. Damari Monsanto-ETSU	Fr	20	116 5.8
6. Myles Lewis-VMI	Sr	18	94 5.2
7. Isaiah Miller-UNCG	Sr	20	104 5.2
8. Sean Conway-VMI	So	21	97 4.6
9. Mason Faulkner-WCU	Sr	19	85 4.5
10. Noah Gurley-FUR	Jr	20	87 4.4
11. A.J. Caldwell-UTC	Jr	21	90 4.3
12. Clay Mounce-FUR	Sr	20	85 4.3
13. Jalen Slawson-FUR	Jr	20	84 4.2
14. Silas Adheke-ETSU	Sr	20	81 4.1
15. Mohammed Abdulsalam-UNCG	Jr	21	85 4.0

MINUTES PLAYED			
	Cl	G	No. Avg/G
1. Matt Halvorsen-WCU	Sr	21	777 37.0
2. Malachi Smith-UTC	So	21	750 35.7
3. Mason Faulkner-WCU	Sr	19	667 35.1
4. Storm Murphy-WOF	Sr	20	694 34.7
5. Kaiden Rice-CIT	Sr	19	634 33.4
6. Ross Cummings-MER	Sr	20	664 33.2
7. Kamdyn Curfman-VMI	So	21	693 33.0
8. David Jean-Baptiste-UTC	Sr	17	558 32.8
9. Greg Parham-VMI	Sr	21	686 32.7
10. A.J. Caldwell-UTC	Jr	21	681 32.4

2020-21 Southern Conference  
Conference Team Highs  
Through games of Feb 14, 2021 (All games)

TEAM HIGHS (highest totals made by)

Points	133	Samford vs Belhaven (12/21/20)
	118	Furman vs South Carolina State (12/21/20)
	112	ETSU vs The Citadel (01/30/21)
	111	Wofford vs Carver (11/28/20)
	110	VMI vs The Citadel (01/16/21)
Margin	74 (111-37)	Wofford vs Carver (11/28/20)
	66 (118-52)	Furman vs South Carolina State (12/21/20)
	51 (102-51)	The Citadel vs Carver (12/09/20)
	49 (133-84)	Samford vs Belhaven (12/21/20)
	42 (100-58)	The Citadel vs Toccoa Falls (12/05/20)
	42 (96-54)	ETSU vs Columbia Int'l (12/17/20)
Field goals made	48	Wofford vs Carver (11/28/20)
	47	Samford vs Belhaven (12/21/20)
	42	Furman vs South Carolina State (12/21/20)
	41	VMI vs Camp. Harrodsburg (12/15/20)
	39	Western Carolina at North Carolina A&T (12/12/20)
Field goal attempts	85	UNCG at North Carolina A&T (12/22/20)
	82	UNCG at Coppin State (12/10/20)
	77	Chattanooga vs Lander (11/25/20)
	75	The Citadel vs Carver (12/09/20)
	73	The Citadel at VMI (01/16/21)
	73	UNCG vs The Citadel (01/18/21)
	73	Furman at VMI (01/20/21)
	73	ETSU at The Citadel (02/10/21)
Field goal percentage	.700 (42-60)	Furman vs South Carolina State (12/21/20)
	.667 (48-72)	Wofford vs Carver (11/28/20)
	.653 (47-72)	Samford vs Belhaven (12/21/20)
	.633 (31-49)	Wofford vs Samford (01/02/21)
	.625 (30-48)	Western Carolina vs Newberry (12/03/20)
3-Pt FG made	22	Samford vs Belhaven (12/21/20)
	21	VMI vs Camp. Harrodsburg (12/15/20)
	21	Furman vs South Carolina State (12/21/20)
	18	The Citadel vs Piedmont (11/25/20)
	18	The Citadel vs Columbia Int'l (12/07/20)
3-Pt FG attempts	42	VMI vs Camp. Harrodsburg (12/15/20)
	40	Samford vs Belhaven (12/21/20)
	40	Furman vs Wofford (02/06/21)
	39	The Citadel vs Piedmont (11/25/20)
	39	Western Carolina vs Piedmont (11/30/20)
	39	Wofford vs USF (12/12/20)
	39	VMI at Samford (12/30/20)
	39	Furman at VMI (01/20/21)
	39	Wofford vs VMI (02/03/21)
	39	VMI vs Samford (02/13/21)
3-Pt percentage	.600 (21-35)	Furman vs South Carolina State (12/21/20)
	.588 (10-17)	VMI vs Chattanooga (01/02/21)
	.571 (16-28)	Wofford vs Samford (01/02/21)
	.563 (18-32)	The Citadel vs Columbia Int'l (12/07/20)
	.550 (22-40)	Samford vs Belhaven (12/21/20)
	.550 (11-20)	Western Carolina vs Newberry (12/03/20)
Free throws made	30	The Citadel at Longwood (12/19/20)
	30	Western Carolina at Mercer (01/16/21)
	27	Furman vs USC Upstate (11/28/20)
	26	Chattanooga at Tennessee State (12/22/20)
	26	VMI vs The Citadel (01/16/21)

	26		ETSU vs The Citadel (01/30/21)
Free throw attempts	38		The Citadel at Longwood (12/19/20)
	36		Western Carolina at Mercer (01/16/21)
	35		Western Carolina at Col. of Charleston (12/18/20)
	34		Furman vs USC Upstate (11/28/20)
	34		Furman at Winthrop (12/19/20)
Free throw percentage	1.000	(4-4)	Wofford vs Mercer (01/30/21)
	.944	(17-18)	Mercer at Georgia Tech (11/27/20)
	.944	(17-18)	VMI at George Mason (12/21/20)
	.944	(17-18)	Chattanooga at The Citadel (01/09/21)
	.917	(11-12)	Wofford vs VMI (02/03/21)
Rebounds	63		UNCG at North Carolina A&T (12/22/20)
	58		The Citadel vs Carver (12/09/20)
	55		Furman vs Southern Wesleyan (12/02/20)
	54		Wofford vs Carver (11/28/20)
	52		Chattanooga vs Lander (11/25/20)
	52		The Citadel vs Columbia Int'l (12/07/20)
	52		UNCG at Coppin State (12/10/20)
	52		VMI vs Samford (02/13/21)
Assists	36		Samford vs Belhaven (12/21/20)
	33		VMI vs Camp. Harrodsburg (12/15/20)
	33		Furman vs South Carolina State (12/21/20)
	26		The Citadel vs Toccoa Falls (12/05/20)
	26		VMI vs Greensboro (12/08/20)
Steals	18		Mercer vs Samford (02/08/21)
	17		The Citadel vs Toccoa Falls (12/05/20)
	15		VMI vs St. Andrews (11/25/20)
	15		UNCG vs VMI (01/30/21)
	14		Wofford vs Carver (11/28/20)
	14		Furman vs Mercer (01/02/21)
Blocked shots	10		The Citadel vs ETSU (02/10/21)
	8		The Citadel vs Furman (01/13/21)
	8		Furman vs UNCG (02/08/21)
	7		The Citadel vs Piedmont (11/25/20)
	7		UNCG vs Little Rock (11/27/20)
	7		UNCG vs Duquesne (12/02/20)
	7		The Citadel vs North Carolina A&T (12/03/20)
	7		Western Carolina vs Newberry (12/03/20)
	7		Mercer vs Southern Wesleyan (12/06/20)
	7		The Citadel vs Presbyterian (12/22/20)
	7		VMI at Samford (12/30/20)
	7		The Citadel vs Chattanooga (01/09/21)
	7		UNCG vs The Citadel (01/18/21)
Turnovers	27		Samford at Mercer (02/08/21)
	25		VMI at Penn State (11/28/20)
	23		ETSU vs Abilene Christian (11/25/20)
	23		Furman at Winthrop (12/19/20)
	22		Mercer at Georgia Southern (12/13/20)
	22		Wofford vs Samford (01/02/21)
Fouls	30		Samford at Belmont (12/05/20)
	30		Samford at Troy (12/16/20)
	29		Mercer vs Western Carolina (01/16/21)
	28		UNCG vs Winthrop (12/01/20)
	27		The Citadel at Longwood (12/19/20)



2020-21 Southern Conference  
Conference Individual Highs  
Through games of Feb 14, 2021 (All games)

INDIVIDUAL PLAYER GAME HIGHS

Points	37		Hayden Brown (The Citadel) vs Chattanooga (01/09/21)
	33		Jake Stephens (VMI) vs The Citadel (01/16/21)
	32		Mike Bothwell (Furman) vs ETSU (01/16/21)
	31		Hayden Brown (The Citadel) vs Columbia Int'l (12/07/20)
	30		Isaiah Miller (UNCG) vs The Citadel (01/18/21)
	30		Ledarius Brewer (ETSU) vs Wofford (02/13/21)
Field goals made	15		Isaiah Miller (UNCG) vs The Citadel (01/18/21)
	13		Hayden Brown (The Citadel) vs Columbia Int'l (12/07/20)
	12		Jake Stephens (VMI) vs The Citadel (01/16/21)
	11		Isaiah Miller (UNCG) vs Duquesne (12/02/20)
	11		Isaiah Miller (UNCG) at Coppin State (12/10/20)
	11		Mike Bothwell (Furman) vs ETSU (01/16/21)
	11		Isaiah Miller (UNCG) vs Mercer (01/27/21)
	11		Isaiah Miller (UNCG) vs VMI (01/30/21)
	11		Ledarius Brewer (ETSU) vs Wofford (02/13/21)
Field goal attempts	25		Isaiah Miller (UNCG) at Coppin State (12/10/20)
	25		Isaiah Miller (UNCG) vs The Citadel (01/18/21)
	22		Jake Stephens (VMI) vs The Citadel (01/16/21)
	22		Isaiah Miller (UNCG) vs Mercer (01/27/21)
	21		Hayden Brown (The Citadel) vs Columbia Int'l (12/07/20)
	21		Malachi Smith (Chattanooga) vs North Georgia (12/12/20)
	21		Tray Hollowell (Wofford) vs USF (12/12/20)
	21		Noah Gurley (Furman) at The Citadel (01/13/21)
	21		Greg Parham (VMI) at Mercer (01/23/21)
	21		Isaiah Miller (UNCG) vs VMI (01/30/21)
	21		Ledarius Brewer (ETSU) at The Citadel (02/10/21)
Field goal percentage	1.000	(9-9)	Maciej Bender (Mercer) vs Columbia Int'l (12/05/20)
	1.000	(8-8)	Garrett Hien (Furman) vs Tusculum (11/25/20)
	.889	(8-9)	Logan Dye (Samford) vs Alabama A&M (11/29/20)
	.833	(10-12)	Xavier Cork (Western Carolina) at North Carolina A&T (12/12/20)
	.833	(10-12)	Clay Mounce (Furman) at The Citadel (01/13/21)
3-Pt FG made	9		Kaiden Rice (The Citadel) vs Piedmont (11/25/20)
	7		Matt Halvorsen (Western Carolina) at North Carolina A&T (12/12/20)
	7		Hayden Brown (The Citadel) vs Chattanooga (01/09/21)
	7		Greg Parham (VMI) vs Wofford (01/13/21)
	7		Kaiden Rice (The Citadel) at VMI (01/16/21)
	7		Sean Conway (VMI) vs The Citadel (01/16/21)
3-Pt FG attempts	18		Kaiden Rice (The Citadel) vs Piedmont (11/25/20)
	16		Kaiden Rice (The Citadel) vs North Carolina A&T (12/03/20)
	15		Tray Hollowell (Wofford) vs USF (12/12/20)
	15		Matt Halvorsen (Western Carolina) at Wofford (01/23/21)
	15		Clay Mounce (Furman) vs Wofford (02/06/21)
3-Pt percentage	1.000	(5-5)	Tray Hollowell (Wofford) at VMI (01/13/21)
	1.000	(5-5)	Tyler Mofe (The Citadel) vs Wofford (01/27/21)
	.875	(7-8)	Greg Parham (VMI) vs Wofford (01/13/21)
	.833	(5-6)	Jaylon Pugh (Furman) vs Flagler (12/12/20)
	.833	(5-6)	Jonny Lawrence (Furman) vs South Carolina State (12/21/20)
	.833	(5-6)	A.J. Staton-McCray (Samford) vs Belhaven (12/21/20)
	.833	(5-6)	Felipe Haase (Mercer) at UNCG (01/27/21)
Free throws made	16		Mason Faulkner (Western Carolina) at Mercer (01/16/21)
	12		Jake Stephens (VMI) vs Samford (02/13/21)
	11		Hayden Brown (The Citadel) at Longwood (12/19/20)
	11		Stefan Kenic (Chattanooga) at Tennessee State (12/22/20)
	10		Neftali Alvarez (Mercer) at Georgia Tech (11/27/20)
	10		Jake Stephens (VMI) at Gardner-Webb (12/18/20)

	10	Jake Stephens (VMI) at George Mason (12/21/20)
	10	Malachi Smith (Chattanooga) at Tennessee State (12/22/20)
	10	Hayden Brown (The Citadel) vs Chattanooga (01/09/21)
	10	Neftali Alvarez (Mercer) vs Western Carolina (01/16/21)
	10	Xavier Cork (Western Carolina) at Samford (01/18/21)
	10	Neftali Alvarez (Mercer) vs Samford (02/08/21)
Free throw attempts	18	Mason Faulkner (Western Carolina) at Mercer (01/16/21)
	14	Isaiah Miller (UNCG) at Samford (01/14/21)
	14	Neftali Alvarez (Mercer) vs Samford (02/08/21)
	14	Jake Stephens (VMI) vs Samford (02/13/21)
	13	Stefan Kenic (Chattanooga) at Tennessee State (12/22/20)
	13	Neftali Alvarez (Mercer) vs Western Carolina (01/16/21)
Free throw percentage	1.000 (10-10)	Jake Stephens (VMI) at George Mason (12/21/20)
	1.000 (9-9)	Mike Bothwell (Furman) vs USC Upstate (11/28/20)
	1.000 (9-9)	Matt Halvorsen (Western Carolina) at UNC Asheville (11/28/20)
	1.000 (9-9)	Cory Hightower (Western Carolina) at Col. of Charleston (12/18/20)
	1.000 (8-8)	Stefan Kenic (Chattanooga) at UAB (12/19/20)
	1.000 (8-8)	Storm Murphy (Wofford) vs Samford (01/02/21)
	1.000 (8-8)	Ledarius Brewer (ETSU) vs The Citadel (01/30/21)
Rebounds	21	Hayden Brown (The Citadel) vs Columbia Int'l (12/07/20)
	17	Hayden Brown (The Citadel) at Western Carolina (02/01/21)
	16	Hayden Brown (The Citadel) vs Piedmont (11/25/20)
	16	Felipe Haase (Mercer) at Georgia Southern (12/13/20)
	16	Clay Mounce (Furman) at UNCG (02/10/21)
Assists	11	Tyler Moffe (The Citadel) vs Presbyterian (12/22/20)
	11	Storm Murphy (Wofford) vs Samford (01/02/21)
	10	Tyler Moffe (The Citadel) vs Western Carolina (02/06/21)
	9	Neftali Alvarez (Mercer) at Georgia Tech (11/27/20)
	9	Jalen Slawson (Furman) at Col. of Charleston (12/05/20)
	9	Keyshaun Langley (UNCG) at North Carolina A&T (12/22/20)
Steals	7	Ledarius Brewer (ETSU) vs Western Carolina (12/30/20)
	7	Isaiah Miller (UNCG) vs VMI (01/30/21)
	6	Mike Bothwell (Furman) vs Mercer (01/02/21)
	6	Isaiah Miller (UNCG) at Furman (02/08/21)
	6	Jeff Gary (Mercer) vs Samford (02/08/21)
Blocked shots	7	Hayden Koval (UNCG) vs Little Rock (11/27/20)
	6	Hayden Koval (UNCG) at North Carolina A&T (12/22/20)
	5	Stephen Clark (The Citadel) vs North Carolina A&T (12/03/20)
	5	Xavier Cork (Western Carolina) vs Newberry (12/03/20)
	5	Jake Stephens (VMI) at Samford (12/30/20)
	5	Stephen Clark (The Citadel) vs Chattanooga (01/09/21)
	5	Stephen Clark (The Citadel) vs Furman (01/13/21)
	5	Jalen Slawson (Furman) vs UNCG (02/08/21)
Turnovers	8	David Sloan (ETSU) at Alabama (12/22/20)
	7	Neftali Alvarez (Mercer) vs North Georgia (11/25/20)
	7	Messiah Jones (Wofford) at Richmond (12/07/20)
	7	Storm Murphy (Wofford) vs UNCG (01/06/21)
	6	Noah Gurley (Furman) vs USC Upstate (11/28/20)
	6	Neftali Alvarez (Mercer) vs Southern Wesleyan (12/06/20)
	6	Malachi Smith (Chattanooga) at Bellarmine (12/09/20)
	6	Felipe Haase (Mercer) at Georgia Southern (12/13/20)
	6	Myles Lewis (VMI) vs Hampton (12/13/20)
	6	Storm Murphy (Wofford) at Texas A&M (12/21/20)
	6	Cory Hightower (Western Carolina) at ETSU (12/30/20)
	6	Leon Ayers III (Mercer) at Furman (01/02/21)
	6	Ledarius Brewer (ETSU) at UNCG (01/02/21)
	6	Isaiah Miller (UNCG) vs Wofford (01/09/21)
	6	Trey Bonham (VMI) at UNCG (01/30/21)

6	Jalen Slawson (Furman) at Western Carolina (01/30/21)
6	David Sloan (ETSU) at Wofford (02/01/21)
6	Mason Faulkner (Western Carolina) vs Chattanooga (02/03/21)
6	Mike Bothwell (Furman) vs UNCG (02/08/21)
6	Preston Parks (Samford) at Mercer (02/08/21)

2020-21 Southern Conference  
CONFERENCE BASKETBALL STATISTICS  
Through games of Feb 14, 2021 (Conference games only)

SCORING OFFENSE	G	W-L	Pts	Avg/G
1. VMI	12	6-6	965	80.4
2. The Citadel	12	4-8	940	78.3
3. Mercer	12	5-7	910	75.8
4. Furman	11	7-4	823	74.8
5. ETSU	12	8-4	896	74.7
6. Chattanooga	12	7-5	879	73.2
7. UNCG	13	10-3	952	73.2
8. Wofford	14	9-5	1021	72.9
9. Samford	10	2-8	723	72.3
10. Western Carolina	12	2-10	838	69.8

SCORING DEFENSE	G	Pts	Avg/G
1. UNCG	13	859	66.1
2. ETSU	12	818	68.2
3. Furman	11	779	70.8
4. Wofford	14	1001	71.5
5. Chattanooga	12	880	73.3
6. Mercer	12	915	76.2
7. Western Carolina	12	941	78.4
8. VMI	12	941	78.4
9. Samford	10	806	80.6
10. The Citadel	12	1007	83.9

SCORING MARGIN	G	Offense	Defense	Margin
1. UNCG	13	73.2	66.1	+7.2
2. ETSU	12	74.7	68.2	+6.5
3. Furman	11	74.8	70.8	+4.0
4. VMI	12	80.4	78.4	+2.0
5. Wofford	14	72.9	71.5	+1.4
6. Chattanooga	12	73.2	73.3	-0.1
7. Mercer	12	75.8	76.2	-0.4
8. The Citadel	12	78.3	83.9	-5.6
9. Samford	10	72.3	80.6	-8.3
10. Western Carolina	12	69.8	78.4	-8.6

FREE THROW PCT	G	FTM	FTA	Pct.
1. Chattanooga	12	143	180	.794
2. VMI	12	163	214	.762
3. Wofford	14	147	193	.762
4. Western Carolina	12	155	213	.728
5. ETSU	12	142	199	.714
6. Furman	11	96	137	.701
7. The Citadel	12	172	246	.699
8. UNCG	13	134	193	.694
9. Mercer	12	133	193	.689
10. Samford	10	119	177	.672

FIELD GOAL PERCENTAGE	G	FGM	FGA	Pct.
1. Mercer	12	339	708	.479
2. ETSU	12	323	695	.465
3. VMI	12	334	719	.465
4. Furman	11	313	678	.462
5. Wofford	14	366	800	.458
6. Chattanooga	12	320	711	.450
7. The Citadel	12	326	727	.448
8. UNCG	13	360	824	.437
9. Western Carolina	12	300	687	.437
10. Samford	10	269	625	.430

FIELD GOAL PCT DEFENSE	G	FGM	FGA	Pct.
1. UNCG	13	300	736	.408
2. VMI	12	344	788	.437
3. ETSU	12	289	651	.444
4. Wofford	14	371	821	.452
5. Furman	11	279	615	.454
6. Samford	10	274	602	.455
7. Mercer	12	337	734	.459
8. Chattanooga	12	322	689	.467
9. The Citadel	12	383	813	.471
10. Western Carolina	12	351	725	.484

3-POINT FG PCT	G	3FGM	3FGA	Pct.
1. ETSU	12	108	271	.399
2. VMI	12	134	339	.395
3. Mercer	12	99	271	.365
4. Chattanooga	12	96	264	.364
5. The Citadel	12	116	326	.356
6. Wofford	14	142	401	.354
7. Furman	11	101	312	.324
8. UNCG	13	98	308	.318
9. Western Carolina	12	83	275	.302
10. Samford	10	66	243	.272

3-POINT FG PCT DEFENSE	G	3FGM	3FGA	Pct.
1. UNCG	13	98	333	.294
2. The Citadel	12	87	274	.318
3. ETSU	12	103	312	.330
4. Mercer	12	92	276	.333
5. VMI	12	123	344	.358
6. Western Carolina	12	103	288	.358
7. Wofford	14	129	357	.361
8. Furman	11	94	259	.363
9. Chattanooga	12	103	278	.371
10. Samford	10	111	289	.384

REBOUNDING OFFENSE	G	Rebounds	Avg/G
1. Samford	10	383	38.3
2. VMI	12	447	37.2
3. UNCG	13	476	36.6
4. The Citadel	12	434	36.2
5. ETSU	12	434	36.2
6. Furman	11	386	35.1
7. Western Carolina	12	404	33.7
8. Mercer	12	402	33.5
9. Wofford	14	464	33.1
10. Chattanooga	12	380	31.7

REBOUNDING DEFENSE	G	Rebounds	Avg/G
1. ETSU	12	369	30.8
2. Furman	11	364	33.1
3. Western Carolina	12	410	34.2
4. Wofford	14	479	34.2
5. Mercer	12	417	34.8
6. Chattanooga	12	423	35.2
7. Samford	10	364	36.4
8. VMI	12	442	36.8
9. UNCG	13	484	37.2
10. The Citadel	12	458	38.2



2020-21 Southern Conference  
CONFERENCE BASKETBALL STATISTICS  
Through games of Feb 14, 2021 (Conference games only)

REBOUNDING MARGIN	G	Team	Avg.	Opp.	Avg.	Margin
1.	ETSU	12	434	36.2	369	30.8 +5.4
2.	Furman	11	386	35.1	364	33.1 +2.0
3.	Samford	10	383	38.3	364	36.4 +1.9
4.	VMI	12	447	37.2	442	36.8 +0.4
5.	Western Carolina	12	404	33.7	410	34.2 -0.5
6.	UNCG	13	476	36.6	484	37.2 -0.6
7.	Wofford	14	464	33.1	479	34.2 -1.1
8.	Mercer	12	402	33.5	417	34.8 -1.2
9.	The Citadel	12	434	36.2	458	38.2 -2.0
10.	Chattanooga	12	380	31.7	423	35.2 -3.6

BLOCKED SHOTS	G	No.	Avg/G
1.	The Citadel	12	61 5.1
2.	UNCG	13	46 3.5
3.	VMI	12	40 3.3
4.	Furman	11	35 3.2
5.	Mercer	12	37 3.1
6.	Samford	10	27 2.7
7.	Western Carolina	12	32 2.7
8.	ETSU	12	25 2.1
9.	Wofford	14	29 2.1
10.	Chattanooga	12	22 1.8

ASSISTS	G	No.	Avg/G
1.	Mercer	12	192 16.0
2.	The Citadel	12	183 15.3
3.	Furman	11	167 15.2
4.	VMI	12	181 15.1
5.	Samford	10	136 13.6
6.	Wofford	14	187 13.4
7.	UNCG	13	160 12.3
8.	Chattanooga	12	147 12.3
9.	Western Carolina	12	144 12.0
10.	ETSU	12	143 11.9

STEALS	G	No.	Avg/G
1.	Furman	11	88 8.0
2.	UNCG	13	101 7.8
3.	Samford	10	73 7.3
4.	Mercer	12	86 7.2
5.	ETSU	12	85 7.1
6.	Chattanooga	12	80 6.7
7.	Wofford	14	90 6.4
8.	VMI	12	61 5.1
9.	Western Carolina	12	59 4.9
10.	The Citadel	12	49 4.1

TURNOVER MARGIN	G	Team	Avg.	Opp.	Avg.	Margin
1.	UNCG	13	133	10.2	200	15.4 +5.2
2.	Chattanooga	12	113	9.4	150	12.5 +3.1
3.	Furman	11	138	12.5	163	14.8 +2.3
4.	ETSU	12	145	12.1	151	12.6 +0.5
5.	Mercer	12	152	12.7	151	12.6 -0.1
6.	Wofford	14	187	13.4	180	12.9 -0.5
7.	Samford	10	165	16.5	146	14.6 -1.9
8.	VMI	12	145	12.1	116	9.7 -2.4
9.	Western Carolina	12	168	14.0	130	10.8 -3.2
10.	The Citadel	12	152	12.7	111	9.3 -3.4

ASSIST/TURNOVER RATIO	G	Ast.	Avg.	T/O	Avg.	Ratio
1.	Chattanooga	12	147	12.3	113	9.4 1.3
2.	Mercer	12	192	16.0	152	12.7 1.3
3.	VMI	12	181	15.1	145	12.1 1.2
4.	Furman	11	167	15.2	138	12.5 1.2
5.	The Citadel	12	183	15.3	152	12.7 1.2
6.	UNCG	13	160	12.3	133	10.2 1.2
7.	Wofford	14	187	13.4	187	13.4 1.0
8.	ETSU	12	143	11.9	145	12.1 1.0
9.	Western Carolina	12	144	12.0	168	14.0 0.9
10.	Samford	10	136	13.6	165	16.5 0.8

OFFENSIVE REBOUNDS	G	No.	Avg/G
1.	Samford	10	114 11.4
2.	UNCG	13	147 11.3
3.	ETSU	12	135 11.3
4.	Furman	11	116 10.5
5.	Wofford	14	118 8.4
6.	The Citadel	12	101 8.4
7.	Mercer	12	96 8.0
8.	Western Carolina	12	96 8.0
9.	VMI	12	90 7.5
10.	Chattanooga	12	89 7.4

DEFENSIVE REBOUNDS	G	No.	Avg/G
1.	VMI	12	357 29.8
2.	The Citadel	12	333 27.8
3.	Samford	10	269 26.9
4.	Western Carolina	12	308 25.7
5.	Mercer	12	306 25.5
6.	UNCG	13	329 25.3
7.	ETSU	12	299 24.9
8.	Wofford	14	346 24.7
9.	Furman	11	270 24.5
10.	Chattanooga	12	291 24.3

DEFENSIVE REB PCT.	G	D-Reb	Opp. OR	D-Reb%
1.	Western Carolina	12	308	91 .772
2.	VMI	12	357	114 .758
3.	ETSU	12	299	99 .751
4.	Samford	10	269	90 .749
5.	Chattanooga	12	291	98 .748
6.	Furman	11	270	96 .738
7.	The Citadel	12	333	121 .733
8.	Mercer	12	306	118 .722
9.	Wofford	14	346	136 .718
10.	UNCG	13	329	139 .703

OFFENSIVE REB PCT.	G	O-Reb	Opp. DR	O-Reb%
1.	ETSU	12	135	270 .333
2.	Furman	11	116	268 .302
3.	UNCG	13	147	345 .299
4.	Samford	10	114	274 .294
5.	Wofford	14	118	343 .256
6.	Mercer	12	96	299 .243
7.	Western Carolina	12	96	319 .231
8.	The Citadel	12	101	337 .231
9.	VMI	12	90	328 .215
10.	Chattanooga	12	89	325 .215

2020-21 Southern Conference  
CONFERENCE BASKETBALL STATISTICS  
Through games of Feb 14, 2021 (Conference games only)

3-POINT FG MADE	G	No.	Avg/G
1. VMI	12	134	11.2
2. Wofford	14	142	10.1
3. The Citadel	12	116	9.7
4. Furman	11	101	9.2
5. ETSU	12	108	9.0
6. Mercer	12	99	8.3
7. Chattanooga	12	96	8.0
8. UNCG	13	98	7.5
9. Western Carolina	12	83	6.9
10. Samford	10	66	6.6

2020-21 Southern Conference  
CONFERENCE BASKETBALL STATISTICS  
Through games of Feb 14, 2021 (Conference games only)

Team	Conference	Pct.	PF	PA	Overall	Pct.	PF	PA	Current unbeaten streak
UNCG	10-3	.769	73.2	66.1	10-3	.769	73.2	66.1	Chattanooga -- 4
ETSU	8-4	.667	74.7	68.2	8-4	.667	74.7	68.2	UNCG -- 2
Wofford	9-5	.643	72.9	71.5	9-5	.643	72.9	71.5	Furman -- 1
Furman	7-4	.636	74.8	70.8	7-4	.636	74.8	70.8	ETSU -- 1
Chattanooga	7-5	.583	73.2	73.3	7-5	.583	73.2	73.3	VMI -- 1
VMI	6-6	.500	80.4	78.4	6-6	.500	80.4	78.4	
Mercer	5-7	.417	75.8	76.2	5-7	.417	75.8	76.2	
The Citadel	4-8	.333	78.3	83.9	4-8	.333	78.3	83.9	
Samford	2-8	.200	72.3	80.6	2-8	.200	72.3	80.6	
Western Carolina	2-10	.167	69.8	78.4	2-10	.167	69.8	78.4	

TEAM SUMMARIES	G	PF-PA	Avg score	Margin	FG-FGA	Pct.	3FG-FGA	Pct.	FT-FTA	Pct.	RebF	RebA	Margin
Chattanooga	12	879-880	73.2-73.3	-0.1	320-711	.450	96-264	.364	143-180	.794	380	423	-3.6
ETSU	12	896-818	74.7-68.2	+6.5	323-695	.465	108-271	.399	142-199	.714	434	369	+5.4
Furman	11	823-779	74.8-70.8	+4.0	313-678	.462	101-312	.324	96-137	.701	386	364	+2.0
Mercer	12	910-915	75.8-76.2	-0.4	339-708	.479	99-271	.365	133-193	.689	402	417	-1.2
Samford	10	723-806	72.3-80.6	-8.3	269-625	.430	66-243	.272	119-177	.672	383	364	+1.9
The Citadel	12	940-1007	78.3-83.9	-5.6	326-727	.448	116-326	.356	172-246	.699	434	458	-2.0
UNCG	13	952-859	73.2-66.1	+7.2	360-824	.437	98-308	.318	134-193	.694	476	484	-0.6
VMI	12	965-941	80.4-78.4	+2.0	334-719	.465	134-339	.395	163-214	.762	447	442	+0.4
Western Carolina	12	838-941	69.8-78.4	-8.6	300-687	.437	83-275	.302	155-213	.728	404	410	-0.5
Wofford	14	1021-1001	72.9-71.5	+1.4	366-800	.458	142-401	.354	147-193	.762	464	479	-1.1

ATTENDANCE	Home	Average	Away	Average	Neutral	Average	Total	Average
Chattanooga	6-971	162	6-1916	319	0-0	0	12-2887	241
ETSU	6-3912	652	6-1843	307	0-0	0	12-5755	480
Furman	5-1250	250	6-930	155	0-0	0	11-2180	198
Mercer	6-5516	919	6-901	150	0-0	0	12-6417	535
Samford	6-2881	480	4-617	154	0-0	0	10-3498	350
The Citadel	7-2575	368	5-1839	368	0-0	0	12-4414	368
UNCG	6-310	52	7-2984	426	0-0	0	13-3294	253
VMI	6-1038	173	6-2198	366	0-0	0	12-3236	270
Western Carolina	5-0	0	7-3148	450	0-0	0	12-3148	262
Wofford	7-0	0	7-2077	297	0-0	0	14-2077	148
Totals	60-18453	308	60-18453	308	0-0	0	120-36906	308

2020-21 Southern Conference  
INDIVIDUAL BASKETBALL STATISTICS  
Through games of Feb 14, 2021 (Conference games only)

To be ranked, a player must appear in at least 75.0% of their team's games.

SCORING								REBOUNDING							
	Cl	G	FG	3FG	FT	Pts	Avg/G		Cl	G	Off	Def	Total	Avg/G	
1. Greg Parham-VMI	Sr	12	90	35	30	245	20.4	1. Hayden Brown-CIT	Jr	12	29	107	136	11.3	
2. Hayden Brown-CIT	Jr	12	79	15	63	236	19.7	2. Damari Monsanto-ETSU	Fr	12	27	76	103	8.6	
3. Kaiden Rice-CIT	Sr	12	76	48	20	220	18.3	3. Jake Stephens-VMI	Jr	12	15	80	95	7.9	
4. Isaiah Miller-UNCG	Sr	13	104	4	26	238	18.3	4. Clay Mounce-FUR	Sr	11	24	60	84	7.6	
5. Storm Murphy-WOF	Sr	14	84	43	37	248	17.7	5. Malachi Smith-UTC	So	12	16	72	88	7.3	
6. Ledarius Brewer-ETSU	Jr	11	73	30	13	189	17.2	6. Isaiah Miller-UNCG	Sr	13	20	74	94	7.2	
7. Jake Stephens-VMI	Jr	12	68	17	52	205	17.1	7. Mohammed Abdulsalam-UNCG	Jr	13	41	52	93	7.2	
8. David Jean-Baptiste-UTC	Sr	12	79	33	12	203	16.9	8. Sean Conway-VMI	So	12	13	67	80	6.7	
9. Malachi Smith-UTC	So	12	71	20	35	197	16.4	9. Cory Hightower-WCU	Jr	12	11	66	77	6.4	
10. Clay Mounce-FUR	Sr	11	67	26	14	174	15.8	10. Silas Adheke-ETSU	Sr	12	34	40	74	6.2	
11. Ross Cummings-MER	Sr	12	68	35	18	189	15.8	11. Felipe Haase-MER	Jr	12	11	61	72	6.0	
Mason Faulkner-WCU	Sr	12	60	15	54	189	15.8	Myles Lewis-VMI	Sr	9	12	42	54	6.0	
13. Damari Monsanto-ETSU	Fr	12	62	31	23	178	14.8	13. Noah Gurley-FUR	Jr	11	13	49	62	5.6	
14. Mike Bothwell-FUR	Jr	11	60	12	26	158	14.4	14. Jalen Slawson-FUR	Jr	11	17	44	61	5.5	
15. Neftali Alvarez-MER	So	10	52	8	30	142	14.2	15. Mason Faulkner-WCU	Sr	12	12	51	63	5.3	
16. Leon Ayers III-MER	Jr	12	64	14	21	163	13.6	16. Kaiden Rice-CIT	Sr	12	8	53	61	5.1	
17. Cory Hightower-WCU	Jr	12	59	9	30	157	13.1	Tyler Harris-WCU	So	12	20	41	61	5.1	
18. Xavier Cork-WCU	So	12	62	0	24	148	12.3	18. Mike Bothwell-FUR	Jr	11	24	28	52	4.7	
19. Noah Gurley-FUR	Jr	11	55	12	13	135	12.3	19. A.J. Staton-McCray-SAM	Fr	10	8	39	47	4.7	
20. Kamdyn Curfman-VMI	So	12	49	30	18	146	12.2	Jalen Dupree-SAM	Sr	10	23	24	47	4.7	
21. David Sloan-ETSU	Sr	11	46	12	29	133	12.1								
22. Trey Bonham-VMI	Fr	11	42	16	24	124	11.3								
23. Sean Conway-VMI	So	12	43	32	16	134	11.2								
24. Stefan Kenic-UTC	Sr	12	45	13	29	132	11.0								
25. Alex Hunter-FUR	Sr	11	43	28	5	119	10.8								
26. Tray Hollowell-WOF	Sr	14	53	31	11	148	10.6								
27. Matt Halvorsen-WCU	Sr	12	37	32	20	126	10.5								
Felipe Haase-MER	Jr	12	47	18	14	126	10.5								
29. Jalen Slawson-FUR	Jr	11	40	11	23	114	10.4								
30. Fletcher Abee-CIT	So	12	39	23	21	122	10.2								

FIELD GOAL PCT						ASSISTS				
	Cl	G	FGM	FGA	Pct.		Cl	G	No.	Avg/G
1. Xavier Cork-WCU	So	12	62	98	.633	1. David Sloan-ETSU	Sr	11	50	4.5
2. Leon Ayers III-MER	Jr	12	64	121	.529	2. Mason Faulkner-WCU	Sr	12	54	4.5
3. Ross Cummings-MER	Sr	12	68	129	.527	3. Tyler Moffe-CIT	Sr	12	52	4.3
4. Jake Stephens-VMI	Jr	12	68	134	.507	4. Storm Murphy-WOF	Sr	14	57	4.1
5. Hayden Brown-CIT	Jr	12	79	158	.500	5. Alex Hunter-FUR	Sr	11	43	3.9
6. David Jean-Baptiste-UTC	Sr	12	79	159	.497	6. Neftali Alvarez-MER	So	10	38	3.8
7. Ledarius Brewer-ETSU	Jr	11	73	150	.487	7. Keyshaun Langley-UNCG	So	13	48	3.7
8. Neftali Alvarez-MER	So	10	52	107	.486	8. Greg Parham-VMI	Sr	12	44	3.7
9. Greg Parham-VMI	Sr	12	90	186	.484	9. Isaiah Miller-UNCG	Sr	13	44	3.4
10. Clay Mounce-FUR	Sr	11	67	139	.482	10. Noah Gurley-FUR	Jr	11	37	3.4
11. Isaiah Miller-UNCG	Sr	13	104	225	.462	11. Jake Stephens-VMI	Jr	12	40	3.3
12. Damari Monsanto-ETSU	Fr	12	62	136	.456	12. Jeff Gary-MER	Jr	12	38	3.2
13. Malachi Smith-UTC	So	12	71	156	.455	Malachi Smith-UTC	So	12	38	3.2
14. Storm Murphy-WOF	Sr	14	84	188	.447	14. Kamdyn Curfman-VMI	So	12	34	2.8
15. Mike Bothwell-FUR	Jr	11	60	136	.441	Hayden Brown-CIT	Jr	12	34	2.8



2020-21 Southern Conference  
INDIVIDUAL BASKETBALL STATISTICS  
Through games of Feb 14, 2021 (Conference games only)

FREE THROW PCT		Cl	G	FTM	FTA	Pct.
1.	Storm Murphy-WOF	Sr	14	37	42	.881
2.	Cory Hightower-WCU	Jr	12	30	36	.833
3.	Jake Stephens-VMI	Jr	12	52	65	.800
4.	Mason Faulkner-WCU	Sr	12	54	69	.783
5.	Malachi Smith-UTC	So	12	35	45	.778
6.	Greg Parham-VMI	Sr	12	30	39	.769
7.	David Sloan-ETSU	Sr	11	29	39	.744
8.	Neftali Alvarez-MER	So	10	30	43	.698
9.	Hayden Brown-CIT	Jr	12	63	91	.692

STEALS		Cl	G	No.	Avg/G
1.	Isaiah Miller-UNCG	Sr	13	34	2.6
2.	Jeff Gary-MER	Jr	12	22	1.8
3.	Ledarius Brewer-ETSU	Jr	11	20	1.8
4.	A.J. Staton-McCray-SAM	Fr	10	17	1.7
5.	Mike Bothwell-FUR	Jr	11	18	1.6
6.	Neftali Alvarez-MER	So	10	16	1.6
7.	David Jean-Baptiste-UTC	Sr	12	19	1.6
8.	Malachi Smith-UTC	So	12	17	1.4
9.	Richardson Maitre-SAM	Sr	8	11	1.4
10.	Trey Bonham-VMI	Fr	11	14	1.3
11.	Greg Parham-VMI	Sr	12	15	1.3
	Cory Hightower-WCU	Jr	12	15	1.3
	Leon Ayers III-MER	Jr	12	15	1.3
14.	Keyshaun Langley-UNCG	So	13	16	1.2
15.	Max Klesmit-WOF	Fr	14	17	1.2

3-POINT FG PCT		Cl	G	3FG	FGA	Pct.
1.	David Jean-Baptiste-UTC	Sr	12	33	73	.452
2.	Greg Parham-VMI	Sr	12	35	78	.449
3.	Malachi Smith-UTC	So	12	20	45	.444
4.	Ross Cummings-MER	Sr	12	35	80	.438
5.	Sean Conway-VMI	So	12	32	77	.416
6.	Damari Monsanto-ETSU	Fr	12	31	75	.413
7.	Ledarius Brewer-ETSU	Jr	11	30	73	.411
8.	Alex Hunter-FUR	Sr	11	28	70	.400
9.	Storm Murphy-WOF	Sr	14	43	111	.387
10.	Kaiden Rice-CIT	Sr	12	48	129	.372
11.	Kamdyn Curfman-VMI	So	12	30	85	.353
	Angelo Allegri-UNCG	Jr	13	24	68	.353
13.	Matt Halvorsen-WCU	Sr	12	32	91	.352
14.	Tray Hollowell-WOF	Sr	14	31	89	.348
15.	Fletcher Abee-CIT	So	12	23	67	.343

3-POINT FG MADE		Cl	G	3FG	Avg/G
1.	Kaiden Rice-CIT	Sr	12	48	4.0
2.	Storm Murphy-WOF	Sr	14	43	3.1
3.	Ross Cummings-MER	Sr	12	35	2.9
	Greg Parham-VMI	Sr	12	35	2.9
5.	David Jean-Baptiste-UTC	Sr	12	33	2.8
6.	Ledarius Brewer-ETSU	Jr	11	30	2.7
7.	Sean Conway-VMI	So	12	32	2.7
	Matt Halvorsen-WCU	Sr	12	32	2.7
9.	Damari Monsanto-ETSU	Fr	12	31	2.6
10.	Alex Hunter-FUR	Sr	11	28	2.5
11.	Kamdyn Curfman-VMI	So	12	30	2.5
12.	Clay Mounce-FUR	Sr	11	26	2.4
13.	Tray Hollowell-WOF	Sr	14	31	2.2
14.	Fletcher Abee-CIT	So	12	23	1.9
15.	Angelo Allegri-UNCG	Jr	13	24	1.8

BLOCKED SHOTS		Cl	G	No.	Avg/G
1.	Stephen Clark-CIT	So	12	28	2.3
2.	Hayden Koval-UNCG	Sr	13	25	1.9
3.	Jake Stephens-VMI	Jr	12	20	1.7
4.	Jalen Slawson-FUR	Jr	11	15	1.4
5.	Xavier Cork-WCU	So	12	11	0.9
	Sam Godwin-WOF	Fr	12	11	0.9
7.	Maciej Bender-MER	Sr	12	10	0.8
8.	Noah Gurley-FUR	Jr	11	9	0.8
9.	Silas Adheke-ETSU	Sr	12	9	0.8
10.	Clay Mounce-FUR	Sr	11	8	0.7
11.	Jacob Tryon-SAM	Sr	10	7	0.7
12.	Derek Webster Jr.-CIT	Sr	12	8	0.7
	Myles Lewis-VMI	Sr	9	6	0.7
14.	Jalen Dupree-SAM	Sr	10	6	0.6
15.	Tyler Harris-WCU	So	12	7	0.6
	Tyler Mofte-CIT	Sr	12	7	0.6
	Stefan Kenic-UTC	Sr	12	7	0.6

ASSIST/TURNOVER RATIO		Cl	G	Ast.	T/O	Ratio
1.	Alex Hunter-FUR	Sr	11	43	14	3.1
2.	Jeff Gary-MER	Jr	12	38	15	2.5
3.	Keyshaun Langley-UNCG	So	13	48	24	2.0
4.	Tyler Mofte-CIT	Sr	12	52	27	1.9
5.	David Sloan-ETSU	Sr	11	50	27	1.9
6.	Greg Parham-VMI	Sr	12	44	25	1.8
7.	Storm Murphy-WOF	Sr	14	57	39	1.5
8.	Mason Faulkner-WCU	Sr	12	54	37	1.5
9.	Noah Gurley-FUR	Jr	11	37	26	1.4
10.	Jake Stephens-VMI	Jr	12	40	29	1.4
11.	Isaiah Miller-UNCG	Sr	13	44	34	1.3
12.	Malachi Smith-UTC	So	12	38	34	1.1
	Neftali Alvarez-MER	So	10	38	34	1.1

2020-21 Southern Conference  
INDIVIDUAL BASKETBALL STATISTICS  
Through games of Feb 14, 2021 (Conference games only)

OFFENSIVE REBOUNDS	Cl	G	No.	Avg/G
1. Mohammed Abdulsalam-UNCG	Jr	13	41	3.2
2. Silas Adheke-ETSU	Sr	12	34	2.8
3. Hayden Brown-CIT	Jr	12	29	2.4
4. Jalen Dupree-SAM	Sr	10	23	2.3
5. Damari Monsanto-ETSU	Fr	12	27	2.3
6. Clay Mounce-FUR	Sr	11	24	2.2
Mike Bothwell-FUR	Jr	11	24	2.2
8. Vonnie Patterson-ETSU	Sr	12	22	1.8
9. Sam Godwin-WOF	Fr	12	21	1.8
10. Tyler Harris-WCU	So	12	20	1.7
James Glisson III-MER	So	9	15	1.7
12. Xavier Cork-WCU	So	12	19	1.6
13. Jalen Slawson-FUR	Jr	11	17	1.5
14. Isaiah Miller-UNCG	Sr	13	20	1.5
15. Logan Dye-SAM	Jr	10	14	1.4

DEFENSIVE REBOUNDS	Cl	G	No.	Avg/G
1. Hayden Brown-CIT	Jr	12	107	8.9
2. Jake Stephens-VMI	Jr	12	80	6.7
3. Damari Monsanto-ETSU	Fr	12	76	6.3
4. Malachi Smith-UTC	So	12	72	6.0
5. Isaiah Miller-UNCG	Sr	13	74	5.7
6. Sean Conway-VMI	So	12	67	5.6
7. Cory Hightower-WCU	Jr	12	66	5.5
8. Clay Mounce-FUR	Sr	11	60	5.5
9. Felipe Haase-MER	Jr	12	61	5.1
10. Myles Lewis-VMI	Sr	9	42	4.7
11. Noah Gurley-FUR	Jr	11	49	4.5
12. Kaiden Rice-CIT	Sr	12	53	4.4
13. Mason Faulkner-WCU	Sr	12	51	4.3
14. Ryan Larson-WOF	Jr	14	59	4.2
15. Mohammed Abdulsalam-UNCG	Jr	13	52	4.0
Jalen Slawson-FUR	Jr	11	44	4.0

MINUTES PLAYED	Cl	G	No.	Avg/G
1. Matt Halvorsen-WCU	Sr	12	432	36.0
2. Malachi Smith-UTC	So	12	428	35.7
3. Storm Murphy-WOF	Sr	14	497	35.5
4. Kamdyn Curfman-VMI	So	12	425	35.4
5. Greg Parham-VMI	Sr	12	421	35.1
6. Kaiden Rice-CIT	Sr	12	420	35.0
7. Ross Cummings-MER	Sr	12	418	34.8
8. Mason Faulkner-WCU	Sr	12	409	34.1
9. Fletcher Abee-CIT	So	12	406	33.8
10. Alex Hunter-FUR	Sr	11	366	33.3

2020-21 Southern Conference  
Conference Team Highs  
Through games of Feb 14, 2021 (Conference games only)

TEAM HIGHS (highest totals made by)

Points	112	ETSU vs The Citadel (01/30/21)
	110	VMI vs The Citadel (01/16/21)
	103	The Citadel at VMI (01/16/21)
	94	Wofford vs Samford (01/02/21)
	94	Furman at The Citadel (01/13/21)
Margin	29 (85-56)	VMI vs Samford (02/13/21)
	28 (112-84)	ETSU vs The Citadel (01/30/21)
	26 (87-61)	VMI vs Western Carolina (01/27/21)
	24 (87-63)	UNCG at Samford (01/14/21)
	22 (71-49)	ETSU vs Wofford (02/13/21)
Field goals made	38	UNCG vs The Citadel (01/18/21)
	37	Furman at The Citadel (01/13/21)
	37	ETSU vs The Citadel (01/30/21)
	36	VMI vs The Citadel (01/16/21)
	36	Mercer at The Citadel (01/20/21)
Field goal attempts	73	The Citadel at VMI (01/16/21)
	73	UNCG vs The Citadel (01/18/21)
	73	Furman at VMI (01/20/21)
	73	ETSU at The Citadel (02/10/21)
	72	Furman at The Citadel (01/13/21)
Field goal percentage	.633 (31-49)	Wofford vs Samford (01/02/21)
	.604 (32-53)	Wofford vs Western Carolina (01/23/21)
	.569 (33-58)	ETSU vs VMI (01/18/21)
	.556 (30-54)	Mercer at Furman (01/02/21)
	.538 (28-52)	The Citadel at ETSU (01/30/21)
3-Pt FG made	16	Wofford vs Samford (01/02/21)
	16	The Citadel vs Chattanooga (01/09/21)
	16	ETSU vs VMI (01/18/21)
	15	VMI vs Samford (02/13/21)
	14	Wofford at VMI (01/13/21)
	14	The Citadel vs Wofford (01/27/21)
	14	Furman vs Western Carolina (02/13/21)
3-Pt FG attempts	40	Furman vs Wofford (02/06/21)
	39	VMI at Samford (12/30/20)
	39	Furman at VMI (01/20/21)
	39	Wofford vs VMI (02/03/21)
	39	VMI vs Samford (02/13/21)
3-Pt percentage	.588 (10-17)	VMI vs Chattanooga (01/02/21)
	.571 (16-28)	Wofford vs Samford (01/02/21)
	.538 (14-26)	Wofford at VMI (01/13/21)
	.533 (16-30)	ETSU vs VMI (01/18/21)
	.522 (12-23)	ETSU vs The Citadel (01/30/21)
Free throws made	.522 (12-23)	ETSU vs Chattanooga (02/06/21)
	30	Western Carolina at Mercer (01/16/21)
	26	VMI vs The Citadel (01/16/21)
	26	ETSU vs The Citadel (01/30/21)
	23	Mercer vs Western Carolina (01/16/21)
Free throw attempts	22	The Citadel at VMI (01/16/21)
	36	Western Carolina at Mercer (01/16/21)
	32	The Citadel at VMI (01/16/21)
	30	Mercer vs Western Carolina (01/16/21)
	30	VMI vs The Citadel (01/16/21)
	30	ETSU vs The Citadel (01/30/21)
	30	The Citadel at ETSU (01/30/21)

Free throw percentage	1.000	(4-4)	Wofford vs Mercer (01/30/21)
	.944	(17-18)	Chattanooga at The Citadel (01/09/21)
	.917	(11-12)	Wofford vs VMI (02/03/21)
	.909	(20-22)	Chattanooga vs Mercer (01/13/21)
	.900	(9-10)	Chattanooga vs UNCG (01/23/21)
Rebounds	52		VMI vs Samford (02/13/21)
	49		Samford at Mercer (02/08/21)
	47		Samford vs UNCG (01/14/21)
	46		Samford vs VMI (12/30/20)
	46		ETSU at UNCG (01/02/21)
Assists	46		Furman vs UNCG (02/08/21)
	21		Samford vs VMI (12/30/20)
	21		Wofford vs Samford (01/02/21)
	21		Chattanooga vs Samford (01/06/21)
	21		The Citadel vs Chattanooga (01/09/21)
	21		Furman at The Citadel (01/13/21)
	21		VMI vs Western Carolina (01/27/21)
	21		The Citadel vs ETSU (02/10/21)
	21		VMI vs Samford (02/13/21)
Steals	18		Mercer vs Samford (02/08/21)
	15		UNCG vs VMI (01/30/21)
	14		Furman vs Mercer (01/02/21)
	13		ETSU vs Western Carolina (12/30/20)
	13		Furman at The Citadel (01/13/21)
Blocked shots	13		Samford vs Western Carolina (01/18/21)
	10		The Citadel vs ETSU (02/10/21)
	8		The Citadel vs Furman (01/13/21)
	8		Furman vs UNCG (02/08/21)
	7		VMI at Samford (12/30/20)
Turnovers	7		The Citadel vs Chattanooga (01/09/21)
	7		UNCG vs The Citadel (01/18/21)
	27		Samford at Mercer (02/08/21)
	22		Wofford vs Samford (01/02/21)
	20		The Citadel vs Furman (01/13/21)
Fouls	20		Samford vs UNCG (01/14/21)
	20		Samford vs Chattanooga (01/20/21)
	20		VMI at UNCG (01/30/21)
	29		Mercer vs Western Carolina (01/16/21)
	25		Samford vs Western Carolina (01/18/21)
	25		Samford at Mercer (02/08/21)
	24		Samford vs UNCG (01/14/21)
	24		VMI vs The Citadel (01/16/21)
	24		ETSU vs The Citadel (01/30/21)

2020-21 Southern Conference  
Conference Individual Highs  
Through games of Feb 14, 2021 (Conference games only)

INDIVIDUAL PLAYER GAME HIGHS

Points	37		Hayden Brown (The Citadel) vs Chattanooga (01/09/21)
	33		Jake Stephens (VMI) vs The Citadel (01/16/21)
	32		Mike Bothwell (Furman) vs ETSU (01/16/21)
	30		Isaiah Miller (UNCG) vs The Citadel (01/18/21)
	30		Ledarius Brewer (ETSU) vs Wofford (02/13/21)
Field goals made	15		Isaiah Miller (UNCG) vs The Citadel (01/18/21)
	12		Jake Stephens (VMI) vs The Citadel (01/16/21)
	11		Mike Bothwell (Furman) vs ETSU (01/16/21)
	11		Isaiah Miller (UNCG) vs Mercer (01/27/21)
	11		Isaiah Miller (UNCG) vs VMI (01/30/21)
	11		Ledarius Brewer (ETSU) vs Wofford (02/13/21)
Field goal attempts	25		Isaiah Miller (UNCG) vs The Citadel (01/18/21)
	22		Jake Stephens (VMI) vs The Citadel (01/16/21)
	22		Isaiah Miller (UNCG) vs Mercer (01/27/21)
	21		Noah Gurley (Furman) at The Citadel (01/13/21)
	21		Greg Parham (VMI) at Mercer (01/23/21)
	21		Isaiah Miller (UNCG) vs VMI (01/30/21)
	21		Ledarius Brewer (ETSU) at The Citadel (02/10/21)
Field goal percentage	.833	(10-12)	Clay Mounce (Furman) at The Citadel (01/13/21)
	.818	(9-11)	Ty Brewer (ETSU) vs Western Carolina (12/30/20)
	.786	(11-14)	Ledarius Brewer (ETSU) vs Wofford (02/13/21)
	.769	(10-13)	Maciej Bender (Mercer) vs Western Carolina (01/16/21)
	.769	(10-13)	Kaleb Hunter (UNCG) at The Citadel (02/03/21)
3-Pt FG made	7		Hayden Brown (The Citadel) vs Chattanooga (01/09/21)
	7		Greg Parham (VMI) vs Wofford (01/13/21)
	7		Kaiden Rice (The Citadel) at VMI (01/16/21)
	7		Sean Conway (VMI) vs The Citadel (01/16/21)
	6		David Jean-Baptiste (Chattanooga) vs Samford (01/06/21)
	6		Kaiden Rice (The Citadel) vs Furman (01/13/21)
	6		Ross Cummings (Mercer) at Chattanooga (01/13/21)
	6		Damari Monsanto (ETSU) vs Furman (01/23/21)
	6		Damari Monsanto (ETSU) at Wofford (02/01/21)
	6		Ross Cummings (Mercer) vs Samford (02/08/21)
	6		Ledarius Brewer (ETSU) vs Wofford (02/13/21)
	6		Kaiden Rice (The Citadel) at Chattanooga (02/13/21)
	6		Sean Conway (VMI) vs Samford (02/13/21)
3-Pt FG attempts	15		Matt Halvorsen (Western Carolina) at Wofford (01/23/21)
	15		Clay Mounce (Furman) vs Wofford (02/06/21)
	14		Kaiden Rice (The Citadel) at UNCG (01/18/21)
	14		Kaiden Rice (The Citadel) at Chattanooga (02/13/21)
	13		Greg Parham (VMI) at Samford (12/30/20)
	13		Kamdyn Curfman (VMI) at Western Carolina (02/10/21)
3-Pt percentage	1.000	(5-5)	Tray Hollowell (Wofford) at VMI (01/13/21)
	1.000	(5-5)	Tyler Moffe (The Citadel) vs Wofford (01/27/21)
	.875	(7-8)	Greg Parham (VMI) vs Wofford (01/13/21)
	.833	(5-6)	Felipe Haase (Mercer) at UNCG (01/27/21)
	.750	(6-8)	David Jean-Baptiste (Chattanooga) vs Samford (01/06/21)
	.750	(6-8)	Damari Monsanto (ETSU) vs Furman (01/23/21)
Free throws made	16		Mason Faulkner (Western Carolina) at Mercer (01/16/21)
	12		Jake Stephens (VMI) vs Samford (02/13/21)
	10		Hayden Brown (The Citadel) vs Chattanooga (01/09/21)
	10		Neftali Alvarez (Mercer) vs Western Carolina (01/16/21)
	10		Xavier Cork (Western Carolina) at Samford (01/18/21)
	10		Neftali Alvarez (Mercer) vs Samford (02/08/21)
Free throw attempts	18		Mason Faulkner (Western Carolina) at Mercer (01/16/21)



	14		Isaiah Miller (UNCG) at Samford (01/14/21)
	14		Neftali Alvarez (Mercer) vs Samford (02/08/21)
	14		Jake Stephens (VMI) vs Samford (02/13/21)
	13		Neftali Alvarez (Mercer) vs Western Carolina (01/16/21)
Free throw percentage	1.000	(8-8)	Storm Murphy (Wofford) vs Samford (01/02/21)
	1.000	(8-8)	Ledarius Brewer (ETSU) vs The Citadel (01/30/21)
	.909	(10-11)	Xavier Cork (Western Carolina) at Samford (01/18/21)
	.889	(16-18)	Mason Faulkner (Western Carolina) at Mercer (01/16/21)
	.889	(8-9)	Mike Bothwell (Furman) vs ETSU (01/16/21)
	.889	(8-9)	Jake Stephens (VMI) vs The Citadel (01/16/21)
	.889	(8-9)	Jake Stephens (VMI) at ETSU (01/18/21)
Rebounds	17		Hayden Brown (The Citadel) at Western Carolina (02/01/21)
	16		Clay Mounce (Furman) at UNCG (02/10/21)
	15		Hayden Brown (The Citadel) vs Western Carolina (02/06/21)
	15		Hayden Brown (The Citadel) at Chattanooga (02/13/21)
	14		Damari Monsanto (ETSU) vs VMI (01/18/21)
	14		Jake Stephens (VMI) vs Furman (01/20/21)
	14		Jalen Slawson (Furman) at VMI (01/20/21)
	14		Hayden Brown (The Citadel) vs Wofford (01/27/21)
Assists	11		Storm Murphy (Wofford) vs Samford (01/02/21)
	10		Tyler Mofe (The Citadel) vs Western Carolina (02/06/21)
	8		A.J. Caldwell (Chattanooga) vs Samford (01/06/21)
	8		Isaiah Miller (UNCG) at Wofford (01/06/21)
	8		Richardson Maitre (Samford) vs Western Carolina (01/18/21)
	8		Mason Faulkner (Western Carolina) at Wofford (01/23/21)
	8		David Sloan (ETSU) vs Chattanooga (02/06/21)
Steals	7		Ledarius Brewer (ETSU) vs Western Carolina (12/30/20)
	7		Isaiah Miller (UNCG) vs VMI (01/30/21)
	6		Mike Bothwell (Furman) vs Mercer (01/02/21)
	6		Isaiah Miller (UNCG) at Furman (02/08/21)
	6		Jeff Gary (Mercer) vs Samford (02/08/21)
Blocked shots	5		Jake Stephens (VMI) at Samford (12/30/20)
	5		Stephen Clark (The Citadel) vs Chattanooga (01/09/21)
	5		Stephen Clark (The Citadel) vs Furman (01/13/21)
	5		Jalen Slawson (Furman) vs UNCG (02/08/21)
	4		Hayden Koval (UNCG) vs ETSU (01/02/21)
	4		Messiah Jones (Wofford) vs UNCG (01/06/21)
	4		Hayden Koval (UNCG) at Samford (01/14/21)
	4		Stephen Clark (The Citadel) at ETSU (01/30/21)
	4		Hayden Koval (UNCG) at The Citadel (02/03/21)
	4		Jake Stephens (VMI) at Wofford (02/03/21)
	4		Stephen Clark (The Citadel) vs ETSU (02/10/21)
Turnovers	7		Storm Murphy (Wofford) vs UNCG (01/06/21)
	6		Cory Hightower (Western Carolina) at ETSU (12/30/20)
	6		Leon Ayers III (Mercer) at Furman (01/02/21)
	6		Ledarius Brewer (ETSU) at UNCG (01/02/21)
	6		Isaiah Miller (UNCG) vs Wofford (01/09/21)
	6		Trey Bonham (VMI) at UNCG (01/30/21)
	6		Jalen Slawson (Furman) at Western Carolina (01/30/21)
	6		David Sloan (ETSU) at Wofford (02/01/21)
	6		Mason Faulkner (Western Carolina) vs Chattanooga (02/03/21)
	6		Mike Bothwell (Furman) vs UNCG (02/08/21)
	6		Preston Parks (Samford) at Mercer (02/08/21)