



SOUTHERN CONFERENCE MEN'S BASKETBALL

2022-23



702 North Pine Street, Spartanburg, SC 29303 • 864-591-5100 • Fax: 864-591-3448

Phil Perry, Associate Commissioner for Media Relations (MBK contact)

facebook.com/SouthernConference • twitter.com/SoConSports • instagram.com/SouthernConference

2022-23 SOUTHERN CONFERENCE BASKETBALL STANDINGS

	Conference					Overall					
	W-L	Pct.	H	A	ST	W-L	Pct.	H	A	N	ST
Furman	0-0	.000	0-0	0-0		9-4	.692	7-1	1-1	1-2	W2
Chattanooga	0-0	.000	0-0	0-0		8-5	.615	5-2	3-3	0-0	L2
Wofford	0-0	.000	0-0	0-0		8-5	.615	7-0	1-5	0-0	W2
Mercer	0-0	.000	0-0	0-0		7-6	.538	4-1	1-4	2-1	W2
Western Carolina	0-0	.000	0-0	0-0		7-6	.538	3-2	2-4	2-0	W3
Samford	0-0	.000	0-0	0-0		6-7	.462	5-2	1-5	0-0	L7
UNCG	0-0	.000	0-0	0-0		6-7	.462	4-1	1-4	1-2	L1
The Citadel	0-0	.000	0-0	0-0		5-7	.417	2-2	2-4	1-1	L4
VMI	0-0	.000	0-0	0-0		5-8	.385	5-0	0-6	0-2	L2
ETSU	0-0	.000	0-0	0-0		4-9	.308	3-4	0-4	1-1	L5

NOTES

• Southern Conference play opens this week, with Samford hosting Mercer on Wednesday on ESPN and the other eight teams opening league play the following day.

• Mercer has won two straight to enter conference play over .500 at 7-6. The Bears topped Troy 82-79 to wrap nonconference play Dec. 21, getting 21 points and nine rebounds from Jalyn McCreary. Mercer is opening SoCon play against the Bulldogs for the second straight season, as the Bears topped Samford 83-80 in their first meeting last season.

• Samford has lost seven straight since opening the season 6-0. Five of those losses have come by three points or fewer or in overtime. The Bulldogs, who are 5-2 at home this season, are looking to win their SoCon opener for the third time in four seasons.

• Western Carolina, which enters SoCon play with the longest active win streak in the league at three games, hosts UNCG on Thursday. The Catamounts rolled to a 117-50 win over Toccoa Falls on Dec. 20, with Tyzhaun Claude's 21 points pacing seven Western Carolina players in double figures.

• UNCG closed nonconference play with a 68-64 setback at Eastern Kentucky on Dec. 22, getting a team-best 15 points from Dante Treacy. In 13 games so far this season, the Spartans have had five different leading scorers.

• 2021-22 SoCon champion regular-season and tournament Chattanooga opens its title defense Thursday when it visits The Citadel. UTC has dropped two straight contests since its six-game winning streak, leading Georgia for nearly 35 minutes on Dec. 21 before falling 72-65. Jamal Johnson scored a career-high 23 points for the Mocs.

• The Citadel has lost four straight entering play Thursday. The Bulldogs are led in scoring by graduate transfer Austin Ash, who has played every minute over his last two contests, averaging 25.0 points per game against Longwood and North Carolina Central.

• Preseason SoCon favorite Furman hosts VMI on Thursday, looking to win its league opener for the ninth straight season. The Paladins finished nonconference play with a 106-79 win over Anderson on Dec. 19 behind a career-best 20 points from JP Pegues.

• VMI took Fordham to overtime on Dec. 22 but fell 80-77 despite a career-best 23 points from freshman Rickey Bradley Jr. and 21 each from classmate Asher Woods senior and Sean Conway. The Keydets start four freshmen, who combine to average 43.7 points per game.

• Wofford hosts ETSU to open league play Thursday. The Terriers finished nonconference play with a flourish, topping Texas A&M 67-62 on Dec. 20 behind 22 points from freshman Jackson Paveletzke.

• ETSU has dropped five straight contests, by a combined 14 points. The Bucs fell 72-68 at LSU on Dec. 21, cutting a 13-point halftime to two in the last minute before the Tigers iced the game at the free-throw line. Josh Taylor scored a career-high 22 points.

UPCOMING SCHEDULE (ALL TIMES EASTERN)

Dec. 28 (Wednesday)
*Mercer at Samford, 7 p.m. ESPN

Dec. 29 (Thursday)
*UNCG at Western Carolina, 2 p.m. ESPN+
*Chattanooga at The Citadel, 7 p.m. ESPN+
*VMI at Furman, 7 p.m. ESPN+
*ETSU at Wofford, 7 p.m. ESPN+

Dec. 31 (Saturday)
*Samford at The Citadel, 1 p.m. ESPN+
*ETSU at VMI, 1 p.m. ESPN+
*Chattanooga at Mercer, 2 p.m. ESPN+
*UNCG at Wofford, 2 p.m. ESPN+
*Furman at Western Carolina, 4 p.m. ESPN+

Jan. 4 (Wednesday)
*Western Carolina at ETSU, 7 p.m. ESPN+
*The Citadel at Furman, 7 p.m. ESPN+
*Wofford at Mercer, 7 p.m. ESPN+
*Chattanooga at UNCG, 7 p.m. ESPN+
*VMI at Samford, 7:30 p.m. ESPN+

Jan. 7 (Saturday)
*VMI at Chattanooga, 2 p.m. ESPN+
*Furman at ETSU, 4 p.m. WCYB/ESPN+
*Samford at UNCG, 4 p.m. ESPN+
*Mercer at Western Carolina, 4 p.m. ESPN+
*The Citadel at Wofford, 7 p.m. ESPN+

Jan. 11 (Wednesday)
*ETSU at The Citadel, 7 p.m. ESPN+
*Furman at Mercer, 7 p.m. ESPN+
*Western Carolina at Chattanooga, 7 p.m. ESPN+
*UNCG at VMI, 7 p.m. ESPN+
*Wofford at Samford, 8 p.m. ESPN+


SoCon PLAYER OF THE WEEK (12/26)

Jackson Paveletzke, Fr., G Wofford

Wofford freshman Jackson Paveletzke has been named the Southern Conference Men's Basketball Player of the Week for all contests from Dec. 19-25 after scoring 22 points and grabbing six rebounds in a win at Texas A&M.

Paveletzke went 7-for-13 from the floor (.538) en route to his game-high point total in the Terriers' 67-62 win over the Aggies on Tuesday. The rookie guard from Kimberly, Wisconsin, went 2-for-5 (.400) from 3-point range and was perfect on six tries from the free-throw line in the final 20 seconds to lock up the win for Wofford.

Paveletzke, the top-scoring freshman in the SoCon at 15.8 points per game, also added four assists and a steal as Wofford won its sixth game over a Power 5 conference opponent since 2017.



ACTIVE SoCON CAREER LEADERS

Points scored	(SoCon career rank)
1,696	Jake Stephens, UTC, Gr.
1,641	Mike Bothwell, FUR, 5th
1,250	Bubba Parham, SAM, Sr.
1,143	Jalen Slawson, FUR, 5th
861	Sean Conway, VMI, Sr.

Points scored per game (min. 800 points)	
16.67	Bubba Parham (1,250/75 GP), SAM, Sr.
13.20	B.J. Mack (858/65), WOF, Sr.
12.75	Jake Stephens (1,696/133), UTC, Gr.
12.25	Mike Bothwell (1,641/134), FUR, 5th
8.79	Jalen Slawson (1,143/130), FUR, 5th

Field-goal percentage (min. 240 made)	
.643	Messiah Jones (254-395), WOF, Sr.
.549	Stephen Clark (293-534), CIT, Sr.
.517	B.J. Mack (322-623), WOF, Sr.
.516	Logan Dye (339-657), SAM, Sr.
.514	Jalen Slawson (418-814), FUR, 5th

3-point field goals made	
218	Jake Stephens, UTC, Gr.
197	Bubba Parham, SAM, Sr.
175	Sean Conway, VMI, Sr.
168	Mike Bothwell, FUR, 5th
160	Keyshaun Langley, UNCG, Sr.

3-point field-goal percentage (min. 120 made)	
.388	Jake Stephens (218-562), UTC, Gr.
.379	Sean Conway (175-462), VMI, Sr.
.370	Jordan King (121-327), ETSU, Jr.
.368	Bubba Parham (197-535), SAM, Sr.
.368	A.J. Caldwell (141-383), UTC, R-Sr.

Free-throw percentage (min. 110 made)	
.831	Keyshaun Langley (147-177), UNCG, Sr.
.823	Mike Bothwell (297-361), FUR, 5th
.817	B.J. Mack (134-164), WOF, Sr.
.809	Jake Stephens (322-398), UTC, Gr.
.797	Bubba Parham (271-340), SAM, Sr.

Rebounds	
864	Jake Stephens, UTC, Gr.
674	Jalen Slawson, FUR, 5th
581	Mohammed Abdulsalam, UNCG, Gr.
497	Sean Conway, VMI, Sr.
441	A.J. Caldwell, UTC, R-Sr.

Rebounds per game (min. 280 rebounds)	
7.51	Jermaine Marshall (308/41 GP), SAM, Jr.
6.50	Jake Stephens (864/133), UTC, Gr.
5.18	Jalen Slawson (674/130), FUR, 5th
5.05	B.J. Mack (328/65), WOF, Sr.
5.02	Sean Conway (497/99), VMI, Sr.

Blocked shots	
185	Jake Stephens, UTC, Gr.
157	Stephen Clark, CIT, Sr.
146	Jalen Slawson, FUR, 5th
59	Logan Dye, SAM, Sr.
52	Messiah Jones, WOF, Sr.

Steals	
163	Jalen Slawson, FUR, 5th
144	Mike Bothwell, FUR, 5th
119	Keyshaun Langley, UNCG, Sr.
107	Kobe Langley, UNCG, Sr.
89	A.J. Caldwell, UTC, R-Sr.

Assists	
328	Jake Stephens, UTC, Gr.
325	Mike Bothwell, FUR, 5th
293	Jalen Slawson, FUR, 5th
248	Keyshaun Langley, UNCG, Sr.
244	A.J. Caldwell, UTC, R-Sr.

Assists per game (min. 150 assists)	
3.90	Vonterius Woolbright (152/39 GP), WCU, Sr.
2.95	Bubba Parham (221/75), SAM, Sr.
2.56	Keyshaun Langley (248/97), UNCG, Sr.
2.47	Jake Stephens (328/133), UTC, Gr.
2.45	Stephen Clark (218/89), CIT, Sr.

MID-MAJOR TOP 25

Collegiansider.com Mid-Major Top 25	PS	N14	N21	N28	D5	D12	D19	D26
School (1st-place)								
Gonzaga (31)	1	1	1	1	1	1	1	1
Charleston	-	-	8	3	2	2	2	2
Saint Mary's	3	2	2	4	5	3	3	3
Kent State	7	6	4	5	4	4	4	4
Drake	2	4	3	2	3	5	7	5
Louisiana	13	8	7	8	7	6	5	6
Sam Houston	-	18	10	6	8	7	6	7
Yale	-	-	-	23	12	13	10	8
Iona	9	10	11	15	14	8	9	9
Southern Miss	-	-	-	18	18	12	8	10
UC Santa Barbara	16	12	15	13	15	15	11	11
Marshall	-	-	-	-	24	14	14	12
Toledo	4	5	5	9	13	10	13	13
Oral Roberts	12	15	16	-	24	16	14	14
Indiana State	-	-	24	24	11	11	12	15
Santa Clara	-	-	-	-	22	-	17	16
San Francisco	-	-	19	19	21	21	22	17
UNCW	-	-	-	-	-	-	20	18
Bradley	-	-	-	-	-	-	-	19
Furman	6	3	12	10	9	19	24	20
UMass-Lowell	-	-	-	-	-	25	25	21
Northwestern State	-	-	-	-	23	18	19	22
James Madison	-	-	-	-	-	22	15	23
Grand Canyon	11	14	13	14	10	23	23	24
Liberty	5	9	14	16	20	20	-	25
Towson	8	7	6	7	6	9	18	-
UC Irvine	-	13	18	11	16	16	21	-
Bryant	23	23	23	12	17	17	-	-
Hofstra	24	16	17	17	19	-	-	-
Southern Illinois	14	20	21	22	25	-	-	-
BYU	10	11	9	20	-	-	-	-
Norfolk State	20	21	22	21	-	-	-	-
Seattle	-	-	-	25	-	-	-	-
Akron	18	19	20	-	-	-	-	-
New Mexico State	22	25	25	-	-	-	-	-
South Dakota State	15	17	-	-	-	-	-	-
Belmont	21	22	-	-	-	-	-	-
Purdue-Fort Wayne	17	24	-	-	-	-	-	-
NKU	19	-	-	-	-	-	-	-
Longwood	25	-	-	-	-	-	-	-

NATIONAL HONORS

Lou Henson Award Watch List
Mike Bothwell, 5th, G, Furman
Jalen Slawson, 5th, F, Furman
Ques Glover, Jr., G, Samford
Jake Stephens, Gr., C, Chattanooga

Field of 68 Player of the Week
Dec. 19.....Mike Bothwell, 5th, G, Furman

USBWA Oscar Robertson Player of the Week
Dec. 20.....Jake Stephens, Gr., C, Chattanooga

SoCON PLAYERS OF THE MONTH

November.....Jake Stephens, Gr., C, Chattanooga
December.....
January.....
February.....

SoCON COACHING RECORDS (THROUGH GAMES OF DEC. 27)

Coach, school	Career (yrs.)	School (yrs.)	SoCon (yrs.)
Ed Conroy, The Citadel	187-227 (14th)	54-83 (5th)	29-47 (5th)
Desmond Oliver, ETSU	19-26 (2nd)	Same	7-11 (2nd)
Bob Richey, Furman	120-51 (6th)	Same	63-24 (6th)
Greg Gary, Mercer	72-92 (6th)	55-48 (4th)	27-26 (4th)
Mike Jones, UNCG	161-149 (12th)	23-22 (2nd)	9-9 (2nd)
Bucky McMillan, Samford	33-31 (3rd)	Same	12-17 (3rd)
Dan Earl, Chattanooga	81-144 (8th)	8-5 (1st)	34-88 (8th)
Andrew Wilson, VMI	5-8 (1st)	Same	0-0 (1st)
Justin Gray, Western Carolina	18-27 (2nd)	Same	5-13 (2nd)
Dwight Perry, Wofford (interim)	3-1 (1st)	Same	0-0 (1st)

SoCON PLAYERS OF THE WEEK

Nov. 14.....Jake Stephens, Gr., C, Chattanooga
Nov. 21.....Mike Bothwell, 5th, G, Furman
Nov. 28.....Jake Stephens, Gr., C, Chattanooga
Dec. 5.....Jake Stephens, Gr., C, Chattanooga
Dec. 12.....Jake Stephens, Gr., C, Chattanooga
Dec. 19.....Jake Stephens, Gr., C, Chattanooga
Dec. 26.....Jackson Paveletzke, Fr., G, Wofford
Jan. 2.....
Jan. 9.....
Jan. 16.....
Jan. 23.....
Jan. 30.....
Feb. 6.....
Feb. 13.....
Feb. 20.....
Feb. 27.....

Preseason predictions

Furman is the preseason favorite to win the 2022-23 Southern Conference men's basketball title in polling of the league's 10 men's basketball coaches and media. Jake Stephens, a graduate transfer at Chattanooga after four years at VMI, is the coaches' preseason player of the year selection after finishing second in the league in scoring (19.6 ppg) and rebounding (9.0 rpg) last season. He also led the league in field-goal percentage (.551) and 3-point field-goal percentage (.490).

Preseason Player of the Year
Jake Stephens, Gr., C, Chattanooga

Preseason All-Southern Conference Team
Jordan King, Jr., G, ETSU
Mike Bothwell, 5th, G, Furman
Jalen Slawson, 5th, F, Furman
Logan Dye, Sr., F, Samford
Ques Glover, Jr., G, Samford
Jermaine Marshall, Jr., F, Samford
Bubba Parham, Sr., G, Samford
Jake Stephens, Gr., C, Chattanooga
Messiah Jones, Sr., F, Wofford
B.J. Mack, Sr., F/C, Wofford

Coaches poll	Media poll		
Team (1st)	Total	Team (1st)	Total
1. Furman (6)	78	1. Furman (18)	263
2. Samford (4)	74	2. Chattanooga (3)	231
3. UNCG	63	3. Samford (5)	223
4. Chattanooga	60	4. UNCG (1)	201
5. Wofford	41	5. Wofford	168
6. ETSU	40	6. ETSU	138
7. Mercer	39	7. Mercer (1)	137
8. Western Carolina	29	8. Western Carolina	79
9. The Citadel	17	9. The Citadel	57
10. VMI	9	10. VMI	43

SPECIALTY STATS LEADERS

30-point games	Ovr.	SoCon
Jake Stephens, UTC	2	0
Mike Bothwell, FUR	2	0

20-point games	Ovr.	SoCon
Jake Stephens, UTC	7	0
Mike Bothwell, FUR	6	0
Jalyn McCreary, MER	5	0
Sean Conway, VMI	5	0
Austin Ash, CIT	4	0
Stephen Clark, CIT	4	0
Asher Woods, VMI	4	0
Jackson Paveletzke, WOF	4	0
Tony Felder, VMI	3	0
Jalen Haynes, ETSU	2	0
JP Pegues, FUR	2	0
Jalen Slawson, FUR	2	0
Keondre Kennedy, UNCG	2	0
Jamal Johnson, UTC	2	0
Tyzhaun Claude, WCU	2	0
Tre Jackson, WCU	2	0
B.J. Mack, WOF	2	0
Madison Durr, CIT	1	0
Elijah Morgan, CIT	1	0
Jordan King, ETSU	1	0
Justice Smith, ETSU	1	0
Josh Taylor, ETSU	1	0
DeAnthony Tipler, ETSU	1	0
Marcus Foster, FUR	1	0
Garrett Hein, FUR	1	0
Luis Hurtado Jr., MER	1	0
Kamar Robertson, MER	1	0
Shawn Walker Jr., MER	1	0
Michael Zanoni, MER	1	0
Mikeyal Brown-Jones, UNCG	1	0
Achor Achor, SAM	1	0
Logan Dye, SAM	1	0
Ques Glover, SAM	1	0
Sam Alexis, UTC	1	0
Rickey Bradley, VMI	1	0
Devin Butler, VMI	1	0
Vonterius Woolbright, WCU	1	0

20-rebound games	Ovr.	SoCon
Jake Stephens, UTC	1	0

10-rebound games	Ovr.	SoCon
Jake Stephens, UTC	7	0
Tyzhaun Claude, WCU	5	0
Jalen Slawson, FUR	4	0
David Craig, MER	4	0
Stephen Clark, CIT	2	0
Jaden Seymour, ETSU	2	0
Josh Taylor, ETSU	2	0
Garrett Hein, FUR	2	0
Luis Hurtado Jr., MER	2	0
Mohammed Abdulsalam, UNCG	2	0
Keondre Kennedy, UNCG	2	0
Sam Alexis, UTC	2	0
Sean Conway, VMI	2	0
Marcus Kell, WCU	2	0
Vonterius Woolbright, WCU	2	0
Austin Ash, CIT	1	0
David Maynard, CIT	1	0
Brady Spence, CIT	1	0
Jalen Haynes, ETSU	1	0
Tyrese Hughey, FUR	1	0
TJ Grant, MER	1	0
Mikeyal Brown-Jones, UNCG	1	0
Base Leyte, UNCG	1	0
Achor Achor, SAM	1	0
Bubba Parham, SAM	1	0
Demetrius Davis, UTC	1	0
Rickey Bradley, VMI	1	0
Marlow Gilmore, WCU	1	0

Kyler Filewich, WOF	1	0
Messiah Jones, WOF	1	0
Amarri Tice, WOF	1	0

10-assist games	Ovr.	SoCon
Luis Hurtado Jr., MER	1	0
Rickey Bradley, VMI	1	0
DJ Campbell, WCU	1	0
Jackson Paveletzke, WOF	1	0

5-block games	Ovr.	SoCon
Jake Stephens, UTC	2	0

5-steal games	Ovr.	SoCon
Devin Butler, VMI	1	0
Russell Jones Jr., WCU	1	0
Corey Tripp, WOF	1	0

Double-doubles	Ovr.	SoCon
Jake Stephens, UTC	7	0
Tyzhaun Claude, WCU	5	0
Jalen Slawson, FUR	4	0
David Craig, MER	3	0
Luis Hurtado Jr., MER*	3	0
Jaden Seymour, ETSU	2	0
Keondre Kennedy, UNCG	2	0
Sam Alexis, UTC	2	0
Sean Conway, VMI	2	0
Marcus Kell, WCU	2	0
Vonterius Woolbright, WCU	2	0
Austin Ash, CIT	1	0
Stephen Clark, CIT	1	0
Jalen Haynes, ETSU	1	0
Josh Taylor, ETSU	1	0
Tyrese Hughey, FUR	1	0
Mohammed Abdulsalam, UNCG	1	0
Base Leyte, UNCG	1	0
Achor Achor, SAM	1	0
Bubba Parham, SAM	1	0
Demetrius Davis, UTC	1	0
DJ Campbell, WCU*	1	0
Marlow Gilmore, WCU	1	0
Kyler Filewich, WOF	1	0
Messiah Jones, WOF	1	0
Jackson Paveletzke, WOF*	1	0

30/20 games	Ovr.	SoCon
Jake Stephens, UTC	1	0

30/10 games	Ovr.	SoCon
Jake Stephens, UTC	2	0

20/20 games	Ovr.	SoCon
Jake Stephens, UTC	1	0

20/10 games	Ovr.	SoCon
Jake Stephens, UTC	6	0
Stephen Clark, CIT	1	0
Jalen Slawson, FUR	1	0
Sam Alexis, UTC	1	0
Sean Conway, VMI	1	0
Tyzhaun Claude, WCU	1	0
Jackson Paveletzke, WOF*	1	0

* 1 via points/assists

SoCon RECORD BOOK

TEAM

3-point field goals made

Game	Score	Date
1. 24	VMI vs. Furman	2/12/15
2. 23	The Citadel vs. Mid-Atlantic Christian	11/12/18
23	The Citadel vs. High Point	11/27/18
4. 22	Georgia Southern vs. Chattanooga	1/17/05
22	The Citadel vs. UNCG	2/28/19
22	Samford vs. Belhaven	12/21/20
22	Furman vs. North Greenville	11/9/21
22	VMI vs. Carlow	11/9/21
22	Chattanooga vs. Covenant	11/19/22
10.21	Furman vs. Virginia Intermont	12/29/04
21	VMI vs. Johnson	11/18/14
21	The Citadel vs. Ogelthorpe	11/10/17
21	Furman vs. North Greenville	11/15/18
21	VMI vs. Campbellsville-Harrodsburg	12/15/20
21	Furman vs. South Carolina State	12/21/20
21	Furman vs. Western Carolina	1/19/22

Rebounds

Game	Score	Date
1. 78	George Wash. vs. Georgetown	1968-69
2. 76	Davidson vs. VMI	1/8/70
3. 70	VMI vs. Mid-Atlantic Christian	12/2/14
4. 69	The Citadel vs. Morris	11/15/22
5. 68	Davidson vs. Emory	11/9/07
6. 67	The Citadel vs. Clemson	11/25/00
67	The Citadel vs. Johnson	11/13/16
8. 65	Georgia Southern vs. UC Davis	11/12/06
9. 64	ETSU vs. Reinhardt	12/3/18
64	Western Carolina vs. Brescia	11/13/22

3-Pointer Streaks

• Eight Southern Conference players have streaks of at least 10 games with at least one made 3-pointer. ETSU's Jordan King is leading the way with an active 31-game streak dating back to last season.

Consecutive games with a 3-pointer

Player, school, class	'22-23	'21-22	Total
Jordan King, ETSU, Jr.	13	18	31
Austin Ash, CIT, Gr.	12	2*	14
Keyshaun Langley, UNCG, Sr.	13	1	14
JP Pegues, FUR, So.	11	x	11
Kamar Robertson, MER, Sr.	12	x	12
Tyler Harris, WCU, Sr.	12	x	12
Tre Jackson, WCU, Sr.	12	x	12
Jamal Johnson, UTC, Sr.	11	x	11

* Streak began at previous school

• As a team, ETSU has the fourth-longest active streak in the NCAA at 1,105 consecutive games with a made 3-pointer. The last time the Bucs failed to make at least one triple was in an 0-for-8 showing against Davidson on Feb. 16, 1987.

THE SoCon ON TELEVISION

The SoCon will have five regular-season games on ESPN and five on CBS Sports Network this season. The league will also continue to have its weekly Ingles SoCon Game of the Week on select Nexstar affiliates during league play.

Additionally, the quarterfinals of the Ingles SoCon Basketball Championship will air on select Nexstar affiliates, the semifinals will air on either ESPN2 or ESPN and the final will air on ESPN.

SoCon vs. OTHER CONFERENCES

HOME TEAMS UNDERLINED ALL TIMES EASTERN

America East Conference (1-0)

11/22 UNCG 76, UMBC 72

American Athletic Conference (0-2)

11/8 East Carolina 77, Mercer 75
12/4 UCF 80, Samford 77 (OT)

ASUN Conference (0-6)

11/23 Lipscomb 72, Chattanooga 66
12/2 Kennesaw State 66, Mercer 63
12/3 Jacksonville State 63, ETSU 61
12/10 FGCU 67, Mercer 62
12/14 Queens 78, ETSU 75
12/22 Eastern Kentucky 68, UNCG 64

Atlantic 10 Conference (0-4)

11/7 Richmond 69, VMI 48
11/13 Davidson 75, VMI 71
12/7 Davidson 72, Western Carolina 64
12/22 Fordham 80, VMI 77 (OT)

Atlantic Coast Conference (0-5)

11/7 Clemson 80, The Citadel 69
11/11 Miami (Fla.) 79, UNCG 65
11/21 Florida State 81, Mercer 72
12/13 NC State 92, Furman 73
12/13 North Carolina 100, The Citadel 67

Big East Conference (0-2)

11/19 Butler 89, The Citadel 42
11/30 DePaul 103, Samford 98 (OT)

Big Sky Conference (1-0)

11/25 UNCG 77, Montana State 66
(Northern Classic; Laval, Quebec, Canada)

Big South Conference (8-9)

11/10 The Citadel 70, Presbyterian 58
11/12 High Point 91, Wofford 80
11/18 Longwood 90, VMI 58
11/18 Wofford 60, Gardner-Webb 58
11/19 Mercer 77, Winthrop 68
11/26 UNC Asheville 73, Western Carolina 61
11/29 Presbyterian 72, VMI 57
11/30 The Citadel 76, Charleston Southern 73
11/30 Gardner-Webb 71, Western Carolina 55
12/1 Wofford 76, Presbyterian 63
12/3 Chattanooga 82, Gardner-Webb 71
12/3 USC Upstate 79, Western Carolina 64
12/6 High Point 85, Furman 82
12/10 VMI 77, Radford 74
12/10 Furman 82, Winthrop 67
12/17 Longwood 75, The Citadel 70
12/17 UNC Asheville 74, ETSU 73

Big Ten Conference (0-2)

11/10 Maryland 71, Western Carolina 51
11/17 Penn State 73, Furman 68
(Shriners Children's Charleston Classic; Charleston, S.C.)

Colonial Athletic Association (3-6)

11/7 College of Charleston 85, Chattanooga 78
11/11 ETSU 77, Elon 64
(Asheville Championship at Asheville, N.C.)
11/17 Towson 56, UNCG 53
11/20 Wofford 78, North Carolina A&T 64
11/26 Hofstra 65, UNCG 53
(Northern Classic; Laval, Quebec, Canada)
11/27 Towson 70, Mercer 60
(Hostilo Hoops Community Classic; Savannah, Ga.)
11/30 North Carolina A&T 73, UNCG 56
12/3 College of Charleston 79, The Citadel 57
12/3 UNCG 65, Elon 61

Conference USA (1-1)

11/25 Louisiana Tech 79, Samford 76
12/15 Chattanooga 82, Middle Tennessee 73

Division I Independent (0-0)

1/30 Chicago State at The Citadel, 7 p.m.

Horizon League (3-0)

11/25 The Citadel 74, IUPUI 53
(Big Easy Classic; New Orleans, La.)
11/25 Mercer 72, Robert Morris 66
(Hostilo Hoops Community Classic; Savannah, Ga.)
12/6 Chattanooga 88, Milwaukee 76

Metro Atlantic Athletic Conference (1-0)

11/26 Mercer 60, Fairfield 58
(Hostilo Hoops Community Classic; Savannah, Ga.)

Mid-Eastern Athletic Conference (1-2)

12/3 Furman 88, South Carolina State 76
12/17 South Carolina State 62, Samford 61
12/20 North Carolina Central 81, The Citadel 74

Missouri Valley Conference (3-2)

11/11 Furman 89, Belmont 74
11/14 Drake 80, Wofford 72
11/23 Samford 79, Valparaiso 49
11/26 Chattanooga 69, Murray State 66
12/18 Belmont 83, Chattanooga 79 (OT)
12/21 Samford at Belmont, 7:30 p.m.

Non-Division I (25-1)

11/7 UNCG 93, Johnson & Wales 60
(Fleming Gymnasium)
11/7 ETSU 88, Emory & Henry 66
11/7 Furman 91, North Greenville 55
11/7 Wofford 120, Bob Jones 48
11/7 Samford 109, Anderson 85
11/10 Chattanooga 93, Oakland City 49
11/10 VMI 100, Penn State New Kensington 58
11/10 Samford 80, Spring Hill 61
11/11 Mercer 118, Milligan 64
11/12 Samford 90, Belhaven 38
11/13 Western Carolina 112, Brescia 45
11/15 The Citadel 109, Morris College 66
11/19 Chattanooga 108, Covenant 55
11/23 Wofford 70, North Greenville 59
11/25 Furman 102, Tusculum 74
11/26 VMI 108, Regent 58
11/27 Tennessee Southern 84, Samford 82
11/30 ETSU 84, Mars Hill 56
12/6 Mercer 100, Middle Georgia State 62
12/7 VMI 106, Carlow 67
12/10 Chattanooga 97, Johnson University 47
12/10 Western Carolina 99, Brevard 55
12/17 Wofford 107, Montreat 65
12/18 UNCG 120, Warren Wilson 48
(Fleming Gymnasium)
12/19 Furman 106, Anderson 79
12/20 Western Carolina 117, Toccoa Falls 50

Northeast Conference (0-1)

11/20 Farleigh Dickinson 93, VMI 89
(JK54 Classic; Farmville, Va.)

Ohio Valley Conference (5-3)

11/17 ETSU 84, Little Rock 76
11/19 SIUE 93, VMI 67
(JK54 Classic at Farmville, Va.)
11/20 Western Carolina 90, Lindenwood 88 (OT)
(McNeese State MTE; Lake Charles, La.)
11/20 Tennessee Tech 69, ETSU 62
11/30 Chattanooga 81, Tennessee Tech 74
12/11 Morehead State 61, ETSU 57
12/17 Mercer 79, Morehead State 52
12/17 Western Carolina 75, Tennessee Tech 65

Patriot League (1-1)

12/3 VMI 80, Navy 72
12/13 American 69, VMI 61

Southeastern Conference (2-8)

11/7 Georgia 68, Western Carolina 55
11/15 Ole Miss 70, Chattanooga 58
11/20 Furman 79, South Carolina 60
(Shriners Children's Charleston Classic at Charleston, S.C.)
11/27 Georgia 62, ETSU 47
11/27 LSU 78, Wofford 75
12/3 Vanderbilt 65, Wofford 62
12/6 #9 Arkansas 65, UNCG 58
12/20 Wofford 67, Texas A&M 62

America East Conference.....	1-0
American Athletic Conference.....	0-2
ASUN Conference.....	0-6
Atlantic 10 Conference.....	0-4
Atlantic Coast Conference.....	0-5
Big East Conference.....	0-2
Big Sky Conference.....	1-0
Big South Conference.....	8-9
Big Ten Conference.....	0-2
Colonial Athletic Association.....	3-6
Conference USA.....	1-1
Division I Independents.....	0-0
Horizon League.....	3-0
Metro Atlantic Athletic Conference.....	1-0
Mid-Eastern Athletic Conference.....	1-2
Missouri Valley Conference.....	3-2
Non-Division I opponents.....	25-1
Northeast Conference.....	0-1
Ohio Valley Conference.....	5-3
Patriot League.....	1-1
Southeastern Conference.....	2-8
Southland Conference.....	3-0
Southwestern Athletic Conference.....	2-0
Summit League.....	0-1
Sun Belt Conference.....	4-6
Western Athletic Conference.....	1-1

Total.....	65-63
Home.....	44-15
Away.....	12-39
Neutral.....	9-9
vs. Top 25.....	0-1

12/21 Georgia 72, Chattanooga 65
12/21 LSU 72, ETSU 68

Southland Conference (3-0)

11/18 Western Carolina 88, McNeese 69
11/19 Western Carolina 98, Lamar 91 (OT)
(McNeese State MTE at Lake Charles, La.)
11/23 The Citadel 72, New Orleans 65

Southwestern Athletic Conference (2-0)

11/17 Samford 84, Alabama A&M 64
11/20 Samford 78, Texas Southern 63

Summit League (0-1)

11/24 Denver 74, The Citadel 71
(Big Easy Classic; New Orleans, La.)


Sun Belt Conference (4-6)

11/13 Louisiana 81, ETSU 77
(Asheville Championship; Asheville, N.C.)
11/15 Georgia State 85, Mercer 83 (OT)
11/18 Old Dominion 82, Furman 77
(Shriners Children's Charleston Classic; Charleston, S.C.)
11/23 App State 74, ETSU 70
11/29 Furman 65, App State 61
12/6 Wofford 71, Coastal Carolina 61
12/10 Georgia Southern 79, Wofford 57
12/10 Louisiana 75, Samford 58
12/13 UNCG 75, Marshall 67
12/21 Mercer 82, Troy 79

Western Athletic Conference (1-1)

11/27 Stephen F. Austin 75, UNCG 58
(Northern Classic; Laval, Quebec, Canada)
12/17 Furman 72, Stephen F. Austin 70
(Greenville Winter Invitational/Bon Secours Wellness Arena)

All times Eastern
Schedule subject to change




The Citadel

(5-7, 0-0 SoCon)

N7	at Clemson (ACC Network Extra)	L, 69-80
N10	PRESBYTERIAN (ESPN+)	W, 70-58
N15	MORRIS COLLEGE (ESPN+)	W, 109-66
N19	at Butler (FS2)	L, 42-89
N23	at New Orleans^ (ESPN+)	W, 72-65
N24	vs. Denver^ (ESPN+)	L, 71-74
N25	vs. IUPUI^ (ESPN+)	W, 74-53
N30	at Charleston Southern (ESPN+)	W, 76-73
D3	COLLEGE OF CHARLESTON (ESPN+)	L, 57-79
D13	at North Carolina (ESPN2)	L, 67-100
D17	LONGWOOD (ESPN+)	L, 70-75
D20	at North Carolina Central (NCCU Sports Network)	L, 74-81
D29	*CHATTANOOGA (ESPN+)	7 p.m.
D31	*SAMFORD (ESPN+)	1 p.m.
J4	*at Furman (ESPN+)	7 p.m.
J7	*at Wofford (ESPN+)	7 p.m.
J11	*ETSU (ESPN+)	7 p.m.
J14	*WESTERN CAROLINA (ESPN+)	1 p.m.
J19	*at UNCG (ESPN+)	7 p.m.
J21	*at VMI (ESPN+)	1 p.m.
J25	*at Western Carolina (ESPN+)	7 p.m.
J28	*MERCER (ESPN+)	1 p.m.
J30	CHICAGO STATE (ESPN+)	7 p.m.
F2	*VMI (ESPN+)	7 p.m.
F4	*UNCG (ESPN+)	1 p.m.
F8	*at Chattanooga (ESPN+)	7 p.m.
F11	*at Samford (ESPN+)	3 p.m.
F15	*FURMAN (ESPN+)	7 p.m.
F18	*WOFFORD (ESPN+)	1 p.m.
F22	*at ETSU (ESPN+)	7 p.m.
F25	*at Mercer (ESPN+)	TBA
M3-6	at Ingles SoCon Championship (Asheville, N.C.)	

^ - Big Easy Classic (New Orleans, La.)




ETSU

(4-9, 0-0 SoCon)

N7	EMORY & HENRY (ESPN+)	W, 88-66
N11	vs. Elon^ (ESPN+)	W, 77-64
N13	vs. Louisiana^ (ESPN)	L, 77-81
N17	LITTLE ROCK (ESPN+)	W, 84-76
N20	at Tennessee Tech (ESPN+)	L, 62-69
N23	APP STATE (ESPN+)	L, 70-74
N27	at Georgia (SEC Network)	L, 47-62
N30	MARS HILL (ESPN+)	W, 84-56
D3	JACKSONVILLE STATE (ESPN+)	L, 61-63
D11	at Morehead State (ESPN+)	L, 57-61
D14	QUEENS (ESPN+)	L, 75-78
D17	UNC ASHEVILLE (WCYB/ESPN+)	L, 73-74
D21	at LSU (SEC Network Plus)	L, 68-72
D29	*at Wofford (ESPN+)	7 p.m.
D31	*at VMI (ESPN+)	1 p.m.
J4	*WESTERN CAROLINA (ESPN+)	7 p.m.
J7	*FURMAN (WCYB/ESPN+)	4 p.m.
J11	*at The Citadel (ESPN+)	7 p.m.
J14	*MERCER (ESPN+)	4 p.m.
J18	*SAMFORD (ESPN+)	7 p.m.
J21	*at Chattanooga (ESPN+)	3 p.m.
J25	*at Mercer (ESPN+)	7 p.m.
J28	*CHATTANOOGA (ESPN+)	4 p.m.
F1	*WOFFORD (ESPN+)	7 p.m.
F4	*at Samford (ESPN+)	3 p.m.
F7	*at UNCG (ESPN)	7 p.m.
F10	*VMI (ESPN+)	7 p.m.
F15	*at Western Carolina (ESPN+)	7 p.m.
F19	*at Furman (ESPN)	6 p.m.
F22	*THE CITADEL (ESPN+)	7 p.m.
F25	*UNCG (WCYB/ESPN+)	4 p.m.
M3-6	at Ingles SoCon Championship (Asheville, N.C.)	

^ - Asheville Championship (Asheville, N.C.)




Furman

(9-4, 0-0 SoCon)

N7	NORTH GREENVILLE (ESPN+)	W, 91-55
N11	BELMONT (ESPN+)	W, 89-74
N17	vs. Penn State^ (ESPN)	L, 68-73
N18	vs. Old Dominion^ (ESPN)	L, 77-82
N20	vs. South Carolina^ (ESPNEWS)	W, 79-60
N25	TUSCULUM (ESPN+)	W, 102-74
N29	at App State	W, 65-61
D3	SOUTH CAROLINA STATE (ESPN+)	W, 88-76
D6	HIGH POINT (ESPN+)	L, 82-85
D10	WINTHROP (ESPN+)	W, 82-67
D13	at NC State (ACC Network)	L, 73-92
D17	vs. Stephen F. Austin# (YouTube)	W, 72-70
D19	ANDERSON (ESPN+)	W, 106-79
D29	*VMI (ESPN+)	7 p.m.
D31	*at Western Carolina (ESPN+)	4 p.m.
J4	*THE CITADEL (ESPN+)	7 p.m.
J7	*at ETSU (WCYB/ESPN+)	4 p.m.
J11	*at Mercer (ESPN+)	7 p.m.
J14	*UNCG (ESPN+)	4 p.m.
J18	*at Chattanooga (ESPN+)	7 p.m.
J22	*at Wofford (ESPN)	4 p.m.
J25	*SAMFORD (ESPN+)	7 p.m.
J29	*at UNCG (ESPN+)	3 p.m.
F1	*CHATTANOOGA (ESPN+)	7 p.m.
F4	*WOFFORD & (CBS Sports Network)	6 p.m.
F8	*at VMI (ESPN+)	7 p.m.
F11	*WESTERN CAROLINA (ESPN+)	2 p.m.
F15	*at The Citadel (ESPN+)	7 p.m.
F19	*ETSU (ESPN)	6 p.m.
F22	*MERCER (ESPN+)	7 p.m.
F25	*at Samford (ESPN+)	3 p.m.
M3-6	at Ingles SoCon Championship (Asheville, N.C.)	

^ - Shriners Children's Charleston Classic (Charleston, S.C.)
- Greenville Winter Invitational (Bon Secours Wellness Arena)
& - Bon Secours Wellness Arena




Mercer

(7-6, 0-0 SoCon)

N8	at East Carolina (ESPN+)	L, 75-77
N11	MILLIGAN (ESPN+)	W, 118-64
N15	at Georgia State (ESPN+)	L, 83-85 (OT)
N19	WINTHROP (ESPN+)	W, 77-68
N21	at Florida State (ACC Network)	L, 72-81
N25	vs. Robert Morris^ (Event Live+)	W, 72-66
N26	vs. Fairfield^ (Event Live+)	W, 60-58
N27	vs. Towson^ (Event Live+)	L, 60-70
D2	KENNESAW STATE (ESPN+)	L, 63-66
D6	MIDDLE GEORGIA STATE (ESPN+)	W, 100-62
D10	at FGCU (ESPN+)	L, 62-67
D17	MOREHEAD STATE (ESPN+)	W, 79-52
D21	at Troy	W, 82-79
D28	*at Samford (ESPN)	7 p.m.
D31	*CHATTANOOGA (ESPN+)	2 p.m.
J4	*WOFFORD (ESPN+)	7 p.m.
J7	*at Western Carolina (ESPN+)	4 p.m.
J11	*FURMAN (ESPN+)	7 p.m.
J14	*at ETSU (ESPN+)	4 p.m.
J19	*at VMI (ESPN+)	7 p.m.
J21	*at UNCG (ESPN+)	4 p.m.
J25	*ETSU (ESPN+)	7 p.m.
J28	*at The Citadel (ESPN+)	1 p.m.
F2	*UNCG (ESPN+)	7 p.m.
F4	*VMI (ESPN+)	2 p.m.
F8	*SAMFORD (ESPN+)	7 p.m.
F11	*at Chattanooga (CBS Sports Network)	3:30 p.m.
F15	*at Wofford (ESPN+)	7 p.m.
F18	*WESTERN CAROLINA (ESPN+)	2 p.m.
F22	*at Furman (ESPN+)	7 p.m.
F25	*THE CITADEL (ESPN+)	TBA
M3-6	at Ingles SoCon Championship (Asheville, N.C.)	

^ - Hostilo Hoops Community Classic (Savannah, Ga.)




UNCG

(6-7, 0-0 SoCon)

N7	JOHNSON & WALES^ (ESPN+)	W, 93-60
N11	at Miami (Fla.) (ACC Network Extra)	L, 65-79
N17	TOWSON (ESPN+)	L, 53-56
N22	UMBC (ESPN+)	W, 76-72
N25	vs. Montana State# (Event Live+)	W, 77-66
N26	vs. Hofstra# (Event Live+)	L, 53-65
N27	vs. Stephen F. Austin# (Event Live+)	L, 58-75
N30	at North Carolina A&T (FloHoops)	L, 56-73
D3	at Elon (FloHoops)	W, 65-61
D6	at #9 Arkansas (SEC Network)	L, 58-65
D13	MARSHALL (ESPN+)	W, 75-67
D18	WARREN WILSON^ (ESPN+)	W, 120-48
D22	at Eastern Kentucky (ESPN+)	L, 64-68
D29	*at Western Carolina (ESPN+)	2 p.m.
D31	*at Wofford (ESPN+)	2 p.m.
J4	*CHATTANOOGA (ESPN+)	7 p.m.
J7	*SAMFORD (ESPN+)	4 p.m.
J11	*at VMI (ESPN+)	7 p.m.
J14	*at Furman (ESPN+)	4 p.m.
J19	*THE CITADEL (ESPN+)	7 p.m.
J21	*MERCER (ESPN+)	4 p.m.
J25	*VMI (ESPN+)	7 p.m.
J29	*FURMAN (ESPN+)	3 p.m.
F2	*at Mercer (ESPN+)	7 p.m.
F4	*at The Citadel (ESPN+)	1 p.m.
F7	*ETSU (ESPN)	7 p.m.
F12	*WOFFORD (ESPN+)	3 p.m.
F15	*at Samford (ESPN+)	7:30 p.m.
F18	*at Chattanooga (CBS Sports Network)	12 p.m.
F22	*WESTERN CAROLINA (ESPN+)	7 p.m.
F25	*at ETSU (WCYB/ESPN+)	4 p.m.
M3-6	at Ingles SoCon Championship (Asheville, N.C.)	

^ - Fleming Gymnasium
- Northern Classic (Laval, Quebec, Canada)




Samford

(6-7, 0-0 SoCon)


N7	ANDERSON (ESPN+)	W, 109-85
N10	SPRING HILL (ESPN+)	W, 80-61
N12	BELHAVEN (ESPN+)	W, 90-38
N17	at Alabama A&M^ (YouTube)	W, 84-64
N20	TEXAS SOUTHERN (ESPN+)	W, 78-63
N23	VALPARAISO (ESPN+)	W, 79-49
N25	LOUISIANA TECH^ (ESPN+)	L, 76-79
N27	TENNESSEE SOUTHERN^ (ESPN+)	L, 82-84
N30	at DePaul (FS2)	L, 98-103 (OT)
D4	at UCF (ESPN+)	L, 77-80 (OT)
D10	at Louisiana (ESPN+)	L, 58-75
D17	at South Carolina State	L, 61-62
D21	at Belmont	L, 56-79
D28	*MERCER (ESPN)	6 p.m. CT
D31	*at The Citadel (ESPN+)	12 p.m. CT
J4	*VMI (ESPN+)	6:30 p.m. CT
J7	*at UNCG (ESPN+)	3 p.m. CT
J11	*WOFFORD (ESPN+)	7 p.m. CT
J14	*CHATTANOOGA (ESPN)	5 p.m. CT
J18	*at ETSU (ESPN+)	6 p.m. CT
J21	*WESTERN CAROLINA (ESPN+)	5 p.m. CT
J25	*at Furman (ESPN+)	6 p.m. CT
J28	*at Wofford (CBS Sports Network)	1 p.m. CT
F1	*at Western Carolina (ESPN+)	6 p.m. CT
F4	*ETSU (ESPN+)	2 p.m. CT
F8	*at Mercer (ESPN+)	6 p.m. CT
F11	*THE CITADEL (ESPN+)	2 p.m. CT
F15	*UNCG (ESPN+)	6:30 p.m. CT
F18	*at VMI (ESPN+)	12 p.m. CT
F22	*at Chattanooga (ESPN+)	6 p.m. CT
F25	*FURMAN (ESPN+)	2 p.m. CT
M3-6	at Ingles SoCon Championship (Asheville, N.C.)	

^ - Tennessee Southern MTE



Chattanooga
(8-5, 0-0 SoCon)


N7	at College of Charleston (FloHoops)	L, 78-85
N10	OAKLAND CITY (ESPN+)	W, 93-49
N15	at Ole Miss (SEC Network+)	L, 58-70
N19	COVENANT (ESPN+)	W, 108-55
N23	LIPSCOMB (ESPN+)	L, 66-72
N26	MURRAY STATE (ESPN+)	W, 69-66
N30	at Tennessee Tech (ESPN+)	W, 81-74
D3	at Gardner-Webb (ESPN+)	W, 82-71
D6	MILWAUKEE (ESPN+)	W, 88-76
D10	JOHNSON UNIVERSITY (ESPN+)	W, 97-47
D15	at Middle Tennessee (ESPN+)	W, 82-73
D18	BELMONT (ESPN+)	L, 79-83 (OT)
D21	at Georgia (ESPN+/SEC Network Plus)	L, 65-72
D29	*at The Citadel (ESPN+)	7 p.m.
D31	*at Mercer (ESPN+)	2 p.m.
J4	*at UNCG (ESPN+)	7 p.m.
J7	* VMI (ESPN+)	2 p.m.
J11	* WESTERN CAROLINA (ESPN+)	7 p.m.
J14	*at Samford (ESPN+)	6 p.m.
J18	* FURMAN (ESPN+)	7 p.m.
J21	* ETSU (ESPN+)	3 p.m.
J25	* WOFFORD (ESPN+)	7 p.m.
J28	*at ETSU (ESPN+)	4 p.m.
F1	*at Furman (ESPN+)	7 p.m.
F4	*at Western Carolina (ESPN+)	2 p.m.
F8	* THE CITADEL (ESPN+)	7 p.m.
F11	* MERCER (CBS Sports Network)	3:30 p.m.
F15	*at VMI (ESPN+)	7 p.m.
F18	* UNCG (CBS Sports Network)	12 p.m.
F22	* SAMFORD (ESPN+)	7 p.m.
F25	*at Wofford (ESPN+)	TBA
M3-6	at Ingles SoCon Championship (Asheville, N.C.)	



VMI
(5-8, 0-0 SoCon)

N7	at Richmond (MASN2/ESPN+)	L, 48-69
N10	PENN STATE NEW KENSINGTON (ESPN+)	W, 100-58
N13	at Davidson (ESPN+)	L, 71-75
N18	at Longwood^ (ESPN+)	L, 58-90
N19	vs. SIUE^ (ESPN+)	L, 67-93
N20	vs. Farleigh Dickinson^ (ESPN+)	L, 89-93
N26	REGENT (ESPN+)	W, 108-58
N29	at Presbyterian (ESPN+)	L, 57-72
D3	NAVY (ESPN+)	W, 80-72
D7	CARLOW (ESPN+)	W, 106-67
D10	RADFORD (ESPN+)	W, 77-74
D13	at American (ESPN+)	L, 61-69
D22	at Fordham (ESPN+)	L, 77-80 (OT)
D29	*at Furman (ESPN+)	7 p.m.
D31	* ETSU (ESPN+)	1 p.m.
J4	*at Samford (ESPN+)	7:30 p.m.
J7	*at Chattanooga (ESPN+)	2 p.m.
J11	* UNCG (ESPN+)	7 p.m.
J14	*at Wofford (ESPN+)	1 p.m.
J19	* MERCER (ESPN+)	7 p.m.
J21	* THE CITADEL (ESPN+)	7 p.m.
J25	*at UNCG (ESPN+)	7 p.m.
J28	* WESTERN CAROLINA (ESPN+)	1 p.m.
F2	*at The Citadel (ESPN+)	7 p.m.
F4	*at Mercer (ESPN+)	2 p.m.
F8	* FURMAN (ESPN+)	7 p.m.
F10	*at ETSU (ESPN+)	7 p.m.
F15	* CHATTANOOGA (ESPN+)	7 p.m.
F18	* SAMFORD (ESPN+)	1 p.m.
F22	* WOFFORD (ESPN+)	7 p.m.
F25	*at Western Carolina (ESPN+)	4 p.m.
M3-6	at Ingles SoCon Championship (Asheville, N.C.)	


^ - JK54 Classic (Farmville, Va.)



Western Carolina
(7-6, 0-0 SoCon)

N7	at Georgia (SEC Network Plus)	L, 55-68
N10	at Maryland (Big Ten Network Plus)	L, 51-71
N13	BRESCIA (ESPN+)	W, 112-45
N18	at McNeese^ (ESPN+)	W, 88-69
N19	vs. Lamar^	W, 98-91 (OT)
N20	vs. Lindenwood^	W, 90-88 (OT)
N26	at UNC Asheville (ESPN+)	L, 61-73
N30	GARDNER-WEBB (ESPN+)	L, 55-71
D3	USC UPSTATE (ESPN+)	L, 64-79
D7	at Davidson (ESPN+)	L, 64-72
D10	BREVARD (ESPN+)	W, 99-55
D17	at Tennessee Tech (ESPN+)	W, 75-65
D20	TOCCOA FALLS (ESPN+)	W, 117-50
D29	* UNCG (ESPN+)	2 p.m.
D31	* FURMAN (ESPN+)	4 p.m.
J4	*at ETSU (ESPN+)	7 p.m.
J7	* MERCER (ESPN+)	4 p.m.
J11	*at Chattanooga (ESPN+)	7 p.m.
J14	*at The Citadel (ESPN+)	1 p.m.
J18	* WOFFORD (ESPN+)	7 p.m.
J21	*at Samford (ESPN+)	6 p.m.
J25	* THE CITADEL (ESPN+)	7 p.m.
J28	*at VMI (ESPN+)	1 p.m.
F1	* SAMFORD (ESPN+)	7 p.m.
F4	* CHATTANOOGA (ESPN+)	2 p.m.
F8	*at Wofford (ESPN+)	7 p.m.
F11	*at Furman (ESPN+)	2 p.m.
F15	* ETSU (ESPN+)	7 p.m.
F18	*at Mercer (ESPN+)	2 p.m.
F22	*at UNCG (ESPN+)	7 p.m.
F25	* VMI (ESPN+)	4 p.m.
M3-6	at Ingles SoCon Championship (Asheville, N.C.)	

^ - McNeese MTE (Lake Charles, La.)



Wofford
(8-5, 0-0 SoCon)

N7	BOB JONES (ESPN+)	W, 120-48
N12	at High Point (ESPN+)	L, 80-91
N14	at Drake (Mediacom MC22/ESPN+)	L, 72-80
N18	GARDNER-WEBB^ (ESPN+)	W, 60-58
N20	NORTH CAROLINA A&T^ (ESPN+)	W, 78-64
N23	NORTH GREENVILLE (ESPN+)	W, 70-59
N27	at LSU (ESPN+/SEC Network Plus)	L, 75-78
D1	PRESBYTERIAN (ESPN+)	W, 76-63
D3	at Vanderbilt (SEC Network Plus)	L, 62-65
D6	COASTAL CAROLINA (ESPN+)	W, 71-61
D10	at Georgia Southern (ESPN+)	L, 57-79
D17	MONTREAT (ESPN+)	W, 107-65
D20	at Texas A&M (SEC Network Plus)	W, 67-62
D29	* ETSU (ESPN+)	7 p.m.
D31	* UNCG (ESPN+)	2 p.m.
J4	*at Mercer (ESPN+)	7 p.m.
J7	* THE CITADEL (ESPN+)	7 p.m.
J11	*at Samford (ESPN+)	8 p.m.
J14	* VMI (ESPN+)	7 p.m.
J18	*at Western Carolina (ESPN+)	7 p.m.
J22	* FURMAN (ESPN+)	4 p.m.
J25	*at Chattanooga (ESPN+)	7 p.m.
J28	* SAMFORD (CBS Sports Network)	2 p.m.
F1	*at ETSU (ESPN+)	7 p.m.
F4	*at Furman& (CBS Sports Network)	6 p.m.
F8	* WESTERN CAROLINA (ESPN+)	7 p.m.
F12	*at UNCG (ESPN+)	3 p.m.
F15	* MERCER (ESPN+)	7 p.m.
F18	*at The Citadel (ESPN+)	1 p.m.
F22	*at VMI (ESPN+)	7 p.m.
F25	* CHATTANOOGA (ESPN+)	TBA
M3-6	at Ingles SoCon Championship (Asheville, N.C.)	

^ - Battle of the Carolinas
& - Bon Secours Wellness Arena

Southern Conference men's basketball media relations information

<p>The Citadel (CitadelSports.com) John Brush (jbrush@citadel.edu) Phone: 843-953-6795</p> <p>ETSU (ETSUBucs.com) Kevin Brown (brownk@etsu.edu) Phone: 423-439-5263</p> <p>Furman (FurmanPaladins.com) Jordan Caskey (jordan.caskey@furman.edu) Phone: 864-294-3065</p> <p>Mercer (MercerBears.com) Amanda Cover (cover_al@mercer.edu) Phone: 478-301-5218</p> <p>UNCG (UNCGSpartans.com) Denise Archetto (d_archetto@uncg.edu) Phone: 770-598-2901</p> <p>Samford (SamfordSports.com) Jacob Horton (jhorton8@samford.edu) Phone: 205-726-4217</p>	<p>Chattanooga (GoMocs.com) Corey Belonzi (corey-belonzi@utc.edu) Phone: 423-425-2116</p> <p>VMI (VMIKeydets.com) Daniel Whitehead (whiteheaddk@vmi.edu) Phone: 540-464-7514</p> <p>Western Carolina (CatamountSports.com) Steven Grandy (sgrandy@email.wcu.edu) Phone: 828-227-2655</p> <p>Wofford (WoffordTerriers.com) Brent Williamson (williamsondb@wofford.edu) Phone: 864-597-4093</p> <p>Southern Conference (SoConSports.com) Phil Perry (pperry@socon.org) Phone: 864-591-5100 // Cell: 864-525-5174</p>	
--	---	--

2022-23 Southern Conference
CONFERENCE BASKETBALL STATISTICS
Through games of Dec 27, 2022 (All games)

SCORING OFFENSE	G	W-L	Pts	Avg/G
1. Furman	13	9-4	1074	82.6
2. Chattanooga	13	8-5	1046	80.5
3. Western Carolina	13	7-6	1029	79.2
4. Samford	13	6-7	1028	79.1
5. Mercer	13	7-6	1003	77.2
6. VMI	13	5-8	999	76.8
7. Wofford	13	8-5	995	76.5
8. ETSU	13	4-9	923	71.0
9. The Citadel	12	5-7	851	70.9
10. UNCG	13	6-7	913	70.2

SCORING DEFENSE	G	Pts	Avg/G
1. UNCG	13	855	65.8
2. Wofford	13	873	67.2
3. Chattanooga	13	893	68.7
4. Mercer	13	895	68.8
5. ETSU	13	896	68.9
6. Western Carolina	13	897	69.0
7. Samford	13	922	70.9
8. Furman	13	948	72.9
9. The Citadel	12	893	74.4
10. VMI	13	970	74.6

SCORING MARGIN	G	Offense	Defense	Margin
1. Chattanooga	13	80.5	68.7	+11.8
2. Western Carolina	13	79.2	69.0	+10.2
3. Furman	13	82.6	72.9	+9.7
4. Wofford	13	76.5	67.2	+9.4
5. Mercer	13	77.2	68.8	+8.3
6. Samford	13	79.1	70.9	+8.2
7. UNCG	13	70.2	65.8	+4.5
8. VMI	13	76.8	74.6	+2.2
9. ETSU	13	71.0	68.9	+2.1
10. The Citadel	12	70.9	74.4	-3.5

FREE THROW PCT	G	FTM	FTA	Pct.
1. The Citadel	12	143	187	.765
2. VMI	13	135	178	.758
3. Wofford	13	159	213	.746
4. Furman	13	151	203	.744
5. Samford	13	238	323	.737
6. UNCG	13	165	225	.733
7. Western Carolina	13	194	270	.719
8. Mercer	13	172	242	.711
9. Chattanooga	13	177	250	.708
10. ETSU	13	143	214	.668

FIELD GOAL PERCENTAGE	G	FGM	FGA	Pct.
1. Mercer	13	369	738	.500
Furman	13	400	800	.500
3. Wofford	13	365	766	.477
4. Chattanooga	13	356	757	.470
5. ETSU	13	350	764	.458
6. VMI	13	359	796	.451
7. Samford	13	342	781	.438
8. Western Carolina	13	352	805	.437
9. The Citadel	12	308	710	.434
10. UNCG	13	323	762	.424

FIELD GOAL PCT DEFENSE	G	FGM	FGA	Pct.
1. UNCG	13	303	748	.405
2. Chattanooga	13	330	808	.408
3. The Citadel	12	306	733	.417
4. Mercer	13	313	742	.422
5. Samford	13	311	731	.425
6. Western Carolina	13	332	773	.429
7. VMI	13	349	781	.447
8. ETSU	13	326	729	.447
9. Wofford	13	337	745	.452
10. Furman	13	356	758	.470

3-POINT FG PCT	G	3FGM	3FGA	Pct.
1. VMI	13	146	369	.396
2. Chattanooga	13	157	401	.392
3. Mercer	13	93	239	.389
4. Western Carolina	13	131	362	.362
5. Furman	13	123	359	.343
6. Wofford	13	106	310	.342
7. UNCG	13	102	305	.334
8. Samford	13	106	332	.319
9. The Citadel	12	92	291	.316
10. ETSU	13	80	267	.300

3-POINT FG PCT DEFENSE	G	3FGM	3FGA	Pct.
1. Western Carolina	13	58	189	.307
2. UNCG	13	92	295	.312
3. Mercer	13	76	240	.317
4. The Citadel	12	96	298	.322
5. ETSU	13	102	315	.324
6. Wofford	13	94	289	.325
7. Chattanooga	13	108	322	.335
8. VMI	13	132	392	.337
9. Furman	13	108	288	.375
10. Samford	13	117	304	.385

REBOUNDING OFFENSE	G	Rebounds	Avg/G
1. Western Carolina	13	522	40.2
2. Chattanooga	13	509	39.2
3. Samford	13	506	38.9
4. VMI	13	488	37.5
5. UNCG	13	487	37.5
6. The Citadel	12	422	35.2
7. Furman	13	457	35.2
8. ETSU	13	454	34.9
9. Wofford	13	449	34.5
10. Mercer	13	449	34.5

REBOUNDING DEFENSE	G	Rebounds	Avg/G
1. Wofford	13	353	27.2
2. Furman	13	405	31.2
3. Mercer	13	406	31.2
4. Chattanooga	13	410	31.5
5. ETSU	13	425	32.7
VMI	13	425	32.7
7. Western Carolina	13	446	34.3
8. Samford	13	448	34.5
9. UNCG	13	450	34.6
10. The Citadel	12	467	38.9

2022-23 Southern Conference
CONFERENCE BASKETBALL STATISTICS
Through games of Dec 27, 2022 (All games)

REBOUNDING MARGIN	G	Team	Avg.	Opp.	Avg.	Margin
1.	13	Chattanooga	509	39.2	410	31.5 +7.6
2.	13	Wofford	449	34.5	353	27.2 +7.4
3.	13	Western Carolina	522	40.2	446	34.3 +5.8
4.	13	VMI	488	37.5	425	32.7 +4.8
5.	13	Samford	506	38.9	448	34.5 +4.5
6.	13	Furman	457	35.2	405	31.2 +4.0
7.	13	Mercer	449	34.5	406	31.2 +3.3
8.	13	UNCG	487	37.5	450	34.6 +2.8
9.	13	ETSU	454	34.9	425	32.7 +2.2
10.	12	The Citadel	422	35.2	467	38.9 -3.8

BLOCKED SHOTS	G	No.	Avg/G
1.	13	Chattanooga	59 4.5
2.	13	Furman	47 3.6
3.	13	ETSU	40 3.1
4.	13	Western Carolina	36 2.8
	13	Samford	36 2.8
6.	12	The Citadel	27 2.3
7.	13	UNCG	29 2.2
8.	13	Mercer	26 2.0
9.	13	Wofford	25 1.9
10.	13	VMI	17 1.3

ASSISTS	G	No.	Avg/G
1.	13	Furman	254 19.5
2.	13	Mercer	226 17.4
3.	13	Chattanooga	215 16.5
4.	13	UNCG	199 15.3
5.	13	Western Carolina	191 14.7
6.	13	ETSU	177 13.6
7.	13	Wofford	172 13.2
8.	13	VMI	169 13.0
9.	12	The Citadel	152 12.7
10.	13	Samford	157 12.1

STEALS	G	No.	Avg/G
1.	13	Furman	112 8.6
2.	13	Samford	104 8.0
3.	13	ETSU	94 7.2
4.	13	UNCG	85 6.5
5.	13	Western Carolina	82 6.3
6.	13	Mercer	79 6.1
7.	13	VMI	77 5.9
	13	Wofford	77 5.9
9.	13	Chattanooga	71 5.5
10.	12	The Citadel	63 5.3

TURNOVER MARGIN	G	Team	Avg.	Opp.	Avg.	Margin
1.	13	Samford	192	14.8	222	17.1 +2.3
2.	13	Furman	175	13.5	199	15.3 +1.8
3.	13	ETSU	185	14.2	195	15.0 +0.8
	13	UNCG	172	13.2	182	14.0 +0.8
5.	13	Western Carolina	158	12.2	167	12.8 +0.7
6.	13	Wofford	149	11.5	156	12.0 +0.5
7.	13	Mercer	153	11.8	158	12.2 +0.4
8.	12	The Citadel	151	12.6	137	11.4 -1.2
9.	13	VMI	178	13.7	161	12.4 -1.3
10.	13	Chattanooga	169	13.0	133	10.2 -2.8

ASSIST/TURNOVER RATIO	G	Ast.	Avg.	T/O	Avg.	Ratio
1.	13	Mercer	226	17.4	153	11.8 1.5
2.	13	Furman	254	19.5	175	13.5 1.5
3.	13	Chattanooga	215	16.5	169	13.0 1.3
4.	13	Western Carolina	191	14.7	158	12.2 1.2
5.	13	UNCG	199	15.3	172	13.2 1.2
6.	13	Wofford	172	13.2	149	11.5 1.2
7.	12	The Citadel	152	12.7	151	12.6 1.0
8.	13	ETSU	177	13.6	185	14.2 1.0
9.	13	VMI	169	13.0	178	13.7 0.9
10.	13	Samford	157	12.1	192	14.8 0.8

OFFENSIVE REBOUNDS	G	No.	Avg/G
1.	13	Samford	165 12.7
2.	13	Western Carolina	151 11.6
3.	13	ETSU	149 11.5
4.	13	VMI	144 11.1
5.	13	UNCG	142 10.9
6.	13	Chattanooga	138 10.6
7.	13	Wofford	128 9.8
8.	13	Furman	123 9.5
9.	13	Mercer	120 9.2
10.	12	The Citadel	98 8.2

DEFENSIVE REBOUNDS	G	No.	Avg/G
1.	13	Chattanooga	371 28.5
	13	Western Carolina	371 28.5
3.	12	The Citadel	324 27.0
4.	13	UNCG	345 26.5
5.	13	VMI	344 26.5
6.	13	Samford	341 26.2
7.	13	Furman	334 25.7
8.	13	Mercer	329 25.3
9.	13	Wofford	321 24.7
10.	13	ETSU	305 23.5

DEFENSIVE REB PCT.	G	D-Reb	Opp. OR	D-Reb%
1.	13	Wofford	321	87 .787
2.	13	Western Carolina	371	114 .765
3.	13	Furman	334	103 .764
4.	13	Chattanooga	371	117 .760
5.	13	VMI	344	119 .743
6.	13	UNCG	345	127 .731
7.	13	Samford	341	128 .727
8.	13	Mercer	329	132 .714
9.	13	ETSU	305	123 .713
10.	12	The Citadel	324	142 .695

OFFENSIVE REB PCT.	G	O-Reb	Opp. DR	O-Reb%
1.	13	Samford	165	320 .340
2.	13	ETSU	149	302 .330
3.	13	Wofford	128	266 .325
4.	13	Chattanooga	138	293 .320
5.	13	VMI	144	306 .320
6.	13	Western Carolina	151	332 .313
7.	13	UNCG	142	323 .305
8.	13	Mercer	120	274 .305
9.	13	Furman	123	302 .289
10.	12	The Citadel	98	325 .232

2022-23 Southern Conference
CONFERENCE BASKETBALL STATISTICS
Through games of Dec 27, 2022 (All games)

<u>3-POINT FG MADE</u>	<u>G</u>	<u>No.</u>	<u>Avg/G</u>
1. Chattanooga	13	157	12.1
2. VMI	13	146	11.2
3. Western Carolina	13	131	10.1
4. Furman	13	123	9.5
5. Wofford	13	106	8.2
Samford	13	106	8.2
7. UNCG	13	102	7.8
8. The Citadel	12	92	7.7
9. Mercer	13	93	7.2
10. ETSU	13	80	6.2

2022-23 Southern Conference
CONFERENCE BASKETBALL STATISTICS
Through games of Dec 27, 2022 (All games)

Team	Conference	Pct.	PF	PA	Overall	Pct.	PF	PA	Current unbeaten streak
Furman	0-0	.000	0.0	0.0	9-4	.692	82.6	72.9	Western Carolina -- 3
Chattanooga	0-0	.000	0.0	0.0	8-5	.615	80.5	68.7	Furman -- 2
Wofford	0-0	.000	0.0	0.0	8-5	.615	76.5	67.2	Wofford -- 2
Western Carolina	0-0	.000	0.0	0.0	7-6	.538	79.2	69.0	Mercer -- 2
Mercer	0-0	.000	0.0	0.0	7-6	.538	77.2	68.8	
Samford	0-0	.000	0.0	0.0	6-7	.462	79.1	70.9	
UNCG	0-0	.000	0.0	0.0	6-7	.462	70.2	65.8	
The Citadel	0-0	.000	0.0	0.0	5-7	.417	70.9	74.4	
VMI	0-0	.000	0.0	0.0	5-8	.385	76.8	74.6	
ETSU	0-0	.000	0.0	0.0	4-9	.308	71.0	68.9	

TEAM SUMMARIES	G	PF-PA	Avg score	Margin	FG-FGA	Pct.	3FG-FGA	Pct.	FT-FTA	Pct.	RebF	RebA	Margin
Chattanooga	13	1046-893	80.5-68.7	+11.8	356-757	.470	157-401	.392	177-250	.708	509	410	+7.6
ETSU	13	923-896	71.0-68.9	+2.1	350-764	.458	80-267	.300	143-214	.668	454	425	+2.2
Furman	13	1074-948	82.6-72.9	+9.7	400-800	.500	123-359	.343	151-203	.744	457	405	+4.0
Mercer	13	1003-895	77.2-68.8	+8.3	369-738	.500	93-239	.389	172-242	.711	449	406	+3.3
Samford	13	1028-922	79.1-70.9	+8.2	342-781	.438	106-332	.319	238-323	.737	506	448	+4.5
The Citadel	12	851-893	70.9-74.4	-3.5	308-710	.434	92-291	.316	143-187	.765	422	467	-3.8
UNCG	13	913-855	70.2-65.8	+4.5	323-762	.424	102-305	.334	165-225	.733	487	450	+2.8
VMI	13	999-970	76.8-74.6	+2.2	359-796	.451	146-369	.396	135-178	.758	488	425	+4.8
Western Carolina	13	1029-897	79.2-69.0	+10.2	352-805	.437	131-362	.362	194-270	.719	522	446	+5.8
Wofford	13	995-873	76.5-67.2	+9.4	365-766	.477	106-310	.342	159-213	.746	449	353	+7.4

ATTENDANCE	Home	Average	Away	Average	Neutral	Average	Total	Average
Chattanooga	7-19492	2785	6-24400	4067	0-0	0	13-43892	3376
ETSU	7-20278	2897	4-18613	4653	2-1796	898	13-40687	3130
Furman	7-12514	1788	2-11972	5986	4-7768	1942	13-32254	2481
Mercer	5-6794	1359	5-14855	2971	3-804	268	13-22453	1727
Samford	7-14295	2042	6-13221	2204	0-0	0	13-27516	2117
The Citadel	4-7055	1764	6-32061	5344	2-467	234	12-39583	3299
UNCG	5-5620	1124	5-33095	6619	3-0	0	13-38715	2978
VMI	5-5180	1036	6-11410	1902	2-264	132	13-16854	1296
Western Carolina	5-6890	1378	6-24730	4122	2-390	195	13-32010	2462
Wofford	7-6469	924	6-27607	4601	0-0	0	13-34076	2621
Totals	59-104587	1773	52-211964	4076	18-11489	638	129-328040	2543

2022-23 Southern Conference
INDIVIDUAL BASKETBALL STATISTICS
Through games of Dec 27, 2022 (All games)

To be ranked, a player must appear in at least 75.0% of their team's games.

SCORING								REBOUNDING							
	Cl	G	FG	3FG	FT	Pts	Avg/G		Cl	G	Off	Def	Total	Avg/G	
1. Jake Stephens-UTC	Sr	13	97	29	57	280	21.5	1. Jake Stephens-UTC	Sr	13	27	107	134	10.3	
2. Mike Bothwell-FUR	Sr	13	94	20	54	262	20.2	2. Tyzhaun Claude-WCU	Jr	13	41	70	111	8.5	
3. Austin Ash-CIT	Sr	12	64	44	22	194	16.2	3. Jaden Seymour-ETSU	So	10	26	47	73	7.3	
4. Jackson Paveletzke-WOF	Fr	13	64	18	59	205	15.8	4. Keondre Kennedy-UNCG	Sr	11	13	67	80	7.3	
Sean Conway-VMI	Sr	13	75	38	17	205	15.8	5. Jalen Slawson-FUR	Sr	13	19	71	90	6.9	
6. B.J. Mack-WOF	Sr	12	74	16	25	189	15.8	6. Vonterius Woolbright-WCU	Sr	12	20	62	82	6.8	
7. Stephen Clark-CIT	Sr	12	81	4	22	188	15.7	7. Stephen Clark-CIT	Sr	12	16	57	73	6.1	
8. Tyzhaun Claude-WCU	Jr	13	71	0	58	200	15.4	8. Sean Conway-VMI	Sr	13	25	54	79	6.1	
9. Jalyn McCreary-MER	So	13	93	0	12	198	15.2	Mohammed Abdulsalam-UNCG	Sr	13	22	57	79	6.1	
10. Asher Woods-VMI	Fr	13	68	17	43	196	15.1	10. Josh Taylor-ETSU	Jr	13	33	44	77	5.9	
11. Jalen Slawson-FUR	Sr	13	76	14	29	195	15.0	11. Jermaine Marshall-SAM	Jr	12	25	46	71	5.9	
12. Tre Jackson-WCU	Jr	12	56	45	18	175	14.6	12. David Craig-MER	Fr	13	21	52	73	5.6	
13. Kamar Robertson-MER	Sr	12	49	26	39	163	13.6	13. Jalen Haynes-ETSU	So	13	31	41	72	5.5	
14. Keondre Kennedy-UNCG	Sr	11	46	23	34	149	13.5	14. Taeshaud Jackson-VMI	Fr	12	16	50	66	5.5	
15. Jalen Haynes-ETSU	So	13	65	2	41	173	13.3	15. Rickey Bradley-VMI	Fr	13	22	49	71	5.5	
16. Jordan King-ETSU	Sr	13	62	24	24	172	13.2	16. Logan Dye-SAM	Sr	13	27	43	70	5.4	
17. Deanthony Tipler-ETSU	Sr	11	47	26	17	137	12.5	Luis Hurtado-MER	Sr	13	11	59	70	5.4	
18. Vonterius Woolbright-WCU	Sr	12	53	3	40	149	12.4	18. Messiah Jones-WOF	Sr	13	31	38	69	5.3	
19. Jamal Johnson-UTC	Sr	13	50	30	29	159	12.2	19. Garrett Hien-FUR	Jr	12	19	43	62	5.2	
Keyshaun Langley-UNCG	Sr	13	52	35	20	159	12.2	B.J. Mack-WOF	Sr	12	15	47	62	5.2	
21. Tony Felder-VMI	Fr	13	51	21	30	153	11.8								
22. Logan Dye-SAM	Sr	13	53	8	27	141	10.8								
23. Mikeal Brown-Jones-UNCG	Jr	13	55	2	26	138	10.6								
24. Jaden Campbell-SAM	Jr	13	46	22	19	133	10.2								
25. Luis Hurtado-MER	Sr	13	42	9	39	132	10.2								
26. Jermaine Marshall-SAM	Jr	12	35	6	45	121	10.1								
27. Tyler Houser-VMI	Fr	13	47	21	15	130	10.0								
Shawn Walker Jr.-MER	Sr	12	47	15	11	120	10.0								
29. Marcus Foster-FUR	Jr	13	46	16	20	128	9.8								
30. Demetrius Davis-UTC	Jr	13	46	21	13	126	9.7								

FIELD GOAL PCT						ASSISTS				
	Cl	G	FGM	FGA	Pct.		Cl	G	No.	Avg/G
1. Kyleer Filewich-WOF	Jr	13	41	63	.651	1. Luis Hurtado-MER	Sr	13	72	5.5
2. David Craig-MER	Fr	13	45	74	.608	2. Mike Bothwell-FUR	Sr	13	59	4.5
3. Jalen Haynes-ETSU	So	13	65	107	.607	3. Kobe Langley-UNCG	Sr	13	53	4.1
4. Josh Taylor-ETSU	Jr	13	51	84	.607	Jackson Paveletzke-WOF	Fr	13	53	4.1
5. Jalyn McCreary-MER	So	13	93	155	.600	5. JP Pegues-FUR	So	13	52	4.0
6. Garrett Hien-FUR	Jr	12	46	77	.597	Vonterius Woolbright-WCU	Sr	12	48	4.0
7. Mikeal Brown-Jones-UNCG	Jr	13	55	93	.591	7. Allen Strothers-ETSU	Fr	13	50	3.8
8. Jalen Slawson-FUR	Sr	13	76	129	.589	8. Tony Felder-VMI	Fr	13	45	3.5
9. Achor Achor-SAM	So	11	37	63	.587	9. Dante Treacy-UNCG	Sr	13	44	3.4
10. Justice Smith-ETSU	So	13	39	69	.565	Jake Stephens-UTC	Sr	13	44	3.4
11. Jake Stephens-UTC	Sr	13	97	172	.564	Jalen Slawson-FUR	Sr	13	44	3.4
12. Mike Bothwell-FUR	Sr	13	94	167	.563	12. Dalvin White-UTC	Sr	11	35	3.2
13. Jackson Paveletzke-WOF	Fr	13	64	115	.557	13. Jordan King-ETSU	Sr	13	40	3.1
14. Stephen Clark-CIT	Sr	12	81	151	.536	14. Rickey Bradley-VMI	Fr	13	39	3.0
15. Messiah Jones-WOF	Sr	13	42	79	.532	Madison Durr-CIT	Fr	12	36	3.0

2022-23 Southern Conference
INDIVIDUAL BASKETBALL STATISTICS
Through games of Dec 27, 2022 (All games)

FREE THROW PCT					
	Cl	G	FTM	FTA	Pct.
1. Jackson Paveletzke-WOF	Fr	13	59	67	.881
2. Mikeal Brown-Jones-UNCG	Jr	13	26	30	.867
3. Jake Stephens-UTC	Sr	13	57	67	.851
4. Keondre Kennedy-UNCG	Sr	11	34	40	.850
5. Jermaine Marshall-SAM	Jr	12	45	53	.849
6. Mike Bothwell-FUR	Sr	13	54	64	.844
7. Kamar Robertson-MER	Sr	12	39	47	.830
8. Jamal Johnson-UTC	Sr	13	29	35	.829
9. Bubba Parham-SAM	Sr	13	30	37	.811
10. Asher Woods-VMI	Fr	13	43	54	.796
11. B.J. Mack-WOF	Sr	12	25	32	.781
12. Tony Felder-VMI	Fr	13	30	39	.769
13. Jalen Slawson-FUR	Sr	13	29	38	.763
14. Jalen Haynes-ETSU	So	13	41	57	.719
15. Messiah Jones-WOF	Sr	13	33	47	.702

STEALS				
	Cl	G	No.	Avg/G
1. Jalen Slawson-FUR	Sr	13	26	2.0
2. A.J. Staton-McCray-SAM	So	13	25	1.9
3. Kobe Langley-UNCG	Sr	13	23	1.8
Russell Jones Jr.-WCU	Jr	13	23	1.8
5. Corey Tripp-WOF	So	13	19	1.5
6. Tre Jackson-WCU	Jr	12	17	1.4
7. Elijah Morgan-CIT	Jr	12	16	1.3
Kamar Robertson-MER	Sr	12	16	1.3
9. Keyshaun Langley-UNCG	Sr	13	17	1.3
Jordan King-ETSU	Sr	13	17	1.3
11. Deanthony Tipler-ETSU	Sr	11	14	1.3
12. Austin Ash-CIT	Sr	12	15	1.3
13. Sean Conway-VMI	Sr	13	16	1.2
Mike Bothwell-FUR	Sr	13	16	1.2
15. Allen Strothers-ETSU	Fr	13	15	1.2

3-POINT FG PCT					
	Cl	G	3FG	FGA	Pct.
1. Kamar Robertson-MER	Sr	12	26	52	.500
Dalvin White-UTC	Sr	11	25	50	.500
Jackson Paveletzke-WOF	Fr	13	18	36	.500
4. Sean Conway-VMI	Sr	13	38	80	.475
5. Jake Stephens-UTC	Sr	13	29	63	.460
6. Tre Jackson-WCU	Jr	12	45	98	.459
7. Shawn Walker Jr.-MER	Sr	12	15	33	.455
8. Brody Robinson-UTC	Fr	13	13	29	.448
9. Devin Butler-VMI	Fr	13	30	69	.435
10. Corey Tripp-WOF	So	13	24	56	.429
11. Keyshaun Langley-UNCG	Sr	13	35	82	.427
12. Michael Zaroni-MER	Fr	13	22	52	.423
13. Tyler Houser-VMI	Fr	13	21	50	.420
14. Keondre Kennedy-UNCG	Sr	11	23	57	.404
15. Jaden Campbell-SAM	Jr	13	22	55	.400

3-POINT FG MADE				
	Cl	G	3FG	Avg/G
1. Tre Jackson-WCU	Jr	12	45	3.8
2. Austin Ash-CIT	Sr	12	44	3.7
3. Sean Conway-VMI	Sr	13	38	2.9
4. Keyshaun Langley-UNCG	Sr	13	35	2.7
5. Deanthony Tipler-ETSU	Sr	11	26	2.4
6. Devin Butler-VMI	Jr	13	30	2.3
Jamal Johnson-UTC	Sr	13	30	2.3
8. Dalvin White-UTC	Sr	11	25	2.3
9. Jake Stephens-UTC	Sr	13	29	2.2
10. Kamar Robertson-MER	Sr	12	26	2.2
11. Keondre Kennedy-UNCG	Sr	11	23	2.1
12. JP Pegues-FUR	So	13	27	2.1
13. Bernard Pelote-WCU	So	10	20	2.0
14. Jordan King-ETSU	Sr	13	24	1.8
Tyler Harris-WCU	Sr	13	24	1.8
Corey Tripp-WOF	So	13	24	1.8

BLOCKED SHOTS				
	Cl	G	No.	Avg/G
1. Jake Stephens-UTC	Sr	13	32	2.5
2. Stephen Clark-CIT	Sr	12	20	1.7
3. Jalen Slawson-FUR	Sr	13	19	1.5
4. Achor Achor-SAM	So	11	12	1.1
5. Josh Taylor-ETSU	Jr	13	14	1.1
6. Tyzhaun Claude-WCU	Jr	13	12	0.9
7. Jaden Seymour-ETSU	So	10	9	0.9
8. Sam Alexis-UTC	Fr	13	10	0.8
Logan Dye-SAM	Sr	13	10	0.8
10. Garrett Hien-FUR	Jr	12	8	0.7
11. Marlow Gilmore-WCU	Sr	11	7	0.6
12. Bas Leyte-UNCG	Sr	13	8	0.6
Tyler Harris-WCU	Sr	13	8	0.6
Mohammed Abdulsalam-UNCG	Sr	13	8	0.6
15. Keondre Kennedy-UNCG	Sr	11	6	0.5

ASSIST/TURNOVER RATIO					
	Cl	G	Ast.	T/O	Ratio
1. Dalvin White-UTC	Sr	11	35	8	4.4
2. Kobe Langley-UNCG	Sr	13	53	19	2.8
3. Mike Bothwell-FUR	Sr	13	59	26	2.3
4. Luis Hurtado-MER	Sr	13	72	34	2.1
5. Jackson Paveletzke-WOF	Fr	13	53	26	2.0
6. Vonterius Woolbright-WCU	Sr	12	48	29	1.7
7. JP Pegues-FUR	So	13	52	32	1.6
8. Tony Felder-VMI	Fr	13	45	28	1.6
9. Madison Durr-CIT	Fr	12	36	23	1.6
10. Allen Strothers-ETSU	Fr	13	50	34	1.5
11. Rickey Bradley-VMI	Fr	13	39	27	1.4
12. Jalen Slawson-FUR	Sr	13	44	31	1.4
Dante Treacy-UNCG	Sr	13	44	31	1.4
14. Jordan King-ETSU	Sr	13	40	30	1.3
15. Jake Stephens-UTC	Sr	13	44	37	1.2

2022-23 Southern Conference
INDIVIDUAL BASKETBALL STATISTICS
Through games of Dec 27, 2022 (All games)

OFFENSIVE REBOUNDS	Cl	G	No.	Avg/G
1. Tyzhaun Claude-WCU	Jr	13	41	3.2
2. Jaden Seymour-ETSU	So	10	26	2.6
3. Josh Taylor-ETSU	Jr	13	33	2.5
4. Messiah Jones-WOF	Sr	13	31	2.4
Bas Leyte-UNCG	Sr	13	31	2.4
Jalen Haynes-ETSU	So	13	31	2.4
Kyler Filewich-WOF	Jr	13	31	2.4
8. Achor Achor-SAM	So	11	25	2.3
9. Jermaine Marshall-SAM	Jr	12	25	2.1
10. Jake Stephens-UTC	Sr	13	27	2.1
Logan Dye-SAM	Sr	13	27	2.1
12. Sean Conway-VMI	Sr	13	25	1.9
Jalyn McCreary-MER	So	13	25	1.9
14. Mikeal Brown-Jones-UNCG	Jr	13	23	1.8
15. Mike Bothwell-FUR	Sr	13	22	1.7
Rickey Bradley-VMI	Fr	13	22	1.7
Mohammed Abdulsalam-UNCG	Sr	13	22	1.7

DEFENSIVE REBOUNDS	Cl	G	No.	Avg/G
1. Jake Stephens-UTC	Sr	13	107	8.2
2. Keondre Kennedy-UNCG	Sr	11	67	6.1
3. Jalen Slawson-FUR	Sr	13	71	5.5
4. Tyzhaun Claude-WCU	Jr	13	70	5.4
5. Vonterius Woolbright-WCU	Sr	12	62	5.2
6. Stephen Clark-CIT	Sr	12	57	4.8
7. Jaden Seymour-ETSU	So	10	47	4.7
8. Austin Ash-CIT	Sr	12	55	4.6
9. Amarri Tice-WOF	Fr	13	59	4.5
Luis Hurtado-MER	Sr	13	59	4.5
11. Mohammed Abdulsalam-UNCG	Sr	13	57	4.4
12. Taeshaud Jackson-VMI	Fr	12	50	4.2
13. Sean Conway-VMI	Sr	13	54	4.2
14. David Craig-MER	Fr	13	52	4.0
15. B.J. Mack-WOF	Sr	12	47	3.9

MINUTES PLAYED	Cl	G	No.	Avg/G
1. Austin Ash-CIT	Sr	12	437	36.4
2. Jordan King-ETSU	Sr	13	447	34.4
3. Mike Bothwell-FUR	Sr	13	431	33.2
4. Asher Woods-VMI	Fr	13	428	32.9
5. Jackson Paveletzke-WOF	Fr	13	424	32.6
6. Stephen Clark-CIT	Sr	12	391	32.6
7. Tre Jackson-WCU	Jr	12	388	32.3
8. Jake Stephens-UTC	Sr	13	403	31.0
Sean Conway-VMI	Sr	13	403	31.0
10. Luis Hurtado-MER	Sr	13	400	30.8
11. Jalen Slawson-FUR	Sr	13	397	30.5
12. Tyler Harris-WCU	Sr	13	388	29.8
13. Kamar Robertson-MER	Sr	12	357	29.8
14. Corey Tripp-WOF	So	13	386	29.7
15. Vonterius Woolbright-WCU	Sr	12	353	29.4
16. A.J. Caldwell-UTC	Sr	13	379	29.2
17. JP Pegues-FUR	So	13	378	29.1
18. Russell Jones Jr.-WCU	Jr	13	377	29.0
Keondre Kennedy-UNCG	Sr	11	319	29.0
20. B.J. Mack-WOF	Sr	12	346	28.8
21. Elijah Morgan-CIT	Jr	12	341	28.4
22. Dante Treacy-UNCG	Sr	13	364	28.0
23. Jamal Johnson-UTC	Sr	13	363	27.9
24. Rickey Bradley-VMI	Fr	13	360	27.7
25. Josh Taylor-ETSU	Jr	13	359	27.6
26. Jalen Haynes-ETSU	So	13	358	27.5
Keyshaun Langley-UNCG	Sr	13	358	27.5
28. Shawn Walker Jr.-MER	Sr	12	329	27.4
29. Allen Strothers-ETSU	Fr	13	351	27.0
Bubba Parham-SAM	Sr	13	351	27.0

2022-23 Southern Conference
Conference Team Highs
Through games of Dec 27, 2022 (All games)

TEAM HIGHS (highest totals made by)

Points	120	Wofford vs Bob Jones (11/07/22)
	120	UNCG vs Warren Wilson (12/18/22)
Margin	72 (120-48)	Wofford vs Bob Jones (11/07/22)
	72 (120-48)	UNCG vs Warren Wilson (12/18/22)
Field goals made	49	Wofford vs Bob Jones (11/07/22)
	46	Mercer vs Milligan (11/11/22)
Field goal attempts	86	Western Carolina vs Toccoa Falls (12/20/22)
	83	The Citadel vs Morris (11/15/22)
Field goal percentage	.662 (45-68)	UNCG vs Warren Wilson (12/18/22)
	.661 (37-56)	VMI vs Regent (11/26/22)
3-Pt FG made	22	Chattanooga vs Covenant (11/19/22)
	20	VMI vs Carlow (12/07/22)
3-Pt FG attempts	53	VMI vs Carlow (12/07/22)
	44	Furman vs Anderson (12/19/22)
3-Pt percentage	.579 (11-19)	Furman vs Tusculum (11/25/22)
	.576 (19-33)	VMI vs Regent (11/26/22)
Free throws made	27	Samford at Alabama A&M (11/17/22)
	26	Samford vs Anderson (11/07/22)
Free throw attempts	42	ETSU vs Little Rock (11/17/22)
	37	Samford at Alabama A&M (11/17/22)
Free throw percentage	1.000 (12-12)	The Citadel vs IUPUI (11/25/22)
	1.000 (7-7)	Wofford at Texas A&M (12/20/22)
Rebounds	69	The Citadel vs Morris (11/15/22)
	64	Western Carolina vs Brescia (11/13/22)
Assists	32	UNCG vs Warren Wilson (12/18/22)
	31	Mercer vs Milligan (11/11/22)
	31	Mercer vs Middle Georgia State (12/06/22)
Steals	15	Furman vs North Greenville (11/07/22)
	14	Samford vs Belhaven (11/12/22)
Blocked shots	11	Chattanooga vs Johnson (Tenn.) (12/10/22)
	7	Western Carolina vs Brescia (11/13/22)
	7	Chattanooga vs Belmont (12/18/22)
	7	Furman vs Anderson (12/19/22)
	7	ETSU at LSU (12/21/22)
Turnovers	24	VMI vs SIUE (11/19/22)
	23	Samford vs Louisiana Tech (11/25/22)
Fouls	29	The Citadel at N.C. Central (12/20/22)
	28	Samford at UCF (12/04/22)

2022-23 Southern Conference
Conference Individual Highs
Through games of Dec 27, 2022 (All games)

INDIVIDUAL PLAYER GAME HIGHS

Points	36		Mike Bothwell (Furman) vs Stephen F. Austin (12/17/22)
	32		Jake Stephens (Chattanooga) vs Belmont (12/18/22)
Field goals made	12		Jalyn McCreary (Mercer) vs Middle Georgia State (12/06/22)
	12		Mike Bothwell (Furman) vs Stephen F. Austin (12/17/22)
Field goal attempts	21		Jake Stephens (Chattanooga) vs Milwaukee (12/06/22)
	20		Mike Bothwell (Furman) vs Penn State (11/17/22)
Field goal percentage	1.000	(8-8)	Jalen Haynes (ETSU) vs Mars Hill (11/30/22)
	.923	(12-13)	Jalyn McCreary (Mercer) vs Middle Georgia State (12/06/22)
3-Pt FG made	9		Austin Ash (The Citadel) vs Longwood (12/17/22)
	7		Tre Jackson (Western Carolina) at McNeese (11/18/22)
	7		Devin Butler (VMI) vs Carlow (12/07/22)
3-Pt FG attempts	17		Devin Butler (VMI) vs Carlow (12/07/22)
	17		Austin Ash (The Citadel) vs Longwood (12/17/22)
3-Pt percentage	.857	(6-7)	Sean Conway (VMI) vs Regent (11/26/22)
	.857	(6-7)	Sean Conway (VMI) vs Navy (12/03/22)
Free throws made	13		Jermaine Marshall (Samford) at UCF (12/04/22)
	11		Keondre Kennedy (UNCG) vs UMBC (11/22/22)
	11		Mike Bothwell (Furman) vs Stephen F. Austin (12/17/22)
	11		Tyzhaun Claude (Western Carolina) at Tennessee Tech (12/17/22)
Free throw attempts	16		Jermaine Marshall (Samford) at UCF (12/04/22)
	14		Achor Achor (Samford) at Alabama A&M (11/17/22)
	14		Keondre Kennedy (UNCG) vs UMBC (11/22/22)
	14		Tyzhaun Claude (Western Carolina) at Tennessee Tech (12/17/22)
Free throw percentage	1.000	(11-11)	Mike Bothwell (Furman) vs Stephen F. Austin (12/17/22)
	1.000	(10-10)	Mike Bothwell (Furman) at App State (11/29/22)
	1.000	(9-9)	Jalen Haynes (ETSU) vs Louisiana (11/13/22)
	1.000	(9-9)	Keondre Kennedy (UNCG) vs Montana State (11/25/22)
	1.000	(9-9)	Tyzhaun Claude (Western Carolina) vs Toccoa Falls (12/20/22)
	1.000	(8-8)	Jermaine Marshall (Samford) vs Spring Hill (11/10/22)
	1.000	(8-8)	Jackson Paveletzke (Wofford) vs North Carolina A&T (11/20/22)
	1.000	(8-8)	Austin Ash (The Citadel) at Charleston Southern (11/30/22)
Rebounds	20		Jake Stephens (Chattanooga) vs Belmont (12/18/22)
	14		Mohammed Abdulsalam (UNCG) at North Carolina A&T (11/30/22)
Assists	10		DJ Campbell (Western Carolina) vs Brescia (11/13/22)
	10		Luis Hurtado (Mercer) vs Winthrop (11/19/22)
	10		Rickey Bradley (VMI) vs Carlow (12/07/22)
	10		Jackson Paveletzke (Wofford) vs Montreat (12/17/22)
Steals	5		Russell Jones Jr. (Western Carolina) at Georgia (11/07/22)
	5		Corey Tripp (Wofford) at Vanderbilt (12/03/22)
	5		Devin Butler (VMI) vs Carlow (12/07/22)
Blocked shots	5		Jake Stephens (Chattanooga) at Gardner-Webb (12/03/22)
	5		Jake Stephens (Chattanooga) vs Belmont (12/18/22)
Turnovers	8		Jake Stephens (Chattanooga) at Col. of Charleston (11/07/22)
	7		JP Pegues (Furman) vs South Carolina State (12/03/22)
	7		Mike Bothwell (Furman) vs Stephen F. Austin (12/17/22)
	7		Jake Stephens (Chattanooga) vs Belmont (12/18/22)