



SOUTHERN CONFERENCE MEN'S BASKETBALL 2019-20

702 North Pine Street, Spartanburg, SC 29303 • 864-591-5100 • Fax: 864-591-3448

Phil Perry, Assistant Commissioner for Media Relations (MBK contact)

facebook.com/SouthernConference • twitter.com/SoConSports • instagram.com/SouthernConference

2019-20 SOUTHERN CONFERENCE BASKETBALL STANDINGS

	Conference					Overall					
	W-L	Pct.	H	A	ST	W-L	Pct.	H	A	N	ST
ETSU	1-0	1.000	0-0	1-0	W1	11-2	0.846	7-0	4-2	0-0	W3
Furman	1-0	1.000	0-0	1-0	W1	11-3	0.786	6-0	4-3	1-0	W4
UNCG	1-0	1.000	1-0	0-0	W1	10-3	0.769	7-2	3-1	0-0	W2
Western Carolina	1-0	1.000	1-0	0-0	W1	8-3	0.727	5-0	3-3	0-0	W1
Wofford	0-0	0.000	0-0	0-0	---	8-5	0.615	5-1	3-4	0-0	W1
Samford	0-0	0.000	0-0	0-0	---	6-8	0.429	5-1	1-7	0-0	L3
Chattanooga	0-1	0.000	0-0	0-1	L1	8-5	0.615	4-0	2-5	2-0	W2
The Citadel	0-1	0.000	0-1	0-0	L1	6-6	0.500	3-3	3-3	0-0	L1
Mercer	0-1	0.000	0-1	0-0	L1	5-8	0.385	3-3	2-3	0-2	L2
VMI	0-1	0.000	0-0	0-1	L1	5-8	0.385	4-2	0-5	1-1	L1

NOTES

• Six Southern Conference teams wrap nonconference play this weekend. ETSU, Mercer, UNC Greensboro, Chattanooga and Western Carolina host non-Division I opponents, while VMI visits USC Upstate.

• Three SoCon teams are ranked in the top 10 of the CollegeInsider.com Mid-Major Top 25 this week, the most of any league. ETSU is holding steady at No. 5 for the third straight week, while UNCG jumped five spots to No. 7 and Furman moved up one spot to No. 9 this week. Wofford and Western Carolina are also receiving votes in the poll.

• ETSU and UNCG have reached at least 10 wins before the New Year for the fourth straight year, while Furman has now done it in three straight. At 11-2 overall, ETSU, which welcomes Mars Hill on Sunday, is off to its best start to a season since the 1990-91 squad opened 14-1.

• SoCon teams have gone a combined 74-48 in non-conference games this season.

• VMI freshman Kamdyn Curfman has hit at least one 3-pointer in all 13 games of his career so far and leads the SoCon in 3s made with 43. Curfman has hit at least two 3s in 12 contests, including a season-high five three times, including in his last contest, at Virginia Tech on Dec. 21.

• Western Carolina, which hosts Piedmont at noon Saturday, is 8-3 on the season, surpassing last season's win total with an 89-76 victory at Tennessee Tech on Dec. 21. Mason Faulkner finished three assists shy of his second triple-double of the season with 16 points, 10 rebounds and seven assists in the game.

• Mercer guard Ethan Stair leads the SoCon in rebounding at 9.5 per game and is currently third in scoring at 17.5 points per contest. The Bears wrap nonconference play when they host Milligan on Saturday.

• Chattanooga welcomes Cumberland on Sunday. The Mocs are seeking their ninth win of the season, which would be their most before the turn of the calendar since the 2016-17 squad was 10-3 at the New Year.

• Samford's Josh Sharkey leads Division I with 9.5 assists per game and 3.82 steals per contest, while Furman's Alex Hunter is second in assist-to-turnover ratio at 6.00.

• The Citadel ranks fourth in DI in scoring offense, scoring 85.1 points per game, while UNCG is sixth in scoring defense, as it allows just 56.3 points per game.

• Five SoCon teams are in the top 25 in DI in 3-pointers per game, with VMI ranking second with 11.4 per contest and Wofford ranking fourth with 11.0 per game. The Citadel is close behind in sixth with 10.8 per game, Furman is 19th at an even 10.0 per contest and Western Carolina is 25th at 9.8.

• ETSU's Tray Boyd III went 0-for-4 from 3-point range in the Bucs' 80-55 win over Cleveland State on Dec. 21, snapping what had been the SoCon's longest active streak of games with a made 3-pointer at 19 games. Samford's Brandon Austin now owns the longest active streak at 16 games, dating back to his final two contests last season.

UPCOMING SCHEDULE (ALL TIMES EASTERN)

Dec. 28 (Saturday)

Piedmont at Western Carolina, 12 p.m. SDN
Milligan at Mercer, 4:30 p.m. ESPN3
William Peace at UNCG, 5 p.m. ESPN3

Dec. 29 (Sunday)

Cumberland at Chattanooga, 1:30 p.m. ESPN3
Mars Hill at ETSU, 2 p.m. ESPN3
VMI at USC Upstate, 2 p.m. ESPN+

Jan. 1 (Wednesday)

*Furman at VMI, 1 p.m. ESPN+
*The Citadel at Samford, 3 p.m. ESPN+
*Wofford at ETSU, 4 p.m. ESPN+
*Mercer at UNCG, 7 p.m. ESPN+

Jan. 4 (Saturday)

*Western Carolina at The Citadel, 1 p.m. ESPN+
*Samford at VMI, 1 p.m. ESPN+
*ETSU at Furman, 4 p.m. ESPN3
*Chattanooga at Mercer, 4:30 p.m. ESPN3
*UNCG at Wofford, 7 p.m. Nexstar/ESPN+

Ingles SoCon Game of the Week Nexstar affiliates

WGHP (High Point)
WMUB (Macon)
WWCW (Lynchburg/Roanoke)
WYCW (Greenville/Spartanburg/Asheville)

Jan. 8 (Wednesday)

*ETSU at UNCG, 7 p.m. ESPN+
*Furman at Chattanooga, 7 p.m. ESPN+
*Western Carolina at VMI, 7 p.m. ESPN3
*Wofford at Samford, 7:30 p.m. ESPN+

SoCon PLAYER OF THE WEEK (12/24)

PRESENTED BY **GEICO**

Jeremy Rodriguez, F, R-Sr.
ETSU

Rodriguez nearly averaged a double-double on the week, scoring 13.0 points and pulling down 9.0 rebounds per contest. He shot 62.5 percent (10-for-16) from the floor and averaged 3.5 assists per game.

The forward from Santiago, Dominican Republic, opened his week Wednesday with 12 points, a team-best 10 rebounds and five assists in ETSU's 74-63 win at LSU, which was the Bucs' third over a Power 5 opponent in the Steve Forbes era. ETSU held the Tigers 22 points below their season average in snapping LSU's 19-game nonconference home winning streak. Rodriguez was 6-for-9 from the field.

Three days later, Rodriguez scored 14 points and grabbed a team-high eight rebounds in ETSU's 80-55 home win over Cleveland State, going 4-for-7 from the floor and 6-for-6 from the free-throw line. The win pushed the Bucs' record to 11-2, giving them their best start to a season since the 1990-91 squad opened 14-1.



TV/DIGITAL KEY

SDN SoCon Digital Network
ESPN3 ESPN3
ESPN+ ESPN+

CONFERENCE NEWS AND NOTES

• With its 96-94, double-overtime win over Jacksonville on Nov. 21, Western Carolina became one of just 10 Division I schools to erase a 22-point second-half deficit and the only team to do it with under nine minutes remaining in regulation.

• Wofford (30), UNCG (29) and Furman (25) all set school records for wins last season. The Terriers became just the third team to record 30 wins in league history, joining the 1945-46 North Carolina squad and the 1950-51 NC State team.

• ETSU notched 24 wins last season to give the SoCon four teams with 20 wins for the third straight season. The Bucs have reached 20 wins for four straight seasons, becoming the first SoCon team to post four consecutive 20-win seasons since Davidson turned in five straight from 2004-09. ETSU's 100 wins in the last four seasons are a school record over a four-year span.

• Four Southern Conference teams – ETSU, Furman, UNCG and Wofford – earned postseason invites last season, giving the league multiple teams in postseason play for the 11th consecutive year. It marked the ninth time in the last 11 seasons with at least three SoCon teams in postseason play. SoCon regular-season and tournament champion Wofford earned its first-ever NCAA tournament win with a victory over Seton Hall in the first round. UNCG was the No. 1 seed in the NIT and advanced to the second round, while Furman joined the Spartans in the NIT. ETSU hosted a Colleg Insider.com Postseason Tournament contest.

• As a league, the SoCon finished 12th in the final NET rankings last year. Four teams finished in the top 100 in Wofford (14), Furman (58), UNCG (68) and ETSU (90). The first NET rankings this season will be released Dec. 16.

• Wofford enters the 2019-20 campaign riding an 18-game winning streak in regular-season league games after going 18-0 in SoCon play last season. The Terriers posted an overall 21-game winning streak last season that spanned from Dec. 29 to March 21. The streak ended in the second round of the NCAA Championship against No. 2 seed Kentucky.

• Fifth-year ETSU coach Steve Forbes is third in SoCon history in career wins per season, as he has averaged 25.0 in his first four campaigns with the Bucs. Forbes led ETSU to 24 wins in 2015-16, 27 in 2016-17, 25 in 2017-18 and 24 last year. Third-year Furman coach Bob Richey is fifth on that list with an average of 24.0 wins per game, as he led the Paladins to 23 wins in his first season and 25 last year.

• Furman and Wofford appeared in the Associated Press Top 25, each for the first time, last season, giving the SoCon two different ranked teams in a season for the first time since the 1959-60 season.

• SoCon players set two NCAA records last season, with Wofford's Fletcher Magee finishing his career with a Division I-record 509 career 3-pointers and Furman's Jordan Lyons matching the NCAA single-game mark with 15 3-pointers against North Greenville on Nov. 15. Lyons had 54 points in that contest, tied for 10th in a game in league history.

MID-MAJOR TOP 25 (DEC. 23)

The Southern Conference has three teams ranked in the Colleg Insider.com Mid-Major Top 25 poll.

Colleg Insider.com Mid-Major Top 25

Rank	School (1st-place)	Record	Points	LW	Conf.
1.	Gonzaga (30)	13-1	772	1	West Coast
2.	Liberty (1)	14-0	742	2	ASUN
3.	Northern Iowa	11-1	690	3	Missouri Valley
4.	Saint Mary's	12-2	688	4	West Coast
5.	ETSU	11-2	653	5	Southern
6.	Yale	10-3	541	11	Ivy League
7.	UNCG	10-3	521	12	Southern
8.	Stephen F. Austin	10-2	501	9	Southland
9.	Furman	11-3	495	10	Southern
10.	Kent State	10-2	463	8	Mid-American
11.	BYU	10-4	452	16	West Coast
12.	Belmont	8-4	409	7	Ohio Valley
13.	Wright State	10-3	404	17	Horizon
14.	Harvard	8-4	392	18	Ivy League
15.	Santa Clara	12-2	364	21	West Coast
16.	Vermont	8-5	246	14	America East
17.	Delaware	10-3	227	15	Colonial
18.	Bowling Green	8-4	223	6	Mid-American
19.	Toledo	8-4	210	13	Mid-American
20.	Colgate	9-4	138	23	Patriot
21.	San Francisco	10-3	119	20	West Coast
22.	Penn	6-4	109	25	Ivy League
23.	Buffalo	8-4	92	24	Mid-American
24.	Pacific	12-3	77	NR	West Coast
25.	Evansville	9-4	71	19	Missouri Valley

OTHERS RECEIVING VOTES: Drake 57, Sacramento State 52, Arkansas State 43, NKU 35, New Mexico State 34, UCSB 27, **Wofford 21**, Southern Utah 20, Hawaii 19, **Western Carolina 18**, Akron 17, William & Mary 16, Eastern Michigan 12, Loyola Chicago 12, Georgia State 11, Eastern Washington 10, Ball State 9, Indiana State 9, Murray State 5, North Dakota State 5, Rider 5, Bradley 4, Bryant 4, South Dakota 3, Hofstra 2, Sam Houston State 2, Appalachian State 1, Cal Baptist 1, Georgia Southern 1, Saint Francis PA 1, UMKC 1.

Did you know?

• ETSU's win at LSU on Dec. 18, coupled with Wofford's 68-64 win over then-No. 17 North Carolina on Dec. 14, gave the SoCon two wins over Power 5 schools in the span of four days, a feat the league has now accomplished twice in three seasons. In 2017, UNCG beat NC State 81-76 on Dec. 16, followed by Wofford defeating No. 5 North Carolina 79-75 on Dec. 20.

• Western Carolina guard Mason Faulkner's triple-double against North Carolina A&T on Nov. 12 (13 points, 10 rebounds, 10 assists) was the first by a SoCon player since Chattanooga's Keegan Bell went for 12 points, 10 boards and 10 assists at College of Charleston on Dec. 3, 2011.

• Southern Conference Commissioner Jim Schaus has a familial connection to the Southern Conference, as his father, former Los Angeles Lakers coach Fred Schaus, was the men's basketball coach at West Virginia from 1954-60, earning SoCon Coach of the Year honors four times in that six-year span and still ranking in the top 20 in career wins by a league coach.

SoCON PLAYERS OF THE WEEK

PRESENTED BY **GEICO**

Nov. 12	Kaleb Hunter, So., G, UNCG
Nov. 19	Mason Faulkner, R-Jr., G, WCU
Nov. 26	Mason Faulkner, R-Jr., G, WCU
Dec. 3	Clay Mounce, Jr., F, FUR
Dec. 10	Carlos Dotson, Sr., F, WCU
Dec. 17	Ethan Stair, R-Sr., G, MER
Dec. 24	Jeromy Rodriguez, R-Sr., F, ETSU
Jan. 7	
Jan. 14	
Jan. 21	
Jan. 28	
Feb. 4	
Feb. 11	
Feb. 18	
Feb. 25	

SoCON PLAYERS OF THE MONTH

November	Ethan Stair, R-Sr., G, MER
December	
January	
February	

NATIONAL/REGIONAL RECOGNITION

Lou Henson Award watch list

Jeromy Rodriguez, R-Sr., F, ETSU
Jordan Lyons, Sr., G, Furman
Isaiah Miller, Jr., G, UNCG

Lou Henson Award National Player of the Week

Mason Faulkner, R-Jr., G, WCU Nov. 25, 2019

Preseason predictions

ETSU is the preseason favorite to win the 2019-20 Southern Conference men's basketball title in polling of the league's 10 men's basketball coaches and media. UNC Greensboro junior guard Isaiah Miller is the coaches' pick for preseason player of the year.

Preseason Player of the Year

Isaiah Miller, Jr., G, UNCG

Preseason All-Southern Conference Team

Bo Hodges, Jr., G, ETSU
Jeromy Rodriguez, R-Sr., F, ETSU
Daivien Williamson, So., G, ETSU
Jordan Lyons, Sr., G, Furman
Ross Cummings, Sr., G, Mercer
James Dickey, R-Sr., F, UNCG
Isaiah Miller, Jr., G, UNCG
Josh Sharkey, Sr., G, Samford
Carlos Dotson, Sr., F, Western Carolina
Nathan Hoover, Sr., G, Wofford

Coaches poll

Team (1st)	Total	Media poll	Total
1. ETSU (8)	80	1. ETSU (20)	286
2. UNCG (2)	74	2. UNCG (6)	264
3. Furman	61	3. Furman (4)	245
4. Wofford	52	4. Wofford	216
5. Samford	48	5. Samford	169
6. Chattanooga	41	6. Chattanooga	128
7. Western Carolina	38	7. Western Carolina	117
8. Mercer	29	8. Mercer	115
9. The Citadel	16	9. The Citadel	70
10. VMI	11	10. VMI	40

SoCON COACHING RECORDS

Coach, school	Career (yrs.)	School (yrs.)	SoCon (yrs.)
Duggar Baucom, The Citadel	239-266 (17th)	51-88 (5th)	23-69 (6th)
Steve Forbes, ETSU	277-101 (12th)	111-41 (5th)	56-17 (5th)
Bob Richey, Furman	59-22 (3rd)	Same	27-10 (3rd)
Greg Gary, Mercer	21-52 (3rd)	5-8 (1st)	0-1 (1st)
Wes Miller, UNCG	151-120 (9th)	Same	84-56 (9th)
Scott Padgett, Samford	80-100 (6th)	Same	30-60 (6th)
Lamont Paris, Chattanooga	30-48 (3rd)	Same	10-27 (3rd)
Dan Earl, VMI	40-95 (5th)	Same	15-58 (5th)
Mark Prosser, Western Carolina	20-51 (3rd)	15-28 (2nd)	5-14 (2nd)
Jay McAuley, Wofford	8-5 (1st)	Same	0-0 (1st)

SPECIALTY STATS LEADERS

30-point games	Ovr.	SoCon
Kaiden Rice, CIT.....	1	1
Jordan Lyons, FUR.....	1	0
Mason Faulkner, WCU.....	1	1

20-point games	Ovr.	SoCon
Mason Faulkner, WCU.....	6	1
Isaiah Miller, UNCG.....	5	1
Kaiden Rice, CIT.....	4	1
Tray Boyd III, ETSU.....	4	1
Jordan Lyons, FUR.....	4	1
Ethan Stair, MER.....	4	0
Brandon Austin, SAM.....	4	0
Josh Sharkey, SAM.....	4	0
Noah Gurley, FUR.....	3	0
Matt Ryan, UTC.....	3	0
Travis Eeve, VMI.....	3	0
Kaelon Harris, CIT.....	2	0
Bo Hodges, ETSU.....	2	0
Mike Bothwell, FUR.....	2	0
Clay Mounce, FUR.....	2	0
Djordje Dimitrijevic, MER.....	2	0
Nathan Hoover, WOF.....	2	0
Storm Murphy, WOF.....	2	0
Fletcher Abee, CIT.....	1	0
Hayden Brown, CIT.....	1	0
Rudy Fitzgibbons III, CIT.....	1	0
Patrick Good, ETSU.....	1	0
Jeromy Rodriguez, ETSU.....	1	1
Daivien Williamson, ETSU.....	1	0
Kaleb Hunter, UNCG.....	1	0
Robert Allen, SAM.....	1	0
Jalen Dupree, SAM.....	1	0
Deandre Thomas, SAM.....	1	0
David Jean-Baptiste, UTC.....	1	0
Kamdyn Curfman, VMI.....	1	0
Garrett Gilkeson, VMI.....	1	1
Greg Parham, VMI.....	1	0
Carlos Dotson, WCU.....	1	1
Marcus Thomas, WCU.....	1	0
Isaiah Bigelow, WOF.....	1	0

15-rebound games	Ovr.	SoCon
Jeromy Rodriguez, ETSU.....	1	1
Ethan Stair, MER.....	1	0
Tyler Creammer, VMI.....	1	0
Carlos Dotson, WCU.....	1	0

10-rebound games	Ovr.	SoCon
Kaelon Harris, CIT.....	6	0
Ethan Stair, MER.....	6	0
Jeromy Rodriguez, ETSU.....	4	1
Carlos Dotson, WCU.....	4	1
Clay Mounce, FUR.....	3	1
James Dickey, UNCG.....	3	0
Eddie Davis III, CIT.....	2	0
Maciej Bender, MER.....	2	1
Kaleb Hunter, UNCG.....	2	0
Robert Allen, SAM.....	2	0
Jalen Dupree, SAM.....	2	0
Mason Faulkner, WCU.....	2	0
Brady Spence, CIT.....	1	0
Vonnice Paterson, ETSU.....	1	0
Noah Gurley, FUR.....	1	0
Jalen Slawson, FUR.....	1	0
Djordje Dimitrijevic, MER.....	1	0
Brandon Austin, SAM.....	1	0

Rod Johnson, UTC.....	1	0
Ramon Vila, UTC.....	1	0
Tyler Creammer, VMI.....	1	0
Jake Stephens, VMI.....	1	0
Chevez Goodwin, WOF.....	1	0

15-assist games	Ovr.	SoCon
Josh Sharkey, SAM.....	2	0

10-assist games	Ovr.	SoCon
Josh Sharkey, SAM.....	4	0
Tyson Batiste, CIT.....	1	0
Djordje Dimitrijevic, MER.....	1	1
Mason Faulkner, WCU.....	1	0

5-block games	Ovr.	SoCon
---------------	------	-------

Double-doubles	Ovr.	SoCon
Ethan Stair, MER.....	6	0
Kaelon Harris, CIT.....	5	0
Carlos Dotson, WCU.....	4	1
Jeromy Rodriguez, ETSU.....	3	1
Clay Mounce, FUR.....	3	1
Eddie Davis III, CIT.....	2	0
Maciej Bender, MER.....	2	1
Kaleb Hunter, UNCG.....	2	0
Robert Allen, SAM.....	2	0
Jalen Dupree, SAM.....	2	0
Josh Sharkey, SAM*.....	2	0
Mason Faulkner, WCU.....	2	0
Brady Spence, CIT.....	1	0
Noah Gurley, FUR.....	1	0
Djordje Dimitrijevic, MER.....	1	0
James Dickey, UNCG.....	1	0
Rod Johnson, UTC.....	1	0
Tyler Creammer, VMI.....	1	0
Chevez Goodwin, WOF.....	1	0

* points/assists

20/15 games	Ovr.	SoCon
Jeromy Rodriguez, ETSU.....	1	1

20/10 games	Ovr.	SoCon
Kaelon Harris, CIT.....	2	0
Ethan Stair, MER.....	2	0
Jeromy Rodriguez, ETSU.....	1	1
Carlos Dotson, WCU.....	1	1

Triple-doubles	Ovr.	SoCon
Mason Faulkner, WCU.....	1	0

3-POINTER STREAKS

Seven SoCon student-athletes have streaks of at least 10 games with a made 3-pointer, led by Samford's Brandon Austin's 16-game streak that dates back to last season.

Consecutive games with a 3-pointer

Player, school	'19-20	'18-19	Total
Brandon Austin, SAM, R-Sr.	14	2	16
Kamdyn Curfman, VMI, Fr.	13	x	13
Clay Mounce, FUR, Jr.	13	x	13
Ross Cummings, MER, Sr.	6	7	13
Kyrin Galloway, UNCG, Sr.	13	x	13
Alex Hunter, FUR, Jr.	12	x	12
Kaiden Rice, CIT, Jr.	11	x	11
Djordje Dimitrijevic, MER, Sr.	11	x	11
Matt Halvorsen, WCU, Jr.	10	x	10

SoCon RECORD BOOK

INDIVIDUAL

Coaching wins at a SoCon school

- 447 Bob McKillop, DAV (1992-14)
- 299 Mike Young, WOF (2002-19)
- 243 Mack McCarthy, UTC (1985-97)
- 243 Burton Shipley, MD (1923-47)
- 230 Bill Reinhart, GW (1935-42; 1949-66)
- 226 Eddie Cameron, Duke (1928-42)
- 226 Bobby Cremins, APP (1975-81); CofC (2006-12)
- 223 Lyles Alley, FUR (1945-49; 1950-66)
- 213 Les Robinson, CIT (1974-85); ETSU (1985-90)
- 205 Murray Greason, WF (1935-53)
- 194 Norman Shepard, UNC (1923-24); DAV (1937-49)
- 193 Larry Hunter, WCU (2005-18)
- 187 Everett Case, NCSU (1946-53)
- 176 Lefty Driesell, DAV (1960-69)
- 168 Malcolm U. Pitt, RICH (1935-52)
- 16. 151 Wes Miller, UNCG (2011-present)**
- 178 Herman J. Stegeman, UGA (1921-31)
- 147 Lester Hooker Jr., RICH (1952-63)
- 146 Fred Schaus, WVU (1954-60)
- 145 Steve Cottrell, WCU (1977-87)
- 145 John Shulman, UTC (2004-13)
- 142 Joe Williams, FUR (1970-78)
- 141 Tom Scott, UNC (1946-52); DAV (1955-60)
- 139 Ron Shumate, UTC (1972-79)
- 139 Tom Apke, APP (1986-96)

Coaching wins per season (min. two seasons)

- | Avg. Wins | Yrs. | Coach | Year |
|-------------|-------------|----------|------------------------------------|
| 26.7 | 187 | 7 | Everett Case, NCSU 1946-53 |
| 26.0 | 52 | 2 | Ben Carnevale, UNC 1944-46 |
| 25.0 | 100* | 4 | Steve Forbes, ETSU 2015-pr. |
| 24.3 | 146 | 6 | Fred Schaus, WVU 1954-60 |
| 24.0 | 48* | 2 | Bob Richey, FUR 2017-pr. |

* Entering 2019-20 season

Blocked shots

Career

- 349 Kyle Hines, UNCG 2004-08
- 308 Rans Brempong, WCU 2001-05
- 270 Justin Tuoyo, UTC 2014-17
- 269 George Singleton, FUR 1981-84
- 238 Jody Lumpkin, CofC 1998-01
- 220 Jeremy Clayton, APP 2004-08
- 215 Kirill Misyuchenko, CIT 1995-98
- 213 Lucas Troutman, Elon 2010-14
- 202 Lewis Preston, VMI 1990-93
- 199 Zane Najdawi, CIT 2015-19
- 11. 198 James Dickey, UNCG 2016-pr.**

Steals

Career

- 334 Keith Jennings, ETSU 1988-91
- 293 D.J. Thompson, APP 2003-06
- 285 Brigham Waginger, WCU 2006-10
- 250 Derek Rucker, DAV 1985-88
- 247 Tyson Patterson, APP 1996-00
- 246 Zakee Wadood, ETSU 2001-02
- 7. 245 Josh Sharkey, SAM 2016-pr.**
- 240 Jason Bell, VMI 1995-98
- 236 Ricky Hickman, UNCG 2003-07
- 236 Rodney Peel, APP 1988-92

Assists

Career

- 983 Keith Jennings, ETSU 1988-91
- 701 Greg White, MAR 1978-81
- 668 Guilherme Da Luz, FUR 2000-03
- 663 Jason Richards, DAV 2004-08
- 647 Casey Rogers, WCU 1999-02
- 646 Ali Ton, DAV 1995-98
- 7. 645 Josh Sharkey, SAM 2016-pr.**
- 638 Tyson Patterson, APP 1996-00
- 584 Courtney Eldridge, UNCG 1999-02
- 542 Chris Alpert, DAV 1992-96

ACTIVE SoCON CAREER LEADERS

Points scored

- 1,282 Nathan Hoover, Wofford, Sr.
- 1,245 Josh Sharkey, Samford, Sr.
- 1,229 Jordan Lyons, Furman, Sr.
- 1,051 Isaiah Miller, UNCG, Jr.
- 931 Ethan Stair, Mercer, R-Sr.

Points scored per game (min. 800 points)

- 12.51 Isaiah Miller, UNCG, Jr.
- 11.32 Josh Sharkey, Samford, Sr.
- 11.15 Nathan Hoover, Wofford, Sr.
- 10.89 Ross Cummings, Mercer, Sr.
- 10.78 Jordan Lyons, Furman, Sr.

Field-goal percentage (min. 240 made)

- .540 James Dickey, UNCG, Sr.
- .529 Clay Mounce, Furman, Jr.
- .505 Bo Hodges, ETSU, Jr.
- .499 Isaiah Miller, UNCG, Jr.
- .498 Kyryn Galloway, UNCG, Sr.

3-point field goals made

- 245 Nathan Hoover, Wofford, Sr.
- 241 Jordan Lyons, Furman, Sr.
- 173 Ross Cummings, Mercer, Sr.
- 166 Matt Halvorsen, Western Carolina, Jr.
- 142 Kaiden Rice, The Citadel, Jr.

3-point field-goal percentage (min. 120 made)

- .451 Storm Murphy, Wofford, Jr.
- .421 Brandon Austin, Samford, R-Sr.
- .404 Ross Cummings, Mercer, Sr.
- .390 Nathan Hoover, Wofford, Sr.
- .363 Onno Steger, Western Carolina, Sr.

Free-throw percentage (min. 110 made)

- .879 Nathan Hoover, Wofford, Sr.
- .852 Matt Halvorsen, WCU, Jr.
- .854 Myron Gordon, Samford, Sr.
- .801 Djordje Dimitrijevic, Mercer, Sr.
- .801 Ross Cummings, Mercer, Sr.

Rebounds

- 870 James Dickey, UNCG, Sr.
- 478 Ethan Stair, Mercer, R-Sr.
- 453 Jeromy Rodriguez, ETSU, R-Sr.
- 438 Garrett Gilkeson, VMI, Sr.
- 430 Kyryn Galloway, UNCG, Sr.
- 430 Tyler Creamer, VMI, Sr.

Rebounds per game (min. 280 rebounds)

- 10.07 Jeromy Rodriguez, ETSU, R-Sr.
- 9.21 Carlos Dotson, Western Carolina, Jr.
- 7.91 James Dickey, UNCG, Jr.
- 7.72 Robert Allen, Samford, So.
- 5.23 Kaelon Harris, The Citadel, Sr.

Blocked shots

- 198 James Dickey, UNCG, Sr.
- 96 Kyryn Galloway, UNCG, Sr.
- 58 Clay Mounce, Furman, Jr.
- 57 Bo Hodges, ETSU, Jr.
- 44 Robert Allen, Samford, So.

Steals

- 245 Josh Sharkey, Samford, Sr. (7)
- 173 Isaiah Miller, UNCG, Jr.
- 118 Garrett Gilkeson, VMI, Sr.
- 99 Ethan Stair, Mercer, R-Sr.
- 93 Jordan Lyons, Furman, Sr.

Assists

- 645 Josh Sharkey, Samford, Sr. (7)
- 275 Storm Murphy, Wofford, Jr.
- 194 Garrett Gilkeson, VMI, Sr.
- 193 Alex Hunter Furman, Jr.
- 169 Jordan Lyons, Furman, Sr.

Assists per game (min. 150 assists)

- 5.86 Josh Sharkey, Samford, Sr.
- 3.44 Storm Murphy, Wofford, Jr.
- 2.41 Alex Hunter, Furman, Jr.
- 2.00 Isaiah Miller, UNC, Jr.
- 2.00 David Jean-Baptiste, Chattanooga, R-Jr.

(SoCon career rank)

THE SoCON vs. RANKED TEAMS

Wofford's 68-64 win at No. 17 North Carolina on Sunday is the Southern Conference's third road win over a top-25 team in as many seasons and the Terriers' second over a ranked UNC squad in the last three seasons.

Last season, Furman beat No. 8 Villanova and in 2017, Wofford downed then-No. 5 North Carolina. Coincidentally, Villanova and North Carolina were both defending national champions in those games.

Three of the SoCon's nine wins over ranked opponents since 1998 have come within the last two calendar years.

Southern Conference ranked wins since 1997-98

SoCon	Opp.	Score	Date
Wofford	#17 North Carolina	68-64	12/15/19
Furman	#8 Villanova	76-68 (OT)	11/17/18
Wofford	#5 North Carolina	79-75	12/20/17
Col. of Charleston	#21 Baylor	63-59	11/24/12
Davidson	#12 Kansas	80-74	12/19/11
Col. of Charleston	#9 North Carolina	82-79 (OT)	1/4/10
#23 Davidson	#24 Gonzaga	82-76	3/21/08
#23 Davidson	#8 Georgetown	74-70	3/23/08
#23 Davidson	#6 Wisconsin	73-56	3/28/08
Col. of Charleston	#3 North Carolina	66-64	12/5/98

America East (1-0)

12/18 UNCG 54, Vermont 53

American Athletic (0-3)

11/5 East Carolina 80, VMI 68
 11/21 South Florida 69, Wofford 55
 12/2 South Florida 65, Furman 55

ASUN (7-1)

11/11 Mercer 74, Kennesaw State 62
 11/15 Mercer 84, FGCU 68
 11/16 North Alabama 61, Samford 55
 11/21 Western Carolina 96, Jacksonville 94 (2OT)
 11/24 Western Carolina 70, Stetson 64
 12/4 UNCG 72, Kennesaw State 54
 (Fleming Gym; Greensboro, N.C.)
 12/7 VMI 88, Stetson 61
 12/22 Wofford 83, Kennesaw State 70

Atlantic 10 (0-2)

11/26 St. Bonaventure 56, Mercer 51
 12/4 Duquesne 71, VMI 58

Atlantic Coast (1-7)

11/15 Florida State 79, Western Carolina 74
 11/20 Florida State 89, Chattanooga 53
 12/11 Virginia Tech 63, Chattanooga 58
 12/15 NC State 80, UNCG 77
 12/15 Wofford 68, #17 North Carolina 64
 12/19 #4 Duke 86, Wofford 57
 12/21 Virginia Tech 64, VMI 55
 12/22 NC State 83, The Citadel 63

Big 12 (0-2)

11/8 #3 Kansas 74, UNCG 62
 11/19 #4 Kansas 75, ETSU 63

Big East (1-4)

11/6 St. John's 109, Mercer 79
 11/16 Butler 80, Wofford 61
 11/30 UNCG 65, Georgetown 61
 12/18 Xavier 74, Western Carolina 61
 12/21 Georgetown 99, Samford 71

Big Sky (1-2)

11/15 Idaho 68, VMI 67
 (Jonesboro, Ark.)
 11/16 Montana State 67, UNCG 66
 (Fleming Gym; Greensboro, N.C.)
 11/24 ETSU 70, Southern Utah 58

Big South (12-3)

11/5 Furman 70, Gardner-Webb 63
 11/9 UNC Asheville 91, The Citadel 76
 11/9 Western Carolina 71, Gardner-Webb 59
 11/9 Wofford 89, High Point 61
 11/11 Presbyterian 80, VMI 77 (OT)
 11/12 Furman 91, Charleston Southern 47
 11/14 ETSU 61, Winthrop 58
 11/16 Campbell 87, The Citadel 73
 12/7 UNCG 60, Radford 58
 12/7 Western Carolina 78, UNC Asheville 77
 12/7 Wofford 81, Gardner-Webb 77
 12/8 Furman 84, USC Upstate 72
 12/14 Furman 80, Winthrop 73
 (Bon Secours Wellness Arena; Greenville, S.C.)
 12/19 The Citadel 102, Longwood 99 (3OT)
 12/21 Chattanooga 68, UNC Asheville 64
 12/29 VMI at USC Upstate, 2 p.m.

Big Ten (0-1)

11/20 Illinois 85, The Citadel 57

Big West (1-1)

11/17 VMI 89, UC Davis 84 (2OT)
 (Jonesboro, Ark.)
 12/15 Hawaii 94, Samford 73

Colonial (2-1)

11/12 William & Mary 80, Wofford 79
 11/26 Furman 97, Elon 61
 12/16 Mercer 72, UNCW 63

Conference USA (0-2)

11/30 Louisiana Tech 78, Samford 57
 12/22 Florida Atlantic 65, Mercer 50

Horizon (3-0)

11/23 Mercer 72, UIC 68
 12/21 ETSU 80, Cleveland State 55
 12/21 UNCG 67, Northern Kentucky 50
 (Fleming Gym; Greensboro, N.C.)

Metro Atlantic Athletic (2-2)

11/8 Marist 58, VMI 56
 11/19 Samford 70, Manhattan 57
 11/23 The Citadel 79, Marist 75
 12/1 Canisius 76, Mercer 66
 (Boca Raton, Fla.)

Mid-Eastern Athletic (5-0)

11/5 UNCG 83, North Carolina A&T 50
 11/12 Western Carolina 90, North Carolina A&T 64
 11/23 ETSU 98, Delaware State 66
 11/26 Wofford 67, Maryland Eastern Shore 42
 12/2 Wofford 77, North Carolina Central 59

Missouri Valley (1-0)

11/8 Furman 87, Loyola-Chicago 63

Non-Division I (20-0)

11/5 Wofford 86, Erskine 63
 11/6 ETSU 79, Newberry 50
 11/7 Samford 68, Kentucky Wesleyan 42
 11/8 Mercer 84, Columbia International 76
 11/11 UNCG 109, Averett 51
 11/13 Samford 102, UVA-Wise 64
 11/15 Furman 83, Southern Wesleyan 61
 11/20 VMI 96, Christendom 20
 11/22 Furman 90, Columbia International 45
 11/26 The Citadel 90, Brevard 47
 11/26 VMI 98, Goucher 32
 11/27 Western Carolina 78, Bryan 54
 12/3 Samford 97, Auburn-Montgomery 64
 12/7 The Citadel 108, Carver 40
 12/8 Chattanooga 99, Tennessee Wesleyan 51
 12/10 The Citadel 129, Piedmont 83
 12/11 Furman 90, North Greenville 65
 12/11 VMI 78, Ferrum 60
 12/13 Wofford 112, North Greenville 66
 12/15 ETSU 97, Milligan 41
 12/28 Piedmont at Western Carolina, 12 p.m.
 12/28 Milligan at Mercer, 4:30 p.m.
 12/28 William Peace at UNCG, 5 p.m.
 12/29 Cumberland at Chattanooga, 1:30 p.m.
 12/29 Mars Hill at ETSU, 2 p.m.

Ohio Valley (6-3)

11/5 Morehead State 90, Samford 86 (2OT)
 11/5 Eastern Kentucky 79, Chattanooga 68
 11/9 Chattanooga 59, Tennessee State 57
 11/9 ETSU 92, UT Martin 75
 11/11 Belmont 95, Samford 63
 11/15 UNCG 64, Tennessee Tech 30
 (Fleming Gym; Greensboro, N.C.)
 11/19 The Citadel 74, Southeast Missouri 69
 11/30 Chattanooga 63, Jacksonville State 60
 (Niceville, Fla.)

America East.....	1-0
American Athletic.....	0-3
ASUN.....	7-1
Atlantic 10.....	0-2
Atlantic Coast.....	1-7
Big 12.....	0-2
Big East.....	1-4
Big Sky.....	1-2
Big South.....	12-3
Big Ten.....	0-1
Big West.....	1-1
Colonial.....	2-1
Conference USA.....	0-2
Horizon.....	3-0
Metro Atlantic Athletic.....	2-2
Mid-Eastern Athletic.....	5-0
Missouri Valley.....	1-0
Non-Division I.....	20-0
Ohio Valley.....	6-3
Patriot.....	0-1
Southeastern.....	1-7
Southland.....	1-0
Southwestern Athletic.....	1-0
Summit.....	0-2
Sun Belt.....	8-3
Total.....	74-48
Home.....	47-10
Away.....	23-34
Neutral.....	4-3
vs. Top 25.....	1-5

12/21 Western Carolina 89, Tennessee Tech 76

Patriot (0-1)

12/2 Holy Cross 81, Mercer 67
 (Boca Raton, Fla.)

Southeastern (1-7)

11/5 Georgia 91, Western Carolina 72
 11/12 Georgia 95, The Citadel 86
 11/18 Missouri 75, Wofford 56
 11/19 Alabama 81, Furman 73
 11/25 #17 Tennessee 58, Chattanooga 46
 12/5 #14 Auburn 81, Furman 78 (OT)
 12/18 Alabama 105, Samford 87
 (Legacy Arena; Birmingham, Ala.)
 12/18 ETSU 74, LSU 63

Southland (1-0)

12/7 Samford 113, Houston Baptist 90

Southwestern Athletic (1-0)


11/29 Chattanooga 74, Alabama State 56
 (Niceville, Fla.)

Summit (0-2)

11/27 South Dakota State 86, Samford 77
 12/7 North Dakota State 78, ETSU 68

Sun Belt (8-3)

11/12 Chattanooga 74, Troy 68
 11/14 Arkansas State 71, VMI 56
 11/15 Chattanooga 90, South Alabama 72
 11/18 UNCG 55, Appalachian State 41
 11/19 Georgia Southern 98, Mercer 88
 11/23 Samford 72, Troy 60
 11/26 ETSU 78, Appalachian State 69
 11/27 Furman 58, UT Arlington 57
 (Elon, N.C.)
 11/30 ETSU 67, Little Rock 63
 12/7 Georgia State 73, Mercer 61
 12/15 Chattanooga 84, Troy 80 (OT)



The Citadel (6-6, 0-1 SoCon)

N9	UNC ASHEVILLE (ESPN3)	L, 76-91
N12	at Georgia (SEC Network+)	L, 86-95
N16	CAMPBELL (ESPN3)	L, 73-87
N19	at Southeast Missouri (ESPN+)	W, 74-69
N20	at Illinois# (Big Ten Network)	L, 57-85
N23	at Marist (ESPN+)	W, 79-75
N26	BREVARD# (ESPN+)	W, 90-47
D4	*ETSU (ESPN+)	L, 84-96
D7	CARVER (ESPN3)	W, 108-40
D10	PIEDMONT (ESPN3)	W, 129-83
D19	at Longwood (ESPN+)	W, 102-99 (3OT)
D22	at NC State (ACC Network)	L, 63-83
J1	*at Samford (ESPN+)	3 p.m.
J4	*WESTERN CAROLINA (ESPN+)	1 p.m.
J11	*at Wofford (ESPN3)	7 p.m.
J15	*UNCG (ESPN+)	7 p.m.
J18	*at VMI (ESPN+)	1 p.m.
J22	*at Chattanooga (ESPN+)	7 p.m.
J25	*FURMAN (ESPN3)	1 p.m.
J29	*WOFFORD (ESPN+)	7 p.m.
F1	*at Mercer (Nexstar/ESPN3)	4:30 p.m.
F5	*at UNCG (ESPN3)	7 p.m.
F8	*VMI (ESPN+)	1 p.m.
F12	*at ETSU (ESPN+)	7 p.m.
F15	*SAMFORD (Nexstar/ESPN3)	1 p.m.
F19	*CHATTANOOGA (ESPN+)	7 p.m.
F22	*at Western Carolina (ESPN3)	7:30 p.m.
F26	*MERCER (ESPN3)	7 p.m.
F29	*at Furman (Nexstar/ESPN+)	4 p.m.

M6-9 at SoCon Championship (Asheville, N.C.)

- Illinois Classic (campus sites)



ETSU (11-2, 1-0 SoCon)

N6	NEWBERRY (ESPN+)	W, 79-50
N9	at UT Martin (ESPN+)	W, 92-75
N14	WINTHROP (ESPN+)	W, 61-58
N19	at No. 4 Kansas# (ESPN+)	L, 63-75
N23	DELAWARE STATE# (ESPN3)	W, 98-66
N24	SOUTHERN UTAH# (ESPN+)	W, 70-58
N26	APPALACHIAN STATE (ESPN+)	W, 78-69
N30	at Little Rock (ESPN+)	W, 67-63
D4	*at The Citadel (ESPN+)	W, 96-84
D7	at North Dakota State (ESPN+)	L, 68-78
D15	MILLIGAN (ESPN3)	W, 97-41
D18	at LSU (SEC Network)	W, 74-63
D21	CLEVELAND STATE (ESPN3)	W, 80-55
D29	MARS HILL (ESPN3)	2 p.m.
J1	*WOFFORD (ESPN+)	7 p.m.
J4	*at Furman (ESPN3)	4 p.m.
J8	*at UNCG (ESPN+)	7 p.m.
J11	*VMI (Nexstar/ESPN3)	4 p.m.
J15	*SAMFORD (ESPN+)	7 p.m.
J18	*at Western Carolina (Nexstar/ESPN+)	7 p.m.
J25	*CHATTANOOGA (ESPN+)	4 p.m.
J29	*MERCER (ESPN+)	7 p.m.
F1	*UNCG (ESPN+)	4 p.m.
F5	*at Chattanooga (ESPN+)	7 p.m.
F8	*at Mercer (ESPN+)	4:30 p.m.
F12	*THE CITADEL (ESPN+)	7 p.m.
F15	*at VMI (ESPN+)	1 p.m.
F19	*FURMAN (ESPN+)	7 p.m.
F22	*at Samford (ESPN+)	3 p.m.
F26	*at Wofford (ESPN+)	7 p.m.
F29	*WESTERN CAROLINA (ESPN+)	4 p.m.

M6-9 at SoCon Championship (Asheville, N.C.)

- Maui Jim Maui Invitational (campus sites)



Furman (11-3, 1-0 SoCon)

N5	at Gardner-Webb (ESPN+)	W, 70-63
N8	LOYOLA CHICAGO (ESPN3)	W, 87-63
N12	at Charleston Southern (ESPN+)	W, 91-47
N15	SOUTHERN WESLEYAN# (ESPN3)	W, 83-61
N19	at Alabama# (SEC Network+)	L, 73-81
N22	COLUMBIA INTERNATIONAL (ESPN3)	W, 90-45
N26	at Elon# (FloHoops)	W, 97-61
N27	vs. UT Arlington^	W, 58-57
D2	at South Florida (ESPN3)	L, 55-65
D5	at No. 14 Auburn (SEC Network)	L, 78-81 (OT)
D8	USC UPSTATE (ESPN+)	W, 84-72
D11	NORTH GREENVILLE (ESPN3)	W, 90-65
D14	WINTHROP& (ESPN+)	W, 80-73
D20	*at Mercer (ESPN3)	W, 64-62
J1	*at VMI (ESPN+)	1 p.m.
J4	*ETSU (ESPN3)	4 p.m.
J8	*at Chattanooga (ESPN+)	7 p.m.
J11	*UNCG& (ESPN3)	7 p.m.
J15	*WESTERN CAROLINA (ESPN+)	7 p.m.
J17	*at Wofford (ESPN3)	7 p.m.
J22	*SAMFORD (ESPN+)	7 p.m.
J25	*at The Citadel (ESPN3)	1 p.m.
J29	*VMI (ESPN+)	7 p.m.
F5	*MERCER (ESPN+)	7 p.m.
F8	*at Western Carolina (ESPN+)	2 p.m.
F12	*at Samford (ESPN+)	7:30 p.m.
F15	*CHATTANOOGA (ESPN3)	4 p.m.
F19	*at ETSU (ESPN+)	7 p.m.
F22	*WOFFORD& (Nexstar/ESPN+)	12 p.m.
F26	*at UNCG (ESPN+)	7 p.m.
F29	*THE CITADEL (Nexstar/ESPN+)	4 p.m.

M6-9 at SoCon Championship (Asheville, N.C.)

- Bad Boy Mowers Battle 4 Atlantis (campus sites)
 ^ - Bad Boy Mowers Battle 4 Atlantis (Elon, N.C.)
 & - Bon Secours Wellness Arena (Greenville, S.C.)



Mercer (5-8, 0-1 SoCon)

N6	at St. John's (FS1)	L, 79-109
N8	COLUMBIA INTERNATIONAL (ESPN3)	W, 84-76
N11	KENNESAW STATE (ESPN+)	W, 74-62
N15	FGCU (ESPN3)	W, 84-68
N19	at Georgia Southern (ESPN+)	L, 88-98
N23	at UIC# (ESPN+)	W, 72-68
N26	at St. Bonaventure# (ESPN+)	L, 51-56
D1	vs. Canisius^ (CUSA.TV)	L, 66-76
D2	vs. Holy Cross^ (CUSA.TV)	L, 67-81
D7	GEORGIA STATE (ESPN+)	L, 61-73
D16	at UNCW (FloHoops)	W, 72-63
D20	*FURMAN (ESPN3)	L, 62-64
D22	FLORIDA ATLANTIC (ESPN+)	L, 50-65
D28	MILLIGAN (ESPN3)	4:30 p.m.
J1	*at UNCG (ESPN+)	7 p.m.
J4	*CHATTANOOGA (ESPN3)	4:30 p.m.
J11	*at Western Carolina (ESPN+)	5 p.m.
J15	*VMI (ESPN+)	7 p.m.
J18	*at Samford (ESPN3)	3 p.m.
J22	*WESTERN CAROLINA (ESPN+)	7 p.m.
J25	*at VMI (Nexstar/ESPN3)	1 p.m.
J29	*at ETSU (ESPN+)	7 p.m.
F1	*THE CITADEL (Nexstar/ESPN3)	4:30 p.m.
F5	*at Furman (ESPN+)	7 p.m.
F8	*ETSU (ESPN+)	4:30 p.m.
F12	*at Wofford (ESPN+)	7 p.m.
F15	*UNCG (ESPN3)	7 p.m.
F19	*SAMFORD (ESPN+)	7 p.m.
F22	*at Chattanooga (ESPN3)	4:30 p.m.
F26	*at The Citadel (ESPN3)	7 p.m.
F29	*WOFFORD (ESPN+)	4:30 p.m.

M6-9 at SoCon Championship (Asheville, N.C.)

- Boca Raton Beach Classic (campus sites)
 ^ - Boca Raton Beach Classic (Boca Raton, Fla.)




UNC Greensboro (10-3, 1-0 SoCon)

N5	North Carolina A&T (ESPN3)	W, 83-50
N8	at No. 3 Kansas (ESPN3)	L, 62-74
N11	AVERETT# (ESPN+)	W, 109-51
N15	TENNESSEE TECH#^ (ESPN3)	W, 64-30
N16	MONTANA STATE#^ (ESPN3)	L, 66-67
N18	APPALACHIAN STATE# (ESPN+)	W, 55-41
N24	*VMI (ESPN+)	W, 74-63
N30	at Georgetown (FS2)	W, 65-61
D4	KENNESAW STATE^ (ESPN+)	W, 72-54
D7	at Radford (ESPN+)	W, 60-58
D15	NC STATE (ESPN+)	L, 77-80
D18	at Vermont (ESPN+)	W, 54-53
D21	NORTHERN KENTUCKY^ (ESPN+)	W, 67-50
D28	WILLIAM PEACE (ESPN3)	5 p.m.
J1	*MERCER (ESPN+)	7 p.m.
J4	*at Wofford (Nexstar/ESPN+)	7 p.m.
J8	*ETSU (ESPN+)	7 p.m.
J11	*at Furman& (ESPN3)	7 p.m.
J15	*at The Citadel (ESPN+)	7 p.m.
J18	*CHATTANOOGA (ESPN+)	7 p.m.
J25	*at Samford (ESPN3)	3 p.m.
J29	*at Western Carolina (ESPN+)	7 p.m.
F1	*at ETSU (ESPN+)	4 p.m.
F5	*THE CITADEL (ESPN3)	7 p.m.
F9	*SAMFORD (ESPN+)	1 p.m.
F12	*WESTERN CAROLINA (ESPN+)	7 p.m.
F15	*at Mercer (ESPN3)	7 p.m.
F19	*WOFFORD (ESPN+)	7 p.m.
F22	*at VMI (ESPN+)	1 p.m.
F26	*FURMAN (ESPN+)	7 p.m.
F29	*at Chattanooga (ESPN+)	4:30 p.m.

M6-9 at SoCon Championship (Asheville, N.C.)

- Spartan Invitational
 ^ - Fleming Gymnasium (Greensboro, N.C.)
 & - Bon Secours Wellness Arena (Greenville, S.C.)




Samford (6-8, 0-0 SoCon)

N5	at Morehead State (ESPN+)	L, 86-90 (2OT)
N7	KENTUCKY WESLEYAN (ESPN+)	W, 68-42
N11	at Belmont (ESPN+)	L, 63-95
N13	UVA-WISE (ESPN3)	W, 102-64
N16	at North Alabama (ESPN+)	L, 55-61
N19	MANHATTAN (ESPN+)	W, 70-57
N23	TROY (ESPN3)	W, 72-60
N27	at South Dakota State (ESPN3)	L, 77-86
N30	at Louisiana Tech (CUSA.TV)	L, 57-78
D3	AUBURN-MONTGOMERY (ESPN3)	W, 97-64
D7	at Houston Baptist	W, 113-90
D15	at Hawaii (Spectrum Sports)	L, 73-94
D18	ALABAMA# (ESPN+)	L, 87-105
D21	at Georgetown (FS1)	L, 71-99
J1	*THE CITADEL (ESPN+)	3 p.m.
J4	*at VMI (ESPN+)	1 p.m.
J8	*WOFFORD (ESPN+)	7:30 p.m.
J11	*at Chattanooga (ESPN3)	2 p.m.
J15	*at ETSU (ESPN+)	7 p.m.
J18	*MERCER (ESPN3)	3 p.m.
J22	*at Furman (ESPN+)	7 p.m.
J25	*UNCG (ESPN3)	3 p.m.
J29	*CHATTANOOGA (ESPN+)	7:30 p.m.
F1	*at Wofford (ESPN3)	7 p.m.
F5	*WESTERN CAROLINA (ESPN3)	7:30 p.m.
F9	*at UNCG (ESPN+)	1 p.m.
F12	*FURMAN (ESPN+)	7:30 p.m.
F15	*at The Citadel (Nexstar/ESPN3)	1 p.m.
F19	*at Mercer (ESPN+)	7 p.m.
F22	*ETSU (ESPN+)	3 p.m.
F26	*at Western Carolina (ESPN+)	7 p.m.
F29	*VMI (ESPN3)	5 p.m.

M6-9 at SoCon Championship (Asheville, N.C.)


- Legacy Arena at Birmingham-Jefferson Convention Complex (Birmingham, Ala.)



Chattanooga
(8-5, 0-1 SoCon)

N5	at Eastern Kentucky (ESPN+)	L, 68-79
N9	TENNESSEE STATE (SDN)	W, 59-57
N12	at Troy (ESPN+)	W, 74-68
N15	SOUTH ALABAMA (SDN)	W, 90-72
N20	at Florida State# (Fox Sports South/ACCNE)	L, 53-89
N25	at No. 17 Tennessee# (SEC Network)	L, 46-58
N29	vs. Alabama State^ (EmeraldCoast.TV)	W, 74-56
N30	vs. Jacksonville State^ (EmeraldCoast.TV)	W, 63-60
D3	*at Western Carolina (ESPN3)	L, 77-87
D8	TENNESSEE WESLEYAN (ESPN3)	W, 99-51
D11	at Virginia Tech (ACC Network)	L, 58-63
D15	TROY (ESPN+)	W, 84-80 (OT)
D21	at UNC Asheville (ESPN+)	W, 68-64
D29	CUMBERLAND (ESPN3)	1:30 p.m.
J4	*at Mercer (ESPN3)	4:30 p.m.
J8	*FURMAN (ESPN+)	7 p.m.
J11	*SAMFORD (ESPN3)	2 p.m.
J15	*WOFFORD (ESPN+)	7 p.m.
J18	*at UNCG (ESPN+)	7 p.m.
J22	*THE CITADEL (ESPN+)	7 p.m.
J25	*at ETSU (ESPN+)	4 p.m.
J29	*at Samford (ESPN+)	7:30 p.m.
F1	*WESTERN CAROLINA (ESPN3)	2 p.m.
F5	*ETSU (ESPN+)	7 p.m.
F8	*at Wofford (Nexstar/ESPN+)	7 p.m.
F12	*VMI (ESPN+)	7 p.m.
F15	*at Furman (ESPN3)	4 p.m.
F19	*at The Citadel (ESPN+)	7 p.m.
F22	*MERCER (ESPN3)	4:30 p.m.
F26	*at VMI (ESPN+)	7 p.m.
F29	*UNCG (ESPN+)	4:30 p.m.
M6-9	at SoCon Championship (Asheville, N.C.)	


- Emerald Coast Classic (campus sites)
^ - Emerald Coast Classic (Niceville, Fla.)



VMI
(5-8, 0-1 SoCon)


N5	at East Carolina (ESPN3)	L, 68-80
N8	MARIST (ESPN3)	L, 56-58
N11	PRESBYTERIAN (ESPN+)	L, 77-80 (OT)
N14	at Arkansas State# (ESPN+)	L, 56-71
N15	vs. Idaho^	L, 67-68*
N17	vs. UC Davis^	W, 89-84 (2OT)
N20	CHRISTENDOM# (ESPN3)	W, 96-20
N24	*at UNCG (ESPN+)	L, 63-74
N26	GOUCHER (ESPN3)	W, 98-32
D4	at Duquesne (ESPN+)	L, 58-71
D7	STETSON (ESPN+)	W, 88-61
D11	FERRUM (ESPN3)	W, 78-60
D21	at Virginia Tech (ACC Network)	L, 53-64
D29	at USC Upstate (ESPN+)	2 p.m.
J1	*FURMAN (ESPN+)	1 p.m.
J4	*SAMFORD (ESPN+)	1 p.m.
J8	*WESTERN CAROLINA (ESPN3)	7 p.m.
J11	*at ETSU (Nexstar/ESPN3)	4 p.m.
J15	*at Mercer (ESPN+)	7 p.m.
J18	*THE CITADEL (ESPN+)	1 p.m.
J22	*at Wofford (ESPN+)	7 p.m.
J25	*MERCER (Nexstar/ESPN3)	1 p.m.
J29	*at Furman (ESPN+)	7 p.m.
F5	*WOFFORD (ESPN+)	7 p.m.
F8	*at The Citadel (ESPN+)	1 p.m.
F12	*at Chattanooga (ESPN+)	7 p.m.
F15	*ETSU (ESPN+)	1 p.m.
F19	*at Western Carolina (ESPN+)	7 p.m.
F22	*UNCG (ESPN+)	1 p.m.
F26	*CHATTANOOGA (ESPN+)	7 p.m.
F29	*at Samford (ESPN3)	5 p.m.
M6-9	at SoCon Championship (Asheville, N.C.)	

- Red Wolves Classic (campus sites)
^ - Red Wolves Classic (Jonesboro, Ark.)



Western Carolina
(8-3, 1-0 SoCon)

N5	at Georgia (SEC Network+)	L, 72-91
N9	GARDNER-WEBB (ESPN3)	W, 71-59
N12	NORTH CAROLINA A&T (ESPN+)	W, 90-64
N15	at Florida State (Fox Sports South/ACCNE)	L, 74-79
N21	at Jacksonville (ESPN+)	W, 96-94 (2OT)
N24	at Stetson (ESPN+)	W, 70-64
N27	BRYAN (SDN)	W, 78-54
D3	*CHATTANOOGA (ESPN3)	W, 87-77
D7	UNC ASHEVILLE (Nexstar/ESPN3)	W, 78-77
D18	at Xavier (FS1)	L, 61-74
D21	at Tennessee Tech (ESPN+)	W, 89-76
D28	PIEDMONT (SDN)	12 p.m.
J4	*at The Citadel (ESPN+)	1 p.m.
J8	*at VMI (ESPN3)	7 p.m.
J11	*MERCER (ESPN+)	5 p.m.
J15	*at Furman (ESPN+)	7 p.m.
J18	*ETSU (Nexstar/ESPN+)	7 p.m.
J22	*at Mercer (ESPN+)	7 p.m.
J25	*WOFFORD (ESPN3)	7 p.m.
J29	*UNCG (ESPN+)	7 p.m.
F1	*at Chattanooga (ESPN3)	2 p.m.
F5	*at Samford (ESPN3)	7:30 p.m.
F8	*FURMAN (ESPN+)	2 p.m.
F12	*at UNCG (ESPN+)	7 p.m.
F15	*at Wofford (ESPN+)	7 p.m.
F19	*VMI (ESPN+)	7 p.m.
F22	*THE CITADEL (ESPN3)	7:30 p.m.
F26	*SAMFORD (ESPN+)	7 p.m.
F29	*at ETSU (ESPN+)	4 p.m.
M6-9	at SoCon Championship (Asheville, N.C.)	



Wofford
(8-5, 0-0 SoCon)

N5	ERSKINE (ESPN3)	W, 86-63
N9	HIGH POINT (SDN)	W, 89-61
N12	WILLIAM & MARY (ESPN+)	L, 79-80
N16	at Butler# (FS2)	L, 61-80
N18	at Missouri# (SEC Network+)	L, 56-75
N21	at South Florida (ESPN3)	L, 55-69
N26	at Maryland Eastern Shore#	W, 67-42
D2	NORTH CAROLINA CENTRAL (ESPN+)	W, 77-59
D7	GARDNER-WEBB (ESPN3)	W, 81-77
D13	NORTH GREENVILLE (ESPN3)	W, 112-66
D15	at No. 17 North Carolina (ACC Network)	W, 68-64
D19	at No. 4 Duke (ESPN2)	L, 57-86
D22	at Kennesaw State (ESPN+)	W, 83-70
J1	*at ETSU (ESPN+)	7 p.m.
J4	*UNCG (Nexstar/ESPN+)	7 p.m.
J8	*at Samford (ESPN+)	7:30 p.m.
J11	*THE CITADEL (ESPN3)	7 p.m.
J15	*at Chattanooga (ESPN+)	7 p.m.
J17	*FURMAN (ESPN+)	7 p.m.
J22	*VMI (ESPN+)	7 p.m.
J25	*at Western Carolina (ESPN3)	7 p.m.
J29	*at The Citadel (ESPN+)	7 p.m.
F1	*SAMFORD (ESPN3)	7 p.m.
F5	*at VMI (ESPN+)	7 p.m.
F8	*CHATTANOOGA (Nexstar/ESPN+)	7 p.m.
F12	*MERCER (ESPN+)	7 p.m.
F15	*WESTERN CAROLINA (ESPN+)	7 p.m.
F19	*at UNCG (ESPN+)	7 p.m.
F22	*at Furman& (Nexstar/ESPN+)	12 p.m.
F26	*ETSU (ESPN+)	7 p.m.
F29	*at Mercer (ESPN+)	4:30 p.m.
M6-9	at SoCon Championship (Asheville, N.C.)	

- Hall of Fame Classic (campus sites)
& - Bon Secours Wellness Arena (Greenville, S.C.)

**Southern Conference men's basketball
media relations information**

<p>The Citadel (CitadelSports.com) Milledge Austin (maustin7@citadel.edu) Office: 843-953-6567</p> <p>ETSU (ETSUBucs.com) Kevin Brown (brownk@etsu.edu) Office: 423-439-5263</p> <p>Furman (FurmanPaladins.com) Jordan Caskey (jordan.caskey@furman.edu) Office: 864-294-3065</p> <p>Mercer (MercerBears.com) Travis Rae (rae_tj@mercer.edu) Office: 478-301-5219</p> <p>UNCG (UNCGSpartans.com) Mark Pinkerton (mdpinker@uncg.edu) Office: 757-812-1926</p> <p>Samford (SamfordSports.com) Joey Mullins (jimmulli1@samford.edu) Office: 205-726-2799</p>	<p>Chattanooga (GoMocs.com) Jim Horten (jameshorten@utc.edu) Office: 423-425-2350</p> <p>VMI (VMIKeydets.com) Wade Branner (brannerwh@vmi.edu) Office: 540-464-7515</p> <p>Western Carolina (CatamountSports.com) Steven Grandy (sgrandy@email.wcu.edu) Office: 828-227-2655</p> <p>Wofford (WoffordTerriers.com) Phil Marcello (marcellopr@wofford.edu) Office: 864-597-4092</p> <p>Southern Conference (SoConSports.com) Phil Perry (pperry@socon.org) Office: 864-591-5100 // Cell: 864-525-5174</p>
---	--

2019-20 Southern Conference
CONFERENCE BASKETBALL STATISTICS
Through games of Dec 27, 2019 (All games)

SCORING OFFENSE	G	W-L	Pts	Avg/G
1. The Citadel	12	6-6	1021	85.1
2. Western Carolina	11	8-3	866	78.7
3. ETSU	13	11-2	1023	78.7
4. Furman	14	11-3	1100	78.6
5. Samford	14	6-8	1091	77.9
6. Wofford	13	8-5	971	74.7
7. VMI	13	5-8	949	73.0
8. Chattanooga	13	8-5	913	70.2
9. Mercer	13	5-8	910	70.0
10. UNC Greensboro	13	10-3	908	69.8

SCORING DEFENSE	G	Pts	Avg/G
1. UNC Greensboro	13	732	56.3
2. VMI	13	823	63.3
3. Furman	14	896	64.0
4. ETSU	13	835	64.2
5. Chattanooga	13	884	68.0
6. Wofford	13	892	68.6
7. Western Carolina	11	809	73.5
8. Mercer	13	959	73.8
9. Samford	14	1085	77.5
10. The Citadel	12	950	79.2

SCORING MARGIN	G	Offense	Defense	Margin
1. Furman	14	78.6	64.0	+14.6
2. ETSU	13	78.7	64.2	+14.5
3. UNC Greensboro	13	69.8	56.3	+13.5
4. VMI	13	73.0	63.3	+9.7
5. Wofford	13	74.7	68.6	+6.1
6. The Citadel	12	85.1	79.2	+5.9
7. Western Carolina	11	78.7	73.5	+5.2
8. Chattanooga	13	70.2	68.0	+2.2
9. Samford	14	77.9	77.5	+0.4
10. Mercer	13	70.0	73.8	-3.8

FREE THROW PCT	G	FTM	FTA	Pct.
1. Wofford	13	144	187	.770
2. VMI	13	127	173	.734
3. Furman	14	154	217	.710
4. Mercer	13	157	223	.704
5. Western Carolina	11	162	231	.701
6. The Citadel	12	161	230	.700
7. ETSU	13	191	277	.690
8. Samford	14	191	281	.680
9. Chattanooga	13	137	202	.678
10. UNC Greensboro	13	113	188	.601

FIELD GOAL PERCENTAGE	G	FGM	FGA	Pct.
1. ETSU	13	361	748	.483
2. Furman	14	403	845	.477
3. Wofford	13	342	739	.463
4. Samford	14	399	868	.460
5. Western Carolina	11	298	649	.459
6. The Citadel	12	365	798	.457
7. VMI	13	337	767	.439
8. Chattanooga	13	333	773	.431
9. Mercer	13	331	777	.426
10. UNC Greensboro	13	340	800	.425

FIELD GOAL PCT DEFENSE	G	FGM	FGA	Pct.
1. UNC Greensboro	13	253	643	.393
2. ETSU	13	299	716	.418
3. VMI	13	300	707	.424
4. Samford	14	394	920	.428
5. Furman	14	340	791	.430
6. The Citadel	12	351	807	.435
7. Chattanooga	13	322	728	.442
8. Western Carolina	11	293	662	.443
9. Mercer	13	341	763	.447
10. Wofford	13	317	697	.455

3-POINT FG PCT	G	3FGM	3FGA	Pct.
1. Wofford	13	143	365	.392
2. VMI	13	148	395	.375
3. ETSU	13	110	300	.367
4. Samford	14	102	280	.364
5. Furman	14	140	389	.360
6. The Citadel	12	130	362	.359
7. Western Carolina	11	108	301	.359
8. Mercer	13	91	264	.345
9. Chattanooga	13	110	320	.344
10. UNC Greensboro	13	115	363	.317

3-POINT FG PCT DEFENSE	G	3FGM	3FGA	Pct.
1. ETSU	13	73	257	.284
2. Furman	14	89	303	.294
3. The Citadel	12	100	335	.299
4. Western Carolina	11	71	237	.300
5. Samford	14	120	395	.304
6. Chattanooga	13	82	252	.325
7. VMI	13	83	253	.328
8. UNC Greensboro	13	83	252	.329
9. Mercer	13	100	289	.346
10. Wofford	13	94	263	.357

REBOUNDING OFFENSE	G	Rebounds	Avg/G
1. Samford	14	544	38.9
2. The Citadel	12	466	38.8
3. UNC Greensboro	13	490	37.7
4. Western Carolina	11	414	37.6
5. ETSU	13	483	37.2
6. Mercer	13	471	36.2
7. VMI	13	457	35.2
8. Chattanooga	13	456	35.1
9. Furman	14	455	32.5
10. Wofford	13	384	29.5

REBOUNDING DEFENSE	G	Rebounds	Avg/G
1. ETSU	13	401	30.8
2. Wofford	13	406	31.2
3. Mercer	13	430	33.1
4. Western Carolina	11	368	33.5
5. UNC Greensboro	13	436	33.5
6. VMI	13	448	34.5
7. Furman	14	488	34.9
8. Chattanooga	13	460	35.4
9. The Citadel	12	459	38.2
10. Samford	14	554	39.6

2019-20 Southern Conference
CONFERENCE BASKETBALL STATISTICS
Through games of Dec 27, 2019 (All games)

REBOUNDING MARGIN	G	Team	Avg.	Opp.	Avg.	Margin
1.	ETSU	13	483	37.2	401	30.8 +6.3
2.	Western Carolina	11	414	37.6	368	33.5 +4.2
3.	UNC Greensboro	13	490	37.7	436	33.5 +4.2
4.	Mercer	13	471	36.2	430	33.1 +3.2
5.	VMI	13	457	35.2	448	34.5 +0.7
6.	The Citadel	12	466	38.8	459	38.2 +0.6
7.	Chattanooga	13	456	35.1	460	35.4 -0.3
8.	Samford	14	544	38.9	554	39.6 -0.7
9.	Wofford	13	384	29.5	406	31.2 -1.7
10.	Furman	14	455	32.5	488	34.9 -2.4

BLOCKED SHOTS	G	No.	Avg/G
1.	UNC Greensboro	13	64 4.9
2.	ETSU	13	60 4.6
3.	Samford	14	42 3.0
4.	Furman	14	40 2.9
5.	VMI	13	37 2.8
6.	Wofford	13	36 2.8
7.	The Citadel	12	27 2.3
8.	Mercer	13	29 2.2
9.	Western Carolina	11	21 1.9
10.	Chattanooga	13	20 1.5

ASSISTS	G	No.	Avg/G
1.	The Citadel	12	208 17.3
2.	VMI	13	217 16.7
3.	Furman	14	216 15.4
4.	ETSU	13	191 14.7
	Mercer	13	191 14.7
6.	Wofford	13	187 14.4
7.	Chattanooga	13	180 13.8
8.	Western Carolina	11	152 13.8
9.	Samford	14	193 13.8
10.	UNC Greensboro	13	173 13.3

STEALS	G	No.	Avg/G
1.	Furman	14	123 8.8
2.	ETSU	13	110 8.5
3.	The Citadel	12	98 8.2
4.	VMI	13	105 8.1
5.	UNC Greensboro	13	99 7.6
6.	Samford	14	106 7.6
7.	Mercer	13	89 6.8
8.	Wofford	13	80 6.2
9.	Western Carolina	11	59 5.4
10.	Chattanooga	13	65 5.0

TURNOVER MARGIN	G	Team	Avg.	Opp.	Avg.	Margin
1.	UNC Greensboro	13	145	11.2	226	17.4 +6.2
2.	Furman	14	154	11.0	241	17.2 +6.2
3.	VMI	13	155	11.9	191	14.7 +2.8
4.	ETSU	13	170	13.1	205	15.8 +2.7
5.	Wofford	13	146	11.2	170	13.1 +1.8
6.	Chattanooga	13	165	12.7	186	14.3 +1.6
7.	The Citadel	12	184	15.3	195	16.3 +0.9
8.	Western Carolina	11	166	15.1	161	14.6 -0.5
9.	Samford	14	234	16.7	219	15.6 -1.1
10.	Mercer	13	193	14.8	173	13.3 -1.5

ASSIST/TURNOVER RATIO	G	Ast.	Avg.	T/O	Avg.	Ratio
1.	Furman	14	216	15.4	154	11.0 1.4
2.	VMI	13	217	16.7	155	11.9 1.4
3.	Wofford	13	187	14.4	146	11.2 1.3
4.	UNC Greensboro	13	173	13.3	145	11.2 1.2
5.	The Citadel	12	208	17.3	184	15.3 1.1
6.	ETSU	13	191	14.7	170	13.1 1.1
7.	Chattanooga	13	180	13.8	165	12.7 1.1
8.	Mercer	13	191	14.7	193	14.8 1.0
9.	Western Carolina	11	152	13.8	166	15.1 0.9
10.	Samford	14	193	13.8	234	16.7 0.8

OFFENSIVE REBOUNDS	G	No.	Avg/G
1.	UNC Greensboro	13	172 13.2
2.	ETSU	13	154 11.8
3.	Mercer	13	147 11.3
4.	Samford	14	157 11.2
5.	Western Carolina	11	121 11.0
6.	The Citadel	12	125 10.4
7.	Chattanooga	13	134 10.3
8.	VMI	13	132 10.2
9.	Furman	14	117 8.4
10.	Wofford	13	108 8.3

DEFENSIVE REBOUNDS	G	No.	Avg/G
1.	The Citadel	12	341 28.4
2.	Samford	14	387 27.6
3.	Western Carolina	11	293 26.6
4.	ETSU	13	329 25.3
5.	VMI	13	325 25.0
6.	Mercer	13	324 24.9
7.	Chattanooga	13	322 24.8
8.	UNC Greensboro	13	318 24.5
9.	Furman	14	338 24.1
10.	Wofford	13	276 21.2

DEFENSIVE REB PCT.	G	D-Reb	Opp. OR	D-Reb%
1.	UNC Greensboro	13	318	112 .740
2.	Western Carolina	11	293	107 .733
3.	Chattanooga	13	322	120 .729
4.	Mercer	13	324	123 .725
5.	ETSU	13	329	126 .723
6.	The Citadel	12	341	131 .722
7.	VMI	13	325	127 .719
8.	Furman	14	338	136 .713
9.	Wofford	13	276	115 .706
10.	Samford	14	387	189 .672

OFFENSIVE REB PCT.	G	O-Reb	Opp. DR	O-Reb%
1.	ETSU	13	154	275 .359
2.	UNC Greensboro	13	172	324 .347
3.	Mercer	13	147	307 .324
4.	Western Carolina	11	121	261 .317
5.	Samford	14	157	365 .301
6.	VMI	13	132	321 .291
7.	Chattanooga	13	134	340 .283
8.	The Citadel	12	125	328 .276
9.	Wofford	13	108	291 .271
10.	Furman	14	117	352 .249

2019-20 Southern Conference
CONFERENCE BASKETBALL STATISTICS
Through games of Dec 27, 2019 (All games)

3-POINT FG MADE	G	No.	Avg/G
1. VMI	13	148	11.4
2. Wofford	13	143	11.0
3. The Citadel	12	130	10.8
4. Furman	14	140	10.0
5. Western Carolina	11	108	9.8
6. UNC Greensboro	13	115	8.8
7. ETSU	13	110	8.5
Chattanooga	13	110	8.5
9. Samford	14	102	7.3
10. Mercer	13	91	7.0

2019-20 Southern Conference
CONFERENCE BASKETBALL STATISTICS
Through games of Dec 27, 2019 (All games)

Team	Conference	Pct.	PF	PA	Overall	Pct.	PF	PA	Current unbeaten streak
ETSU	1-0	1.000	96.0	84.0	11-2	.846	78.7	64.2	Furman -- 4
Furman	1-0	1.000	64.0	62.0	11-3	.786	78.6	64.0	ETSU -- 3
UNC Greensboro	1-0	1.000	74.0	63.0	10-3	.769	69.8	56.3	Chattanooga -- 2
Western Carolina	1-0	1.000	87.0	77.0	8-3	.727	78.7	73.5	UNC Greensboro -- 2
Chattanooga	0-1	.000	77.0	87.0	8-5	.615	70.2	68.0	Western Carolina -- 1
The Citadel	0-1	.000	84.0	96.0	6-6	.500	85.1	79.2	Wofford -- 1
VMI	0-1	.000	63.0	74.0	5-8	.385	73.0	63.3	
Mercer	0-1	.000	62.0	64.0	5-8	.385	70.0	73.8	
Wofford	0-0	.000	0.0	0.0	8-5	.615	74.7	68.6	
Samford	0-0	.000	0.0	0.0	6-8	.429	77.9	77.5	

TEAM SUMMARIES	G	PF-PA	Avg score	Margin	FG-FGA	Pct.	3FG-FGA	Pct.	FT-FTA	Pct.	RebF	RebA	Margin
Chattanooga	13	913-884	70.2-68.0	+2.2	333-773	.431	110-320	.344	137-202	.678	456	460	-0.3
ETSU	13	1023-835	78.7-64.2	+14.5	361-748	.483	110-300	.367	191-277	.690	483	401	+6.3
Furman	14	1100-896	78.6-64.0	+14.6	403-845	.477	140-389	.360	154-217	.710	455	488	-2.4
Mercer	13	910-959	70.0-73.8	-3.8	331-777	.426	91-264	.345	157-223	.704	471	430	+3.2
Samford	14	1091-1085	77.9-77.5	+0.4	399-868	.460	102-280	.364	191-281	.680	544	554	-0.7
The Citadel	12	1021-950	85.1-79.2	+5.9	365-798	.457	130-362	.359	161-230	.700	466	459	+0.6
UNC Greensboro	13	908-732	69.8-56.3	+13.5	340-800	.425	115-363	.317	113-188	.601	490	436	+4.2
VMI	13	949-823	73.0-63.3	+9.7	337-767	.439	148-395	.375	127-173	.734	457	448	+0.7
Western Carolina	11	866-809	78.7-73.5	+5.2	298-649	.459	108-301	.359	162-231	.701	414	368	+4.2
Wofford	13	971-892	74.7-68.6	+6.1	342-739	.463	143-365	.392	144-187	.770	384	406	-1.7

ATTENDANCE	Home	Average	Away	Average	Neutral	Average	Total	Average
Chattanooga	4-9767	2442	7-42721	6103	2-345	172	13-52833	4064
ETSU	7-28403	4058	6-30450	5075	0-0	0	13-58853	4527
Furman	6-12293	2049	7-27225	3889	1-0	0	14-39518	2823
Mercer	6-13681	2280	5-11692	2338	2-0	0	13-25373	1952
Samford	6-8446	1408	8-20185	2523	0-0	0	14-28631	2045
The Citadel	6-3519	586	6-37632	6272	0-0	0	12-41151	3429
UNC Greensboro	9-31026	3447	4-27685	6921	0-0	0	13-58711	4516
VMI	6-7363	1227	5-16525	3305	2-204	102	13-24092	1853
Western Carolina	5-8057	1611	6-30797	5133	0-0	0	11-38854	3532
Wofford	6-8049	1342	7-35797	5114	0-0	0	13-43846	3373
Totals	61-130604	2141	61-280709	4602	7-549	78	129-411862	3193

2019-20 Southern Conference
INDIVIDUAL BASKETBALL STATISTICS
Through games of Dec 27, 2019 (All games)

To be ranked, a player must appear in at least 75.0% of their team's games.

SCORING							REBOUNDING						
	Cl	G	FG	3FG	FT	Pts Avg/G		Cl	G	Off	Def	Total	Avg/G
1. Mason Faulkner-WCU	Jr	11	60	26	62	208 18.9	1. Ethan Stair-MER	Sr	13	24	101	125	9.6
2. Josh Sharkey-SAM	Sr	11	58	11	66	193 17.5	2. Carlos Dotson-WCU	Sr	11	29	65	94	8.5
3. Ethan Stair-MER	Sr	13	79	31	38	227 17.5	3. James Dickey-UNCG	Sr	13	37	70	107	8.2
4. Isaiah Miller-UNCG	Jr	13	88	10	24	210 16.2	4. Kaelon Harris-CIT	Sr	12	25	71	96	8.0
5. Jordan Lyons-FUR	Sr	14	71	30	52	224 16.0	5. Jeromy Rodriguez-ETSU	Sr	12	34	58	92	7.7
6. Brandon Austin-SAM	Sr	14	77	38	20	212 15.1	6. Clay Mounce-FUR	Jr	14	28	70	98	7.0
7. Kaiden Rice-CIT	Jr	12	64	39	13	180 15.0	7. Jalen Dupree-SAM	Sr	14	36	60	96	6.9
8. Storm Murphy-WOF	Jr	12	63	32	19	177 14.8	8. Robert Allen-SAM	So	13	29	53	82	6.3
9. Noah Gurley-FUR	So	14	78	11	38	205 14.6	9. Eddie Davis III-CIT	Sr	12	23	51	74	6.2
10. Matt Ryan-UTC	Sr	13	64	33	29	190 14.6	10. Chevez Goodwin-WOF	Jr	13	34	46	80	6.2
11. Djordje Dimitrijevic-MER	Sr	13	58	23	49	188 14.5	11. Bo Hodges-ETSU	Jr	13	25	52	77	5.9
12. Tray Boyd III-ETSU	Sr	13	66	32	22	186 14.3	12. Mason Faulkner-WCU	Jr	11	8	53	61	5.5
13. Clay Mounce-FUR	Jr	14	73	31	20	197 14.1	13. Tyler Creamer-VMI	Sr	13	28	43	71	5.5
14. Kaelon Harris-CIT	Sr	12	54	12	48	168 14.0	14. Rod Johnson-UTC	Jr	12	12	53	65	5.4
15. Bo Hodges-ETSU	Jr	13	70	7	33	180 13.8	15. Ramon Vila-UTC	Jr	13	29	40	69	5.3
16. Nathan Hoover-WOF	Sr	13	56	30	35	177 13.6	Garrett Gilkeson-VMI	Sr	13	14	55	69	5.3
17. Robert Allen-SAM	So	13	69	13	25	176 13.5	17. Kaleb Hunter-UNCG	So	10	13	40	53	5.3
18. Carlos Dotson-WCU	Sr	11	59	0	28	146 13.3	18. Onno Steger-WCU	Sr	11	17	41	58	5.3
19. David Jean-Baptiste-UTC	Jr	13	63	20	25	171 13.2	19. Isaiah Miller-UNCG	Jr	13	29	37	66	5.1
20. Jalen Dupree-SAM	Sr	14	65	9	40	179 12.8	20. Jalen Slawson-FUR	So	14	16	54	70	5.0
21. Kamdyn Curfman-VMI	Fr	13	53	43	11	160 12.3	Lucas N'Guessan-ETSU	Sr	13	20	45	65	5.0
22. Travis Eeve-VMI	Fr	13	56	34	10	156 12.0							
23. Kaleb Hunter-UNCG	So	10	42	7	22	113 11.3							
24. Fletcher Abee-CIT	Fr	12	45	31	14	135 11.3							
25. Jeromy Rodriguez-ETSU	Sr	12	53	0	21	127 10.6							
26. Daivien Williamson-ETSU	So	13	43	20	29	135 10.4							
27. Matt Halvorsen-WCU	Jr	11	37	30	10	114 10.4							
28. Mike Bothwell-FUR	So	14	52	21	13	138 9.9							
29. Ramon Vila-UTC	Jr	13	57	1	12	127 9.8							
30. Kameron Gibson-WCU	So	11	38	22	7	105 9.5							

FIELD GOAL PCT						ASSISTS			
	Cl	G	FGM	FGA	Pct.		Cl	G	No. Avg/G
1. Jeromy Rodriguez-ETSU	Sr	12	53	83	.639	1. Josh Sharkey-SAM	Sr	11	104 9.5
2. Logan Dye-SAM	So	14	44	70	.629	2. Tyson Batiste-CIT	Sr	12	76 6.3
3. Carlos Dotson-WCU	Sr	11	59	96	.615	3. Mason Faulkner-WCU	Jr	11	69 6.3
4. Ramon Vila-UTC	Jr	13	57	95	.600	4. Djordje Dimitrijevic-MER	Sr	13	50 3.8
5. Kaleb Hunter-UNCG	So	10	42	72	.583	5. Alex Hunter-FUR	Jr	14	48 3.4
6. James Dickey-UNCG	Sr	13	44	76	.579	6. Garrett Gilkeson-VMI	Sr	13	42 3.2
7. Noah Gurley-FUR	So	14	78	138	.565	Isaiah Miller-UNCG	Jr	13	42 3.2
8. Jalen Dupree-SAM	Sr	14	65	116	.560	8. Isaiah Tisdale-ETSU	Sr	13	36 2.8
9. Storm Murphy-WOF	Jr	12	63	115	.548	Daivien Williamson-ETSU	So	13	36 2.8
10. Bo Hodges-ETSU	Jr	13	70	128	.547	Bo Hodges-ETSU	Jr	13	36 2.8
11. Chevez Goodwin-WOF	Jr	13	50	93	.538	11. Maurice Commander-UTC	So	13	33 2.5
12. Clay Mounce-FUR	Jr	14	73	139	.525	12. Ryan Larson-WOF	So	12	30 2.5
13. Mike Bothwell-FUR	So	14	52	101	.515	13. Jordan Lyons-FUR	Sr	14	33 2.4
14. James Glisson III-MER	Fr	13	42	82	.512	14. Storm Murphy-WOF	Jr	12	28 2.3
15. Travis Eeve-VMI	Fr	13	56	111	.505	15. Kaelon Harris-CIT	Sr	12	27 2.3

2019-20 Southern Conference
INDIVIDUAL BASKETBALL STATISTICS
Through games of Dec 27, 2019 (All games)

FREE THROW PCT	Cl	G	FTM	FTA	Pct.
1. Nathan Hoover-WOF	Sr	13	35	37	.946
2. Ethan Stair-MER	Sr	13	38	43	.884
3. Jordan Lyons-FUR	Sr	14	52	59	.881
4. Daivien Williamson-ETSU	So	13	29	35	.829
5. Onno Steger-WCU	Sr	11	23	28	.821
6. Djordje Dimitrijevic-MER	Sr	13	49	60	.817
7. Matt Ryan-UTC	Sr	13	29	36	.806
8. Jalen Dupree-SAM	Sr	14	40	50	.800
9. Kaleb Hunter-UNCG	So	10	22	28	.786
10. Garrett Gilkeson-VMI	Sr	13	27	35	.771
11. Mason Faulkner-WCU	Jr	11	62	81	.765
12. Josh Sharkey-SAM	Sr	11	66	87	.759
13. Lucas N'Guessan-ETSU	Sr	13	34	46	.739
14. Rudy Fitzgibbons III-CIT	Fr	11	23	32	.719
15. Kaelon Harris-CIT	Sr	12	48	67	.716

STEALS	Cl	G	No.	Avg/G
1. Josh Sharkey-SAM	Sr	11	42	3.8
2. Clay Mounce-FUR	Jr	14	30	2.1
3. Isaiah Tisdale-ETSU	Sr	13	24	1.8
4. Garrett Gilkeson-VMI	Sr	13	23	1.8
5. Brandon Austin-SAM	Sr	14	23	1.6
6. Mason Faulkner-WCU	Jr	11	18	1.6
7. Isaiah Miller-UNCG	Jr	13	21	1.6
Djordje Dimitrijevic-MER	Sr	13	21	1.6
9. Travis Eeve-VMI	Fr	13	20	1.5
10. Tyson Batiste-CIT	Sr	12	18	1.5
11. Patrick Good-ETSU	Jr	13	19	1.5
12. Jordan Lyons-FUR	Sr	14	19	1.4
13. Ryan Larson-WOF	So	12	16	1.3
14. Daniel Love-MER	So	13	17	1.3
Tray Boyd III-ETSU	Sr	13	17	1.3

3-POINT FG PCT	Cl	G	3FG	FGA	Pct.
1. Jaylon Pugh-FUR	So	11	13	22	.591
2. Storm Murphy-WOF	Jr	12	32	60	.533
3. Isaiah Bigelow-WOF	Fr	13	18	37	.486
4. Jonathan Scott-UTC	Sr	13	17	35	.486
5. Trevor Stumpe-WOF	Sr	13	22	48	.458
6. Clay Mounce-FUR	Jr	14	31	69	.449
7. Kamdyn Curfman-VMI	Fr	13	43	98	.439
8. Brandon Austin-SAM	Sr	14	38	87	.437
9. Rudy Fitzgibbons III-CIT	Fr	11	19	44	.432
10. Travis Eeve-VMI	Fr	13	34	79	.430
11. Tray Boyd III-ETSU	Sr	13	32	75	.427
12. Matt Halvorsen-WCU	Jr	11	30	71	.423
13. Daivien Williamson-ETSU	So	13	20	49	.408
14. Mike Bothwell-FUR	So	14	21	52	.404
15. Fletcher Abee-CIT	Fr	12	31	77	.403

3-POINT FG MADE	Cl	G	3FG	Avg/G
1. Kamdyn Curfman-VMI	Fr	13	43	3.3
2. Kaiden Rice-CIT	Jr	12	39	3.3
3. Matt Halvorsen-WCU	Jr	11	30	2.7
4. Brandon Austin-SAM	Sr	14	38	2.7
5. Storm Murphy-WOF	Jr	12	32	2.7
6. Travis Eeve-VMI	Fr	13	34	2.6
7. Fletcher Abee-CIT	Fr	12	31	2.6
8. Matt Ryan-UTC	Sr	13	33	2.5
9. Tray Boyd III-ETSU	Sr	13	32	2.5
10. Ethan Stair-MER	Sr	13	31	2.4
11. Mason Faulkner-WCU	Jr	11	26	2.4
12. Nathan Hoover-WOF	Sr	13	30	2.3
13. Patrick Good-ETSU	Jr	13	29	2.2
Kyrin Galloway-UNCG	Sr	13	29	2.2
15. Clay Mounce-FUR	Jr	14	31	2.2

BLOCKED SHOTS	Cl	G	No.	Avg/G
1. James Dickey-UNCG	Sr	13	29	2.2
2. Kyrin Galloway-UNCG	Sr	13	23	1.8
3. Chevez Goodwin-WOF	Jr	13	19	1.5
4. Lucas N'Guessan-ETSU	Sr	13	15	1.2
5. Bo Hodges-ETSU	Jr	13	14	1.1
Robert Allen-SAM	So	13	14	1.1
7. Jalen Dupree-SAM	Sr	14	15	1.1
8. Clay Mounce-FUR	Jr	14	13	0.9
9. Brady Spence-CIT	Fr	10	9	0.9
10. Jake Stephens-VMI	So	13	11	0.8
11. Maciej Bender-MER	Jr	13	10	0.8
12. Xavier Cork-WCU	Fr	11	8	0.7
13. Noah Gurley-FUR	So	14	10	0.7
14. Messiah Jones-WOF	Fr	13	9	0.7
15. Logan Dye-SAM	So	14	8	0.6
Tre Clark-FUR	Jr	14	8	0.6

ASSIST/TURNOVER RATIO	Cl	G	Ast.	T/O	Ratio
1. Alex Hunter-FUR	Jr	14	48	8	6.0
2. Garrett Gilkeson-VMI	Sr	13	42	13	3.2
3. Tyson Batiste-CIT	Sr	12	76	32	2.4
4. Mason Faulkner-WCU	Jr	11	69	37	1.9
5. Josh Sharkey-SAM	Sr	11	104	62	1.7
6. Djordje Dimitrijevic-MER	Sr	13	50	35	1.4
7. Isaiah Miller-UNCG	Jr	13	42	38	1.1

2019-20 Southern Conference
INDIVIDUAL BASKETBALL STATISTICS
Through games of Dec 27, 2019 (All games)

OFFENSIVE REBOUNDS			
	Cl	G	No. Avg/G
1. James Dickey-UNCG	Sr	13	37 2.8
2. Jeromy Rodriguez-ETSU	Sr	12	34 2.8
3. Carlos Dotson-WCU	Sr	11	29 2.6
4. Chevez Goodwin-WOF	Jr	13	34 2.6
5. Jalen Dupree-SAM	Sr	14	36 2.6
6. Robert Allen-SAM	So	13	29 2.2
Isaiah Miller-UNCG	Jr	13	29 2.2
Ramon Vila-UTC	Jr	13	29 2.2
9. Tyler Creamer-VMI	Sr	13	28 2.2
10. Kaelon Harris-CIT	Sr	12	25 2.1
11. Clay Mounce-FUR	Jr	14	28 2.0
James Glisson III-MER	Fr	13	26 2.0
13. Maciej Bender-MER	Jr	13	25 1.9
Bo Hodges-ETSU	Jr	13	25 1.9
15. Eddie Davis III-CIT	Sr	12	23 1.9

DEFENSIVE REBOUNDS			
	Cl	G	No. Avg/G
1. Ethan Stair-MER	Sr	13	101 7.8
2. Kaelon Harris-CIT	Sr	12	71 5.9
3. Carlos Dotson-WCU	Sr	11	65 5.9
4. James Dickey-UNCG	Sr	13	70 5.4
5. Clay Mounce-FUR	Jr	14	70 5.0
6. Jeromy Rodriguez-ETSU	Sr	12	58 4.8
7. Mason Faulkner-WCU	Jr	11	53 4.8
8. Rod Johnson-UTC	Jr	12	53 4.4
9. Jalen Dupree-SAM	Sr	14	60 4.3
10. Eddie Davis III-CIT	Sr	12	51 4.3
11. Garrett Gilkeson-VMI	Sr	13	55 4.2
12. Brandon Austin-SAM	Sr	14	58 4.1
13. Nathan Hoover-WOF	Sr	13	53 4.1
Robert Allen-SAM	So	13	53 4.1
15. Bo Hodges-ETSU	Jr	13	52 4.0
Kaleb Hunter-UNCG	So	10	40 4.0

MINUTES PLAYED			
	Cl	G	No. Avg/G
1. Ethan Stair-MER	Sr	13	478 36.8
2. Mason Faulkner-WCU	Jr	11	384 34.9
3. Josh Sharkey-SAM	Sr	11	380 34.5
4. Matt Halvorsen-WCU	Jr	11	366 33.3
5. Djordje Dimitrijevic-MER	Sr	13	427 32.8
6. Brandon Austin-SAM	Sr	14	456 32.6
7. Nathan Hoover-WOF	Sr	13	418 32.2
8. Robert Allen-SAM	So	13	416 32.0
9. Jordan Lyons-FUR	Sr	14	447 31.9
10. Alex Hunter-FUR	Jr	14	445 31.8

2019-20 Southern Conference
INDIVIDUAL BASKETBALL STATISTICS
Through games of Dec 27, 2019 (All games)

<u>TEAM IDENTIFICATION</u>	<u>Team ID</u>
Chattanooga	UTC
ETSU	ETSU
Furman	FUR
Mercer	MER
Samford	SAM
The Citadel	CIT
UNC Greensboro	UNCG
VMI	VMI
Western Carolina	WCU
Wofford	WOF

2019-20 Southern Conference
Conference Team Highs
Through games of Dec 27, 2019 (All games)

TEAM HIGHS (highest totals made by)

Points	129	The Citadel vs Piedmont (12/10/19)
	113	Samford at Houston Baptist (12/07/19)
	112	Wofford vs North Greenville (12/13/19)
	109	UNC Greensboro vs Averett (11/11/19)
	108	The Citadel vs Carver (12/07/19)
Margin	76 (96-20)	VMI vs Christendom (11/20/19)
	68 (108-40)	The Citadel vs Carver (12/07/19)
	66 (98-32)	VMI vs Goucher (11/26/19)
	58 (109-51)	UNC Greensboro vs Averett (11/11/19)
	56 (97-41)	ETSU vs Milligan (12/15/19)
Field goals made	46	The Citadel vs Piedmont (12/10/19)
	41	Samford vs UVa-Wise (11/13/19)
	40	The Citadel vs Carver (12/07/19)
	39	UNC Greensboro vs Averett (11/11/19)
	39	Wofford vs North Greenville (12/13/19)
Field goal attempts	80	The Citadel vs Piedmont (12/10/19)
	79	Samford at Morehead State (11/05/19)
	77	The Citadel at Longwood (12/19/19)
	76	The Citadel vs Carver (12/07/19)
	74	Samford vs UVa-Wise (11/13/19)
Field goal percentage	.698 (37-53)	VMI vs Christendom (11/20/19)
	.661 (39-59)	Wofford vs North Greenville (12/13/19)
	.649 (37-57)	Samford at Houston Baptist (12/07/19)
	.644 (38-59)	Furman vs Columbia Int'l (11/22/19)
	.639 (39-61)	UNC Greensboro vs Averett (11/11/19)
3-Pt FG made	19	Wofford vs North Greenville (12/13/19)
	18	VMI vs Stetson (12/07/19)
	17	Furman at Elon (11/26/19)
	17	VMI vs Goucher (11/26/19)
	16	VMI vs Christendom (11/20/19)
3-Pt FG attempts	45	The Citadel at NC State (12/22/19)
	41	Furman at Alabama (11/19/19)
	41	The Citadel at Longwood (12/19/19)
	40	VMI vs Goucher (11/26/19)
	40	Wofford at North Carolina (12/15/19)
3-Pt percentage	.619 (13-21)	Samford at Houston Baptist (12/07/19)
	.615 (16-26)	VMI vs Christendom (11/20/19)
	.600 (9-15)	The Citadel vs UNC Asheville (11/09/19)
	.594 (19-32)	Wofford vs North Greenville (12/13/19)
	.536 (15-28)	Western Carolina vs North Carolina A&T (11/12/19)
Free throws made	28	ETSU vs Delaware State (11/23/19)
	26	Samford at Houston Baptist (12/07/19)
	24	VMI vs UC Davis (11/17/19)
	23	Samford vs Auburn Montgomery (12/03/19)
	23	The Citadel vs Piedmont (12/10/19)
Free throw attempts	23	ETSU vs Cleveland State (12/21/19)
	36	ETSU vs Delaware State (11/23/19)
	34	Western Carolina at Jacksonville (11/21/19)
	32	Samford at Morehead State (11/05/19)
	32	Western Carolina vs Gardner-Webb (11/09/19)
Free throw percentage	32	Samford at Houston Baptist (12/07/19)
	32	VMI vs Ferrum (12/11/19)
	1.000 (13-13)	Wofford vs William & Mary (11/12/19)
	1.000 (6-6)	VMI vs Christendom (11/20/19)

	.933	(14-15)	Mercer vs FGCU (11/15/19)
	.929	(13-14)	The Citadel at Marist (11/23/19)
	.909	(10-11)	Furman at Charleston Southern (11/12/19)
	.909	(10-11)	VMI at UNC Greensboro (11/24/19)
Rebounds	57		The Citadel vs Carver (12/07/19)
	53		The Citadel vs Brevard (11/26/19)
	52		Samford vs Auburn Montgomery (12/03/19)
	49		Samford at Morehead State (11/05/19)
	49		Mercer at UIC (11/23/19)
Assists	29		Chattanooga vs Tennessee Wesleyan (12/08/19)
	27		Wofford vs North Greenville (12/13/19)
	24		UNC Greensboro vs Averett (11/11/19)
	24		VMI vs UC Davis (11/17/19)
	24		The Citadel vs Carver (12/07/19)
Steals	20		ETSU vs Milligan (12/15/19)
	18		Samford vs Auburn Montgomery (12/03/19)
	17		VMI vs Goucher (11/26/19)
	16		The Citadel vs Brevard (11/26/19)
	15		The Citadel vs Piedmont (12/10/19)
Blocked shots	8		UNC Greensboro vs Averett (11/11/19)
	8		The Citadel vs Brevard (11/26/19)
	8		UNC Greensboro vs Kennesaw State (12/04/19)
	7		Samford at Morehead State (11/05/19)
	7		ETSU vs Newberry (11/06/19)
	7		ETSU at UT Martin (11/09/19)
	7		Wofford vs High Point (11/09/19)
	7		UNC Greensboro vs Appalachian State (11/18/19)
	7		ETSU vs Delaware State (11/23/19)
Turnovers	26		Samford vs Troy (11/23/19)
	24		Mercer at St. John's (11/06/19)
	22		The Citadel at Georgia (11/12/19)
	22		VMI at Virginia Tech (12/21/19)
	22		Western Carolina at Tennessee Tech (12/21/19)
Fouls	28		Mercer at St. John's (11/06/19)
	28		UNC Greensboro vs Kennesaw State (12/04/19)
	27		Furman at Auburn (12/05/19)
	26		Western Carolina at Jacksonville (11/21/19)
	25		Western Carolina at Georgia (11/05/19)
	25		ETSU at UT Martin (11/09/19)
	25		Samford at South Dakota State (11/27/19)
	25		ETSU at North Dakota State (12/07/19)

2019-20 Southern Conference
Conference Individual Highs
Through games of Dec 27, 2019 (All games)

INDIVIDUAL PLAYER GAME HIGHS

Points	33		Jordan Lyons (Furman) at Alabama (11/19/19)
	31		Mason Faulkner (Western Carolina) vs Chattanooga (12/03/19)
	30		Kaiden Rice (The Citadel) vs ETSU (12/04/19)
	29		Noah Gurley (Furman) vs USC Upstate (12/08/19)
	28		Brandon Austin (Samford) vs UVA-Wise (11/13/19)
	28		Ethan Stair (Mercer) at Georgia Southern (11/19/19)
	28		Mason Faulkner (Western Carolina) at Jacksonville (11/21/19)
	28		Isaiah Bigelow (Wofford) vs North Greenville (12/13/19)
Field goals made	13		Jeromy Rodriguez (ETSU) at The Citadel (12/04/19)
	12		Isaiah Miller (UNC Greensboro) vs Kennesaw State (12/04/19)
	12		Isaiah Miller (UNC Greensboro) at Radford (12/07/19)
	11		Kaiden Rice (The Citadel) vs ETSU (12/04/19)
	11		Noah Gurley (Furman) vs USC Upstate (12/08/19)
Field goal attempts	24		Josh Sharkey (Samford) at Morehead State (11/05/19)
	21		Greg Parham (VMI) at East Carolina (11/05/19)
	21		Isaiah Miller (UNC Greensboro) vs Montana State (11/16/19)
	21		Isaiah Miller (UNC Greensboro) vs Appalachian State (11/18/19)
	21		Jordan Lyons (Furman) at Alabama (11/19/19)
	21		Isaiah Miller (UNC Greensboro) vs Kennesaw State (12/04/19)
	21		Isaiah Miller (UNC Greensboro) at Radford (12/07/19)
	21		Kaiden Rice (The Citadel) at NC State (12/22/19)
Field goal percentage	1.000	(10-10)	Noah Gurley (Furman) vs Southern Wesleyan (11/15/19)
	.909	(10-11)	Carlos Dotson (Western Carolina) vs Chattanooga (12/03/19)
	.889	(8-9)	Kaleb Hunter (UNC Greensboro) vs Averett (11/11/19)
	.889	(8-9)	Ramon Vila (Chattanooga) vs Tennessee Wesleyan (12/08/19)
	.889	(8-9)	Messiah Jones (Wofford) vs North Greenville (12/13/19)
3-Pt FG made	7		Patrick Good (ETSU) at UT Martin (11/09/19)
	7		Deandre Thomas (Samford) vs Troy (11/23/19)
	7		Isaiah Bigelow (Wofford) vs North Greenville (12/13/19)
	6		Travis Eeve (VMI) vs Presbyterian (11/11/19)
	6		Jordan Lyons (Furman) at Alabama (11/19/19)
	6		Ethan Stair (Mercer) at Georgia Southern (11/19/19)
	6		Sean Conway (VMI) vs Christendom (11/20/19)
	6		Kaiden Rice (The Citadel) at Marist (11/23/19)
	6		Clay Mounce (Furman) at Elon (11/26/19)
	6		Brandon Austin (Samford) at Houston Baptist (12/07/19)
	6		Fletcher Abee (The Citadel) vs Piedmont (12/10/19)
	6		Mike Bothwell (Furman) vs North Greenville (12/11/19)
	6		Kaiden Rice (The Citadel) at Longwood (12/19/19)
	6		Travis Eeve (VMI) at Virginia Tech (12/21/19)
3-Pt FG attempts	16		Jordan Lyons (Furman) at Alabama (11/19/19)
	15		Kaiden Rice (The Citadel) at NC State (12/22/19)
	14		Kaiden Rice (The Citadel) at Longwood (12/19/19)
	12		Mason Faulkner (Western Carolina) at Georgia (11/05/19)
	12		Matt Ryan (Chattanooga) at Troy (11/12/19)
	12		Kaiden Rice (The Citadel) at Marist (11/23/19)
	12		Fletcher Abee (The Citadel) vs Carver (12/07/19)
	12		Matt Ryan (Chattanooga) vs Troy (12/15/19)
	12		Travis Eeve (VMI) at Virginia Tech (12/21/19)
	12		Nathan Hoover (Wofford) at Kennesaw State (12/22/19)
3-Pt percentage	.875	(7-8)	Isaiah Bigelow (Wofford) vs North Greenville (12/13/19)
	.833	(5-6)	Clay Mounce (Furman) vs Loyola Chicago (11/08/19)
	.833	(5-6)	Fletcher Abee (The Citadel) vs UNC Asheville (11/09/19)
	.833	(5-6)	David Jean-Baptiste (Chattanooga) vs South Alabama (11/15/19)
	.833	(5-6)	Daivien Williamson (ETSU) at Little Rock (11/30/19)

	.833	(5-6)	Kamdyn Curfman (VMI) at Virginia Tech (12/21/19)
Free throws made	13		Jordan Lyons (Furman) at Alabama (11/19/19)
	13		Kaelon Harris (The Citadel) at Longwood (12/19/19)
	12		Mason Faulkner (Western Carolina) vs Chattanooga (12/03/19)
	11		Mason Faulkner (Western Carolina) at Stetson (11/24/19)
	11		Josh Sharkey (Samford) vs Auburn Montgomery (12/03/19)
Free throw attempts	16		Mason Faulkner (Western Carolina) vs Chattanooga (12/03/19)
	14		Kaelon Harris (The Citadel) at Longwood (12/19/19)
	13		Jordan Lyons (Furman) at Alabama (11/19/19)
	13		Josh Sharkey (Samford) vs Auburn Montgomery (12/03/19)
	13		Jordan Lyons (Furman) vs Winthrop (12/14/19)
Free throw percentage	1.000	(13-13)	Jordan Lyons (Furman) at Alabama (11/19/19)
	1.000	(8-8)	Lucas N'Guessan (ETSU) vs Southern Utah (11/24/19)
	1.000	(8-8)	Jalen Dupree (Samford) at Houston Baptist (12/07/19)
	.929	(13-14)	Kaelon Harris (The Citadel) at Longwood (12/19/19)
	.917	(11-12)	Mason Faulkner (Western Carolina) at Stetson (11/24/19)
Rebounds	17		Tyler Creammer (VMI) vs UC Davis (11/17/19)
	16		Jeromy Rodriguez (ETSU) at The Citadel (12/04/19)
	16		Ethan Stair (Mercer) at UNCW (12/16/19)
	15		Carlos Dotson (Western Carolina) at Georgia (11/05/19)
	14		Vonnie Patterson (ETSU) vs Appalachian State (11/26/19)
	14		Eddie Davis III (The Citadel) vs Carver (12/07/19)
Assists	15		Josh Sharkey (Samford) at Houston Baptist (12/07/19)
	15		Josh Sharkey (Samford) vs Alabama (12/18/19)
	14		Josh Sharkey (Samford) vs Troy (11/23/19)
	11		Tyson Batiste (The Citadel) at Southeast Missouri (11/19/19)
	10		Josh Sharkey (Samford) vs Kentucky Wesleyan (11/07/19)
	10		Mason Faulkner (Western Carolina) vs North Carolina A&T (11/12/19)
	10		Djordje Dimitrijevic (Mercer) vs Furman (12/20/19)
Steals	7		Mohammed Abdulsalam (UNC Greensboro) at Georgetown (11/30/19)
	7		Josh Sharkey (Samford) vs Auburn Montgomery (12/03/19)
	6		Keyshaun Langley (UNC Greensboro) vs Averett (11/11/19)
	6		Djordje Dimitrijevic (Mercer) at Georgia Southern (11/19/19)
	6		Tray Boyd III (ETSU) vs Delaware State (11/23/19)
	6		Josh Sharkey (Samford) at South Dakota State (11/27/19)
	6		Josh Sharkey (Samford) at Hawaii (12/15/19)
Blocked shots	4		Chevez Goodwin (Wofford) vs High Point (11/09/19)
	4		James Dickey (UNC Greensboro) vs Appalachian State (11/18/19)
	4		Logan Dye (Samford) vs Manhattan (11/19/19)
	4		Onno Steger (Western Carolina) at Jacksonville (11/21/19)
	4		James Dickey (UNC Greensboro) vs Kennesaw State (12/04/19)
	4		Maciej Bender (Mercer) vs Furman (12/20/19)
	4		James Dickey (UNC Greensboro) vs Northern Kentucky (12/21/19)
Turnovers	8		Josh Sharkey (Samford) at South Dakota State (11/27/19)
	8		Josh Sharkey (Samford) at Georgetown (12/21/19)
	7		Chevez Goodwin (Wofford) vs Erskine (11/05/19)
	7		J.P. Robinson (Samford) at Belmont (11/11/19)
	7		Mason Faulkner (Western Carolina) vs North Carolina A&T (11/12/19)
	7		Tyson Batiste (The Citadel) at Southeast Missouri (11/19/19)
	7		Noah Gurley (Furman) vs Winthrop (12/14/19)
	7		Josh Sharkey (Samford) vs Alabama (12/18/19)
	7		Travis Eevee (VMI) at Virginia Tech (12/21/19)