



# SOUTHERN CONFERENCE MEN'S BASKETBALL

## 2023-24



THE SOUTHERN CONFERENCE

702 North Pine Street, Spartanburg, SC 29303 • 864-591-5100 • Fax: 864-591-3448

Ralan Wardlaw, Director of Media Relations (MBK contact)

facebook.com/SouthernConference • twitter.com/SoConSports • instagram.com/SouthernConference

### 2023-24 SOUTHERN CONFERENCE BASKETBALL STANDINGS

	Conference					Overall					
	W-L	Pct.	H	A	ST	W-L	Pct.	H	A	N	ST
Samford	11-1	.917	5-0	6-1	W5	22-3	.880	14-0	8-3	0-0	W5
Chattanooga	9-3	.750	3-2	6-1	W2	17-8	.680	9-3	8-5	0-0	W2
UNCG	8-4	.667	4-3	4-1	L2	17-8	.680	9-3	5-5	3-0	L2
Western Carolina	7-5	.583	4-3	3-2	W2	18-7	.720	10-3	8-4	0-0	W2
Wofford	7-5	.583	6-1	1-4	W1	14-11	.560	10-1	4-7	0-3	W1
Furman	7-5	.583	4-1	3-4	W1	13-12	.520	9-2	4-8	0-2	W1
ETSU	5-7	.417	3-4	2-3	L1	13-12	.520	8-4	4-8	1-0	L1
Mercer	4-8	.333	2-3	2-5	L1	11-14	.440	7-5	3-8	1-1	L1
The Citadel	1-11	.083	1-4	0-7	L5	9-16	.360	5-5	2-11	2-0	L5
VMI	1-11	.083	1-6	0-5	L6	4-21	.160	4-8	0-11	0-2	L6

### NOTES

• With three weeks left in the regular season, the Samford Bulldogs hold a two-game lead in the conference standings.

• Two SoCon squads are ranked in the College Insider Mid Major Top 25. Samford is No. 10 and Chattanooga comes in at No. 22. The Mocs did not receive any votes in the poll last week. UNCG and Western Carolina also received votes in the poll.

• The Samford Bulldogs are ranked fourth in the NCAA in scoring offense (88.0 ppg). Samford leads the league in seven categories, including assists (18.6), steals (11.1), field goal percentage (.498) and 3-point percentage (.407). After dropping its first two games of the season, Samford has won 22 of its last 23 games, including 14 straight wins at home.

• The SoCon went 78-52 overall this season in non-conference games. The Southern Conference has five wins against Power 5 conference teams this season, and has now recorded 18 wins against P5 teams in the past six seasons, including 11 wins in the past three seasons.

• Western Carolina's Vonterius Woolbright leads the NCAA in double-doubles (21). Woolbright was named SoCon Player of the Week for the eighth time this season on Monday, tying him with SoCon Hall of Famer Steph Curry for the most conference player of the week selections in a season. Curry achieved the feat in the 2008-09 season.

• Chattanooga's Trey Bonham, who missed all but four nonconference games, has led the Mocs to the No. 2 spot in the conference standings. Bonham logged a double-double (15 points and 11 assists) at VMI on Feb. 8, and dropped 31 points at UNCG on Feb. 10, helping the Mocs to a pair of important SoCon wins last week. Bonham is averaging 18.7 points per game in league contests, which is third in the conference.

• Samford hosts Western Carolina in a matchup of two of the top four teams in the standings on Wednesday. In the first matchup on Jan. 16, the Bulldogs won 75-71 in Cullowhee. The game will be broadcast on ESPNU at 9 p.m. ET.

• Wofford's 1-2 punch of Kyler Filewich and Corey Tripp have kept the Terriers in the top half of the league standings all season. In conference games, center Kyler Filewich is fourth in rebounding (8.5 rpg) and guard Corey Tripp is fourth in scoring (17.4 ppg).

• Furman will face off with Chattanooga on CBS Sports Network on Sunday. The Mocs won the first matchup, 73-58, on Jan. 6 at home.

• Samford's Rylan Jones is ranked fourth in the NCAA in assist/turnover ratio (3.97).

• The Southern Conference Tournament will be held at Harrah's Cherokee Center - Asheville in Asheville, North Carolina, on March 8-11.

### UPCOMING SCHEDULE (ALL TIMES EASTERN)

#### February 14 (Wednesday)

\*UNCG at The Citadel, 7 p.m.

\*VMI at Furman, 7 p.m.

\*ETSU at Chattanooga, 7 p.m.

\*Wofford at Mercer, 7 p.m.

\*Western Carolina at Samford, 9 p.m.

ESPN+

ESPN+

ESPN+

ESPN+

ESPNU

#### February 17 (Saturday)

\*VMI at The Citadel, 1 p.m.

\*Samford at Mercer, 2 p.m.

\*ETSU at Western Carolina, 4 p.m.

\*UNCG at Wofford, 7 p.m.

ESPN+/Nexstar

ESPN+

ESPN+

ESPN+

#### February 18 (Sunday)

\*Chattanooga at Furman, 2 p.m.

CBSN

### SoCon PLAYER OF THE WEEK

#### Vonterius Woolbright, Sr., G, Western Carolina

Woolbright extended his school record for conference player of the week selections in one season, picking up his eighth honor of the season. His eight recognitions are the most conference player of the week selections for any Catamount in their career. Woolbright's honor this week also tied SoCon Hall of Famer Steph Curry's record for the most player of the week selections in conference history. Curry won SoCon player of the week eight times in the 2008-09 season.

Western Carolina went 2-0 last week in a pair of home games, defeating The Citadel, 71-64, on Feb. 7, before topping Mercer, 79-46, on Feb. 10.

In the game with The Citadel, Woolbright had a game-high 27 points on 11-for-19 shooting. The Albany, Georgia, native also pulled down 11 rebounds and dished out three assists in the contest.

Against Mercer, the redshirt senior recorded his third triple-double of the season, finishing with 16 points, 10 rebounds, 10 assists and a steal. Woolbright leads the NCAA in triple-doubles, accounting for three of the 28 posted this season. His third triple-double of the season also gave him four total for his Catamount career, making him the school record holder in the category.

For the week, Woolbright averaged 21.5 points, 10.5 rebounds and 6.5 assists per game. Woolbright leads the conference in scoring (22.4 ppg) and rebounding (12.3 rpg), placing him fourth and second, respectively, in the NCAA in the two categories.



#### February 21 (Wednesday)

## ACTIVE SoCON CAREER LEADERS

### Points scored (SoCon career rank)

1,498	Keyshaun Langley, UNCG
1,299	Vonterius Woolbright, WCU
1,023	Marcus Foster, FUR
930	Kamar Robertson, MER/WCU
915	Jermaine Marshall, SAM

### Points scored per game (min. 35 games)

15.28	Vonterius Woolbright, WCU
15.11	Jalyn McCreary, MER
14.98	Tre Jackson, WCU
14.48	Mikeal Brown-Jones, UNCG
12.71	Jermaine Marshall, SAM

### Field-goal percentage (min. 100 made)

.614	Kyler Filewich, WOF
.590	Achor Achor, SAM
.580	Mikeal Brown-Jones, UNCG
.562	DJ Nussbaum, VMI
.562	Tyrese Hughey, FUR

### 3-point field goals made

273	Keyshaun Langley, UNCG
194	Tre Jackson, WCU
139	JP Pegues, FUR
131	Jaden Campbell, SAM
128	Marcus Foster, FUR

### Free-throw percentage (min. 50 made)

.866	Elijah Morgan, CIT
.851	Tre Jackson, WCU
.849	Brennan Watkins, VMI
.836	Keyshaun Langley, UNCG
.808	Jan Zidek, UTC

### Rebounds

707	Vonterius Woolbright, WCU
515	Marcus Foster, FUR
495	Jaden Seymour, ETSU
494	Jermaine Marshall, SAM
476	Taeshaud Jackson II, VMI

### Blocked shots

73	Sam Alexis, UTC
70	Achor Achor, SAM
69	Jaden Seymour, ETSU
58	Jadyn Parker, ETSU
41	Jalyn McCreary, MER

### Steals

197	Kobe Langley, UNCG
195	Keyshaun Langley, UNCG
137	AJ Staton-McCray, SAM
103	Marcus Foster, FUR
99	Kamar Robertson, MER/WCU

### Assists

409	Vonterius Woolbright, WCU
405	Kobe Langley, UNCG
371	Keyshaun Langley, UNCG
276	JP Pegues, FUR
199	Garrett Hein, FUR

### Assists per game (min. 35 games)

4.81	Vonterius Woolbright, WCU
3.17	JP Pegues, FUR
3.02	Kobe Langley, UNCG
2.87	Carter Whitt, FUR
2.70	Allen Strothers, ETSU

## MID-MAJOR TOP 25 (FEB. 12)

### CollegInsider.com Mid-Major Top 25

Rank	School (1st-place)	Record	Points	LW	Conf.
1	Indiana State (24)	22-3	763	1	Missouri Valley
2	Saint Mary's (4)	20-6	735	2	West Coast
3	Grand Canyon (2)	22-2	708	3	WAC
4	Gonzaga (1)	18-6	693	7	West Coast
5	Appalachian State	20-5	580	4	Sun Belt
6	Princeton	17-3	560	6	Ivy League
7	James Madison	22-3	540	8	Sun Belt
8	High Point	21-5	504	5	Big South
9	McNeese	21-3	503	10	Southland
10	<b>Samford</b>	<b>22-3</b>	<b>487</b>	<b>11</b>	<b>Southern</b>
11	Drake	20-5	479	12	Missouri Valley
12	Yale	16-6	432	17	Ivy League
13	Cornell	17-4	408	9	Ivy League
14	UNCW	18-6	337	22	Coastal
15	UC Irvine	18-7	325	13	Big West
16	San Francisco	20-6	320	16	West Coast
17	Vermont	19-6	274	14	America East
18	Akron	18-6	273	15	Mid-American
19	Green Bay	17-9	197	24	Horizon
20	Morehead State	20-5	174	23	Ohio Valley
21	Charleston	18-7	144	NR (26)	Coastal
22	<b>Chattanooga</b>	<b>17-8</b>	<b>94</b>	<b>NR (*)</b>	<b>Southern</b>
23	Troy	17-8	65	NR (37)	Sun Belt
24	Bradley	17-8	56	20	Missouri Valley
25	Colgate	17-8	55	NR (38)	Patriot

**OTHERS RECEIVING VOTES:** Louisiana Tech 53, Eastern Washington 41, Quinnipiac 35, Western Kentucky 30, Toledo 29, Liberty 27, Oakland 25, UNC Asheville 24, **Western Carolina 23, UNCG 22**, Santa Clara 18, UC San Diego 9, Central Michigan 6, Southern Illinois 6, Drexel 5, Youngstown State 4, Delaware 3, Southern 3, Louisiana 2, Norfolk State 2, Central Connecticut 1, Tarteletton State 1

## SoCON PLAYERS OF THE MONTH

November .Vonterius Woolbright, Sr., G, Western Carolina  
 December .Vonterius Woolbright, Sr., G, Western Carolina  
 January .....Vonterius Woolbright, Sr., G, Western Carolina  
 February.....

## NATIONAL/REGIONAL AWARD WINNERS

### USBWA Oscar Robertson National Player of the Week

Dec. 27 .....Vonterius Woolbright, Sr., G, Western Carolina  
 Jan. 30.....Vonterius Woolbright, Sr., G, Western Carolina

### Lou Henson National Player of the Week

Jan. 8 .....Vonterius Woolbright, Sr., G, Western Carolina

### National Coach of the Week

Jan. 22.....Bucky McMillian, Samford

## THE SoCON ON TELEVISION

The SoCon will have five regular-season contests on ESPNU or ESPN2 and five on CBS Sports Network this season. The league will also continue to have its weekly Ingles SoCon Game of the Week on select Nexstar affiliates during league play.

## SoCON PLAYERS OF THE WEEK

Nov. 13.Vonterius Woolbright, Sr., G, Western Carolina  
 Nov. 20..... Keyshaun Langley, Gr., G, UNCG  
 Nov. 27.....Mikeal Brown-Jones, Sr., F, UNCG  
 Dec. 4...Vonterius Woolbright, Sr., G, Western Carolina  
 Dec. 11.....Alex Williams, Jr., F, Furman  
 Dec. 18.Vonterius Woolbright, Sr., G, Western Carolina  
 Dec. 25.Vonterius Woolbright, Sr., G, Western Carolina  
 Jan. 1 ..... Jaden Seymour, Jr., F, ETSU  
 Jan. 8....Vonterius Woolbright, Sr., G, Western Carolina  
 Jan. 15.Vonterius Woolbright, Sr., G, Western Carolina  
 Jan. 22.....Mikeal Brown-Jones, Sr., F, UNCG  
 Jan. 29...Vonterius Woolbright, Sr., G, Western Carolina  
 Feb. 5..... Keyshaun Langley, Gr., G, UNCG  
 Feb. 12 .Vonterius Woolbright, Sr., G, Western Carolina  
 Feb. 29 .....  
 Feb. 26 .....

## Preseason predictions

Furman is the preseason favorite to win the 2023-24 Southern Conference men's basketball title in polling of the league's 10 men's basketball coaches and media. Western Carolina junior guard Vonterius Woolbright is the coaches' preseason player of the year selection after finishing 12th in the league in scoring (14.5 ppg). He led the conference in assists (5.1 apg) and was third in rebounding (7.4).

### Preseason Player of the Year

Vonterius Woolbright, Sr., G, Western Carolina

### Preseason All-Southern Conference Team

Marcus Foster, R-Sr., G, Furman  
 JP Pegues, Jr., G, Furman  
 Jalyn McCreary, R-Sr., F, Mercer  
 Mikeal Brown-Jones, Sr., F, UNCG  
 Keyshaun Langley, Gr., G, UNCG  
 Jermaine Marshall, Sr., F, Samford  
 Honor Huff, So., G, Chattanooga  
 Tre Jackson, Sr., G, Western Carolina  
 Russell Jones Jr, Sr., G, Western Carolina  
 Vonterius Woolbright, Sr., G, Western Carolina

### Coaches poll

Team (1st)	Total	Team (1st)	Total
1. Furman (8)	80	1. Furman (8)	133
2. UNCG (1)	68	T2. W. Carolina (4)	134
3. Western Carolina	62	T2. Samford (1)	134
4. Samford	61	4. UNCG (2)	126
5. Chattanooga (1)	53	5. Chattanooga	107
6. Mercer	38	6. ETSU (1)	89
7. ETSU	34	7. Mercer (1)	77
8. Wofford	24	8. Wofford	54
9. The Citadel	21	9. The Citadel	41
10. VMI	9	10. VMI	20

## SoCON COACHING RECORDS

Coach, school	Career (yrs.)	School (yrs.)	SoCon (yrs.)
Ed Conroy, The Citadel	201-257 (15th)	68-114 (6th)	35-71 (6th)
Brooks Savage, ETSU	13-12 (1st)	Same	5-7 (1st)
Bob Richey, Furman	152-66 (7th)	Same	85-32 (7th)
Greg Gary, Mercer	92-120 (7th)	76-76 (5th)	37-46 (5th)
Mike Jones, UNCG	228-185 (13th)	54-35 (3rd)	31-17 (3rd)
Bucky McMillian, Samford	70-38 (4th)	Same	38-21 (4th)
Dan Earl, Chattanooga	108-164 (9th)	35-24 (2nd)	50-102 (9th)
Andrew Wilson, VMI	11-46 (2nd)	Same	3-27 (2nd)
Justin Gray, Western Carolina	47-44 (3rd)	Same	22-26 (3rd)
Dwight Perry, Wofford	26-23 (2nd)	Same	15-15 (2nd)

**American Athletic Conference (1-2)**

11/25 UAB 92, Furman 86  
 12/14 Tulane 117, Furman 110 (20T)  
 12/29 ETSU 86, East Carolina 70

**Atlantic 10 Conference (1-2)**

11/6 Richmond, 93 VMI 75  
 11/10 VCU 75, Samford 65  
 11/17 ETSU 70, Davidson 68

**Atlantic Coast Conference (3-3)**

11/6 North Carolina State 72, The Citadel 59  
 11/10 Boston College 75, The Citadel 71  
 11/10 Chattanooga 81, Louisville 71  
 11/11 Western Carolina 71, Notre Dame 61  
 11/19 Virginia Tech 98, Wofford 76  
 12/19 The Citadel 65, Notre Dame 45

**Atlantic Sun (5-2)**

11/14 Chattanooga 72, Bellarmine 64  
 11/26 Lipscomb 85, Wofford 78  
 11/26 Western Carolina 81, North Alabama 63  
 11/29 Lipscomb 82, Chattanooga 68  
 12/7 UNCG 87, Eastern Kentucky 85 (OT)  
 12/16 Mercer 70, Florida Gulf Coast 65  
 12/19 Mercer 84, Queens 65

**Big East Conference (0-1)**

11/13 Butler 81, ETSU 47

**Big Sky Conference (1-1)**

11/18 Northern Arizona 78, VMI 69  
 11/20 The Citadel 63, Idaho State 61

**Big South Conference (7-9)**

11/11 Wofford 99, High Point 98  
 11/13 Presbyterian 71, The Citadel 64  
 11/22 Campbell 65, The Citadel 58  
 11/25 UNC Asheville 85, Wofford 82 (OT)  
 11/28 The Citadel 81, Charleston Southern 52  
 12/2 Presbyterian 75, VMI 71  
 12/2 Gardner-Webb 82, Western Carolina 71  
 12/5 High Point 97, Western Carolina 71  
 12/6 Wofford 81, Gardner-Webb 66  
 12/9 Western Carolina 78, UNC Asheville 63  
 12/12 Radford 73, VMI 56  
 12/16 Western Carolina 70, USC Upstate 53  
 12/17 Longwood 68, VMI 49  
 12/19 Furman 76, Presbyterian 61  
 12/19 High Point 74, UNCG 63  
 12/19 Chattanooga 69, Gardner-Webb 66

**Big Ten Conference (0-1)**

11/6 No. 3 Purdue 98, Samford 45

**Big 12 Conference (0-2)**

12/20 Oklahoma State 76, Wofford 70  
 12/29 No. 21 Texas 72, UNCG 37

**Coastal Athletic Association (4-1)**

11/9 Elon 79, ETSU 76  
 11/10 UNCG 94, North Carolina A&T 78  
 11/25 Samford 101, North Carolina A&T 83  
 12/2 The Citadel 85, North Carolina A&T 68  
 12/10 UNCG 82, Elon 73

**Conference USA (3-2)**

11/13 Western Carolina 66, Middle Tennessee 64  
 11/16 Liberty 88, Furman 74  
 12/2 Wofford 74, Middle Tennessee 64 (OT)  
 12/3 ETSU 61, Jacksonville State 59  
 12/14 College of Charleston 86, The Citadel 71

**Division I Independent (1-0)**

11/9 Mercer 66, Chicago State 61

**Horizon (0-2)**

11/22 Cleveland State 72, ETSU 70  
 12/22 Milwaukee 85, Chattanooga 83 (OT)

**Ivy League (0-1)**

12/2 Princeton 70, Furman 69

**Metro Atlantic Athletic Conference (0-1)**

11/24 Canisius 76, Wofford 67

**Mid-Eastern Athletic Conference (3-0)**

11/17 Samford 89, South Carolina State 72  
 11/21 The Citadel 67, North Carolina Central 61  
 11/28 Furman 86, South Carolina State 78

**Missouri Valley Conference (3-1)**

11/10 Furman 99, Belmont 76  
 11/24 Evansville 85, Chattanooga 77  
 12/16 Samford 99, Belmont 93  
 12/19 Samford 79, Valparaiso 61

**Mountain West (0-3)**

11/19 Wyoming 78, Furman 71  
 11/22 Air Force 64, VMI 54  
 12/22 Utah State 80, ETSU 65

**Non-Division I (24-2)**

11/6 ETSU 73, King College 56  
 11/6 Furman 84, North Greenville 68  
 11/6 Clark Atlanta 71, Mercer 64  
 11/6 Chattanooga 89, Covenant 44  
 11/6 Wofford 85, Brevard 68  
 11/7 Western Carolina 106, Dalton State 65  
 11/9 VMI 87, Christendon 53  
 11/14 Samford 96, Mississippi College 52  
 11/16 The Citadel 77, North Greenville 59  
 11/25 VMI 100, Clarks Summit 63  
 12/1 UNCG 88, William Peace 56  
 12/3 Samford 128, LaGrange 82  
 12/5 The Citadel 88, Pfeiffer 60  
 12/9 Furman 100, Bob Jones 58  
 12/10 Chattanooga 112, Tennessee Wesleyan 51  
 12/15 ETSU 105, Tusculum 43  
 12/17 Wofford 105, Kentucky Christian 54  
 12/21 Western Carolina 85, Brescia (Ky.) 47  
 12/21 Mercer 98, Thomas (Ga.) 75  
 12/21 UNCG 135, Virginia Lynchburg 57  
 12/22 VMI 82, Penn State New Kensington 65  
 12/29 Wofford 75, Southern Wesleyan 55  
 12/29 Mercer 74, Talledega 50  
 12/30 The Citadel 106, Toccoa Falls 76  
 12/30 Anderson (S.C.) 79, Furman 74  
 12/30 Western Carolina 90, King (Tenn.) 62

**Northeast (1-0)**

11/24 Samford 79, Merrimack 71

**Ohio Valley Conference (5-2)**

11/14 Morehead State 74, Mercer 66  
 11/19 Chattanooga 68, Tennessee Tech 63  
 11/24 Mercer 60, Tennessee State 59  
 11/26 Chattanooga 72, SEMO 56  
 11/28 Western Carolina 69, Tennessee Tech 65  
 12/3 Morehead State 87, Chattanooga 80  
 12/10 ETSU 73, Tennessee Tech 72

**Patriot League (0-2)**

11/29 Navy 67, VMI 47  
 12/9 American 77, VMI 69

**Southeastern Conference (2-7)**

11/13 South Carolina 74, VMI 64  
 11/14 Tennessee 82, Wofford 61  
 11/14 Vanderbilt 74, UNCG 70  
 11/17 UNCG 78, No. 14 Arkansas 72  
 11/17 No. 22 Alabama 98, Mercer 67  
 12/1 Georgia 80, Mercer 69  
 12/4 Arkansas 97, Furman 83  
 12/19 Western Carolina 63, Vanderbilt 62  
 12/30 Auburn 101, Chattanooga 66

**Southland Conference (1-0)**

11/18 Western Carolina 76, McNeese State 74

**Southwestern Athletic Conference (5-0)**

11/22 Samford 99, Alabama State 67  
 11/24 ETSU 82, Alabama A&M 71  
 12/11 Samford 118, Alabama A&M 91  
 12/10 Chattanooga 88, Alabama A&M 72  
 12/21 Samford 87, Texas Southern 65

America East Conference.....	0-0
American Athletic Conference.....	1-2
ASUN Conference.....	5-2
Atlantic 10 Conference.....	1-2
Atlantic Coast Conference.....	3-3
Big East Conference.....	0-1
Big Sky Conference.....	1-1
Big South Conference.....	7-9
Big Ten Conference.....	0-1
Big 12 Conference.....	0-2
Coastal Athletic Association.....	4-1
Conference USA.....	3-2
Division I Independents.....	1-0
Horizon League.....	0-2
Ivy League.....	0-1
Metro Atlantic Athletic Conference.....	0-1
Mid-Eastern Athletic Conference.....	3-0
Missouri Valley Conference.....	3-1
Mountain West Conference.....	0-3
Non-Division I opponents.....	24-2
Northeast Conference.....	1-0
Ohio Valley Conference.....	5-2
Patriot League.....	0-2
Southeastern Conference.....	2-7
Southland Conference.....	1-0
Southwestern Athletic Conference.....	5-0
Summit League.....	2-1
Sun Belt Conference.....	4-3
Western Athletic Conference.....	0-0

<b>Total.....</b>	<b>78-52</b>
Home.....	52-7
Away.....	19-37
Neutral.....	7-8
vs. Top 25.....	1-3

**Summit League (2-1)**

11/13 South Dakota 85, VMI 81  
 11/24 UNCG 76, Kansas City 64  
 12/20 ETSU 70, Kansas City 57

**Sun Belt (4-3)**

11/17 Furman 89, Coastal Carolina 80  
 11/29 App State 72, ETSU 61  
 11/30 Samford 88, Louisiana 65  
 12/6 South Alabama 83, Mercer 62  
 12/9 Wofford 88, Coastal Carolina 80  
 12/9 Mercer 64, Georgia State 60  
 12/16 Marshall 72, UNCG 65

All Times Eastern



# SPECIALTY STATS LEADERS

30-point games	Ovr.	SoCon
Vonterius Woolbright, WCU	3	2
Marcus Foster, FUR	2	0
Mikeal Brown-Jones, UNCG	2	2
Jalyn McCreary, MER	2	1
AJ Smith, CIT	1	0
Alex Williams, FUR	1	0
Jaden Seymour, ETSU	1	0
Achor Achor, SAM	1	1
Keyshaun Langley, UNCG	1	1
Trey Bonham, UTC	1	1

20-point games	Ovr.	SoCon
Vonterius Woolbright, WCU	17	9
JP Pegues, FUR	9	2
Mikeal Brown-Jones, UNCG	9	5
Achor Achor, SAM	7	4
Jaden Seymour, ETSU	7	4
Corey Tripp, WOF	7	4
Quimari Peterson, ETSU	6	1
Ebby Asamoah, ETSU	6	1
Alex Williams, FUR	6	3
Brennan Watkins, VMI	6	2
Elijah Morgan, CIT	6	5
Marcus Foster, FUR	6	3
Trey Bonham, UTC	6	5
Dillon Bailey, WOF	5	0
Brendan Watkins, VMI	4	3
Keyshaun Langley, UNCG	4	1
Jan Zidek, UTC	4	2
Tyran Cook, VMI	4	2
AJ Smith, CIT	4	2
Jalyn McCreary, MER	4	2
Carter Whitt, FUR	3	2
AJ Staton-McCray, SAM	3	2
Russell Jones Jr., WCU	3	1
Tre Jackson, WCU	3	3
Honor Huff, UTC	3	1
Jermaine Marshall, SAM	2	0
Donovan Atwell, UNCG	2	0
PJay Smith, FUR	2	0
Jake Davis, MER	2	1
DJ Campbell, WCU	2	2
Myles Che, UTC	1	0
Sam Alexis, UTC	1	0
Koree Cotton, VMI	1	0
Chandler Leopard, SAM	1	0
Jeremy Lorenz, WOF	1	0
Kobe Langley, UNCG	1	0
Garrett Hien, FUR	1	0
Robby Carmody, MER	1	1
David Thomas, MER	1	1
Jaden Campbell, SAM	1	1
Taeshaud Jackson II, VMI	1	1

20-rebound games	Ovr.	SoCon
Kyler Filewich, WOF	1	0

15-rebound games	Ovr.	SoCon
Vonterius Woolbright, WCU	7	3
Sam Alexis, UTC	3	1
Kyler Filewich, WOF	2	1
Winston Hill, CIT	1	0
Tyrese Hughey, FUR	1	0
Mikeal Brown-Jones, UNCG	1	1
Marcus Foster, FUR	1	1
Taeshaud Jackson II, VMI	1	1

10-rebound games	Ovr.	SoCon
Vonterius Woolbright, WCU	21	11
Taeshaud Jackson II, VMI	15	6
Kyler Filewich, WOF	13	6
Quentin Millora-Brown, CIT	12	5
Sam Alexis, UTC	11	3
Mikeal Brown-Jones, UNCG	6	4

Jadyn Parker, ETSU	5	3
Karon Boyd, ETSU	4	1
Marcus Foster, FUR	4	4
Tim Ceaser, UNCG	3	0
Stephen Olowoniyi, VMI	3	1
Jaden Seymour, ETSU	3	2
Jermaine Marshall, SAM	2	0
Winston Hill, CIT	2	0
Tyler Millin, UTC	2	1
Achor Achor, SAM	2	1
Tyrese Hughey, FUR	2	0
Jalen Breath, UNCG	2	2
Alex Holt, MER	2	2
Tyrese Hughey, FUR	1	0
Corey Tripp, WOF	1	0
Randy Brady, UTC	1	0
Garrett Hien, FUR	1	0
Jalen Cobb, MER	1	0
Tyler Millin, UTC	1	0
JP Pegues, FUR	1	1
Charles Lampton, WCU	1	1
Alex Williams, FUR	1	1
AJ Staton-McCray, SAM	1	1

10-assist games	Ovr.	SoCon
Kobe Langley, UNCG	3	1
Vonterius Woolbright, WCU	3	3
JP Pegues, FUR	1	0
Carter Whitt, FUR	1	0
Trey Bonham, UTC	1	1

5-block games	Ovr.	SoCon
Jadyn Parker, ETSU	3	2
Sam Alexis, UTC	2	0
Achor Achor, SAM	1	0
Quentin Millora-Brown, CIT	1	0
Charles Lampton, WCU	1	1

5-steal games	Ovr.	SoCon
Jah Quinones, MER	1	0
Garrett Hien, FUR	1	0
Kobe Langley, UNCG	1	0
DJ Hughes, ETSU	1	0
Keyshaun Langley, UNCG	1	0
AJ Staton-McCray, SAM	1	1
Quentin Millora-Brown, CIT	1	1
AJ Clark, VMI	1	1

Triple-doubles	Ovr.	SoCon
Vonterius Woolbright, WCU	3	3


Double-doubles	Ovr.	SoCon
Vonterius Woolbright, WCU	21	11
Quentin Millora-Brown, CIT	10	4
Kyler Filewich, WOF	8	4
Taeshaud Jackson II, VMI	7	4
Sam Alexis, UTC	6	3
Mikeal Brown-Jones, UNCG	5	4
Jadyn Parker, ETSU	4	3
Marcus Foster, FUR	4	4
Jaden Seymour, ETSU	3	2
* Kobe Langley, UNCG	2	1
Winston Hill, CIT	2	0
Achor Achor, SAM	2	1
Corey Tripp, WOF	1	0
Randy Brady, UTC	1	0
Jalyn McCreary, MER	1	0
Jalen Cobb, MER	1	0
Tyler Millin, UTC	1	0
Karon Boyd, ETSU	1	0
Jalen Breath, UNCG	1	1
JP Pegues, FUR	1	1
Stephen Olowoniyi, VMI	1	1
Alex Williams, FUR	1	1
Alex Holt, MER	1	1

AJ Staton-McCray, SAM	1	1
* Trey Bonham, UTC	1	1

20/10 games	Ovr.	SoCon
Vonterius Woolbright, WCU	15	8
Mikeal Brown-Jones, UNCG	2	1
Marcus Foster, FUR	2	2
Jermaine Marshall, SAM	1	0
Sam Alexis, UTC	1	0
* JP Pegues, FUR	1	0
Jalyn McCreary, MER	1	0
Kyler Filewich, WOF	1	0
Achor Achor, SAM	1	1
Jaden Seymour, ETSU	1	1

30/10 games	Ovr.	SoCon
Vonterius Woolbright, WCU	2	1
Jalyn McCreary, MER	1	0
Achor Achor, SAM	1	1

\* points/assists




### The Citadel

(9-16, 1-11 SoCon)

N6	at N.C. State	L, 59-72
N10	BOSTON COLLEGE	L, 71-75
N13	at Presbyterian	L, 64-71
N16	NORTH GREENVILLE	W, 77-59
N20	vs. Idaho State ^	W, 62-61
N21	vs. N.C. Central ^	W, 67-61
N22	at Campbell ^	L, 58-65
N28	CHARLESTON SOUTHERN	W, 81-52
D2	at North Carolina A&T	W, 85-68
D5	PFEIFFER	W, 88-60
D14	at College of Charleston	L, 71-86
D19	at Notre Dame	W, 65-45
D30	TOCCOA FALLS	W, 106-76
J3	*WESTERN CAROLINA	L, 71-80
J6	*SAMFORD	L, 64-80
J10	*at Furman	L, 68-82
J13	*WOFFORD	L, 71-72
J17	*at UNCG	L, 67-73
J20	*at VMI	L, 63-70
J24	*MERCER (ESPN+)	W, 68-66
J27	*at Chattanooga	L, 62-90
J31	FURMAN	L, 79-82 (OT)
F3	*at ETSU	L, 60-62
F7	*at Western Carolina	L, 64-71
F10	*at Wofford	L, 64-77
F14	*UNCG	7 p.m.
F17	*VMI	1 p.m.
F21	*at Mercer	7 p.m.
F24	*CHATTANOOGA	1 p.m.
F28	*ETSU	7 p.m.
M2	*at Samford	3 p.m.
M8-11	at Ingles SoCon Championship (Asheville, N.C.)	

^ - Campbell Classic (Buies Creek, N.C.)




### ETSU

(13-12, 5-7 SoCon)

N7	KING	W, 73-56
N9	at Elon	L, 76-79
N13	at Butler	L, 47-81
N17	DAVIDSON	W, 70-68
N22	at Cleveland State ^	L, 70-72
N24	vs. Alabama A&M ^	W, 82-71
N29	at App State	L, 61-72
D3	at Jacksonville State	W, 61-59
D10	TENNESSEE TECH	W, 73-72
D15	TUSCULUM	W, 105-43
D20	UMKC	W, 70-57
D22	at Utah State	L, 65-80
D29	at East Carolina	W, 86-70
J4	*MERCER	W, 80-69
J6	*at UNCG	L, 54-70
J10	*WESTERN CAROLINA	L, 66-80
J13	*at Furman	L, 73-82
J17	*at Wofford	L, 73-75
J21	*CHATTANOOGA	L, 74-81
J24	*at VMI	W, 74-73
J27	*SAMFORD	L, 72-75
J31	*at Mercer	W, 54-49
F3	*THE CITADEL	W, 62-60
F7	*WOFFORD	W, 57-50
F10	*FURMAN	L, 63-65
F14	*at Chattanooga	7 p.m.
F17	*at Western Carolina	4 p.m.
F21	*VMI	7 p.m.
F24	*at Samford	3 p.m.
F28	*at The Citadel	7 p.m.
M2	*UNCG	4 p.m.
M8-11	at Ingles SoCon Championship (Asheville, N.C.)	

^ - Viking Invitational (Cleveland, Ohio)




### Furman

(13-12, 7-5 SoCon)

N6	NORTH GREENVILLE	W, 84-68
N10	BELMONT	W, 99-76
N16	vs. Liberty ^	L, 74-88
N17	vs. Coastal Carolina ^	W, 89-80
N19	vs. Wyoming ^	L, 71-78
N25	at UAB	L, 86-92
N28	SOUTH CAROLINA STATE	W, 86-78
D2	at Princeton	L, 69-70
D4	at Arkansas	L, 83-97
D9	BOB JONES	W, 100-58
D14	at Tulane	L, 110-117 (20T)
D19	PRESBYTERIAN	W, 76-61
D30	ANDERSON	L, 79-74
J3	*at UNCG	L, 68-79
J6	*at Chattanooga	L, 58-73
J10	*THE CITADEL	W, 82-68
J13	*ETSU	W, 82-73
J17	*at VMI	W, 100-60
J20	*WESTERN CAROLINA	W, 65-62
J24	*SAMFORD	W, 78-68
J27	*at Wofford	L, 67-77
J31	*at The Citadel	W, 82-79 (OT)
F3	*UNCG	L, 87-89
F7	*at Mercer	L, 69-78
F10	*at ETSU	W, 65-63
F14	*VMI	7 p.m.
F18	*CHATTANOOGA	2 p.m.
F21	*at Samford	7:30 p.m.
F24	*WOFFORD&	2 p.m.
F28	*at Western Carolina	7 p.m.
M2	*MERCER	2 p.m.
M8-11	at Ingles SoCon Championship (Asheville, N.C.)	

^ - Myrtle Beach Invitational (Conway, S.C.)




### Mercer

(11-14, 4-8 SoCon)

N6	CLARK ATLANTA	L, 64-71
N9	at Chicago State	W, 66-61
N14	at Morehead State	L, 66-74
N17	at No. 22 Alabama	L, 67-98
N24	vs. Tennessee State ^	W, 60-59
N25	vs. Western Michigan ^	L, 66-72
D1	at Georgia	L, 69-80
D6	SOUTH ALABAMA	L, 62-83
D9	GEORGIA STATE	W, 64-60
D16	FGCU	W, 70-65
D19	QUEENS (N.C.)	W, 84-65
D21	THOMAS	W, 98-75
D29	TALLEDEGA	W, 74-50
J3	*at ETSU	L, 69-80
J6	*at VMI	W, 86-64
J10	*at Wofford	L, 73-74
J13	*WESTERN CAROLINA	L, 52-64
J17	*CHATTANOOGA	L, 60-74
J20	*at Samford	L, 80-87
J24	*at The Citadel	L, 66-68
J27	*at UNCG	W, 70-64
J31	*ETSU	L, 49-54
F3	*VMI	W, 90-69
F7	*FURMAN	W, 78-69
F10	*at Western Carolina	L, 46-79
F14	*WOFFORD	7 p.m.
F17	*SAMFORD	2 p.m.
F21	*THE CITADEL	7 p.m.
F24	*UNCG	4:30 p.m.
F28	*at Chattanooga	7 p.m.
M2	*at Furman	2 p.m.
M8-11	at Ingles SoCon Championship (Asheville, N.C.)	

^ - Emerald Coast Classic (Destin, Fla.)



### UNCG

(17-8, 8-4 SoCon)

N10	NORTH CAROLINA A&T	W, 94-78
N14	at Vanderbilt	L, 70-74
N17	at Arkansas	W, 78-72
N24	vs. Kansas City ^	W, 76-64
N25	vs. Delaware ^	W, 88-77
N26	vs. UIC ^	W, 58-57
D1	WILLIAM PEACE	W, 88-56
D7	EASTERN KENTUCKY	W, 87-85 (OT)
D10	ELON	W, 82-73
D16	at Marshall	L, 65-72
D19	at High Point	L, 63-74
D21	VIRGINIA LYNCHBURG	W, 135-57
D29	at No. 21 Texas	L, 37-72
J3	*FURMAN	W, 79-68
J6	*ETSU	W, 70-54
J11	*at Samford	L, 70-79
J13	*at Chattanooga	W, 70-54
J17	*THE CITADEL	W, 73-67
J20	*WOFFORD	W, 82-59
J24	*at Western Carolina	W, 85-82 (OT)
J27	*MERCER	L, 64-70
J31	*at VMI	W, 85-79
F4	*at Furman	W, 89-87
F8	*SAMFORD	L, 69-78
F10	*CHATTANOOGA	L, 61-89
F14	*at The Citadel	7 p.m.
F17	*at Wofford	7 p.m.
F21	*WESTERN CAROLINA	6 p.m.
F24	*at Mercer	4:30 p.m.
F28	*VMI	7 p.m.
M2	*at ETSU	4 p.m.
M8-11	at Ingles SoCon Championship (Asheville, N.C.)	

^ - Baha Mar Hoops Nassau Championship (Nassau, Bahamas)



### Samford

(22-3, 11-1 SoCon)

N6	at Purdue	L, 45-98
N10	at VCU	L, 65-75
N14	MISSISSIPPI COLLEGE	W, 96-52
N17	SOUTH CAROLINA STATE	W, 89-72
N22	ALABAMA STATE ^	W, 99-67
N24	MERRIMACK ^	W, 79-71
N25	NORTH CAROLINA A&T ^	W, 101-83
N30	LOUISIANA	W, 88-65
D3	LAGRANGE	W, 128-82
D11	ALABAMA A&M	W, 118-91
D16	BELMONT	W, 99-93
D19	at Valparaiso	W, 79-61
D21	at Texas Southern	W, 87-65
J3	*CHATTANOOGA	W, 89-74
J6	*at The Citadel	W, 80-64
J11	*UNCG	W, 79-70
J13	*VMI	W, 134-96
J17	*at Western Carolina	W, 75-71
J20	*MERCER	W, 87-80
J24	*at Furman	L, 68-78
J27	*at ETSU	W, 75-72
J31	*WOFFORD	W, 81-79
F3	*at Chattanooga	W, 78-56
F8	*at UNCG	W, 78-69
F10	*at VMI	W, 102-63
F14	*WESTERN CAROLINA	8 p.m. CT
F17	*at Mercer	1 p.m. CT
F21	*FURMAN	6:30 p.m. CT
F24	*ETSU	2 p.m. CT
F28	*at Wofford	7 p.m. CT
M2	*THE CITADEL	2 p.m. CT
M8-11	at Ingles SoCon Championship (Asheville, N.C.)	


^ - Samford MTE



### Chattanooga

(17-8, 9-3 SoCon)

N6	COVENANT	W, 89-44
N10	at Louisville	W, 81-71
N14	BELLARMINE	W, 72-64
N19	TENNESSEE TECH	W, 68-63
N24	vs. Evansville	L, 77-85
N26	vs. SEMO	W, 72-56
N29	at Lipscomb	L, 68-82
D3	at Morehead State	L, 80-87
D10	TENNESSEE WESLEYAN	W, 112-51
D16	at Alabama A&M	W, 88-72
D19	GARDNER-WEBB	W, 69-66
D22	at Milwaukee	L, 83-85 (OT)
D30	at Auburn	L, 66-101
J3	*at Samford	L, 74-89
J6	*FURMAN	W, 73-58
J11	*VMI	W, 109-61
J13	*UNCG	L, 54-70
J17	*at Mercer	W, 74-60
J21	*at ETSU	W, 81-74
J24	*at Wofford	W, 79-65
J27	*THE CITADEL	W, 90-62
J31	*at Western Carolina	W, 91-85
F3	*SAMFORD	L, 56-78
F8	*at VMI	W, 88-84
F10	*at UNCG	W, 89-61
F14	*ETSU	7 p.m.
F18	*at Furman	2 p.m.
F21	*WOFFORD	7 p.m.
F24	*at The Citadel	1 p.m.
F28	*MERCER	7 p.m.
M2	*WESTERN CAROLINA	2 p.m.
M8-11	at Ingles SoCon Championship (Asheville, N.C.)	




### VMI

(4-21, 1-11 SoCon)

N6	at Richmond	L, 75-93
N9	CHRISTENDOM	W, 87-53
N13	at South Carolina ^	L, 64-74
N17	vs. South Dakota ^	L, 81-85
N18	vs. Northern Arizona ^	L, 69-78
N22	at Air Force	L, 54-64
N25	CLARKS SUMMIT	W, 100-63
N29	at Navy	L, 47-67
D2	PRESBYTERIAN	L, 71-75
D9	AMERICAN	L, 69-77
D12	at Radford	L, 56-73
D17	at Longwood	L, 49-68
D22	PENN STATE NEW KENSINGTON	W, 82-65
J3	*at Wofford	L, 85-87 (OT)
J6	*MERCER	L, 64-86
J11	*at Chattanooga	L, 61-109
J13	*at Samford	L, 96-134
J17	*FURMAN	L, 60-100
J20	*THE CITADEL	W, 70-63
J24	*ETSU	L, 73-74
J27	*at Western Carolina	L, 77-102
J31	*UNCG	L, 79-85
F3	*at Mercer	L, 69-90
F8	*CHATTANOOGA	L, 84-88
F10	*SAMFORD	L, 63-102
F14	*at Furman	7 p.m.
F17	*at The Citadel	7 p.m.
F21	*at ETSU	1 p.m.
F24	*WESTERN CAROLINA	7 p.m.
F28	*at UNCG	7 p.m.
M2	*WOFFORD	1 p.m.
M8-11	at Ingles SoCon Championship (Asheville, N.C.)	

^ - Arizona Tipoff (Glendale, Ariz.)




### Western Carolina

(18-7, 7-5 SoCon)

N7	DALTON STATE	W, 106-65
N11	at Notre Dame	W, 77-61
N13	at Middle Tennessee	W, 66-64
N18	MCNEESE STATE	W, 76-64
N26	NORTH ALABAMA ^	W, 81-63
N28	at Tennessee Tech ^	W, 69-65
D2	at Garner-Webb	L, 77-82
D5	at High Point	L, 71-97
D9	USC ASHEVILLE	W, 78-63
D16	at USC Upstate	W, 70-53
D19	at Vanderbilt	W, 63-62
D21	BRESCIA	W, 85-47
D30	KING COLLEGE	W, 90-62
J3	*at The Citadel	W, 80-71
J6	*WOFFORD	W, 70-66
J10	*at ETSU	W, 80-66
J13	*at Mercer	W, 64-52
J17	*SAMFORD	L, 71-75
J20	*at Furman	L, 62-65
J24	*UNCG	L, 82-85 (OT)
J27	*VMI	W, 102-77
J31	*CHATTANOOGA	L, 85-91
F3	*at Wofford	L, 86-88 (OT)
F7	*THE CITADEL	W, 71-64
F10	*MERCER	W, 79-46
F14	*at Samford	9 p.m.
F17	*ETSU	4 p.m.
F21	*at UNCG	7 p.m.
F24	*at VMI	1 p.m.
F28	*FURMAN	7 p.m.
M2	*at Chattanooga	2 p.m.
M8-11	at Ingles SoCon Championship (Asheville, N.C.)	

^ - Southeast Triangular



### Wofford

(14-11, 7-5 SoCon)

N6	BREYARD	W, 85-68
N11	HIGH POINT	W, 99-98
N14	at Tennessee	L, 61-82
N19	at Virginia Tech	L, 76-98
N24	vs. Canisius ^	L, 67-76
N25	vs. UNC Asheville ^	L, 82-85 (OT)
N26	vs. Lipscomb ^	L, 78-85
D2	at Middle Tennessee	W, 74-64 (OT)
D6	at Gardner-Webb	W, 81-66
D9	at Coastal Carolina	W, 88-80
D17	KENTUCKY CHRISTIAN	W, 105-54
D20	at Oklahoma State	L, 70-76
D29	SOUTHERN WESLEYAN	W, 75-55
J3	*VMI	W, 87-85 (OT)
J6	*at Western Carolina	L, 66-70
J10	*MERCER	W, 74-73
J13	*at The Citadel	W, 72-71
J17	*ETSU	W, 75-73
J20	*at UNCG	L, 59-82
J24	*CHATTANOOGA	L, 65-79
J27	*FURMAN	W, 77-67
J31	*at Samford	L, 79-81
F3	*WESTERN CAROLINA	W, 88-86 (OT)
F7	*at ETSU	L, 50-57
F10	*THE CITADEL	W, 77-64
F14	*at Mercer	7 p.m.
F17	*UNCG	7 p.m.
F21	*at Chattanooga	7 p.m.
F24	*at Furman	2 p.m.
F28	*SAMFORD	7 p.m.
M2	*at VMI	1 p.m.
M8-11	at Ingles SoCon Championship (Asheville, N.C.)	

^ - Northern Classic (Montreal, Quebec)

## Southern Conference men's basketball media relations information

<p><b>The Citadel (CitadelSports.com)</b>                  Ryan Ilardi (rilardi@citadel.edu)                  Office: 843-953-1639</p> <p><b>ETSU (ETSUBucs.com)</b>                  Kevin Brown (brownk@etsu.edu)                  Office: 423-439-5263</p> <p><b>Furman (FurmanPaladins.com)</b>                  Jordan Caskey (jordan.caskey@furman.edu)                  Office: 864-294-3065</p> <p><b>Mercer (MercerBears.com)</b>                  Makenzie Jones (jones_m@mercer.edu)                  Office: 478-301-5218</p> <p><b>UNCG (UNCGSpartans.com)</b>                  Denise Archetto (d_archetto@uncg.edu)                  Office: 770-598-2901</p> <p><b>Samford (SamfordSports.com)</b>                  Joey Mullins (jimmulli1@samford.edu)                  Office: 205-726-4217</p>	<p><b>Chattanooga (GoMocs.com)</b>                  Corey Belonzi (corey-belonzi@utc.edu)                  Office: 423-425-2116</p> <p><b>VMI (VMIKeydets.com)</b>                  Daniel Whitehead (whiteheadk@vmi.edu)                  Office: 540-464-7514</p> <p><b>Western Carolina (CatamountSports.com)</b>                  Daniel Hooker (dhooker@email.wcu.edu)                  Office: 828-227-2339</p> <p><b>Wofford (WoffordTerriers.com)</b>                  Tyler Zaubi (zaubitg@wofford.edu)                  Office: 864-597-4092</p> <p><b>Southern Conference (SoConSports.com)</b>                  Ralan Wardlaw (rwardlaw@socon.org)                  Office: 864-591-5100 // Cell: 864-941-6276</p>	
--	--	--

2023-24 Southern Conference  
CONFERENCE BASKETBALL STATISTICS  
Through games of Feb 10, 2024 (All games)

SCORING OFFENSE	G	W-L	Pts	Avg/G
1. Samford	25	22-3	2199	88.0
2. Furman	25	13-12	2004	80.2
3. Chattanooga	25	17-8	1983	79.3
4. Western Carolina	25	18-7	1935	77.4
5. UNCG	25	17-8	1918	76.7
6. Wofford	25	14-11	1910	76.4
7. VMI	25	4-21	1785	71.4
8. The Citadel	25	9-16	1755	70.2
9. ETSU	25	13-12	1741	69.6
10. Mercer	25	11-14	1729	69.2

SCORING DEFENSE	G	Pts	Avg/G
1. Western Carolina	25	1704	68.2
2. ETSU	25	1709	68.4
3. The Citadel	25	1756	70.2
4. Mercer	25	1759	70.4
5. Chattanooga	25	1774	71.0
6. UNCG	25	1777	71.1
7. Samford	25	1847	73.9
8. Wofford	25	1875	75.0
9. Furman	25	1911	76.4
10. VMI	25	2055	82.2

SCORING MARGIN	G	Offense	Defense	Margin
1. Samford	25	88.0	73.9	+14.1
2. Western Carolina	25	77.4	68.2	+9.2
3. Chattanooga	25	79.3	71.0	+8.4
4. UNCG	25	76.7	71.1	+5.6
5. Furman	25	80.2	76.4	+3.7
6. Wofford	25	76.4	75.0	+1.4
7. ETSU	25	69.6	68.4	+1.3
8. The Citadel	25	70.2	70.2	+0.0
9. Mercer	25	69.2	70.4	-1.2
10. VMI	25	71.4	82.2	-10.8

FREE THROW PCT	G	FTM	FTA	Pct.
1. Chattanooga	25	320	436	.734
2. Furman	25	369	510	.724
3. The Citadel	25	323	447	.723
4. UNCG	25	289	401	.721
5. Samford	25	364	508	.717
6. ETSU	25	351	497	.706
7. Western Carolina	25	304	434	.700
8. VMI	25	285	414	.688
9. Mercer	25	275	421	.653
10. Wofford	25	271	436	.622

FIELD GOAL PERCENTAGE	G	FGM	FGA	Pct.
1. Samford	25	788	1582	.498
2. Chattanooga	25	699	1469	.476
3. Wofford	25	702	1503	.467
4. UNCG	25	689	1492	.462
5. Western Carolina	25	710	1550	.458
6. The Citadel	25	636	1401	.454
7. Furman	25	699	1560	.448
8. Mercer	25	649	1489	.436
9. VMI	25	663	1525	.435
10. ETSU	25	601	1517	.396

FIELD GOAL PCT DEFENSE	G	FGM	FGA	Pct.
1. Western Carolina	25	624	1528	.408
2. UNCG	25	596	1458	.409
3. Chattanooga	25	640	1531	.418
4. ETSU	25	600	1414	.424
5. Samford	25	632	1480	.427
6. Wofford	25	648	1477	.439
7. Mercer	25	598	1361	.439
8. The Citadel	25	664	1484	.447
9. VMI	25	751	1651	.455
10. Furman	25	726	1577	.460

3-POINT FG PCT	G	3FGM	3FGA	Pct.
1. Samford	25	259	636	.407
2. UNCG	25	251	635	.395
3. Western Carolina	25	211	576	.366
4. Wofford	25	235	651	.361
5. Chattanooga	25	265	737	.360
6. Mercer	25	156	473	.330
7. The Citadel	25	160	488	.328
8. Furman	25	237	728	.326
9. VMI	25	174	537	.324
10. ETSU	25	188	642	.293

3-POINT FG PCT DEFENSE	G	3FGM	3FGA	Pct.
1. ETSU	25	168	522	.322
2. UNCG	25	217	666	.326
3. Western Carolina	25	144	437	.330
4. Chattanooga	25	214	647	.331
5. Furman	25	179	536	.334
6. Mercer	25	160	473	.338
7. The Citadel	25	205	601	.341
8. Samford	25	202	587	.344
9. VMI	25	230	654	.352
10. Wofford	25	213	604	.353

REBOUNDING OFFENSE	G	Rebounds	Avg/G
1. Western Carolina	25	1000	40.0
2. ETSU	25	973	38.9
3. Furman	25	954	38.2
4. VMI	25	945	37.8
5. Wofford	25	929	37.2
6. Chattanooga	25	922	36.9
7. Samford	25	913	36.5
8. UNCG	25	910	36.4
9. The Citadel	25	882	35.3
10. Mercer	25	872	34.9

REBOUNDING DEFENSE	G	Rebounds	Avg/G
1. The Citadel	25	811	32.4
2. Wofford	25	821	32.8
3. Chattanooga	25	844	33.8
4. UNCG	25	856	34.2
5. Mercer	25	882	35.3
Western Carolina	25	882	35.3
7. Samford	25	887	35.5
8. Furman	25	901	36.0
9. ETSU	25	915	36.6
10. VMI	25	958	38.3

2023-24 Southern Conference  
CONFERENCE BASKETBALL STATISTICS  
Through games of Feb 10, 2024 (All games)

REBOUNDING MARGIN	G	Team	Avg.	Opp.	Avg.	Margin
1. Western Carolina	25	1000	40.0	882	35.3	+4.7
2. Wofford	25	929	37.2	821	32.8	+4.3
3. Chattanooga	25	922	36.9	844	33.8	+3.1
4. The Citadel	25	882	35.3	811	32.4	+2.8
5. ETSU	25	973	38.9	915	36.6	+2.3
6. UNCG	25	910	36.4	856	34.2	+2.2
7. Furman	25	954	38.2	901	36.0	+2.1
8. Samford	25	913	36.5	887	35.5	+1.0
9. Mercer	25	872	34.9	882	35.3	-0.4
10. VMI	25	945	37.8	958	38.3	-0.5

BLOCKED SHOTS	G	No.	Avg/G
1. ETSU	25	125	5.0
2. Samford	25	97	3.9
3. Chattanooga	25	95	3.8
4. Western Carolina	25	89	3.6
5. Mercer	25	80	3.2
6. Furman	25	71	2.8
7. Wofford	25	70	2.8
8. UNCG	25	65	2.6
9. VMI	25	62	2.5
10. The Citadel	25	61	2.4

ASSISTS	G	No.	Avg/G
1. Samford	25	466	18.6
2. Furman	25	419	16.8
3. Wofford	25	387	15.5
4. UNCG	25	378	15.1
5. Chattanooga	25	347	13.9
6. Mercer	25	327	13.1
7. Western Carolina	25	291	11.6
8. ETSU	25	281	11.2
9. The Citadel	25	277	11.1
10. VMI	25	274	11.0

STEALS	G	No.	Avg/G
1. Samford	25	277	11.1
2. Furman	25	187	7.5
3. Mercer	25	183	7.3
4. ETSU	25	178	7.1
5. Chattanooga	25	169	6.8
6. UNCG	25	164	6.6
7. VMI	25	137	5.5
8. The Citadel	25	128	5.1
9. Western Carolina	25	112	4.5
10. Wofford	25	105	4.2

TURNOVER MARGIN	G	Team	Avg.	Opp.	Avg.	Margin
1. Samford	25	332	13.3	438	17.5	+4.2
2. Mercer	25	295	11.8	321	12.8	+1.0
3. ETSU	25	303	12.1	320	12.8	+0.7
4. UNCG	25	269	10.8	276	11.0	+0.3
5. Western Carolina	25	251	10.0	245	9.8	-0.2
6. Furman	25	316	12.6	308	12.3	-0.3
7. Chattanooga	25	295	11.8	272	10.9	-0.9
8. The Citadel	25	297	11.9	263	10.5	-1.4
9. Wofford	25	289	11.6	236	9.4	-2.1
10. VMI	25	401	16.0	285	11.4	-4.6

ASSIST/TURNOVER RATIO	G	Ast.	Avg.	T/O	Avg.	Ratio
1. UNCG	25	378	15.1	269	10.8	1.4
2. Samford	25	466	18.6	332	13.3	1.4
3. Wofford	25	387	15.5	289	11.6	1.3
4. Furman	25	419	16.8	316	12.6	1.3
5. Chattanooga	25	347	13.9	295	11.8	1.2
6. Western Carolina	25	291	11.6	251	10.0	1.2
7. Mercer	25	327	13.1	295	11.8	1.1
8. The Citadel	25	277	11.1	297	11.9	0.9
9. ETSU	25	281	11.2	303	12.1	0.9
10. VMI	25	274	11.0	401	16.0	0.7

OFFENSIVE REBOUNDS	G	No.	Avg/G
1. ETSU	25	343	13.7
2. Mercer	25	286	11.4
3. Furman	25	283	11.3
4. Samford	25	279	11.2
5. Western Carolina	25	264	10.6
6. Wofford	25	260	10.4
7. UNCG	25	253	10.1
8. VMI	25	246	9.8
9. The Citadel	25	235	9.4
10. Chattanooga	25	225	9.0

DEFENSIVE REBOUNDS	G	No.	Avg/G
1. Western Carolina	25	736	29.4
2. VMI	25	699	28.0
3. Chattanooga	25	697	27.9
4. Furman	25	671	26.8
5. Wofford	25	669	26.8
6. UNCG	25	657	26.3
7. The Citadel	25	647	25.9
8. Samford	25	634	25.4
9. ETSU	25	630	25.2
10. Mercer	25	586	23.4

DEFENSIVE REB PCT.	G	D-Reb	Opp. OR	D-Reb%
1. Wofford	25	669	210	.761
2. Western Carolina	25	736	244	.751
3. The Citadel	25	647	218	.748
4. Chattanooga	25	697	257	.731
5. Furman	25	671	249	.729
6. UNCG	25	657	261	.716
7. VMI	25	699	283	.712
8. ETSU	25	630	261	.707
9. Mercer	25	586	252	.699
10. Samford	25	634	294	.683

OFFENSIVE REB PCT.	G	O-Reb	Opp. DR	O-Reb%
1. ETSU	25	343	654	.344
2. Samford	25	279	593	.320
3. Mercer	25	286	630	.312
4. Furman	25	283	652	.303
5. Wofford	25	260	611	.299
6. UNCG	25	253	595	.298
7. Western Carolina	25	264	638	.293
8. The Citadel	25	235	593	.284
9. Chattanooga	25	225	587	.277
10. VMI	25	246	675	.267



2023-24 Southern Conference  
CONFERENCE BASKETBALL STATISTICS  
Through games of Feb 10, 2024 (All games)

3-POINT FG MADE	G	No.	Avg/G
1. Chattanooga	25	265	10.6
2. Samford	25	259	10.4
3. UNCG	25	251	10.0
4. Furman	25	237	9.5
5. Wofford	25	235	9.4
6. Western Carolina	25	211	8.4
7. ETSU	25	188	7.5
8. VMI	25	174	7.0
9. The Citadel	25	160	6.4
10. Mercer	25	156	6.2

2023-24 Southern Conference  
CONFERENCE BASKETBALL STATISTICS  
Through games of Feb 10, 2024 (All games)

Team	Conference	Pct.	PF	PA	Overall	Pct.	PF	PA	Current unbeaten streak
Samford	11-1	.917	85.5	72.7	22-3	.880	88.0	73.9	Samford -- 5
Chattanooga	9-3	.750	79.8	70.6	17-8	.680	79.3	71.0	Chattanooga -- 2
UNCG	8-4	.667	74.8	72.2	17-8	.680	76.7	71.1	Western Carolina -- 2
Western Carolina	7-5	.583	77.7	70.5	18-7	.720	77.4	68.2	Wofford -- 1
Wofford	7-5	.583	72.4	74.0	14-11	.560	76.4	75.0	Furman -- 1
Furman	7-5	.583	75.2	72.4	13-12	.520	80.2	76.4	
ETSU	5-7	.417	66.8	69.1	13-12	.520	69.6	68.4	
Mercer	4-8	.333	68.2	70.5	11-14	.440	69.2	70.4	
The Citadel	1-11	.083	66.8	75.4	9-16	.360	70.2	70.2	
VMI	1-11	.083	73.4	93.3	4-21	.160	71.4	82.2	

TEAM SUMMARIES	G	PF-PA	Avg score	Margin	FG-FGA	Pct.	3FG-FGA	Pct.	FT-FTA	Pct.	RebF	RebA	Margin
Chattanooga	25	1983-1774	79.3-71.0	+8.4	699-1469	.476	265-737	.360	320-436	.734	922	844	+3.1
ETSU	25	1741-1709	69.6-68.4	+1.3	601-1517	.396	188-642	.293	351-497	.706	973	915	+2.3
Furman	25	2004-1911	80.2-76.4	+3.7	699-1560	.448	237-728	.326	369-510	.724	954	901	+2.1
Mercer	25	1729-1759	69.2-70.4	-1.2	649-1489	.436	156-473	.330	275-421	.653	872	882	-0.4
Samford	25	2199-1847	88.0-73.9	+14.1	788-1582	.498	259-636	.407	364-508	.717	913	887	+1.0
The Citadel	25	1755-1756	70.2-70.2	+0.0	636-1401	.454	160-488	.328	323-447	.723	882	811	+2.8
UNCG	25	1918-1777	76.7-71.1	+5.6	689-1492	.462	251-635	.395	289-401	.721	910	856	+2.2
VMI	25	1785-2055	71.4-82.2	-10.8	663-1525	.435	174-537	.324	285-414	.688	945	958	-0.5
Western Carolina	25	1935-1704	77.4-68.2	+9.2	710-1550	.458	211-576	.366	304-434	.700	1000	882	+4.7
Wofford	25	1910-1875	76.4-75.0	+1.4	702-1503	.467	235-651	.361	271-436	.622	929	821	+4.3

ATTENDANCE	Home	Average	Away	Average	Neutral	Average	Total	Average
Chattanooga	12-38880	3240	13-41982	3229	0-0	0	25-80862	3234
ETSU	12-44462	3705	12-31144	2595	1-597	597	25-76203	3048
Furman	11-22090	2008	12-46611	3884	2-2635	1318	25-71336	2853
Mercer	12-21237	1770	11-30756	2796	2-250	125	25-52243	2090
Samford	14-23220	1659	11-46050	4186	0-0	0	25-69270	2771
The Citadel	10-19023	1902	13-44307	3408	2-51	26	25-63381	2535
UNCG	12-18161	1513	10-54805	5480	3-939	313	25-73905	2956
VMI	12-20108	1676	11-35349	3214	2-2239	1120	25-57696	2308
Western Carolina	13-33582	2583	12-30564	2547	0-0	0	25-64146	2566
Wofford	11-15912	1447	11-43110	3919	3-7700	2567	25-66722	2669
Totals	119-256675	2157	116-404678	3489	15-14411	961	250-675764	2703

2023-24 Southern Conference  
INDIVIDUAL BASKETBALL STATISTICS  
Through games of Feb 10, 2024 (All games)

To be ranked, a player must appear in at least 75.0% of their team's games.

SCORING							REBOUNDING						
	Cl	G	FG	3FG	FT	Pts Avg/G		Cl	G	Off	Def	Total	Avg/G
1. Vonterius Woolbright-WCU	Sr	25	195	9	160	559 22.4	1. Vonterius Woolbright-WCU	Sr	25	63	244	307	12.3
2. Mikeal Brown-Jones-UNCG	Sr	21	145	23	126	439 20.9	2. Taeshaud Jackson-VMI	So	25	70	183	253	10.1
3. JP Pegues-FUR	Jr	22	113	52	82	360 16.4	3. Sam Alexis-UTC	So	25	65	163	228	9.1
4. Corey Tripp-WOF	Jr	25	157	38	56	408 16.3	4. Quenti Millora-Brown-CIT		25	73	154	227	9.1
5. Honor Huff-UTC	So	25	127	76	74	404 16.2	5. Kyler Filewich-WOF	Sr	25	80	143	223	8.9
6. AJ Smith-CIT	So	22	130	25	68	353 16.0	6. Mikeal Brown-Jones-UNCG	Sr	21	49	120	169	8.0
7. Achor Achor-SAM	Jr	25	142	22	77	383 15.3	7. Karon Boyd-ETSU	So	20	65	77	142	7.1
8. Jaden Seymour-ETSU	Jr	25	127	34	91	379 15.2	8. Jady Parker-ETSU	Jr	25	73	93	166	6.6
9. Alex Williams-FUR	Jr	20	104	53	41	302 15.1	9. Jaden Seymour-ETSU	Jr	25	45	119	164	6.6
10. Brennan Watkins-VMI	Jr	22	109	47	67	332 15.1	10. Achor Achor-SAM	Jr	25	51	97	148	5.9
11. Jalyn McCreary-MER	Sr	22	132	1	65	330 15.0	11. Jalen Breath-UNCG	So	25	65	82	147	5.9
12. Ebby Asamoah-ETSU	Sr	24	116	69	58	359 15.0	12. Stephen Olowoniyi-VMI	Fr	25	38	107	145	5.8
13. Elijah Morgan-CIT	Sr	25	121	73	58	373 14.9	13. A.J. Staton-McCray-SAM	Jr	25	26	97	123	4.9
14. Keyshaun Langley-UNCG	Sr	24	120	58	51	349 14.5	Tyler Millin-UTC	Sr	25	33	90	123	4.9
15. Tre Jackson-WCU	Sr	25	121	81	24	347 13.9	15. Alex Williams-FUR	Jr	20	24	73	97	4.9
16. Tyran Cook-VMI	Fr	25	127	32	47	333 13.3	16. Jalyn McCreary-MER	Sr	22	37	69	106	4.8
17. Quimari Peterson-ETSU	Jr	25	120	23	60	323 12.9	17. Corey Tripp-WOF	Jr	25	21	98	119	4.8
18. A.J. Staton-McCray-SAM	Jr	25	110	35	62	317 12.7	18. Alex Holt-MER	Jr	24	43	71	114	4.8
19. DJ Campbell-WCU	So	25	116	22	45	299 12.0	19. Jackson Sivills-WOF	Jr	25	27	89	116	4.6
20. Russell Jones Jr.-WCU	Sr	24	101	64	21	287 12.0	Jah Quinones-MER	So	25	42	74	116	4.6
21. Dillon Bailey-WOF	Jr	25	92	48	63	295 11.8							
Jan Zidek-UTC	Sr	25	97	38	63	295 11.8							
23. Sam Alexis-UTC	So	25	123	12	29	287 11.5							
24. Madison Durr-CIT	So	25	94	14	75	277 11.1							
25. Jaden Campbell-SAM	Sr	24	88	35	52	263 11.0							
26. Donovan Atwell-UNCG	So	25	87	66	28	268 10.7							
27. Quenti Millora-Brown-CIT		25	99	3	58	259 10.4							
28. PJay Smith-FUR	Jr	25	83	53	29	248 9.9							
29. Kyler Filewich-WOF	Sr	25	110	0	25	245 9.8							
30. Jackson Sivills-WOF	Jr	25	87	45	25	244 9.8							

FIELD GOAL PCT						ASSISTS			
	Cl	G	FGM	FGA	Pct.		Cl	G	No. Avg/G
1. Achor Achor-SAM	Jr	25	142	238	.597	1. Kobe Langley-UNCG	Sr	25	147 5.9
2. Kyler Filewich-WOF	Sr	25	110	189	.582	2. Vonterius Woolbright-WCU	Sr	25	137 5.5
3. Sam Alexis-UTC	So	25	123	216	.569	3. Rylan Jones-SAM	Sr	25	128 5.1
4. Mikeal Brown-Jones-UNCG	Sr	21	145	256	.566	4. JP Pegues-FUR	Jr	22	106 4.8
5. Quenti Millora-Brown-CIT		25	99	175	.566	5. Carter Whitt-FUR	Jr	25	95 3.8
6. Stephen Olowoniyi-VMI	Fr	25	87	155	.561	6. Corey Tripp-WOF	Jr	25	86 3.4
7. DJ Nussbaum-VMI	Sr	24	73	131	.557	7. Quimari Peterson-ETSU	Jr	25	84 3.4
8. Jaden Campbell-SAM	Sr	24	88	164	.537	8. Keyshaun Langley-UNCG	Sr	24	80 3.3
9. DJ Campbell-WCU	So	25	116	222	.523	9. Madison Durr-CIT	So	25	79 3.2
10. Jalyn McCreary-MER	Sr	22	132	254	.520	10. Kyler Filewich-WOF	Sr	25	78 3.1
11. Garrett Hien-FUR	Sr	25	76	150	.507	11. Brennan Watkins-VMI	Jr	22	66 3.0
12. Jan Zidek-UTC	Sr	25	97	198	.490	12. Dallas Graziani-SAM	Jr	25	67 2.7
13. Jackson Sivills-WOF	Jr	25	87	179	.486	13. Honor Huff-UTC	So	25	65 2.6
14. Vonterius Woolbright-WCU	Sr	25	195	417	.468	14. Tyran Cook-VMI	Fr	25	59 2.4
15. AJ Smith-CIT	So	22	130	281	.463	Garrett Hien-FUR	Sr	25	59 2.4

2023-24 Southern Conference  
INDIVIDUAL BASKETBALL STATISTICS  
Through games of Feb 10, 2024 (All games)

FREE THROW PCT	Cl	G	FTM	FTA	Pct.
1. Elijah Morgan-CIT	Sr	25	58	66	.879
2. Brennan Watkins-VMI	Jr	22	67	77	.870
3. JP Pegues-FUR	Jr	22	82	95	.863
4. Keyshaun Langley-UNCG	Sr	24	51	60	.850
5. Jaden Campbell-SAM	Sr	24	52	63	.825
6. A.J. Staton-McCray-SAM	Jr	25	62	76	.816
7. AJ Smith-CIT	So	22	68	84	.810
8. Jan Zidek-UTC	Sr	25	63	78	.808
9. Madison Durr-CIT	So	25	75	93	.806
10. Honor Huff-UTC	So	25	74	93	.796
11. Ebby Asamoah-ETSU	Sr	24	58	73	.795
12. Mikeal Brown-Jones-UNCG	Sr	21	126	159	.792
13. Corey Tripp-WOF	Jr	25	56	71	.789
14. Quimari Peterson-ETSU	Jr	25	60	77	.779
15. Alex Williams-FUR	Jr	20	41	53	.774

STEALS	Cl	G	No.	Avg/G
1. Kobe Langley-UNCG	Sr	25	56	2.2
2. A.J. Staton-McCray-SAM	Jr	25	46	1.8
3. Quimari Peterson-ETSU	Jr	25	43	1.7
4. Honor Huff-UTC	So	25	42	1.7
5. Dallas Graziani-SAM	Jr	25	40	1.6
6. Carter Whitt-FUR	Jr	25	38	1.5
7. Keyshaun Langley-UNCG	Sr	24	36	1.5
8. Rylan Jones-SAM	Sr	25	36	1.4
9. JP Pegues-FUR	Jr	22	28	1.3
10. Taeshaud Jackson-VMI	So	25	30	1.2
11. PJay Smith-FUR	Jr	25	29	1.2
12. Russell Jones Jr.-WCU	Sr	24	27	1.1
13. Jalyn McCreary-MER	Sr	22	24	1.1
14. Tre Jackson-WCU	Sr	25	27	1.1
Jalen Cobb-MER	Sr	25	27	1.1

3-POINT FG PCT	Cl	G	3FG	FGA	Pct.
1. Chase Cormier-WOF	So	23	43	86	.500
Mikeal Brown-Jones-UNCG	Sr	21	23	46	.500
3. Chandler Leopard-SAM	Sr	25	25	52	.481
4. Jaden Campbell-SAM	Sr	24	35	75	.467
5. A.J. Staton-McCray-SAM	Jr	25	35	81	.432
6. Russell Jones Jr.-WCU	Sr	24	64	155	.413
7. Elijah Morgan-CIT	Sr	25	73	177	.412
8. Jackson Sivills-WOF	Jr	25	45	110	.409
9. Alex Williams-FUR	Jr	20	53	130	.408
10. Keyshaun Langley-UNCG	Sr	24	58	143	.406
11. Donovan Atwell-UNCG	So	25	66	164	.402
12. Rylan Jones-SAM	Sr	25	37	95	.389
13. Jake Davis-MER	Fr	25	44	114	.386
14. Tre Jackson-WCU	Sr	25	81	216	.375
15. Honor Huff-UTC	So	25	76	204	.373

3-POINT FG MADE	Cl	G	3FG	Avg/G
1. Tre Jackson-WCU	Sr	25	81	3.2
2. Honor Huff-UTC	So	25	76	3.0
3. Elijah Morgan-CIT	Sr	25	73	2.9
4. Ebby Asamoah-ETSU	Sr	24	69	2.9
5. Russell Jones Jr.-WCU	Sr	24	64	2.7
6. Alex Williams-FUR	Jr	20	53	2.7
7. Donovan Atwell-UNCG	So	25	66	2.6
8. Keyshaun Langley-UNCG	Sr	24	58	2.4
9. JP Pegues-FUR	Jr	22	52	2.4
10. Brennan Watkins-VMI	Jr	22	47	2.1
11. PJay Smith-FUR	Jr	25	53	2.1
12. Dillon Bailey-WOF	Jr	25	48	1.9
13. Chase Cormier-WOF	So	23	43	1.9
14. Jackson Sivills-WOF	Jr	25	45	1.8
15. Jake Davis-MER	Fr	25	44	1.8

BLOCKED SHOTS	Cl	G	No.	Avg/G
1. Jady Parker-ETSU	Jr	25	58	2.3
2. Sam Alexis-UTC	So	25	54	2.2
3. Achor Achor-SAM	Jr	25	46	1.8
4. Charles Lampten-WCU	Sr	24	39	1.6
5. Quenti Millora-Brown-CIT		25	32	1.3
6. Corneilus Williams-WCU	Fr	23	26	1.1
7. Jalyn McCreary-MER	Sr	22	21	1.0
8. Mikeal Brown-Jones-UNCG	Sr	21	19	0.9
9. Stephen Olowoniyi-VMI	Fr	25	20	0.8
10. Ebby Asamoah-ETSU	Sr	24	18	0.8
Cooper Bowser-FUR	Fr	24	18	0.8
12. Amanze Ngumezi-MER	Sr	22	16	0.7
13. Jaden Seymour-ETSU	Jr	25	17	0.7
14. Kyler Filewich-WOF	Sr	25	15	0.6
15. Tyrese Hughey-FUR	Jr	23	13	0.6

ASSIST/TURNOVER RATIO	Cl	G	Ast.	T/O	Ratio
1. Rylan Jones-SAM	Sr	25	128	33	3.9
2. Kobe Langley-UNCG	Sr	25	147	49	3.0
3. Keyshaun Langley-UNCG	Sr	24	80	35	2.3
4. JP Pegues-FUR	Jr	22	106	47	2.3
5. Kyler Filewich-WOF	Sr	25	78	36	2.2
6. Corey Tripp-WOF	Jr	25	86	48	1.8
7. Carter Whitt-FUR	Jr	25	95	55	1.7
8. Vonterius Woolbright-WCU	Sr	25	137	85	1.6
9. Madison Durr-CIT	So	25	79	52	1.5
10. Quimari Peterson-ETSU	Jr	25	84	59	1.4
11. Brennan Watkins-VMI	Jr	22	66	65	1.0

2023-24 Southern Conference  
INDIVIDUAL BASKETBALL STATISTICS  
Through games of Feb 10, 2024 (All games)

OFFENSIVE REBOUNDS	Cl	G	No.	Avg/G
1. Karon Boyd-ETSU	So	20	65	3.3
2. Kyler Filewich-WOF	Sr	25	80	3.2
3. Quenti Millora-Brown-CIT		25	73	2.9
Jadyn Parker-ETSU	Jr	25	73	2.9
5. Taeshaud Jackson-VMI	So	25	70	2.8
6. Jalen Breath-UNCG	So	25	65	2.6
Sam Alexis-UTC	So	25	65	2.6
8. Vonterius Woolbright-WCU	Sr	25	63	2.5
9. Mikeal Brown-Jones-UNCG	Sr	21	49	2.3
10. Charles Lampten-WCU	Sr	24	51	2.1
11. Achor Achor-SAM	Jr	25	51	2.0
12. Ben VanderWal-FUR	So	22	44	2.0
13. Jaden Seymour-ETSU	Jr	25	45	1.8
14. Alex Holt-MER	Jr	24	43	1.8
15. Jalyn McCreary-MER	Sr	22	37	1.7

DEFENSIVE REBOUNDS	Cl	G	No.	Avg/G
1. Vonterius Woolbright-WCU	Sr	25	244	9.8
2. Taeshaud Jackson-VMI	So	25	183	7.3
3. Sam Alexis-UTC	So	25	163	6.5
4. Quenti Millora-Brown-CIT		25	154	6.2
5. Kyler Filewich-WOF	Sr	25	143	5.7
6. Mikeal Brown-Jones-UNCG	Sr	21	120	5.7
7. Jaden Seymour-ETSU	Jr	25	119	4.8
8. Stephen Olowoniyi-VMI	Fr	25	107	4.3
9. Madison Durr-CIT	So	25	99	4.0
10. Corey Tripp-WOF	Jr	25	98	3.9
11. Achor Achor-SAM	Jr	25	97	3.9
A.J. Staton-McCray-SAM	Jr	25	97	3.9
13. Karon Boyd-ETSU	So	20	77	3.9
14. JP Pegues-FUR	Jr	22	82	3.7
15. DJ Campbell-WCU	So	25	93	3.7
Elijah Morgan-CIT	Sr	25	93	3.7
Jadyn Parker-ETSU	Jr	25	93	3.7

MINUTES PLAYED	Cl	G	No.	Avg/G
1. Vonterius Woolbright-WCU	Sr	25	871	34.8
2. JP Pegues-FUR	Jr	22	745	33.9
3. Tre Jackson-WCU	Sr	25	844	33.8
4. Honor Huff-UTC	So	25	838	33.5
5. Madison Durr-CIT	So	25	830	33.2
6. Elijah Morgan-CIT	Sr	25	823	32.9
7. Russell Jones Jr.-WCU	Sr	24	771	32.1
8. Quenti Millora-Brown-CIT		25	797	31.9
9. Quimari Peterson-ETSU	Jr	25	794	31.8
10. AJ Smith-CIT	So	22	697	31.7
11. Karon Boyd-ETSU	So	20	629	31.5
12. Jaden Seymour-ETSU	Jr	25	784	31.4
13. Corey Tripp-WOF	Jr	25	774	31.0
14. Ebby Asamoah-ETSU	Sr	24	742	30.9
15. Brennan Watkins-VMI	Jr	22	668	30.4
16. DJ Campbell-WCU	So	25	751	30.0
17. Keyshaun Langley-UNCG	Sr	24	710	29.6
18. Mikeal Brown-Jones-UNCG	Sr	21	610	29.0
19. Donovan Atwell-UNCG	So	25	726	29.0
20. Kobe Langley-UNCG	Sr	25	725	29.0
21. Taeshaud Jackson-VMI	So	25	718	28.7
22. Jake Davis-MER	Fr	25	708	28.3
23. Alex Williams-FUR	Jr	20	564	28.2
24. Tyran Cook-VMI	Fr	25	696	27.8
PJay Smith-FUR	Jr	25	696	27.8
26. Dillon Bailey-WOF	Jr	25	690	27.6
27. Sam Alexis-UTC	So	25	667	26.7
28. Jadyn Parker-ETSU	Jr	25	664	26.6
29. Kyler Filewich-WOF	Sr	25	663	26.5
30. Carter Whitt-FUR	Jr	25	652	26.1



2023-24 Southern Conference  
INDIVIDUAL BASKETBALL STATISTICS  
Through games of Feb 10, 2024 (All games)

<u>TEAM IDENTIFICATION</u>	<u>Team ID</u>
Chattanooga	UTC
ETSU	ETSU
Furman	FUR
Mercer	MER
Samford	SAM
The Citadel	CIT
UNCG	UNCG
VMI	VMI
Western Carolina	WCU
Wofford	WOF

2023-24 Southern Conference  
Conference Team Highs  
Through games of Feb 10, 2024 (All games)

TEAM HIGHS (highest totals made by)

Points	135	UNCG vs Virginia-Lynchburg (12/21/23)
	134	Samford vs VMI (01/13/24)
Margin	78 (135-57)	UNCG vs Virginia-Lynchburg (12/21/23)
	62 (105-43)	ETSU vs Tusculum (12/15/23)
Field goals made	55	UNCG vs Virginia-Lynchburg (12/21/23)
	52	Samford vs VMI (01/13/24)
Field goal attempts	87	Samford vs VMI (01/13/24)
	82	UNCG vs Virginia-Lynchburg (12/21/23)
Field goal percentage	.671 (55-82)	UNCG vs Virginia-Lynchburg (12/21/23)
	.619 (39-63)	Chattanooga vs Tenn. Wesleyan (12/10/23)
3-Pt FG made	18	Chattanooga vs Tenn. Wesleyan (12/10/23)
	18	Samford vs Alabama A&M (12/11/23)
	18	Furman at Tulane (12/14/23)
	18	Furman at VMI (01/17/24)
3-Pt FG attempts	49	Furman vs Bob Jones (12/09/23)
	44	Wofford at Coastal Carolina (12/09/23)
3-Pt percentage	.600 (18-30)	Samford vs Alabama A&M (12/11/23)
	.591 (13-22)	UNCG at Furman (02/04/24)
Free throws made	32	Samford vs South Carolina St. (11/17/23)
	28	Samford vs Alabama A&M (12/11/23)
	28	ETSU vs Tusculum (12/15/23)
	28	ETSU vs Mercer (01/03/24)
Free throw attempts	41	Samford vs South Carolina St. (11/17/23)
	39	Furman vs North Greenville (11/06/23)
Free throw percentage	1.000 (4-4)	Wofford at Oklahoma St. (12/20/23)
	.957 (22-23)	ETSU at East Carolina (12/29/23)
Rebounds	68	UNCG vs Virginia-Lynchburg (12/21/23)
	57	ETSU vs Tusculum (12/15/23)
Assists	33	Furman vs Bob Jones (12/09/23)
	32	Samford vs LaGrange (12/03/23)
	32	UNCG vs Virginia-Lynchburg (12/21/23)
Steals	19	Samford vs Alabama A&M (12/11/23)
	19	Samford vs VMI (01/13/24)
Blocked shots	11	Samford vs South Carolina St. (11/17/23)
	11	ETSU vs Tennessee Tech (12/10/23)
Turnovers	27	VMI at Longwood (12/17/23)
	27	VMI at Samford (01/13/24)
Fouls	31	Wofford vs High Point (11/11/23)
	30	Western Carolina at Gardner-Webb (12/02/23)

2023-24 Southern Conference  
Conference Individual Highs  
Through games of Feb 10, 2024 (All games)

INDIVIDUAL PLAYER GAME HIGHS

Points	39		Mikeal Brown-Jones (UNCG) vs The Citadel (01/17/24)
	39		Mikeal Brown-Jones (UNCG) at Western Carolina (01/24/24)
Field goals made	14		Mikeal Brown-Jones (UNCG) vs The Citadel (01/17/24)
	14		Vonterius Woolbright (Western Carolina) vs Chattanooga (01/31/24)
Field goal attempts	27		Vonterius Woolbright (Western Carolina) vs Chattanooga (01/31/24)
	23		Quimari Peterson (ETSU) at Elon (11/09/23)
	23		Marcus Foster (Furman) at Coastal Carolina (11/17/23)
	23		Corey Tripp (Wofford) vs VMI (01/03/24)
Field goal percentage	1.000	(8-8)	Jalen Breath (UNCG) vs Virginia-Lynchburg (12/21/23)
	.900	(9-10)	Kyler Filewich (Wofford) vs Ky. Christian (12/17/23)
3-Pt FG made	8		Donovan Atwell (UNCG) vs Kansas City (11/24/23)
	8		Donovan Atwell (UNCG) vs Eastern Ky. (12/07/23)
3-Pt FG attempts	15		Donovan Atwell (UNCG) vs Kansas City (11/24/23)
	15		JP Pegues (Furman) at Tulane (12/14/23)
	15		Keyshaun Langley (UNCG) at Marshall (12/16/23)
	15		Tre Jackson (Western Carolina) vs UNCG (01/24/24)
3-Pt percentage	1.000	(6-6)	A.J. Staton-McCray (Samford) vs Chattanooga (01/03/24)
	1.000	(6-6)	Tyran Cook (VMI) vs Chattanooga (02/08/24)
Free throws made	13		Vonterius Woolbright (Western Carolina) vs UNCG (01/24/24)
	13		Mikeal Brown-Jones (UNCG) at Western Carolina (01/24/24)
Free throw attempts	16		Jermaine Marshall (Samford) vs South Carolina St. (11/17/23)
	16		Vonterius Woolbright (Western Carolina) vs UNCG (01/24/24)
	16		Mikeal Brown-Jones (UNCG) at Western Carolina (01/24/24)
Free throw percentage	1.000	(11-11)	Madison Durr (The Citadel) at Presbyterian (11/13/23)
	1.000	(11-11)	Elijah Morgan (The Citadel) vs Mercer (01/24/24)
	1.000	(10-10)	JP Pegues (Furman) at Arkansas (12/04/23)
	1.000	(10-10)	Jaden Seymour (ETSU) vs Tusculum (12/15/23)
	1.000	(9-9)	Jan Zidek (Chattanooga) at Morehead St. (12/03/23)
	1.000	(8-8)	A.J. Staton-McCray (Samford) vs Merrimack (11/24/23)
	1.000	(8-8)	JP Pegues (Furman) vs ETSU (01/13/24)
	1.000	(8-8)	Mikeal Brown-Jones (UNCG) vs The Citadel (01/17/24)
	1.000	(8-8)	Mikeal Brown-Jones (UNCG) at Furman (02/04/24)
Rebounds	21		Kyler Filewich (Wofford) vs Southern Wesleyan (12/29/23)
	17		Winston Hill (The Citadel) at N.C. A&T (12/02/23)
	17		Vonterius Woolbright (Western Carolina) vs Brescia (12/21/23)
	17		Kyler Filewich (Wofford) vs VMI (01/03/24)
Assists	12		JP Pegues (Furman) vs Bob Jones (12/09/23)
	11		Kobe Langley (UNCG) at Chattanooga (01/13/24)
	11		Vonterius Woolbright (Western Carolina) vs VMI (01/27/24)
	11		Trey Bonham (Chattanooga) at VMI (02/08/24)
Steals	7		Jah Quinones (Mercer) at Morehead St. (11/14/23)
	6		Kobe Langley (UNCG) vs Delaware (11/25/23)
	6		Dallas Graziani (Samford) vs VMI (01/13/24)
Blocked shots	7		Charles Lampten (Western Carolina) at The Citadel (01/03/24)
	6		Quenti Millora-Brown (The Citadel) at Col. of Charleston (12/14/23)
Turnovers	9		Tyran Cook (VMI) at Longwood (12/17/23)
	7		Vonterius Woolbright (Western Carolina) vs North Ala. (11/26/23)
	7		Brennan Watkins (VMI) at Samford (01/13/24)

2023-24 Southern Conference  
CONFERENCE BASKETBALL STATISTICS  
Through games of Feb 10, 2024 (Conference games only)

SCORING OFFENSE	G	W-L	Pts	Avg/G
1. Samford	12	11-1	1026	85.5
2. Chattanooga	12	9-3	958	79.8
3. Western Carolina	12	7-5	932	77.7
4. Furman	12	7-5	903	75.2
5. UNCG	12	8-4	897	74.8
6. VMI	12	1-11	881	73.4
7. Wofford	12	7-5	869	72.4
8. Mercer	12	4-8	819	68.2
9. ETSU	12	5-7	802	66.8
10. The Citadel	12	1-11	801	66.8

SCORING DEFENSE	G	Pts	Avg/G
1. ETSU	12	829	69.1
2. Western Carolina	12	846	70.5
Mercer	12	846	70.5
4. Chattanooga	12	847	70.6
5. UNCG	12	866	72.2
6. Furman	12	869	72.4
7. Samford	12	872	72.7
8. Wofford	12	888	74.0
9. The Citadel	12	905	75.4
10. VMI	12	1120	93.3

SCORING MARGIN	G	Offense	Defense	Margin
1. Samford	12	85.5	72.7	+12.8
2. Chattanooga	12	79.8	70.6	+9.2
3. Western Carolina	12	77.7	70.5	+7.2
4. Furman	12	75.2	72.4	+2.8
5. UNCG	12	74.8	72.2	+2.6
6. Wofford	12	72.4	74.0	-1.6
7. Mercer	12	68.2	70.5	-2.2
ETSU	12	66.8	69.1	-2.2
9. The Citadel	12	66.8	75.4	-8.7
10. VMI	12	73.4	93.3	-19.9

FREE THROW PCT	G	FTM	FTA	Pct.
1. Furman	12	170	225	.756
2. UNCG	12	139	185	.751
3. The Citadel	12	146	199	.734
4. Chattanooga	12	133	183	.727
5. VMI	12	172	239	.720
6. Western Carolina	12	147	206	.714
7. Samford	12	164	235	.698
8. ETSU	12	150	217	.691
9. Mercer	12	124	189	.656
10. Wofford	12	116	195	.595

FIELD GOAL PERCENTAGE	G	FGM	FGA	Pct.
1. Samford	12	371	729	.509
2. Chattanooga	12	350	699	.501
3. Wofford	12	322	690	.467
4. UNCG	12	318	699	.455
5. The Citadel	12	294	662	.444
6. Western Carolina	12	337	770	.438
7. Furman	12	310	730	.425
8. VMI	12	316	747	.423
9. Mercer	12	313	741	.422
10. ETSU	12	283	717	.395

FIELD GOAL PCT DEFENSE	G	FGM	FGA	Pct.
1. Chattanooga	12	301	722	.417
2. Western Carolina	12	313	744	.421
3. Mercer	12	291	687	.424
4. UNCG	12	289	681	.424
5. Samford	12	308	699	.441
6. ETSU	12	301	671	.449
7. Wofford	12	311	687	.453
8. Furman	12	337	737	.457
9. The Citadel	12	345	708	.487
10. VMI	12	418	848	.493

3-POINT FG PCT	G	3FGM	3FGA	Pct.
1. Samford	12	120	289	.415
2. UNCG	12	122	297	.411
3. Western Carolina	12	111	281	.395
4. Chattanooga	12	125	331	.378
5. Wofford	12	109	291	.375
6. Furman	12	113	335	.337
7. Mercer	12	69	217	.318
8. The Citadel	12	67	219	.306
9. VMI	12	77	252	.306
10. ETSU	12	86	305	.282

3-POINT FG PCT DEFENSE	G	3FGM	3FGA	Pct.
1. Furman	12	81	253	.320
2. Mercer	12	78	239	.326
3. UNCG	12	105	316	.332
4. Chattanooga	12	107	316	.339
5. Western Carolina	12	74	215	.344
6. ETSU	12	89	254	.350
7. Samford	12	112	305	.367
8. Wofford	12	101	272	.371
9. The Citadel	12	120	319	.376
10. VMI	12	132	328	.402

REBOUNDING OFFENSE	G	Rebounds	Avg/G
1. Western Carolina	12	484	40.3
2. ETSU	12	456	38.0
3. Furman	12	436	36.3
4. Mercer	12	431	35.9
5. Chattanooga	12	422	35.2
6. VMI	12	421	35.1
7. UNCG	12	411	34.2
8. Wofford	12	408	34.0
9. Samford	12	399	33.2
10. The Citadel	12	379	31.6

REBOUNDING DEFENSE	G	Rebounds	Avg/G
1. Chattanooga	12	392	32.7
2. Wofford	12	396	33.0
3. The Citadel	12	398	33.2
UNCG	12	398	33.2
5. ETSU	12	410	34.2
6. Samford	12	417	34.8
7. Furman	12	439	36.6
8. Western Carolina	12	441	36.8
9. Mercer	12	451	37.6
10. VMI	12	505	42.1

2023-24 Southern Conference  
CONFERENCE BASKETBALL STATISTICS  
Through games of Feb 10, 2024 (Conference games only)

REBOUNDING MARGIN	G	Team	Avg.	Opp.	Avg.	Margin
1.	ETSU	12	456	38.0	410	34.2 +3.8
2.	Western Carolina	12	484	40.3	441	36.8 +3.6
3.	Chattanooga	12	422	35.2	392	32.7 +2.5
4.	UNCG	12	411	34.2	398	33.2 +1.1
5.	Wofford	12	408	34.0	396	33.0 +1.0
6.	Furman	12	436	36.3	439	36.6 -0.2
7.	Samford	12	399	33.2	417	34.8 -1.5
8.	The Citadel	12	379	31.6	398	33.2 -1.6
9.	Mercer	12	431	35.9	451	37.6 -1.7
10.	VMI	12	421	35.1	505	42.1 -7.0

BLOCKED SHOTS	G	No.	Avg/G
1.	ETSU	12	71 5.9
2.	Western Carolina	12	47 3.9
3.	Chattanooga	12	43 3.6
4.	Samford	12	40 3.3
5.	UNCG	12	36 3.0
6.	Mercer	12	32 2.7
7.	VMI	12	30 2.5
	Furman	12	30 2.5
9.	Wofford	12	27 2.3
10.	The Citadel	12	22 1.8

ASSISTS	G	No.	Avg/G
1.	Samford	12	200 16.7
2.	UNCG	12	186 15.5
3.	Furman	12	183 15.3
4.	Wofford	12	172 14.3
5.	Chattanooga	12	157 13.1
6.	Mercer	12	156 13.0
7.	Western Carolina	12	138 11.5
8.	ETSU	12	135 11.3
9.	The Citadel	12	126 10.5
10.	VMI	12	123 10.3

STEALS	G	No.	Avg/G
1.	Samford	12	138 11.5
2.	Furman	12	90 7.5
3.	Chattanooga	12	88 7.3
4.	Mercer	12	86 7.2
5.	UNCG	12	85 7.1
6.	ETSU	12	78 6.5
7.	VMI	12	75 6.3
8.	The Citadel	12	59 4.9
9.	Western Carolina	12	53 4.4
	Wofford	12	53 4.4

TURNOVER MARGIN	G	Team	Avg.	Opp.	Avg.	Margin
1.	Samford	12	137	11.4	208	17.3 +5.9
2.	Furman	12	128	10.7	146	12.2 +1.5
3.	Mercer	12	140	11.7	151	12.6 +0.9
4.	Western Carolina	12	107	8.9	109	9.1 +0.2
5.	UNCG	12	138	11.5	135	11.3 -0.2
6.	ETSU	12	142	11.8	135	11.3 -0.6
7.	The Citadel	12	143	11.9	129	10.8 -1.2
8.	Wofford	12	126	10.5	111	9.3 -1.2
9.	Chattanooga	12	139	11.6	123	10.3 -1.3
10.	VMI	12	185	15.4	138	11.5 -3.9

ASSIST/TURNOVER RATIO	G	Ast.	Avg.	T/O	Avg.	Ratio
1.	Samford	12	200	16.7	137	11.4 1.5
2.	Furman	12	183	15.3	128	10.7 1.4
3.	Wofford	12	172	14.3	126	10.5 1.4
4.	UNCG	12	186	15.5	138	11.5 1.3
5.	Western Carolina	12	138	11.5	107	8.9 1.3
6.	Chattanooga	12	157	13.1	139	11.6 1.1
7.	Mercer	12	156	13.0	140	11.7 1.1
8.	ETSU	12	135	11.3	142	11.8 1.0
9.	The Citadel	12	126	10.5	143	11.9 0.9
10.	VMI	12	123	10.3	185	15.4 0.7

OFFENSIVE REBOUNDS	G	No.	Avg/G
1.	ETSU	12	167 13.9
2.	Mercer	12	145 12.1
3.	Western Carolina	12	136 11.3
4.	Furman	12	132 11.0
5.	UNCG	12	123 10.3
6.	Wofford	12	117 9.8
7.	Samford	12	107 8.9
8.	VMI	12	99 8.3
9.	The Citadel	12	97 8.1
10.	Chattanooga	12	96 8.0

DEFENSIVE REBOUNDS	G	No.	Avg/G
1.	Western Carolina	12	348 29.0
2.	Chattanooga	12	326 27.2
3.	VMI	12	322 26.8
4.	Furman	12	304 25.3
5.	Samford	12	292 24.3
6.	Wofford	12	291 24.3
7.	ETSU	12	289 24.1
8.	UNCG	12	288 24.0
9.	Mercer	12	286 23.8
10.	The Citadel	12	282 23.5

DEFENSIVE REB PCT.	G	D-Reb	Opp. OR	D-Reb%
1.	Western Carolina	12	348	116 .750
2.	Chattanooga	12	326	116 .738
3.	Wofford	12	291	107 .731
4.	The Citadel	12	282	106 .727
5.	ETSU	12	289	109 .726
6.	Furman	12	304	126 .707
7.	UNCG	12	288	127 .694
8.	VMI	12	322	143 .692
9.	Samford	12	292	131 .690
10.	Mercer	12	286	138 .675

OFFENSIVE REB PCT.	G	O-Reb	Opp. DR	O-Reb%
1.	ETSU	12	167	301 .357
2.	Mercer	12	145	313 .317
3.	UNCG	12	123	271 .312
4.	Furman	12	132	313 .297
5.	Western Carolina	12	136	325 .295
6.	Wofford	12	117	289 .288
7.	Samford	12	107	286 .272
8.	Chattanooga	12	96	276 .258
9.	The Citadel	12	97	292 .249
10.	VMI	12	99	362 .215



2023-24 Southern Conference  
CONFERENCE BASKETBALL STATISTICS  
Through games of Feb 10, 2024 (Conference games only)

3-POINT FG MADE	G	No.	Avg/G
1. Chattanooga	12	125	10.4
2. UNCG	12	122	10.2
3. Samford	12	120	10.0
4. Furman	12	113	9.4
5. Western Carolina	12	111	9.3
6. Wofford	12	109	9.1
7. ETSU	12	86	7.2
8. VMI	12	77	6.4
9. Mercer	12	69	5.8
10. The Citadel	12	67	5.6

2023-24 Southern Conference  
CONFERENCE BASKETBALL STATISTICS  
Through games of Feb 10, 2024 (Conference games only)

Team	Conference	Pct.	PF	PA	Overall	Pct.	PF	PA	Current unbeaten streak
Samford	11-1	.917	85.5	72.7	11-1	.917	85.5	72.7	Samford -- 5
Chattanooga	9-3	.750	79.8	70.6	9-3	.750	79.8	70.6	Chattanooga -- 2
UNCG	8-4	.667	74.8	72.2	8-4	.667	74.8	72.2	Western Carolina -- 2
Western Carolina	7-5	.583	77.7	70.5	7-5	.583	77.7	70.5	Furman -- 1
Furman	7-5	.583	75.2	72.4	7-5	.583	75.2	72.4	Wofford -- 1
Wofford	7-5	.583	72.4	74.0	7-5	.583	72.4	74.0	
ETSU	5-7	.417	66.8	69.1	5-7	.417	66.8	69.1	
Mercer	4-8	.333	68.2	70.5	4-8	.333	68.2	70.5	
VMI	1-11	.083	73.4	93.3	1-11	.083	73.4	93.3	
The Citadel	1-11	.083	66.8	75.4	1-11	.083	66.8	75.4	

TEAM SUMMARIES	G	PF-PA	Avg score	Margin	FG-FGA	Pct.	3FG-FGA	Pct.	FT-FTA	Pct.	RebF	RebA	Margin
Chattanooga	12	958-847	79.8-70.6	+9.3	350-699	.501	125-331	.378	133-183	.727	422	392	+2.5
ETSU	12	802-829	66.8-69.1	-2.2	283-717	.395	86-305	.282	150-217	.691	456	410	+3.8
Furman	12	903-869	75.2-72.4	+2.8	310-730	.425	113-335	.337	170-225	.756	436	439	-0.2
Mercer	12	819-846	68.2-70.5	-2.2	313-741	.422	69-217	.318	124-189	.656	431	451	-1.7
Samford	12	1026-872	85.5-72.7	+12.8	371-729	.509	120-289	.415	164-235	.698	399	417	-1.5
The Citadel	12	801-905	66.8-75.4	-8.7	294-662	.444	67-219	.306	146-199	.734	379	398	-1.6
UNCG	12	897-866	74.8-72.2	+2.6	318-699	.455	122-297	.411	139-185	.751	411	398	+1.1
VMI	12	881-1120	73.4-93.3	-19.9	316-747	.423	77-252	.306	172-239	.720	421	505	-7.0
Western Carolina	12	932-846	77.7-70.5	+7.2	337-770	.438	111-281	.395	147-206	.714	484	441	+3.6
Wofford	12	869-888	72.4-74.0	-1.6	322-690	.467	109-291	.375	116-195	.595	408	396	+1.0

ATTENDANCE	Home	Average	Away	Average	Neutral	Average	Total	Average
Chattanooga	5-18083	3617	7-15559	2223	0-0	0	12-33642	2804
ETSU	7-27466	3924	5-7628	1526	0-0	0	12-35094	2924
Furman	5-11478	2296	7-19814	2831	0-0	0	12-31292	2608
Mercer	5-11689	2338	7-13074	1868	0-0	0	12-24763	2064
Samford	5-12061	2412	7-22206	3172	0-0	0	12-34267	2856
The Citadel	5-10548	2110	7-18759	2680	0-0	0	12-29307	2442
UNCG	7-11640	1663	5-12264	2453	0-0	0	12-23904	1992
VMI	7-12648	1807	5-14269	2854	0-0	0	12-26917	2243
Western Carolina	7-20163	2880	5-12451	2490	0-0	0	12-32614	2718
Wofford	7-12281	1754	5-12033	2407	0-0	0	12-24314	2026
Totals	60-148057	2468	60-148057	2468	0-0	0	120-296114	2468

2023-24 Southern Conference  
INDIVIDUAL BASKETBALL STATISTICS  
Through games of Feb 10, 2024 (Conference games only)

To be ranked, a player must appear in at least 75.0% of their team's games.

SCORING							REBOUNDING						
	Cl	G	FG	3FG	FT	Pts Avg/G		Cl	G	Off	Def	Total	Avg/G
1. Vonterius Woolbright-WCU	Sr	12	98	4	83	283 23.6	1. Vonterius Woolbright-WCU	Sr	12	38	112	150	12.5
2. Mikeal Brown-Jones-UNCG	Sr	12	84	16	77	261 21.8	2. Taeshaud Jackson-VMI	So	12	29	89	118	9.8
3. Trey Bonham-UTC	Sr	12	81	30	32	224 18.7	3. Quenti Millora-Brown-CIT		12	32	74	106	8.8
4. Corey Tripp-WOF	Jr	12	78	16	37	209 17.4	4. Kyler Filewich-WOF	Sr	12	38	64	102	8.5
5. Elijah Morgan-CIT	Sr	12	66	36	32	200 16.7	Mikeal Brown-Jones-UNCG	Sr	12	27	75	102	8.5
6. Achor Achor-SAM	Jr	12	71	14	42	198 16.5	6. Sam Alexis-UTC	So	12	24	73	97	8.1
7. Jaden Seymour-ETSU	Jr	12	67	18	42	194 16.2	7. Jadyn Parker-ETSU	Jr	12	42	52	94	7.8
8. AJ Smith-CIT	So	10	61	12	26	160 16.0	8. Jalen Breath-UNCG	So	12	39	44	83	6.9
9. Honor Huff-UTC	So	12	60	33	34	187 15.6	9. Alex Holt-MER	Jr	12	27	47	74	6.2
10. Alex Williams-FUR	Jr	11	60	31	20	171 15.5	10. Jaden Seymour-ETSU	Jr	12	20	53	73	6.1
11. Tre Jackson-WCU	Sr	12	64	44	13	185 15.4	11. Stephen Olowoniyi-VMI	Fr	12	16	50	66	5.5
12. Brennan Watkins-VMI	Jr	11	54	20	38	166 15.1	12. Madison Durr-CIT	So	12	11	54	65	5.4
13. Tyran Cook-VMI	Fr	12	65	16	33	179 14.9	13. Achor Achor-SAM	Jr	12	20	44	64	5.3
14. Keyshaun Langley-UNCG	Sr	12	65	32	15	177 14.8	14. A.J. Staton-McCray-SAM	Jr	12	8	54	62	5.2
15. Ebby Asamoah-ETSU	Sr	12	58	33	24	173 14.4	Jah Quinones-MER	So	12	23	39	62	5.2
16. JP Pegues-FUR	Jr	11	50	21	37	158 14.4	16. Quimari Peterson-ETSU	Jr	12	26	33	59	4.9
17. Jalyn McCreary-MER	Sr	10	59	0	19	137 13.7	17. Trey Bonham-UTC	Sr	12	10	48	58	4.8
18. Russell Jones Jr.-WCU	Sr	12	55	33	10	153 12.8	18. Jackson Sivills-WOF	Jr	12	10	47	57	4.8
19. Jaden Campbell-SAM	Sr	12	53	18	28	152 12.7	Jake Davis-MER	Fr	12	8	49	57	4.8
20. David Thomas-MER	Fr	12	60	12	16	148 12.3	Charles Lampten-WCU	Sr	12	25	32	57	4.8
Taeshaud Jackson-VMI	So	12	52	17	27	148 12.3							
22. Madison Durr-CIT	So	12	49	5	43	146 12.2							
23. A.J. Staton-McCray-SAM	Jr	12	50	17	26	143 11.9							
24. Quimari Peterson-ETSU	Jr	12	54	8	26	142 11.8							
25. DJ Campbell-WCU	So	12	49	16	24	138 11.5							
26. Sam Alexis-UTC	So	12	58	4	14	134 11.2							
27. Quenti Millora-Brown-CIT		12	53	0	27	133 11.1							
28. Jan Zidek-UTC	Sr	12	46	20	19	131 10.9							
29. Donovan Atwell-UNCG	So	12	39	31	10	119 9.9							
30. Jackson Sivills-WOF	Jr	12	41	25	10	117 9.8							

FIELD GOAL PCT						ASSISTS			
	Cl	G	FGM	FGA	Pct.		Cl	G	No. Avg/G
1. Alex Holt-MER	Jr	12	42	64	.656	1. Kobe Langley-UNCG	Sr	12	74 6.2
2. Achor Achor-SAM	Jr	12	71	115	.617	2. Vonterius Woolbright-WCU	Sr	12	72 6.0
3. Trey Bonham-UTC	Sr	12	81	139	.583	3. Rylan Jones-SAM	Sr	12	67 5.6
4. Quenti Millora-Brown-CIT		12	53	91	.582	4. Keyshaun Langley-UNCG	Sr	12	50 4.2
5. Stephen Olowoniyi-VMI	Fr	12	48	85	.565	5. Trey Bonham-UTC	Sr	12	47 3.9
6. Kyler Filewich-WOF	Sr	12	50	89	.562	6. Carter Whitt-FUR	Jr	12	46 3.8
7. Jaden Campbell-SAM	Sr	12	53	95	.558	7. JP Pegues-FUR	Jr	11	42 3.8
8. Mikeal Brown-Jones-UNCG	Sr	12	84	151	.556	8. Kyler Filewich-WOF	Sr	12	45 3.8
9. Sam Alexis-UTC	So	12	58	107	.542	9. Corey Tripp-WOF	Jr	12	40 3.3
10. Jalyn McCreary-MER	Sr	10	59	113	.522	10. Allen Strothers-ETSU	So	9	28 3.1
11. DJ Nussbaum-VMI	Sr	11	34	68	.500	11. Quimari Peterson-ETSU	Jr	12	34 2.8
12. Jackson Sivills-WOF	Jr	12	41	83	.494	12. Brennan Watkins-VMI	Jr	11	31 2.8
13. Rylan Jones-SAM	Sr	12	41	87	.471	13. AJ Clark-VMI	Fr	11	30 2.7
14. Jan Zidek-UTC	Sr	12	46	98	.469	14. Madison Durr-CIT	So	12	32 2.7
15. DJ Campbell-WCU	So	12	49	105	.467	15. Caleb Hunter-MER	Jr	12	30 2.5

2023-24 Southern Conference  
INDIVIDUAL BASKETBALL STATISTICS  
Through games of Feb 10, 2024 (Conference games only)

FREE THROW PCT					
	Cl	G	FTM	FTA	Pct.
1. Carter Whitt-FUR	Jr	12	26	28	.929
2. Elijah Morgan-CIT	Sr	12	32	36	.889
3. JP Pegues-FUR	Jr	11	37	43	.860
4. Ebby Asamoah-ETSU	Sr	12	24	28	.857
5. Brennan Watkins-VMI	Jr	11	38	45	.844
6. Trey Bonham-UTC	Sr	12	32	38	.842
7. Honor Huff-UTC	So	12	34	41	.829
8. AJ Smith-CIT	So	10	26	32	.813
9. Mikeal Brown-Jones-UNCG	Sr	12	77	95	.811
10. Jaden Campbell-SAM	Sr	12	28	35	.800
11. Corey Tripp-WOF	Jr	12	37	48	.771
12. Quimari Peterson-ETSU	Jr	12	26	35	.743
13. Madison Durr-CIT	So	12	43	58	.741
14. Jaden Seymour-ETSU	Jr	12	42	57	.737
15. A.J. Staton-McCray-SAM	Jr	12	26	36	.722

STEALS				
	Cl	G	No.	Avg/G
1. Kobe Langley-UNCG	Sr	12	29	2.4
2. Dallas Graziani-SAM	Jr	12	26	2.2
3. A.J. Staton-McCray-SAM	Jr	12	25	2.1
4. AJ Clark-VMI	Fr	11	22	2.0
5. Trey Bonham-UTC	Sr	12	23	1.9
Rylan Jones-SAM	Sr	12	23	1.9
7. Honor Huff-UTC	So	12	21	1.8
8. Carter Whitt-FUR	Jr	12	20	1.7
9. Keyshaun Langley-UNCG	Sr	12	18	1.5
PJay Smith-FUR	Jr	12	18	1.5
11. Quimari Peterson-ETSU	Jr	12	17	1.4
12. Jaden Campbell-SAM	Sr	12	16	1.3
Taeshaud Jackson-VMI	So	12	16	1.3
14. Madison Durr-CIT	So	12	14	1.2
Jalen Cobb-MER	Sr	12	14	1.2
Russell Jones Jr.-WCU	Sr	12	14	1.2
Jaden Seymour-ETSU	Jr	12	14	1.2

3-POINT FG PCT					
	Cl	G	3FG	FGA	Pct.
1. Trey Bonham-UTC	Sr	12	30	60	.500
DJ Campbell-WCU	So	12	16	32	.500
Achor Achor-SAM	Jr	12	14	28	.500
Garrett Hicks-SAM	Sr	12	13	26	.500
5. Mikeal Brown-Jones-UNCG	Sr	12	16	34	.471
6. Anthony Arrington-WOF	So	12	16	35	.457
7. Chase Cormier-WOF	So	11	19	42	.452
8. Alex Williams-FUR	Jr	11	31	70	.443
9. Jackson Sivills-WOF	Jr	12	25	57	.439
10. Keyshaun Langley-UNCG	Sr	12	32	73	.438
11. Jaden Campbell-SAM	Sr	12	18	42	.429
12. A.J. Staton-McCray-SAM	Jr	12	17	40	.425
13. Donovan Atwell-UNCG	So	12	31	73	.425
14. Jake Davis-MER	Fr	12	22	53	.415
15. Tre Jackson-WCU	Sr	12	44	107	.411

3-POINT FG MADE				
	Cl	G	3FG	Avg/G
1. Tre Jackson-WCU	Sr	12	44	3.7
2. Elijah Morgan-CIT	Sr	12	36	3.0
3. Alex Williams-FUR	Jr	11	31	2.8
4. Honor Huff-UTC	So	12	33	2.8
Russell Jones Jr.-WCU	Sr	12	33	2.8
Ebby Asamoah-ETSU	Sr	12	33	2.8
7. Keyshaun Langley-UNCG	Sr	12	32	2.7
8. Donovan Atwell-UNCG	So	12	31	2.6
9. Trey Bonham-UTC	Sr	12	30	2.5
10. Jackson Sivills-WOF	Jr	12	25	2.1
11. PJay Smith-FUR	Jr	12	23	1.9
12. JP Pegues-FUR	Jr	11	21	1.9
13. Jake Davis-MER	Fr	12	22	1.8
14. Brennan Watkins-VMI	Jr	11	20	1.8
15. Chase Cormier-WOF	So	11	19	1.7

BLOCKED SHOTS				
	Cl	G	No.	Avg/G
1. Jady Parker-ETSU	Jr	12	38	3.2
2. Achor Achor-SAM	Jr	12	25	2.1
3. Charles Lampten-WCU	Sr	12	22	1.8
4. Sam Alexis-UTC	So	12	20	1.7
5. Corneilous Williams-WCU	Fr	11	15	1.4
6. Quenti Millora-Brown-CIT		12	12	1.0
7. Stephen Olowoniyi-VMI	Fr	12	11	0.9
Jaden Seymour-ETSU	Jr	12	11	0.9
9. Tyrese Hughey-FUR	Jr	12	10	0.8
10. Jalen Breath-UNCG	So	12	9	0.8
11. DJ Nussbaum-VMI	Sr	11	8	0.7
12. Ebby Asamoah-ETSU	Sr	12	8	0.7
Mikeal Brown-Jones-UNCG	Sr	12	8	0.7
14. Alex Holt-MER	Jr	12	7	0.6
Tyler Millin-UTC	Sr	12	7	0.6
Kobe Langley-UNCG	Sr	12	7	0.6

ASSIST/TURNOVER RATIO					
	Cl	G	Ast.	T/O	Ratio
1. Rylan Jones-SAM	Sr	12	67	14	4.8
2. Kyler Filewich-WOF	Sr	12	45	10	4.5
3. Kobe Langley-UNCG	Sr	12	74	26	2.8
4. Keyshaun Langley-UNCG	Sr	12	50	23	2.2
5. JP Pegues-FUR	Jr	11	42	22	1.9
6. Vonterius Woolbright-WCU	Sr	12	72	39	1.8
7. Carter Whitt-FUR	Jr	12	46	26	1.8
8. Allen Strothers-ETSU	So	9	28	17	1.6
9. Trey Bonham-UTC	Sr	12	47	32	1.5
10. Corey Tripp-WOF	Jr	12	40	30	1.3

2023-24 Southern Conference  
INDIVIDUAL BASKETBALL STATISTICS  
Through games of Feb 10, 2024 (Conference games only)

OFFENSIVE REBOUNDS				
	Cl	G	No.	Avg/G
1. Jady Parker-ETSU	Jr	12	42	3.5
2. Jalen Breath-UNCG	So	12	39	3.3
3. Kyler Filewich-WOF	Sr	12	38	3.2
Vonterius Woolbright-WCU	Sr	12	38	3.2
5. Quenti Millora-Brown-CIT		12	32	2.7
6. Taeshaud Jackson-VMI	So	12	29	2.4
7. Alex Holt-MER	Jr	12	27	2.3
Mikeal Brown-Jones-UNCG	Sr	12	27	2.3
9. Ben VanderWal-FUR	So	12	26	2.2
Quimari Peterson-ETSU	Jr	12	26	2.2
11. Charles Lampten-WCU	Sr	12	25	2.1
12. Sam Alexis-UTC	So	12	24	2.0
13. Jah Quinones-MER	So	12	23	1.9
14. Riley Allenspach-SAM	Fr	12	21	1.8
15. Jaden Seymour-ETSU	Jr	12	20	1.7
Achor Achor-SAM	Jr	12	20	1.7

DEFENSIVE REBOUNDS				
	Cl	G	No.	Avg/G
1. Vonterius Woolbright-WCU	Sr	12	112	9.3
2. Taeshaud Jackson-VMI	So	12	89	7.4
3. Mikeal Brown-Jones-UNCG	Sr	12	75	6.3
4. Quenti Millora-Brown-CIT		12	74	6.2
5. Sam Alexis-UTC	So	12	73	6.1
6. Kyler Filewich-WOF	Sr	12	64	5.3
7. Madison Durr-CIT	So	12	54	4.5
A.J. Staton-McCray-SAM	Jr	12	54	4.5
9. Jaden Seymour-ETSU	Jr	12	53	4.4
10. Jady Parker-ETSU	Jr	12	52	4.3
11. Elijah Morgan-CIT	Sr	12	50	4.2
Stephen Olowoniyi-VMI	Fr	12	50	4.2
13. Jake Davis-MER	Fr	12	49	4.1
14. Trey Bonham-UTC	Sr	12	48	4.0
15. Alex Holt-MER	Jr	12	47	3.9
Jackson Sivills-WOF	Jr	12	47	3.9

MINUTES PLAYED				
	Cl	G	No.	Avg/G
1. Elijah Morgan-CIT	Sr	12	447	37.2
2. Madison Durr-CIT	So	12	439	36.6
3. Vonterius Woolbright-WCU	Sr	12	430	35.8
4. Tre Jackson-WCU	Sr	12	420	35.0
5. AJ Smith-CIT	So	10	339	33.9
6. Honor Huff-UTC	So	12	403	33.6
7. Jaden Seymour-ETSU	Jr	12	402	33.5
8. JP Pegues-FUR	Jr	11	365	33.2
9. Russell Jones Jr.-WCU	Sr	12	397	33.1
10. Quenti Millora-Brown-CIT		12	395	32.9
Keyshaun Langley-UNCG	Sr	12	395	32.9
12. Brennan Watkins-VMI	Jr	11	353	32.1
13. Corey Tripp-WOF	Jr	12	384	32.0
14. Ebby Asamoah-ETSU	Sr	12	381	31.8
15. Trey Bonham-UTC	Sr	12	380	31.7
16. Quimari Peterson-ETSU	Jr	12	377	31.4
17. DJ Campbell-WCU	So	12	376	31.3
18. Mikeal Brown-Jones-UNCG	Sr	12	370	30.8
Taeshaud Jackson-VMI	So	12	370	30.8
20. Tyran Cook-VMI	Fr	12	368	30.7
Keynan Davis-CIT	Fr	12	368	30.7
22. Donovan Atwell-UNCG	So	12	366	30.5
23. Jady Parker-ETSU	Jr	12	361	30.1
24. Jake Davis-MER	Fr	12	354	29.5
25. Kobe Langley-UNCG	Sr	12	344	28.7
26. Alex Williams-FUR	Jr	11	315	28.6
27. Rylan Jones-SAM	Sr	12	336	28.0
28. Devin Butler-VMI	Sr	12	329	27.4
29. Dillon Bailey-WOF	Jr	12	325	27.1
30. Kyler Filewich-WOF	Sr	12	323	26.9



2023-24 Southern Conference  
INDIVIDUAL BASKETBALL STATISTICS  
Through games of Feb 10, 2024 (Conference games only)

<u>TEAM IDENTIFICATION</u>	<u>Team ID</u>
Chattanooga	UTC
ETSU	ETSU
Furman	FUR
Mercer	MER
Samford	SAM
The Citadel	CIT
UNCG	UNCG
VMI	VMI
Western Carolina	WCU
Wofford	WOF

2023-24 Southern Conference  
Conference Team Highs  
Through games of Feb 10, 2024 (Conference games only)

TEAM HIGHS (highest totals made by)

Points	134	Samford vs VMI (01/13/24)
	109	Chattanooga vs VMI (01/11/24)
Margin	48 (109-61)	Chattanooga vs VMI (01/11/24)
	40 (100-60)	Furman at VMI (01/17/24)
Field goals made	52	Samford vs VMI (01/13/24)
	42	Chattanooga vs VMI (01/11/24)
Field goal attempts	87	Samford vs VMI (01/13/24)
	76	VMI at Western Carolina (01/27/24)
Field goal percentage	.603 (35-58)	Chattanooga vs The Citadel (01/27/24)
	.598 (52-87)	Samford vs VMI (01/13/24)
3-Pt FG made	18	Furman at VMI (01/17/24)
	17	Samford vs Chattanooga (01/03/24)
	17	Chattanooga vs VMI (01/11/24)
	17	Wofford at Samford (01/31/24)
3-Pt FG attempts	37	Furman at VMI (01/17/24)
	36	Chattanooga vs VMI (01/11/24)
3-Pt percentage	.591 (13-22)	UNCG at Furman (02/04/24)
	.565 (13-23)	VMI at Samford (01/13/24)
Free throws made	28	ETSU vs Mercer (01/03/24)
	27	Samford vs Mercer (01/20/24)
Free throw attempts	36	Samford vs Mercer (01/20/24)
	32	ETSU vs Mercer (01/03/24)
Free throw percentage	.947 (18-19)	UNCG at Furman (02/04/24)
	.900 (9-10)	Western Carolina at The Citadel (01/03/24)
Rebounds	51	Western Carolina at Mercer (01/13/24)
	48	ETSU vs Mercer (01/03/24)
	48	Western Carolina vs Mercer (02/10/24)
Assists	28	Furman vs The Citadel (01/10/24)
	25	Samford vs VMI (01/13/24)
Steals	19	Samford vs VMI (01/13/24)
	18	Samford vs Mercer (01/20/24)
Blocked shots	10	ETSU vs Wofford (02/07/24)
	8	Western Carolina at Furman (01/20/24)
	8	ETSU vs The Citadel (02/03/24)
Turnovers	27	VMI at Samford (01/13/24)
	23	Mercer at Samford (01/20/24)
Fouls	27	Mercer at Samford (01/20/24)
	23	Mercer at ETSU (01/03/24)
	23	VMI at Wofford (01/03/24)
	23	UNCG vs Samford (02/08/24)

2023-24 Southern Conference  
Conference Individual Highs  
Through games of Feb 10, 2024 (Conference games only)

INDIVIDUAL PLAYER GAME HIGHS

Points	39		Mikeal Brown-Jones (UNCG) vs The Citadel (01/17/24)
	39		Mikeal Brown-Jones (UNCG) at Western Carolina (01/24/24)
Field goals made	14		Mikeal Brown-Jones (UNCG) vs The Citadel (01/17/24)
	14		Vonterius Woolbright (Western Carolina) vs Chattanooga (01/31/24)
Field goal attempts	27		Vonterius Woolbright (Western Carolina) vs Chattanooga (01/31/24)
	23		Corey Tripp (Wofford) vs VMI (01/03/24)
Field goal percentage	.889	(8-9)	Kyler Filewich (Wofford) vs Furman (01/27/24)
	.800	(8-10)	Achor Achor (Samford) at The Citadel (01/06/24)
	.800	(8-10)	Riley Allenspach (Samford) vs VMI (01/13/24)
3-Pt FG made	7		Elijah Morgan (The Citadel) vs Samford (01/06/24)
	7		Alex Williams (Furman) vs The Citadel (01/10/24)
3-Pt FG attempts	15		Tre Jackson (Western Carolina) vs UNCG (01/24/24)
	14		Tre Jackson (Western Carolina) at The Citadel (01/03/24)
	14		Elijah Morgan (The Citadel) vs Samford (01/06/24)
	14		Ebby Asamoah (ETSU) vs Western Carolina (01/10/24)
3-Pt percentage	1.000	(6-6)	A.J. Staton-McCray (Samford) vs Chattanooga (01/03/24)
	1.000	(6-6)	Tyran Cook (VMI) vs Chattanooga (02/08/24)
Free throws made	13		Vonterius Woolbright (Western Carolina) vs UNCG (01/24/24)
	13		Mikeal Brown-Jones (UNCG) at Western Carolina (01/24/24)
Free throw attempts	16		Vonterius Woolbright (Western Carolina) vs UNCG (01/24/24)
	16		Mikeal Brown-Jones (UNCG) at Western Carolina (01/24/24)
Free throw percentage	1.000	(11-11)	Elijah Morgan (The Citadel) vs Mercer (01/24/24)
	1.000	(8-8)	JP Pegues (Furman) vs ETSU (01/13/24)
	1.000	(8-8)	Mikeal Brown-Jones (UNCG) vs The Citadel (01/17/24)
	1.000	(8-8)	Mikeal Brown-Jones (UNCG) at Furman (02/04/24)
Rebounds	17		Kyler Filewich (Wofford) vs VMI (01/03/24)
	16		Vonterius Woolbright (Western Carolina) at Furman (01/20/24)
	16		Mikeal Brown-Jones (UNCG) vs Mercer (01/27/24)
Assists	11		Kobe Langley (UNCG) at Chattanooga (01/13/24)
	11		Vonterius Woolbright (Western Carolina) vs VMI (01/27/24)
	11		Trey Bonham (Chattanooga) at VMI (02/08/24)
Steals	6		Dallas Graziani (Samford) vs VMI (01/13/24)
	5		Keyshaun Langley (UNCG) at Samford (01/11/24)
	5		AJ Clark (VMI) at Samford (01/13/24)
	5		A.J. Staton-McCray (Samford) vs Mercer (01/20/24)
	5		Quenti Millora-Brown (The Citadel) vs Mercer (01/24/24)
	5		AJ Clark (VMI) vs ETSU (01/24/24)
Blocked shots	7		Charles Lampten (Western Carolina) at The Citadel (01/03/24)
	5		Jadyn Parker (ETSU) vs Wofford (02/07/24)
	5		Jadyn Parker (ETSU) vs Furman (02/10/24)
Turnovers	7		Brennan Watkins (VMI) at Samford (01/13/24)
	6		Quenti Millora-Brown (The Citadel) vs Samford (01/06/24)
	6		Quimari Peterson (ETSU) at UNCG (01/06/24)
	6		Trey Bonham (Chattanooga) vs Furman (01/06/24)
	6		Vonterius Woolbright (Western Carolina) vs Wofford (01/06/24)
	6		Quimari Peterson (ETSU) at Furman (01/13/24)
	6		Allen Strothers (ETSU) at VMI (01/24/24)
	6		Devin Butler (VMI) vs ETSU (01/24/24)