

# 2020-21

# SOUTHERN CONFERENCE MEN'S BASKETBALL



702 North Pine Street, Spartanburg, SC 29303 • 864-591-5100 • Fax: 864-591-3448

Phil Perry, Assistant Commissioner for Media Relations (MBK contact)

facebook.com/SouthernConference • twitter.com/SoConSports • instagram.com/SouthernConference

## 2020-21 SOUTHERN CONFERENCE BASKETBALL STANDINGS

	Conference						Overall					
	W-L	Pct.	H	A	ST	W-L	Pct.	H	A	N	ST	
UNCG	12-4	0.750	5-2	7-2	W2	17-7	0.708	7-2	9-3	1-2	W2	
Furman	9-4	0.692	5-1	4-3	W3	15-7	0.682	10-1	5-6	0-0	W3	
Wofford	11-5	0.688	5-3	6-2	W2	14-8	0.636	8-3	6-4	0-1	W2	
Chattanooga	9-6	0.600	5-3	4-3	L1	18-6	0.750	9-3	9-3	0-0	L1	
ETSU	8-6	0.571	5-2	3-4	L2	12-10	0.545	8-3	3-5	1-2	L2	
VMI	7-7	0.500	6-1	1-6	L1	12-11	0.522	11-1	1-10	0-0	L1	
Mercer	7-8	0.467	4-4	3-4	W1	14-9	0.609	8-4	6-5	0-0	W1	
The Citadel	5-10	0.333	5-3	0-7	L1	12-10	0.545	11-3	1-7	0-0	L1	
Samford	2-9	0.182	2-4	0-5	L5	6-12	0.333	4-5	2-7	0-0	L5	
Western Carolina	2-13	0.133	2-5	0-8	L4	9-15	0.375	5-5	3-9	1-1	L4	

## NOTES

• Three Southern Conference games are lined up for the final Wednesday of the regular season.

• League-leading UNC Greensboro and Western Carolina will square off for the second time in three days, as the Spartans claimed a 77-56 road win on Monday. Senior guard Isaiah Miller and junior forward Kaleb Hunter scored 15 points each to lead UNCG, which earned its 10th straight victory over the Catamounts. Cory Hightower scored 15 to pace Western Carolina.

• Miller is now just two steals from becoming just the second player in SoCon history to record 300 in his career. He trails only ETSU legend and SoCon Hall of Famer Keith "Mister" Jennings, who had 334 from 1988-91.

• In Monday's other action, Mercer rolled to an 88-52 win over The Citadel. Felipe Haase scored 17 points, all in the first half, and added 10 rebounds as the Bears led wire-to-wire and held Hayden Brown, the SoCon's leading scorer and rebounder, to just five points and three rebounds, well below the averages of 19.7 and 11.0, respectively, that he brought into the game.

• The Bears close out the home portion of their schedule when they host Chattanooga on Wednesday. The Mocs claimed an 83-80 win in this season's first meeting on Jan. 13, tying the school record for the largest comeback in school history by rallying from a 19-point first-half deficit. Stefan Kenić scored a career-best 27 points to lead the Mocs in that contest.

• Chattanooga saw its six-game winning streak come to an end last time out, as it fell at UNCG on Saturday, 60-55.

• Furman, which is 22-1 in its last 23 games at Timmons Arena, closes the home portion of its season when it hosts The Citadel on Wednesday. The Paladins, who picked up a 70-60 road win over Mercer on Saturday, got 24 points and 10 rebounds from Noah Gurley in that contest.

• With a 3-pointer against Mercer on Monday, The Citadel's Kaiden Rice moved into sole possession of 15th in SoCon history with 271 to his credit. Western Carolina's Matt Halvorsen is tied for 11th in SoCon history with 288.

• Samford and VMI are both dealing with positive COVID tests and quarantine procedures and have canceled their remaining regular-season games.

• The Keydets will finish the regular season with seven league wins, their most since 2014-15. VMI own wins over UNCG, Furman and Wofford this season, all of whom were in first place in the SoCon standings at the time, as well as Chattanooga, giving it wins over four of the five teams in front of it in the standings.

• ETSU, which had been scheduled to face the Bulldogs on Saturday and the Keydets on Wednesday, will now go 10 days between games before finishing the regular season against UNCG this coming Saturday.

• Two SoCon teams are in this week's Colleg Insider.com Top 25, with Furman ranked 15th and UNCG 16th, swapping positions from last week. Wofford, Chattanooga and ETSU all received votes in the poll.

## UPCOMING SCHEDULE (ALL TIMES EASTERN)

### Feb. 24 (Wednesday)

- \*The Citadel at Furman, 7 p.m. ESPN+
- \*Chattanooga at Mercer, 7 p.m. ESPN+
- \*Western Carolina at UNCG, 7 p.m. ESPN+
- \*ETSU at VMI, canc.

### Feb. 27 (Saturday)

- \*Mercer at Western Carolina, 1 p.m. ESPN+
- \*UNCG at ETSU, 4 p.m. ESPN+
- \*Furman at Wofford, 7 p.m. Nexstar/ESPN+
- \*Samford at The Citadel, canc.
- \*VMI at Chattanooga, canc.

## Ingles SoCon Game of the Week Nexstar affiliates

- WMUB (Macon)
- WWCW (Lynchburg/Roanoke)
- WYCW (Greenville/Spartanburg/Asheville)

Play-by-play: Pete Yanity

Analyst: Dean Keener

## SoCON PLAYER OF THE WEEK (2/23)

PRESENTED BY **GEICO**

**Noah Gurley, R-Jr., F  
Furman**

Gurley averaged 20.0 points and 6.5 rebounds per game in wins over Samford and Mercer. He went 3-for-6 from 3-point range and 7-for-9 (77.8 percent) from the free-throw line.

In the Paladins' 78-68 win over Samford on Wednesday, Gurley went 6-for-8 (.750) from the floor en route to 16 points. He became the 47th member of Furman's 1,000-point club in the winning effort, adding three rebounds on the day.

Three days later, the redshirt junior from Fayetteville, Georgia, notched his second double-double of the 2020-21 campaign with a season-high 24 points and 10 rebounds, this time going 9-for-12 (.750) from the floor. He added an assist, a blocked shot and a steal in the 70-60 win at Mercer.



## SoCon 100th Anniversary

The SoCon is celebrating its 100th anniversary in 2021. The fifth-oldest NCAA Division I college athletic association, the SoCon contested the first-ever collegiate conference basketball tournament in 1921, tackled freshman eligibility in 1922, became the first conference to adopt the 3-point field goal in basketball in 1980 and developed women's championships in 1984.



# SoCon RECORD BOOK

## INDIVIDUAL

### Coaching wins at a SoCon school

1.	447	Bob McKillop, DAV (1992-14)
2.	299	Mike Young, WOF (2002-19)
3.	243	Mack McCarthy, UTC (1985-97)
	243	Burton Shipley, MD (1923-47)
5.	230	Bill Reinhart, GW (1941-42; 1949-66)
6.	226	Eddie Cameron, Duke (1928-42)
	226	Bobby Cremins, APP (1975-81); CofC (2006-12)
8.	223	Lyles Alley, FUR (1945-49; 1950-66)
9.	213	Les Robinson, CIT (1974-85); ETSU (1985-90)
10.	196	Murray Greason, WF (1936-43; 44-53)
11.	194	Norman Shepard, UNC (1923-24); DAV (1937-49)
12.	193	Larry Hunter, WCU (2005-18)
13.	187	Everett Case, NCSU (1946-53)
14.	181	<b>Wes Miller, UNCG (2011-present)</b>
15.	176	Lefty Driesell, DAV (1960-69)
16.	168	Malcolm U. Pitt, RICH (1935-52)
17.	148	Herman J. Stegeman, UGA (1921-31)
18.	147	Lester Hooker Jr., RICH (1952-63)
19.	146	Fred Schaus, WVU (1954-60)
20.	145	Steve Cottrell, WCU (1977-87)
	145	John Shulman, UTC (2004-13)
22.	142	Joe Williams, FUR (1970-78)
23.	141	Tom Scott, UNC (1946-52); DAV (1955-60)
24.	139	Ron Shumate, UTC (1972-79)
	139	Tom Apke, APP (1986-96)

### Coaching wins per season (min. two seasons) (entering 2020-21 season)

Avg.	Wins	Yrs.		
1.	26.7	187	7	Everett Case, NCSU 1946-53
2.	26.0	52	2	Ben Carnevale, UNC 1944-46
	26.0	130	5	Steve Forbes, ETSU 2015-20
4.	24.3	146	6	Fred Schaus, WVU 1954-60
	<b>24.3</b>	<b>73</b>	<b>3</b>	<b>Bob Richey, FUR 2017-pr.</b>
6.	23.8	95	4	John Kresse, CofC 1998-02

### Steals Career

1.	334	Keith Jennings, ETSU	1988-91
2.	<b>298</b>	<b>Isaiah Miller, UNCG</b>	<b>2017-pr.</b>
3.	293	D.J. Thompson, APP	2003-06
4.	285	Brigham Waginger, WCU	2006-10
	285	Josh Sharkey, SAM	2016-20
6.	250	Derek Rucker, DAV	1985-88
7.	247	Tyson Patterson, APP	1996-00
8.	246	Zakee Wadood, ETSU	2001-02
9.	240	Jason Bell, VMI	1995-98
10.	236	Ricky Hickman, UNCG	2003-07
	236	Rodney Peel, APP	1988-92

### 3-point field goals made Career

1.	509	Fletcher Magee, WOF	2015-19
2.	414	Stephen Curry, DAV	2006-09
3.	396	Andrew Goudelock, CofC	2007-11
	396	Francis Alonso, UNCG	2015-19
3.	358	Donald Sims, APP	2007-11
6.	324	Matt Frierson, CIT	2015-19
7.	312	Karl Cochran, WOF	2011-15
8.	299	Ian Chadwick, WOF	1997-01
9.	298	Nathan Hoover, WOF	2016-20
10.	295	Zach Urbanus, CIT	2007-11
11.	288	Jordan Lyons, FUR	2016-20
	<b>288</b>	<b>Matt Halvorsen, WCU</b>	<b>2017-pr.</b>
13.	278	Jake Robinson, WCU	2006-10
14.	273	Eric Webb, FUR	2004-97
15.	<b>271</b>	<b>Kaiden Rice, CIT</b>	<b>2017-pr.</b>

## TEAM

### Scoring Game

1.	154	FUR vs. The Citadel	1/8/55
2.	149	FUR vs. Newberry	2/13/54
3.	148	CIT vs. Mid-Atlantic Christian	11/12/18
4.	146	CIT vs. Johnson	11/11/16
5.	144	CIT vs. Toccoa Falls	12/7/16
6.	141	WCU vs. Toccoa Falls	1/17/12
7.	137	CIT vs. Johnson	11/14/18
8.	133	WCU vs. Toccoa Falls	11/26/01
	133	VMI vs. Mid-Atlantic Christian	12/2/14
	<b>133</b>	<b>SAM vs. Belhaven</b>	<b>12/21/20</b>

### Field-goal percentage Game

Pct.	FG-FGA		
1.	77.4	24-31	UR vs. CIT 1975-76
2.	72.3	34-47	UTC vs. APP 3/6/03
3.	71.9	41-57	Elon vs. W&L 11/8/13
4.	71.7	33-46	DAV vs. VMI 3/3/83
5.	71.4	20-28	FUR vs. JMU 12/1/84
6.	71.0	44-62	APP vs. Tenn. Wesleyan 12/30/99
7.	70.3	45-64	WOF vs. Allen 11/15/16
8.	<b>70.0</b>	<b>42-60</b>	<b>FUR vs. S.C. State 12/21/20</b>
9.	69.8	37-53	VMI vs. Christendom 11/20/19
10.	69.3	43-62	CIT vs. Indiana State 12/19/88

### 3-point field goals made Game

1.	24	VMI vs. Furman	2/12/15
2.	23	CIT vs. Mid-Atlantic Christian	11/12/18
	23	CIT vs. High Point	11/27/18
4.	22	GSU vs. Chattanooga	1/17/05
	22	CIT vs. UNCG	2/28/19
	<b>22</b>	<b>SAM vs. Belhaven</b>	<b>12/21/20</b>
7.	21	FUR vs. Virginia Intermont	12/29/04
	21	VMI vs. Johnson	11/18/14
	21	CIT vs. Ogelthorpe	11/10/17
	21	FUR vs. North Greenville	11/15/18
	<b>21</b>	<b>VMI vs. Camp.-Harrodsburg</b>	<b>12/15/20</b>
	<b>21</b>	<b>FUR vs. S.C. State</b>	<b>12/21/20</b>

### Rebounds Game

1.	78	GWU vs. Georgetown	1968-69
2.	76	DAV vs. VMI	1/8/70
3.	70	VMI vs. Mid-Atlantic Christian	12/2/14
4.	68	DAV vs. Emory	11/9/07
5.	67	CIT vs. Clemson	11/25/00
	67	CIT vs. Johnson	11/13/16
7.	65	GSU vs. UC Davis	11/12/06
8.	64	ETSU vs. Reinhardt	12/3/18
9.	63	ETSU vs. UVA-Wise	11/18/14
	63	CIT vs. Mid-Atlantic Christian	11/12/18
	<b>63</b>	<b>UNCG at N.C. A&amp;T</b>	<b>12/22/20</b>

### Assists Game

1.	42	CIT vs. Mid-Atlantic Christian	11/19/15
2.	39	DAV vs. Warren Wilson	12/9/91
3.	38	MAR vs. South Carolina	12/1/80
4.	37	CIT vs. Mid-Atlantic Christian	11/12/18
5.	36	UTC vs. Emmanuel	11/29/03
	<b>36</b>	<b>SAM vs. Belhaven</b>	<b>12/21/20</b>
7.	35	DAV vs. Mount St. Mary	12/15/06
	35	UTC vs. Tennessee Wesleyan	11/26/03
9.	34	CIT vs. Johnson	11/13/16
	34	WOF vs. UVA-Wise	12/6/16

# ACTIVE SoCon CAREER LEADERS

## Points scored (SoCon career rank)

1,823	Isaiah Miller, UNCG, Sr.
1,279	Storm Murphy, Wofford, Sr.
1,247	David Jean-Baptiste, Chattanooga, R-Sr.
1,231	Clay Mounce, Furman, Sr.
1,227	Matt Halvorsen, Western Carolina, Sr.

## Points scored per game (min. 800 points)

17.06	Mason Faulkner, Western Carolina, R-Sr.
14.47	Isaiah Miller, UNCG, Sr.
12.21	Noah Gurley, Furman, Jr.
11.77	Ross Cummings, Mercer, R-Sr.
11.70	Kaiden Rice, The Citadel, Sr.

## Field-goal percentage (min. 240 made)

.512	Clay Mounce, Furman, Sr.
.496	Noah Gurley, Furman, Jr.
.491	Hayden Brown, The Citadel, R-Jr.
.480	Mike Bothwell, Furman, Jr.
.475	Myles Lewis, VMI, Sr.

## 3-point field goals made

288	Matt Halvorsen, Western Carolina, Sr.	(t11)
271	Kaiden Rice, The Citadel, Sr.	(15)
238	Ross Cummings, Mercer, R-Sr.	
219	Storm Murphy, Wofford, Sr.	
197	Alex Hunter, Furman, Sr.	

## 3-point field-goal percentage (min. 120 made)

.418	Storm Murphy, Wofford, Sr.
.418	Triston Chambers, Samford, R-Sr.
.414	Ross Cummings, Mercer, R-Sr.
.398	Kamdyn Curfman, VMI, So.
.375	Fletcher Abee, The Citadel, So.

## Free-throw percentage (min. 110 made)

.855	Stefan Kenic, Chattanooga, Sr.
.848	Storm Murphy, Wofford, Sr.
.833	Matt Halvorsen, Western Carolina, Sr.
.832	Preston Parks, Samford, Gr.
.809	Mike Bothwell, Furman, Jr.

## Rebounds

604	Clay Mounce, Furman, Sr.
588	Isaiah Miller, UNCG, Sr.
473	Myles Lewis, VMI, Sr.
444	Jake Stephens, VMI, Jr.
433	Hayden Brown, The Citadel, R-Jr.

## Rebounds per game (min. 280 rebounds)

6.80	Jalen Dupree, Samford, R-Sr.
5.84	Mason Faulkner, Western Carolina, R-Sr.
5.55	Hayden Brown, The Citadel, R-Jr.
5.16	Clay Mounce, Furman, Sr.
5.05	Jake Stephens, VMI, Jr.

## Blocked shots

90	Jake Stephens, VMI, Jr.
78	Clay Mounce, Furman, Sr.
68	Noah Gurley, Furman, Jr.
67	Jalen Slawson, Furman, Jr.
62	Maciej Bender, Mercer, R-Sr.

## Steals

298	Isaiah Miller, UNCG, Sr.	(2)
117	Clay Mounce, Furman, Sr.	
109	David Jean-Baptiste, Chattanooga, R-Sr.	
101	Alex Hunter, Furman, Sr.	
100	Storm Murphy, Wofford, Sr.	

## Assists

465	Storm Murphy, Wofford, Sr.
344	Alex Hunter, Furman, Sr.
311	Isaiah Miller, UNCG, Sr.
300	Greg Parham, VMI, Sr.
276	Mason Faulkner, Western Carolina, R-Sr.

## Assists per game (min. 150 assists)

5.52	Mason Faulkner, Western Carolina, R-Sr.
3.75	Storm Murphy, Wofford, Sr.
3.07	Preston Parks, Samford, Gr.
2.87	Alex Hunter, Furman, Sr.
2.59	Greg Parham, VMI, Sr.

# SoCon COACHING RECORDS

Coach, school	Career (yrs.)	School (yrs.)	SoCon (yrs.)
Duggar Baucom, The Citadel	251-294 (18th)	63-116 (6th)	28-96 (7th)
Jason Shay, ETSU	12-10 (1st)	Same	8-6 (1st)
Bob Richey, Furman	88-33 (4th)	Same	50-17 (4th)
Greg Gary, Mercer	47-68 (4th)	31-24 (2nd)	18-15 (2nd)
Wes Miller, UNCG	181-133 (10th)	Same	108-65 (10th)
Bucky McMillan, Samford	6-12 (1st)	Same	2-9 (1st)
Lamont Paris, Chattanooga	60-62 (4th)	Same	29-40 (4th)
Dan Earl, VMI	56-122 (6th)	Same	25-79 (6th)
Mark Prosser, Western Carolina	40-75 (4th)	35-52 (3rd)	16-35 (3rd)
Jay McAuley, Wofford	33-24 (2nd)	Same	19-15 (2nd)

**American Athletic (0-2)**

12/9 Cincinnati 78, Furman 73  
 12/12 USF 58, Wofford 56  
 (Holiday Hoopsgiving; Atlanta, Ga.)

**ASUN (3-0)**

12/9 Chattanooga 77, Bellarmine 68  
 12/19 Samford 65, Kennesaw State 63  
 12/22 Mercer 81, Kennesaw State 71

**Atlantic 10 (0-4)**

12/2 Duquesne 81, UNCG 68  
 (Wade Houston Tipoff Classic; Louisville, Ky.)  
 12/7 #19 Richmond 77, Wofford 72  
 12/15 VCU 93, Western Carolina 68  
 12/21 George Mason 68, VMI 66

**Atlantic Coast (1-1)**

11/27 Mercer 83, Georgia Tech 73  
 12/3 #16 Virginia Tech 64, VMI 57

**Big South (9-3)**

11/28 Furman 91, USC Upstate 63  
 (Furman Multi Team Event)  
 11/28 Western Carolina 83, UNC Asheville 81 (OT)  
 (Mako Medical Asheville Classic)  
 12/1 VMI 84, Longwood 71  
 12/1 Winthrop 75, UNCG 67  
 (Louisville, Ky.)  
 12/13 VMI 79, Hampton 64  
 (Keydet Classic)  
 12/15 ETSU 65, Gardner-Webb 60  
 12/15 UNCG 65, USC Upstate 57  
 12/16 Chattanooga 69, UNC Asheville 66  
 12/18 Gardner-Webb 88, VMI 77  
 12/19 The Citadel 91, Longwood 89  
 12/19 Winthrop 81, Furman 71  
 12/22 The Citadel 94, Presbyterian 82

**Big Ten (0-1)**

11/28 Penn State 86, VMI 65

**Colonial (4-0)**

11/25 Western Carolina 98, UNCW 76  
 (Asheville, N.C.)  
 12/5 Furman 81, College of Charleston 57  
 12/18 Western Carolina 76, Col. of Charleston 70 (OT)  
 12/19 UNCG 71, Elon 64

**Conference USA (3-1)**

11/27 ETSU 57, Middle Tennessee 43  
 (Gulf Coast Showcase; Estero, Fla.)  
 12/7 Chattanooga 80, Middle Tennessee 70  
 12/12 UAB 65, ETSU 61  
 12/19 Chattanooga 69, UAB 66

**Horizon (1-0)**

12/5 Chattanooga 79, Northern Kentucky 72

**Mid-Eastern Athletic (5-1)**

12/3 The Citadel 78, North Carolina A&T 70  
 12/10 Coppin State 85, UNCG 80  
 12/12 Western Carolina 104, North Carolina A&T 98 (OT)  
 12/13 UNCG 64, Norfolk State 47  
 12/21 Furman 118, South Carolina State 52  
 12/22 UNCG 86, North Carolina A&T 65

**Non-Division I (23-0)**

11/25 Mercer 79, North Georgia 48  
 11/25 Chattanooga 99, Lander 63  
 11/25 The Citadel 89, Piedmont 64  
 11/25 Furman 95, Tusculum 62  
 11/25 Wofford 88, Toccoa Falls 49  
 11/25 VMI 90, St. Andrews 63  
 11/28 Wofford 111, Carver 37  
 11/30 Western Carolina 96, Piedmont 58  
 12/1 Samford 97, Covenant 73  
 12/2 Furman 89, Southern Wesleyan 49  
 (Furman Multi Team Event)  
 12/3 Western Carolina 91, Newberry 84  
 12/5 Mercer 88, Columbia International 62  
 12/5 The Citadel 100, Toccoa Falls 58  
 12/6 Mercer 96, Southern Wesleyan 85  
 12/7 The Citadel 96, Columbia International 57  
 12/8 VMI 100, Greensboro College 65  
 12/9 The Citadel 102, Carver 51  
 12/12 Furman 86, Flagler 61  
 12/12 Chattanooga 81, North Georgia 63  
 12/15 VMI 106, Campbellsville Harrodsburg 72  
 12/17 ETSU 96, Columbia International 54  
 12/19 ETSU 62, Lee 53  
 12/21 Samford 133, Belhaven 84

**Ohio Valley (4-1)**

11/26 Austin Peay 67, ETSU 66  
 (Gulf Coast Showcase; Estero, Fla.)  
 11/30 Chattanooga 62, Tennessee Tech 54  
 12/5 Samford 96, Belmont 83  
 12/6 Western Carolina 76, Tennessee Tech 75 (OT)  
 12/22 Chattanooga 66, Tennessee State 63

**Southeastern (0-4)**

12/12 Georgia 79, Samford 75  
 12/15 Alabama 83, Furman 80  
 12/21 Texas A&M 70, Wofford 52  
 12/22 Alabama 85, ETSU 69

**Southland (0-1)**

11/25 Abilene Christian 70, ETSU 47  
 (Gulf Coast Showcase; Estero, Fla.)

**Southwestern Athletic (0-1)**

11/29 Alabama A&M 78, Samford 76

**Sun Belt (4-3)**

11/27 Troy 66, Western Carolina 64  
 (Mako Medical Asheville Classic; Asheville, N.C.)  
 11/27 UNCG 77, Little Rock 70  
 (Wade Houston Tipoff Classic; Louisville, Ky.)  
 11/30 Mercer 86, Georgia State 69  
 12/13 Mercer 77, Georgia Southern 75  
 12/15 Wofford 88, Coastal Carolina 77  
 12/16 Georgia State 88, Mercer 81  
 12/16 Troy 79, Samford 71

Schedule subject to change

American Athletic.....	0-2
ASUN.....	3-0
Atlantic 10.....	0-4
Atlantic Coast.....	1-1
Big South.....	9-3
Big Ten.....	0-1
Colonial.....	4-0
Conference USA.....	3-1
Horizon.....	1-0
Mid-Eastern Athletic.....	5-1
Non-Division I.....	23-0
Ohio Valley.....	4-1
Southeastern.....	0-4
Southland.....	0-1
Southwestern Athletic.....	0-1
Sun Belt.....	4-3
<b>Total.....</b>	<b>57-23</b>
Home.....	37-2
Away.....	17-15
Neutral.....	3-6
vs. Top 25.....	0-1



## SPECIALTY STATS LEADERS

30-point games	Ovr.	SoCon
Hayden Brown, CIT.....	2	1
Ledarius Brewer, ETSU.....	1	1
Mike Bothwell, FUR.....	1	1
Isaiah Miller, UNCG.....	1	1
Jake Stephens, VMI.....	1	1

20-point games	Ovr.	SoCon
Greg Parham, VMI.....	11	9
Hayden Brown, CIT.....	10	5
Kaiden Rice, CIT.....	10	7
Isaiah Miller, UNCG.....	9	6
Storm Murphy, WOF.....	9	7
Clay Mounce, FUR.....	8	4
Ross Cummings, MER.....	7	5
Ledarius Brewer, ETSU.....	6	5
Damari Monsanto, ETSU.....	6	5
Mike Bothwell, FUR.....	6	2
David Jean-Baptiste, UTC.....	6	4
Mason Faulkner, WCU.....	6	3
Malachi Smith, UTC.....	5	4
Jake Stephens, VMI.....	4	3
Matt Halvorsen, WCU.....	4	0
Noah Gurley, FUR.....	3	2
Neftali Alvarez, MER.....	3	3
Maciej Bender, MER.....	3	1
Stefan Kenic, UTC.....	3	2
Xavier Cork, WCU.....	3	1
Alex Hunter, FUR.....	2	1
Christian Guess, SAM.....	2	1
Myron Gordon, SAM.....	2	0
Sean Conway, VMI.....	2	2
Cory Hightower, WCU.....	2	2
Tray Hollowell, WOF.....	2	1
Messiah Jones, WOF.....	2	1
Fletcher Abee, CIT.....	1	1
Ty Brewer, ETSU.....	1	1
Serrel Smith Jr., ETSU.....	1	1
Felipe Haase, MER.....	1	1
Leon Ayers III, MER.....	1	1
Kaleb Hunter, UNCG.....	1	1
Keyshaun Langley, UNCG.....	1	0
Triston Chambers, SAM.....	1	0
Logan Dye, SAM.....	1	0
A.J. Staton-McCray, SAM.....	1	0
Trey Bonham, VMI.....	1	1
Kamdyn Curfman, VMI.....	1	1
Travion McCray, WCU.....	1	0
Sin'Cere McMahon, WCU.....	1	0
Morgan Safford, WOF.....	1	0

20-rebound games	Ovr.	SoCon
Hayden Brown, CIT.....	1	0

15-rebound games	Ovr.	SoCon
Hayden Brown, CIT.....	5	3
Felipe Haase, MER.....	2	0
Clay Mounce, FUR.....	1	1
Jake Stephens, VMI.....	1	1

10-rebound games	Ovr.	SoCon
Hayden Brown, CIT.....	12	8
Malachi Smith, UTC.....	10	3
Myles Lewis, VMI.....	7	3
Felipe Haase, MER.....	5	1
Jake Stephens, VMI.....	5	3
Damari Monsanto, ETSU.....	4	4
Clay Mounce, FUR.....	4	3
Christian Guess, SAM.....	4	1
Xavier Cork, WCU.....	4	2
Silas Adheke, ETSU.....	3	2
Noah Gurley, FUR.....	3	3
Jalen Slawson, FUR.....	3	1
Mohammed Abdulsalam, UNCG.....	3	2
Isaiah Miller, UNCG.....	3	3
Stephen Clark, CIT.....	2	1
Kaleb Hunter, UNCG.....	2	0
KC Hankton, UTC.....	2	2
Sean Conway, VMI.....	2	2
Tyler Harris, WCU.....	2	1
Messiah Jones, WOF.....	2	0
Tyler Mofte, CIT.....	1	1
Derek Webster Jr., CIT.....	1	1
Ledarius Brewer, ETSU.....	1	1

Jalen Dupree, SAM.....	1	0
Myron Gordon, SAM.....	1	0
A.J. Caldwell, UTC.....	1	1
Cory Hightower, WCU.....	1	1
Nick Pringle, WOF.....	1	0

10-assist games	Ovr.	SoCon
Tyler Mofte, CIT.....	2	1
Storm Murphy, WOF.....	1	1

5-block games	Ovr.	SoCon
Stephen Clark, CIT.....	3	2
Hayden Koval, UNCG.....	2	0
Jalen Slawson, FUR.....	1	1
Jake Stephens, VMI.....	1	1
Xavier Cork, WCU.....	1	0

Double-doubles	Ovr.	SoCon
Hayden Brown, CIT.....	12	8
Malachi Smith, UTC.....	9	2
Jake Stephens, VMI.....	5	3
Clay Mounce, FUR.....	4	3
Christian Guess, SAM.....	4	1
Myles Lewis, VMI.....	4	1
Tyler Mofte, CIT.....	3	2
Damari Monsanto, ETSU.....	3	3
Jalen Slawson, FUR.....	3	1
Felipe Haase, MER.....	3	1
Isaiah Miller, UNCG.....	3	3
Xavier Cork, WCU.....	3	1
Silas Adheke, ETSU.....	2	1
Noah Gurley, FUR.....	2	2
Messiah Jones, WOF.....	2	0
Stephen Clark, CIT.....	1	0
Derek Webster Jr., CIT.....	1	1
Ledarius Brewer, ETSU.....	1	1
Mohammed Abdulsala, UNCG.....	1	1
Kaleb Hunter, UNCG.....	1	0
Jalen Dupree, SAM.....	1	1
Myron Gordon, SAM.....	1	0
A.J. Caldwell, UTC.....	1	1
KC Hankton, UTC.....	1	1
Sean Conway, VMI.....	1	1
Cory Hightower, WCU.....	1	1
Storm Murphy, WOF.....	1	1
Nick Pringle, WOF.....	1	0

30/20 games	Ovr.	SoCon
Hayden Brown, CIT.....	1	0

30/10 games	Ovr.	SoCon
Hayden Brown, CIT.....	2	1
Isaiah Miller, UNCG.....	1	1
Jake Stephens, VMI.....	1	1

20/15 games	Ovr.	SoCon
Hayden Brown, CIT.....	3	1

20/10 games	Ovr.	SoCon
Hayden Brown, CIT.....	7	3
Clay Mounce, FUR.....	3	2
Damari Monsanto, ETSU.....	2	2
Noah Gurley, FUR.....	1	1
Isaiah Miller, UNCG.....	1	1
Christian Guess, SAM.....	1	0
Malachi Smith, UTC.....	1	0
Sean Conway, VMI.....	1	1
Jake Stephens, VMI.....	1	1
Xavier Cork, WCU.....	1	0
Messiah Jones, WOF.....	1	0
Storm Murphy, WOF.....	1	1

## 3-POINTER STREAKS

Five SoCon student-athletes have streaks of at least 10 consecutive games with a made 3-pointer, led by the 23-game streak by Chattanooga's David Jean-Baptiste, which stretches back to last season.

Consecutive games with a 3-pointer Player, school	'20-21	'19-20	Total
David Jean-Baptiste, UTC, Sr.	20	3	23
Kaiden Rice, CIT, Sr.	22	x	22
Ledarius Brewer, ETSU, R-Jr.	20	x	20
Sean Conway, VMI, So.	19	x	19
Ross Cummings, MER, R-Sr.	11	x	11

## Preseason predictions

UNC Greensboro is the coaches' preseason favorite and Furman is the media's pick to win the 2020-21 SoCon men's basketball title in polling of the league's 10 men's basketball coaches and media. UNCG senior guard Isaiah Miller, the reigning SoCon Player of the Year and two-time defending SoCon Defensive Player of the Year, is the coaches' preseason player of the year selection for the second straight season.

### Preseason Player of the Year

Isaiah Miller, Sr., G, UNCG

### Preseason All-Southern Conference Team

Ledarius Brewer, R-Jr., G, ETSU  
 Ty Brewer, Jr., F, ETSU  
 Mike Bothwell, Jr., G, Furman  
 Noah Gurley, Jr., F, Furman  
 Clay Mounce, Sr., F, Furman  
 Ross Cummings, R-Sr., G, Mercer  
 Jeff Gary, R-Jr., G, Mercer  
 Isaiah Miller, Sr., G, UNCG  
 David Jean-Baptiste, R-Sr., G, Chattanooga  
 Mason Faulkner, R-Sr., G, Western Carolina  
 Storm Murphy, Sr., G, Wofford

Coaches poll		Media poll	
Team (1st)	Total	Team (1st)	Total
1. UNCG (4)	76	1. Furman (16)	278
2. Furman (5)	74	2. UNCG (9)	274
3. ETSU (1)	63	3. ETSU (4)	211
4. Mercer	56	4. Mercer (1)	190
5. Wofford	47	5. Wofford	184
6. Western Carolina	44	6. Western Carolina	175
7. Chattanooga	38	7. Chattanooga	150
8. Samford	23	8. Samford	79
9. VMI	15	9. VMI	61
10. The Citadel	14	10. The Citadel	48

## COLLEGEINSIDER.COM MID-MAJOR TOP 25

Team	PS	N30	D7	D14	D21	D28	J4	J11	J18	J25	F1	F8	F15	F22
Gonzaga (31)	1	1	1	1	1	1	1	1	1	1	1	1	1	1
Belmont	13	5	17	12	12	12	6	5	5	4	3	2	2	2
Loyola Chicago	3	4	3	2	8	8	8	15	8	6	4	3	3	3
Drake	-	22	18	9	7	4	3	3	3	2	4	4	4	4
Winthrop	9	14	6	5	2	2	2	2	2	2	5	6	5	5
BYU	7	3	4	6	6	6	5	6	6	5	7	5	6	6
Liberty	-	15	8	8	9	9	10	7	9	9	8	8	8	7
Toledo	-	-	-	-	23	17	12	11	13	8	6	7	9R-	8
Wright State	20	25	-	18	17	15	16	17	18	17	11	9	7	9
Abilene Christian	-	24	22	24	18	18	13	13	12	15	13	10	10	10
Sam Houston	-	-	-	-	-	-	-	-	19	14	16	13	11	11
Akron	-	-	-	-	-	-	-	-	-	-	18	19	12	12
Southern Utah	-	-	-	-	-	24	17	16	17	18	17	17	13	13
UCSB	25	-	-	-	-	-	-	-	-	-	-	-	20	14
<b>Furman</b>	<b>6</b>	<b>2</b>	<b>2</b>	<b>3</b>	<b>5</b>	<b>5</b>	<b>4</b>	<b>4</b>	<b>4</b>	<b>7</b>	<b>9</b>	<b>11</b>	<b>16</b>	<b>15</b>
<b>UNCG</b>	<b>12</b>	<b>12</b>	<b>21</b>	-	-	-	-	-	-	-	<b>21</b>	<b>15</b>	<b>15</b>	<b>16</b>
Texas State	-	-	-	-	-	-	-	-	21	19	-	24	18	17
Morehead State	-	-	-	-	-	-	-	-	-	-	25	18	19	18
Eastern Washington	14	16	24	-	-	-	-	-	-	-	-	-	21	19
Missouri State	-	-	-	-	-	19	20	12	11	11	23	-	24	20
South Dakota State	5	13	7	11	11	14	11	10	10	10	10	12	14	21
Eastern Kentucky	-	-	-	21	-	-	25	18	14	12	12	16	17	22
Georgia State	11	6	12	10	4	3	9	9	7	13	14	14	23	23
Louisiana	-	-	-	-	22	22	23	24	25	21	15	20	22	24
Colgate	-	-	-	-	-	-	-	-	-	-	-	-	-	25
<b>ETSU</b>	-	-	-	-	-	-	-	-	-	-	<b>19</b>	<b>23</b>	<b>25</b>	-
Saint Mary's	15	7	5	4	3	7	7	8	16	16	20	21	-	-
<b>Wofford</b>	-	-	-	-	-	-	-	-	-	<b>22</b>	<b>24</b>	<b>22</b>	-	-
Cleveland State	-	-	-	-	-	-	-	-	-	-	-	25	-	-
Coastal Carolina	-	-	-	-	-	-	-	22	23	20	22	-	-	-
Siena	21	23	25	-	-	-	-	-	22	23	-	-	-	-
Bowling Green	18	19	15	22	24	23	14	14	15	24	-	-	-	-
Appalachian State	-	-	-	-	-	-	-	-	-	25	-	-	-	-
Southern Illinois	-	-	-	17	14	10	15	20	20	-	-	-	-	-
Navy	-	-	-	-	-	-	-	-	24	-	-	-	-	-
Little Rock	4	8	14	13	13	-	18	19	-	-	-	-	-	-
<b>Mercer</b>	-	-	<b>11</b>	<b>7</b>	<b>10</b>	<b>11</b>	<b>21</b>	<b>21</b>	-	-	-	-	-	-
<b>Chattanooga</b>	-	-	-	<b>25</b>	<b>16</b>	<b>13</b>	<b>22</b>	<b>23</b>	-	-	-	-	-	-
Bryant	-	-	-	-	-	-	-	25	-	-	-	-	-	-
Bradley	16	18	-	-	20	20	19	-	-	-	-	-	-	-
San Francisco	24	21	13	14	21	21	24	-	-	-	-	-	-	-
New Mexico State	19	20	20	15	15	16	-	-	-	-	-	-	-	-
UMBC	-	-	-	-	-	25	-	-	-	-	-	-	-	-
Murray State	10	10	16	19	19	-	-	-	-	-	-	-	-	-
Santa Clara	-	-	-	-	25	-	-	-	-	-	-	-	-	-
South Alabama	-	-	-	16	-	-	-	-	-	-	-	-	-	-
Austin Peay	8	11	10	20	-	-	-	-	-	-	-	-	-	-
Ohio	-	-	19	23	-	-	-	-	-	-	-	-	-	-
Northern Iowa	2	9	9	-	-	-	-	-	-	-	-	-	-	-
Vermont	17	17	23	-	-	-	-	-	-	-	-	-	-	-
Boston University	22	-	-	-	-	-	-	-	-	-	-	-	-	-
UC Irvine	23	-	-	-	-	-	-	-	-	-	-	-	-	-

## SoCon PLAYERS OF THE WEEK

PRESENTED BY **GEICO**

Dec. 1	Neftali Alvarez, R-So., G, Mercer
Dec. 8	Myron Gordon, R-Sr., G, Samford
Dec. 15	Myron Gordon, R-Sr., G, Samford
Dec. 22	Malachi Smith, R-So., G, Chattanooga
Jan. 5	Mike Bothwell, Jr., G, Furman
Jan. 12	Hayden Brown, R-Jr., F, The Citadel
Jan. 19	Greg Parham, Sr., G, VMI
Jan. 26	Greg Parham, Sr., G, VMI
Feb. 2	Damari Monsanto, R-Fr., G, ETSU
Feb. 9	Jake Stephens, Jr., C, VMI
Feb. 16	Hayden Brown, R-Jr., F, The Citadel
Feb. 23	Noah Gurley, R-Jr., F, Furman
March 1	

## SoCon PLAYERS OF THE MONTH

December	Malachi Smith, R-So., G, Chattanooga
January	Greg Parham, Sr., G, VMI
February	

## SoCon STUDENT-ATHLETE OF THE WEEK

Jan. 6	Ross Cummings, R-Sr., G, Mercer
--------	---------------------------------

## NATIONAL HONORS

### Lou Henson Award (top mid-major player)

#### Initial watch list

Noah Gurley, Furman, Jr.  
Clay Mounce, Furman, Sr.  
Isaiah Miller, UNCG, Sr.  
Mason Faulkner, Western Carolina, R-Sr.

#### Midseason watch list

Hayden Brown, The Citadel, R-Jr.  
Ledarius Brewer, ETSU, R-Jr.  
Mike Bothwell, Furman, Jr.  
Isaiah Miller, UNCG, Sr.  
Storm Murphy, Wofford, Sr.

### Lute Olson Award watch list (top DI player)

Isaiah Miller, UNCG, Sr.

### Senior CLASS Award candidate

Ross Cummings, Mercer, R-Sr.

### Senior CLASS Award finalist

Ross Cummings, Mercer, R-Sr.

## SoCon 20-WIN SUCCESS

• The SoCon boasted four 20-game winners last season in ETSU, Furman, UNCG and Chattanooga. The SoCon has had four teams with 20 wins for a league-record four straight seasons, and prior to the recent run, the league only had two other seasons in which four teams reached the plateau – 1952-53 (Furman, NC State, Richmond and Wake Forest) and 2009-10 (Appalachian State, College of Charleston, Western Carolina and Wofford).

• ETSU has reached the milestone in a school-record five straight seasons, a streak that is tied for the fifth-longest in SoCon history. Furman and UNCG have both turned in four straight 20-win seasons, school records for both squads and tied for seventh in SoCon history.

### Consecutive 20-win seasons, SoCon history

School	No.	From	To
West Virginia	8	1955-56	1962-63
Chattanooga	8	1980-81	1987-88
NC State	7	1946-47	1953-54
College of Charleston	6	1998-99	2003-04
Davidson	5	2004-05	2008-09
<b>ETSU</b>	<b>5</b>	<b>2015-16</b>	<b>present</b>
Davidson	4	1962-63	1965-66
ETSU	4	1988-89	1991-92
<b>Furman</b>	<b>4</b>	<b>2016-17</b>	<b>present</b>
<b>UNCG</b>	<b>4</b>	<b>2016-17</b>	<b>present</b>

• That level of collective success is unprecedented in league history. Since the SoCon's first season in 1921-22, there had never been an instance of the same three teams reaching the 20-win mark in consecutive seasons until ETSU, Furman and UNCG did so in 2016-17 and again 2017-18; now, they've run that streak to a collective four straight seasons.



**The Citadel**  
(12-10, 5-10 SoCon)


N25	PIEDMONT (ESPN+)	W, 89-64
D3	NORTH CAROLINA A&T (ESPN+)	W, 78-70
D5	TOCCOA FALLS (ESPN+)	W, 100-58
D7	COLUMBIA INTERNATIONAL (ESPN+)	W, 96-57
D9	CARVER (ESPN+)	W, 102-51
D19	at Longwood (ESPN+)	W, 91-89
D22	PRESBYTERIAN (ESPN+)	W, 94-82
D30	*UNCG (ESPN+)	ppd.
J2	*at Western Carolina (ESPN+)	ppd.
J6	*at Mercer (ESPN+)	ppd.
J9	*CHATTANOOGA (Nexstar/ESPN+)	W, 92-87
J13	*FURMAN (ESPN+)	L, 88-94
J16	*at VMI (ESPN+)	L, 103-110
J18	*at UNCG (ESPN+)	L, 73-87
J20	*MERCER (ESPN+)	L, 63-83
J23	*at Samford (ESPN+)	ppd.
J27	*WOFFORD (ESPN+)	W, 77-69
J30	*at ETSU (ESPN+)	L, 84-112
F1	*at Western Carolina (ESPN+)	L, 75-76
F3	*UNCG (ESPN+)	L, 66-85
F6	*WESTERN CAROLINA (ESPN+)	W, 74-63
F10	*ETSU (ESPN+)	W, 79-71
F13	*at Chattanooga (ESPN+)	L, 66-70
F17	*at Wofford (ESPN+)	L, 67-81
F20	*VMI (ESPN+)	W, 75-74
F22	*at Mercer (ESPN+)	L, 52-88
F24	*at Furman (ESPN+)	7 p.m.
F27	*SAMFORD (ESPN+)	canc.
M5-8	at SoCon Championship (Asheville, N.C.)	



**ETSU**  
(12-10, 8-6 SoCon)

N25	vs. Abilene Christian^ (FloHoops)	L, 47-70
N26	vs. Austin Peay^ (FloHoops)	L, 66-67
N27	vs. Middle Tennessee^ (FloHoops)	W, 57-43
D12	UAB (ESPN+)	L, 61-65
D15	GARDNER-WEBB (ESPN+)	W, 65-60
D17	COLUMBIA INTERNATIONAL (ESPN+)	W, 96-54
D19	LEE (ESPN+)	W, 62-53
D22	at Alabama (SEC Network+)	L, 69-85
D30	*WESTERN CAROLINA (ESPN+)	W, 86-78
J2	*at UNCG (Nexstar/ESPN+)	W, 71-61
J6	*VMI (ESPN+)	ppd.
J9	*at Wofford (ESPN+)	ppd.
J13	*SAMFORD (ESPN+)	ppd.
J16	*at Furman (ESPNU)	L, 66-78
J18	*VMI (ESPN+)	W, 92-81
J20	*at Western Carolina (ESPN+)	W, 59-48
J23	*FURMAN (ESPN+)	W, 71-62
J27	*CHATTANOOGA (ESPN+)	ppd.
J30	*THE CITADEL (ESPN+)	W, 112-84
F1	*SAMFORD (ESPN+)	ppd.
F1	*at Wofford (ESPN+)	L, 62-67
F3	*at Mercer (ESPN+)	W, 70-64
F6	*CHATTANOOGA (ESPN+)	L, 65-67
F10	*at The Citadel (ESPN+)	L, 71-79
F13	*WOFFORD (ESPN+)	W, 71-49
F15	*at Chattanooga (ESPN+)	L, 51-53
F17	*MERCER (ESPN+)	L, 64-71
F20	*at Samford (ESPN+)	canc.
F24	*at VMI (ESPN+)	canc.
F27	*UNCG (ESPN+)	4 p.m.
M5-8	at SoCon Championship (Asheville, N.C.)	

^ - Gulf Coast Showcase (Estero, Fla.)  
# - Harrah's Cherokee Center Asheville (Asheville, N.C.)



**Furman**  
(15-7, 9-4 SoCon)


N25	TUSCULUM (ESPN+)	W, 95-62
N28	USC UPSTATE^ (ESPN+)	W, 91-63
D2	SOUTHERN WESLEYAN^ (ESPN+)	W, 89-49
D5	at College of Charleston (FloHoops)	W, 81-57
D9	at Cincinnati (ESPN+)	L, 73-78
D12	FLAGLER (ESPN+)	W, 86-61
D15	at Alabama (SEC Network)	L, 80-83
D19	at Winthrop (ESPN+)	L, 71-87
D21	SOUTH CAROLINA STATE (ESPN+)	W, 118-52
D30	*at Chattanooga (ESPN+)	W, 77-73
J2	*MERCER (ESPN+)	W, 83-80
J6	*at Western Carolina (ESPN+)	ppd.
J9	*VMI (ESPN+)	ppd.
J13	*at The Citadel (ESPN+)	W, 94-88
J16	*ETSU (ESPNU)	W, 78-66
J20	*at VMI (ESPN+)	L, 73-74
J23	*at ETSU (ESPN+)	L, 62-71
J25	*UNCG (ESPNU)	ppd.
J30	*CHATTANOOGA (ESPN+)	ppd.
J30	*at Western Carolina (Nexstar/ESPN+)	W, 75-69
F3	*at Samford (ESPN+)	ppd.
F6	*WOFFORD (Nexstar/ESPN+)	L, 67-75
F8	*UNCG (ESPNU)	W, 68-49
F10	*at UNCG (ESPNU)	L, 58-64
F13	*WESTERN CAROLINA (ESPN+)	W, 88-70
F17	*SAMFORD (ESPN+)	W, 78-64
F20	*at Mercer (ESPN+)	W, 70-60
F22	*VMI (ESPN+)	ppd.
F24	*THE CITADEL (ESPN+)	7 p.m.
F27	*at Wofford (Nexstar/ESPN+)	7 p.m.
M5-8	at SoCon Championship (Asheville, N.C.)	

^ - Furman Multi Team Event



**Mercer**  
(14-9, 7-8 SoCon)


N25	NORTH GEORGIA (ESPN+)	W, 79-48
N27	at Georgia Tech (Fox Sports South)	W, 83-73
N30	GEORGIA STATE (ESPN+)	W, 86-69
D5	COLUMBIA INTERNATIONAL (ESPN+)	W, 88-62
D6	SOUTHERN WESLEYAN (ESPN+)	W, 96-85
D10	*at VMI (ESPN+)	ppd.
D13	at Georgia Southern (ESPN+)	W, 77-75
D16	at Georgia State (ESPN+)	L, 81-88
D22	at Kennesaw State (ESPN+)	W, 81-71
D29	*WOFFORD (ESPNU)	L, 65-78
J2	*at Furman (ESPN+)	L, 80-83
J6	*THE CITADEL (ESPN+)	ppd.
J9	*at UNCG (ESPN+)	ppd.
J13	*at Chattanooga (ESPN+)	L, 80-83
J16	*WESTERN CAROLINA (Nexstar/ESPN+)	W, 78-76
J20	*at The Citadel (ESPN+)	W, 83-63
J23	*VMI (Nexstar/ESPN+)	W, 83-80
J27	*SAMFORD (ESPN+)	ppd.
J27	*at UNCG (ESPN+)	L, 68-81
J30	*at Wofford (ESPN+)	L, 69-72
F3	*ETSU (ESPN+)	L, 64-70
F6	*SAMFORD (ESPN+)	ppd.
F8	*SAMFORD (ESPN+)	W, 89-82 (2OT)
F10	*at Samford (ESPN+)	W, 77-70 (OT)
F13	*UNCG (ESPN+)	L, 74-77
F17	*at ETSU (ESPN+)	W, 71-64
F20	*FURMAN (ESPN+)	L, 60-70
F22	*THE CITADEL (ESPN+)	W, 88-52
F24	*CHATTANOOGA (ESPN+)	7 p.m.
F27	*at Western Carolina (ESPN+)	1 p.m.
M5-8	at SoCon Championship (Asheville, N.C.)	



**UNCG**  
(17-7, 12-4 SoCon)


N27	vs. Little Rock^ (ESPN3)	W, 77-70
D1	vs. Winthrop# (ESPN3)	L, 67-75
D2	vs. Duquesne^ (ESPN3)	L, 68-81
D10	at Coppin State (Ustream)	L, 80-86
D13	NORFOLK STATE (ESPN+)	W, 64-47
D15	USC UPSTATE (ESPN+)	W, 65-57
D19	at Elon (FloHoops)	W, 71-64
D22	at North Carolina A&T (Aggies All-Access)	W, 86-65
D30	*at The Citadel (ESPN+)	ppd.
J2	*ETSU (Nexstar/ESPN+)	L, 61-71
J6	*at Wofford (ESPN+)	W, 84-75
J9	*MERCER (ESPN+)	ppd.
J9	*WOFFORD (ESPN+)	L, 45-48
J13	*at Western Carolina (ESPN+)	ppd.
J14	*at Samford (ESPN+)	W, 87-63
J16	*at Samford (ESPN+)	W, 82-70
J18	*THE CITADEL (ESPN+)	W, 87-73
J23	*at Chattanooga (ESPN+)	W, 74-66
J25	*at Furman (ESPN+)	ppd.
J27	*MERCER (ESPN+)	W, 81-66
J30	*VMI (ESPN+)	W, 76-59
F3	*at The Citadel (ESPN+)	W, 85-66
F8	*at Furman (ESPNU)	L, 49-68
F10	*FURMAN (ESPNU)	W, 64-58
F13	*at Mercer (ESPN+)	W, 77-74
F17	*at VMI (ESPN+)	L, 77-88
F20	*CHATTANOOGA (Nexstar/ESPN+)	W, 60-55
F22	*at Western Carolina (ESPN+)	W, 77-56
F24	*WESTERN CAROLINA (ESPN+)	7 p.m.
F27	*at ETSU (ESPN+)	4 p.m.
M5-8	at SoCon Championship (Asheville, N.C.)	

^ - Wade Houston Tipoff Classic (Louisville, Ky.)  
# - Louisville, Ky.




**Samford**  
(6-12, 2-9 SoCon)

N25	GREENVILLE (ESPN+) (exh.)	W, 174-99
N29	ALABAMA A&M (ESPN+)	L, 76-78
D1	COVENANT (ESPN+)	W, 97-73
D5	at Belmont (ESPN+)	W, 96-83
D12	at Georgia (SEC Network+)	L, 75-79
D16	at Troy (ESPN+)	L, 71-79
D19	at Kennesaw State (ESPN+)	W, 65-63
D21	BELHAVEN (ESPN+)	W, 133-84
D30	*VMI (ESPN+)	W, 84-71
J2	*at Wofford (ESPN+)	L, 84-94
J6	*at Chattanooga (ESPN+)	L, 68-73
J9	*WESTERN CAROLINA (ESPN+)	ppd.
J13	*at ETSU (ESPN+)	ppd.
J14	*UNCG (ESPN+)	L, 63-87
J16	*UNCG (ESPN+)	L, 70-82
J18	*WESTERN CAROLINA (ESPN+)	W, 82-78
J20	*CHATTANOOGA (ESPN+)	L, 64-70
J23	*THE CITADEL (ESPN+)	ppd.
J27	*at Mercer (ESPN+)	ppd.
J30	*at Western Carolina (Nexstar/ESPN+)	ppd.
F1	*at ETSU (ESPN+)	ppd.
F3	*FURMAN (ESPN+)	ppd.
F6	*at Mercer (ESPN+)	ppd.
F8	*at Mercer (ESPN+)	L, 82-89 (2OT)
F10	*MERCER (ESPN+)	L, 70-77 (OT)
F13	*at VMI (Nexstar/ESPN+)	L, 56-85
F17	*at Furman (ESPN+)	L, 64-78
F20	*ETSU (ESPN+)	canc.
F22	*WOFFORD (ESPNU)	canc.
F27	*at The Citadel (ESPN+)	canc.
M5-8	at SoCon Championship (Asheville, N.C.)	



**Chattanooga**  
(18-6, 9-6 SoCon)


N 25	LANDER (ESPN+)	W, 99-63
N30	at Tennessee Tech (ESPN+)	W, 62-54
D5	NORTHERN KENTUCKY (ESPN+)	W, 79-72
D7	at Middle Tennessee (CUSA.TV)	W, 80-70
D9	at Bellarmine (ESPN+)	W, 77-68
D12	NORTH GEORGIA (ESPN+)	W, 81-63
D16	UNC ASHEVILLE (ESPN+)	W, 69-66
D19	at UAB (CUSA.TV)	W, 69-66
D22	at Tennessee State (ESPN+)	W, 66-63
D30	*FURMAN (ESPN+)	L, 73-77
J2	*at VMI (ESPN+)	L, 79-84
J6	*SAMFORD (ESPN+)	W, 73-68
J9	*at The Citadel (Nexstar/ESPN+)	L, 87-92
J13	*MERCER (ESPN+)	W, 83-80
J16	*WOFFORD (ESPN+)	L, 59-77
J20	*at Samford (ESPN+)	W, 70-64
J23	*UNCG (ESPN+)	L, 66-74
J27	*at ETSU (ESPN+)	ppd.
J30	*at Furman (ESPN+)	ppd.
F3	*at Western Carolina (ESPN+)	W, 74-67
F6	*at ETSU (ESPN+)	W, 67-65
F10	*at Wofford (ESPN+)	W, 78-66
F13	*THE CITADEL (ESPN+)	W, 70-66
F15	*ETSU (ESPN+)	W, 53-51
F17	*WESTERN CAROLINA (ESPN+)	W, 89-81 (OT)
F20	*at UNCG (Nexstar/ESPN+)	L, 55-60
F24	*at Mercer (ESPN+)	7 p.m.
F27	*VMI (ESPN+)	canc.
M5-8	at SoCon Championship (Asheville, N.C.)	



**VMI**  
(12-11, 7-7 SoCon)

N25	ST. ANDREWS (ESPN+)	W, 90-63
N28	at Penn State (Big Ten Network+)	L, 65-86
D1	LONGWOOD (ESPN+)	W, 84-71
D3	at No. 16 Virginia Tech (ACC Network)	L, 57-64
D8	GREENSBORO COLLEGE (ESPN+)	W, 100-65
D10	*MERCER (ESPN+)	ppd.
D13	HAMPTON^ (ESPN+)	W, 79-64
D15	CAMPBELLVILLE HARRODSBURG (ESPN+)	W, 106-72
D18	at Gardner-Webb (ESPN+)	L, 77-88
D21	at George Mason (ESPN+)	L, 66-68
D30	*at Samford (ESPN+)	L, 71-84
J2	*CHATTANOOGA (ESPN+)	W, 84-79
J6	*at ETSU (ESPN+)	ppd.
J9	*at Furman (ESPN+)	ppd.
J13	*WOFFORD (ESPN+)	L, 78-80
J16	*THE CITADEL (ESPN+)	W, 110-103
J18	*at ETSU (ESPN+)	L, 81-92
J20	*FURMAN (ESPN+)	W, 74-73
J23	*at Mercer (Nexstar/ESPN+)	L, 80-83
J27	*WESTERN CAROLINA (ESPN+)	W, 87-61
J30	*at UNCG (ESPN+)	L, 59-76
F3	*at Wofford (ESPN+)	W, 84-80 (OT)
F10	*at Western Carolina (ESPN+)	L, 72-74
F13	*SAMFORD (Nexstar/ESPN+)	W, 85-56
F17	*UNCG (ESPN+)	W, 88-77
F20	*at The Citadel (ESPN+)	L, 74-75
F22	*at Furman (ESPN+)	canc.
F24	*ETSU (ESPN+)	canc.
F27	*at Chattanooga (ESPN+)	canc.
M5-8	at SoCon Championship (Asheville, N.C.)	


^ - Keydet Classic



**Western Carolina**  
(9-15, 2-13 SoCon)

N25	vs. UNCW^ (ESPN+)	W, 98-76
N27	vs. Troy# (ESPN+)	L, 64-66
N28	at UNC Asheville# (ESPN+)	W, 83-81 (OT)
N30	PIEDMONT (ESPN+)	W, 96-58
D3	NEWBERRY (ESPN+)	W, 91-84
D6	TENNESSEE TECH (ESPN+)	W, 76-75 (OT)
D12	at North Carolina A&T (Aggie All-Access)	W, 104-98 (OT)
D15	at VCU (MASN/ESPN+)	L, 68-93
D18	at College of Charleston (FloHoops)	W, 76-70 (OT)
D30	*at ETSU (ESPN+)	L, 78-86
J2	*THE CITADEL (ESPN+)	ppd.
J6	*FURMAN (ESPN+)	ppd.
J9	*at Samford (ESPN+)	ppd.
J13	*UNCG (ESPN+)	ppd.
J16	*at Mercer (Nexstar/ESPN+)	L, 76-78
J18	*at Samford (ESPN+)	L, 78-82
J20	*ETSU (ESPN+)	L, 48-59
J23	*at Wofford (ESPN+)	L, 78-91
J27	*at VMI (ESPN+)	L, 61-87
J30	*SAMFORD (Nexstar/ESPN+)	ppd.
J30	*FURMAN (Nexstar/ESPN+)	L, 69-75
F1	*THE CITADEL (ESPN+)	W, 76-75
F3	*CHATTANOOGA (ESPN+)	L, 67-74
F6	*at The Citadel (ESPN+)	L, 63-74
F10	*VMI (ESPN+)	W, 74-72
F13	*at Furman (ESPN+)	L, 70-88
F17	*at Chattanooga (ESPN+)	L, 81-89 (OT)
F20	*WOFFORD (ESPN+)	L, 56-80
F22	*UNCG (ESPN+)	L, 56-77
F24	*at UNCG (ESPN+)	7 p.m.
F27	*MERCER (ESPN+)	1 p.m.
M5-8	at SoCon Championship (Asheville, N.C.)	

^ - Asheville, N.C.  
# - Mako Medical Asheville Classic (Asheville, N.C.)



**Wofford**  
(14-8, 11-5 SoCon)

N25	TOCCOA FALLS (ESPN+)	W, 88-49
N18	CARVER (ESPN+)	W, 111-37
D7	at No. 19 Richmond (ESPN+)	L, 72-77
D12	vs. USF^ (ESPNNews)	L, 56-58
D15	COASTAL CAROLINA (ESPN+)	W, 88-77
D21	at Texas A&M (SEC Network)	L, 52-70
D29	*at Mercer (ESPN+)	W, 78-65
J2	*SAMFORD (ESPN+)	W, 94-84
J6	*UNCG (ESPN+)	L, 75-84
J9	*ETSU (ESPN+)	ppd.
J9	*at UNCG (ESPN+)	W, 48-45
J13	*at VMI (ESPN+)	W, 80-78
J16	*at Chattanooga (ESPN+)	W, 77-59
J23	*WESTERN CAROLINA (ESPN+)	W, 91-78
J27	*at The Citadel (ESPN+)	L, 69-77
J30	*MERCER (ESPN+)	W, 72-69
F1	*ETSU (ESPN+)	W, 67-62
F3	*VMI (ESPN+)	L, 80-84 (OT)
F6	*at Furman (Nexstar/ESPN+)	W, 75-67
F10	*CHATTANOOGA (ESPN+)	L, 66-78
F13	*at ETSU (ESPN+)	L, 49-71
F17	*THE CITADEL (ESPN+)	W, 81-67
F20	*at Western Carolina (ESPN+)	W, 80-56
F22	*at Samford (ESPN+)	canc.
F27	*FURMAN (Nexstar/ESPN+)	7 p.m.
M5-8	at SoCon Championship (Asheville, N.C.)	

^ - Holiday Hoopsgiving (Atlanta, Ga.)

### Southern Conference men's basketball media relations information

<p><b>The Citadel (CitadelSports.com)</b> Currie McFayden (cmcfayde@citadel.edu) Office: 843-953-6567</p> <p><b>ETSU (ETSUBucs.com)</b> Kevin Brown (brownk@etsu.edu) Office: 423-439-5263</p> <p><b>Furman (FurmanPaladins.com)</b> Jordan Caskey (jordan.caskey@furman.edu) Office: 864-294-3065</p> <p><b>Mercer (MercerBears.com)</b> Kraig Doremus (doremus_kj@mercer.edu) Office: 478-301-5218</p> <p><b>UNCG (UNCGSpartans.com)</b> Rob Knox (reknox@uncg.edu) Office: 336-334-5615</p> <p><b>Samford (SamfordSports.com)</b> Joey Mullins (jmmulli1@samford.edu) Office: 205-726-2799</p>	<p><b>Chattanooga (GoMocs.com)</b> Jim Horten (james-horten@utc.edu) Office: 423-425-2350</p> <p><b>VMI (VMIKeydets.com)</b> Wade Branner (brannerwh@vmi.edu) Office: 540-464-7515</p> <p><b>Western Carolina (CatamountSports.com)</b> Steven Grandy (sgrandy@email.wcu.edu) Office: 828-227-2655</p> <p><b>Wofford (WoffordTerriers.com)</b> Carroll Rich (richcm@wofford.edu) Office: 864-597-4092</p> <p><b>Southern Conference (SoConSports.com)</b> Phil Perry (pperry@socon.org) Office: 864-591-5100 // Cell: 864-525-5174</p>
---	--



2020-21 Southern Conference  
CONFERENCE BASKETBALL STATISTICS  
Through games of Feb 21, 2021 (All games)

SCORING OFFENSE	G	W-L	Pts	Avg/G
1. The Citadel	21	12-9	1732	82.5
2. VMI	23	12-11	1851	80.5
3. Furman	22	15-7	1755	79.8
4. Samford	18	6-12	1401	77.8
5. Mercer	22	13-9	1712	77.8
6. Western Carolina	23	9-14	1731	75.3
7. Wofford	22	14-8	1649	75.0
8. Chattanooga	24	18-6	1758	73.2
9. UNCG	23	16-7	1667	72.5
10. ETSU	22	12-10	1534	69.7

SCORING DEFENSE	G	Pts	Avg/G
1. ETSU	22	1439	65.4
2. UNCG	23	1547	67.3
3. Wofford	22	1492	67.8
4. Furman	22	1495	68.0
5. Chattanooga	24	1657	69.0
6. Mercer	22	1620	73.6
7. VMI	23	1734	75.4
8. The Citadel	21	1633	77.8
9. Western Carolina	23	1811	78.7
10. Samford	18	1423	79.1

SCORING MARGIN	G	Offense	Defense	Margin
1. Furman	22	79.8	68.0	+11.8
2. Wofford	22	75.0	67.8	+7.1
3. UNCG	23	72.5	67.3	+5.2
4. VMI	23	80.5	75.4	+5.1
5. The Citadel	21	82.5	77.8	+4.7
6. ETSU	22	69.7	65.4	+4.3
7. Chattanooga	24	73.2	69.0	+4.2
8. Mercer	22	77.8	73.6	+4.2
9. Samford	18	77.8	79.1	-1.2
10. Western Carolina	23	75.3	78.7	-3.5

FREE THROW PCT	G	FTM	FTA	Pct.
1. Chattanooga	24	316	400	.790
2. VMI	23	299	384	.779
3. Furman	22	262	359	.730
4. Western Carolina	23	335	464	.722
5. Mercer	22	254	364	.698
6. Wofford	22	233	334	.698
7. ETSU	22	259	373	.694
8. The Citadel	21	289	417	.693
9. UNCG	23	240	350	.686
10. Samford	18	215	314	.685

FIELD GOAL PERCENTAGE	G	FGM	FGA	Pct.
1. Furman	22	640	1320	.485
2. Mercer	22	633	1311	.483
3. Wofford	22	594	1264	.470
4. VMI	23	648	1390	.466
5. The Citadel	21	606	1322	.458
6. Samford	18	521	1152	.452
7. Western Carolina	23	607	1349	.450
8. Chattanooga	24	621	1404	.442
9. ETSU	22	549	1249	.440
10. UNCG	23	631	1502	.420

FIELD GOAL PCT DEFENSE	G	FGM	FGA	Pct.
1. UNCG	23	523	1270	.412
2. ETSU	22	498	1189	.419
3. VMI	23	637	1505	.423
4. Furman	22	546	1260	.433
5. Wofford	22	546	1257	.434
6. Samford	18	470	1079	.436
7. The Citadel	21	605	1377	.439
8. Mercer	22	598	1336	.448
9. Chattanooga	24	635	1401	.453
10. Western Carolina	23	667	1429	.467

3-POINT FG PCT	G	3FGM	3FGA	Pct.
1. VMI	23	256	660	.388
2. Mercer	22	192	512	.375
3. The Citadel	21	231	622	.371
4. Chattanooga	24	200	553	.362
5. Wofford	22	228	638	.357
6. ETSU	22	177	503	.352
7. Furman	22	213	627	.340
8. Western Carolina	23	182	555	.328
9. Samford	18	144	457	.315
10. UNCG	23	165	583	.283

3-POINT FG PCT DEFENSE	G	3FGM	3FGA	Pct.
1. The Citadel	21	137	448	.306
2. UNCG	23	168	529	.318
3. Furman	22	159	498	.319
4. Chattanooga	24	161	496	.325
5. Mercer	22	160	486	.329
6. VMI	23	216	650	.332
7. Wofford	22	180	535	.336
8. ETSU	22	184	542	.339
9. Samford	18	184	537	.343
10. Western Carolina	23	206	572	.360

REBOUNDING OFFENSE	G	Rebounds	Avg/G
1. UNCG	23	915	39.8
2. Samford	18	712	39.6
3. VMI	23	889	38.7
4. The Citadel	21	807	38.4
5. Furman	22	786	35.7
6. ETSU	22	784	35.6
7. Mercer	22	783	35.6
8. Wofford	22	775	35.2
9. Western Carolina	23	809	35.2
10. Chattanooga	24	814	33.9

REBOUNDING DEFENSE	G	Rebounds	Avg/G
1. Wofford	22	719	32.7
2. ETSU	22	722	32.8
3. Furman	22	731	33.2
4. Mercer	22	733	33.3
5. Western Carolina	23	791	34.4
6. Chattanooga	24	842	35.1
7. Samford	18	643	35.7
8. VMI	23	837	36.4
9. UNCG	23	841	36.6
10. The Citadel	21	779	37.1



2020-21 Southern Conference  
CONFERENCE BASKETBALL STATISTICS  
Through games of Feb 21, 2021 (All games)

REBOUNDING MARGIN	G	Team	Avg.	Opp.	Avg.	Margin
1. Samford	18	712	39.6	643	35.7	+3.8
2. UNCG	23	915	39.8	841	36.6	+3.2
3. ETSU	22	784	35.6	722	32.8	+2.8
4. Wofford	22	775	35.2	719	32.7	+2.5
5. Furman	22	786	35.7	731	33.2	+2.5
6. Mercer	22	783	35.6	733	33.3	+2.3
7. VMI	23	889	38.7	837	36.4	+2.3
8. The Citadel	21	807	38.4	779	37.1	+1.3
9. Western Carolina	23	809	35.2	791	34.4	+0.8
10. Chattanooga	24	814	33.9	842	35.1	-1.2

BLOCKED SHOTS	G	No.	Avg/G
1. The Citadel	21	103	4.9
2. UNCG	23	90	3.9
3. Mercer	22	73	3.3
4. Furman	22	72	3.3
5. VMI	23	70	3.0
6. Western Carolina	23	69	3.0
7. Samford	18	43	2.4
8. ETSU	22	50	2.3
9. Wofford	22	44	2.0
10. Chattanooga	24	44	1.8

ASSISTS	G	No.	Avg/G
1. Mercer	22	376	17.1
2. Furman	22	372	16.9
3. The Citadel	21	350	16.7
4. VMI	23	374	16.3
5. Samford	18	275	15.3
6. Wofford	22	325	14.8
7. Western Carolina	23	302	13.1
8. Chattanooga	24	296	12.3
9. UNCG	23	283	12.3
10. ETSU	22	263	12.0

STEALS	G	No.	Avg/G
1. Furman	22	183	8.3
2. ETSU	22	168	7.6
3. UNCG	23	166	7.2
4. Mercer	22	151	6.9
5. Samford	18	123	6.8
6. Wofford	22	149	6.8
7. Chattanooga	24	160	6.7
8. VMI	23	127	5.5
9. The Citadel	21	111	5.3
10. Western Carolina	23	114	5.0

TURNOVER MARGIN	G	Team	Avg.	Opp.	Avg.	Margin
1. UNCG	23	264	11.5	344	15.0	+3.5
2. Furman	22	284	12.9	340	15.5	+2.5
3. Chattanooga	24	261	10.9	315	13.1	+2.2
4. ETSU	22	297	13.5	318	14.5	+1.0
5. Wofford	22	286	13.0	293	13.3	+0.3
6. Mercer	22	290	13.2	276	12.5	-0.6
7. The Citadel	21	262	12.5	241	11.5	-1.0
8. Samford	18	293	16.3	262	14.6	-1.7
9. VMI	23	299	13.0	243	10.6	-2.4
10. Western Carolina	23	329	14.3	269	11.7	-2.6

ASSIST/TURNOVER RATIO	G	Ast.	Avg.	T/O	Avg.	Ratio
1. The Citadel	21	350	16.7	262	12.5	1.3
2. Furman	22	372	16.9	284	12.9	1.3
3. Mercer	22	376	17.1	290	13.2	1.3
4. VMI	23	374	16.3	299	13.0	1.3
5. Wofford	22	325	14.8	286	13.0	1.1
6. Chattanooga	24	296	12.3	261	10.9	1.1
7. UNCG	23	283	12.3	264	11.5	1.1
8. Samford	18	275	15.3	293	16.3	0.9
9. Western Carolina	23	302	13.1	329	14.3	0.9
10. ETSU	22	263	12.0	297	13.5	0.9

OFFENSIVE REBOUNDS	G	No.	Avg/G
1. UNCG	23	307	13.3
2. Samford	18	209	11.6
3. ETSU	22	225	10.2
4. The Citadel	21	205	9.8
5. Wofford	22	205	9.3
6. Furman	22	204	9.3
7. Mercer	22	192	8.7
8. Western Carolina	23	194	8.4
9. VMI	23	193	8.4
10. Chattanooga	24	196	8.2

DEFENSIVE REBOUNDS	G	No.	Avg/G
1. VMI	23	696	30.3
2. The Citadel	21	602	28.7
3. Samford	18	503	27.9
4. Mercer	22	591	26.9
5. Western Carolina	23	615	26.7
6. Furman	22	582	26.5
7. UNCG	23	608	26.4
8. Wofford	22	570	25.9
9. Chattanooga	24	618	25.8
10. ETSU	22	559	25.4

DEFENSIVE REB PCT.	G	D-Reb	Opp. OR	D-Reb%
1. Western Carolina	23	615	190	.764
2. Chattanooga	24	618	205	.751
3. Mercer	22	591	198	.749
4. Samford	18	503	170	.747
5. VMI	23	696	236	.747
6. The Citadel	21	602	207	.744
7. Wofford	22	570	198	.742
8. ETSU	22	559	197	.739
9. Furman	22	582	209	.736
10. UNCG	23	608	219	.735

OFFENSIVE REB PCT.	G	O-Reb	Opp. DR	O-Reb%
1. UNCG	23	307	622	.330
2. Samford	18	209	473	.306
3. ETSU	22	225	525	.300
4. Wofford	22	205	521	.282
5. Furman	22	204	522	.281
6. Mercer	22	192	535	.264
7. The Citadel	21	205	572	.264
8. Western Carolina	23	194	601	.244
9. VMI	23	193	601	.243
10. Chattanooga	24	196	637	.235

2020-21 Southern Conference  
CONFERENCE BASKETBALL STATISTICS  
Through games of Feb 21, 2021 (All games)

3-POINT FG MADE	G	No.	Avg/G
1. VMI	23	256	11.1
2. The Citadel	21	231	11.0
3. Wofford	22	228	10.4
4. Furman	22	213	9.7
5. Mercer	22	192	8.7
6. Chattanooga	24	200	8.3
7. ETSU	22	177	8.0
8. Samford	18	144	8.0
9. Western Carolina	23	182	7.9
10. UNCG	23	165	7.2

2020-21 Southern Conference  
CONFERENCE BASKETBALL STATISTICS  
Through games of Feb 21, 2021 (All games)

Team	Conference	Pct.	PF	PA	Overall	Pct.	PF	PA	Current unbeaten streak
UNCG	11-4	.733	72.6	66.8	16-7	.696	72.5	67.3	Furman -- 3
Furman	9-4	.692	74.7	69.5	15-7	.682	79.8	68.0	Wofford -- 2
Wofford	11-5	.688	73.9	70.2	14-8	.636	75.0	67.8	UNCG -- 1
Chattanooga	9-6	.600	71.7	71.5	18-6	.750	73.2	69.0	The Citadel -- 1
ETSU	8-6	.571	72.2	67.3	12-10	.545	69.7	65.4	
VMI	7-7	.500	80.5	78.1	12-11	.522	80.5	75.4	
Mercer	6-8	.429	74.4	74.9	13-9	.591	77.8	73.6	
The Citadel	5-9	.357	77.3	83.0	12-9	.571	82.5	77.8	
Samford	2-9	.182	71.5	80.4	6-12	.333	77.8	79.1	
Western Carolina	2-12	.143	69.6	79.3	9-14	.391	75.3	78.7	

TEAM SUMMARIES	G	PF-PA	Avg score	Margin	FG-FGA	Pct.	3FG-FGA	Pct.	FT-FTA	Pct.	RebF	RebA	Margin
Chattanooga	24	1758-1657	73.2-69.0	+4.2	621-1404	.442	200-553	.362	316-400	.790	814	842	-1.2
ETSU	22	1534-1439	69.7-65.4	+4.3	549-1249	.440	177-503	.352	259-373	.694	784	722	+2.8
Furman	22	1755-1495	79.8-68.0	+11.8	640-1320	.485	213-627	.340	262-359	.730	786	731	+2.5
Mercer	22	1712-1620	77.8-73.6	+4.2	633-1311	.483	192-512	.375	254-364	.698	783	733	+2.3
Samford	18	1401-1423	77.8-79.1	-1.2	521-1152	.452	144-457	.315	215-314	.685	712	643	+3.8
The Citadel	21	1732-1633	82.5-77.8	+4.7	606-1322	.458	231-622	.371	289-417	.693	807	779	+1.3
UNCG	23	1667-1547	72.5-67.3	+5.2	631-1502	.420	165-583	.283	240-350	.686	915	841	+3.2
VMI	23	1851-1734	80.5-75.4	+5.1	648-1390	.466	256-660	.388	299-384	.779	889	837	+2.3
Western Carolina	23	1731-1811	75.3-78.7	-3.5	607-1349	.450	182-555	.328	335-464	.722	809	791	+0.8
Wofford	22	1649-1492	75.0-67.8	+7.1	594-1264	.470	228-638	.357	233-334	.698	775	719	+2.5

ATTENDANCE	Home	Average	Away	Average	Neutral	Average	Total	Average
Chattanooga	12-2846	237	12-4504	375	0-0	0	24-7350	306
ETSU	11-4861	442	8-4898	612	3-150	50	22-9909	450
Furman	11-2750	250	11-5612	510	0-0	0	22-8362	380
Mercer	11-9294	845	11-4426	402	0-0	0	22-13720	624
Samford	9-4246	472	9-3678	409	0-0	0	18-7924	440
The Citadel	14-6687	478	7-1839	263	0-0	0	21-8526	406
UNCG	9-435	48	11-2984	271	3-3013	1004	23-6432	280
VMI	12-2068	172	11-3955	360	0-0	0	23-6023	262
Western Carolina	9-0	0	12-5744	479	2-0	0	23-5744	250
Wofford	11-0	0	10-2690	269	1-0	0	22-2690	122
Totals	109-33187	304	102-40330	395	9-3163	351	220-76680	349

2020-21 Southern Conference  
INDIVIDUAL BASKETBALL STATISTICS  
Through games of Feb 21, 2021 (All games)

To be ranked, a player must appear in at least 75.0% of their team's games.

SCORING							REBOUNDING						
	Cl	G	FG	3FG	FT	Pts Avg/G		Cl	G	Off	Def	Total	Avg/G
1. Hayden Brown-CIT	Jr	20	136	25	97	394 19.7	1. Hayden Brown-CIT	Jr	20	47	173	220	11.0
2. Kaiden Rice-CIT	Sr	21	135	88	34	392 18.7	2. Malachi Smith-UTC	So	24	36	176	212	8.8
3. Greg Parham-VMI	Sr	23	154	63	56	427 18.6	3. Jake Stephens-VMI	Jr	23	28	152	180	7.8
4. Isaiah Miller-UNCG	Sr	22	172	7	47	398 18.1	4. Felipe Haase-MER	Jr	22	28	138	166	7.5
5. Storm Murphy-WOF	Sr	22	131	64	64	390 17.7	5. Myles Lewis-VMI	Sr	20	38	109	147	7.4
6. Ledarius Brewer-ETSU	Jr	21	128	53	39	348 16.6	6. Damari Monsanto-ETSU	Fr	22	36	121	157	7.1
7. Malachi Smith-UTC	So	24	144	31	78	397 16.5	7. Mohammed Abdulsalam-UNCG	Jr	23	68	90	158	6.9
8. David Jean-Baptiste-UTC	Sr	20	120	54	28	322 16.1	8. Isaiah Miller-UNCG	Sr	22	33	116	149	6.8
9. Mike Bothwell-FUR	Jr	22	130	30	62	352 16.0	9. Clay Mounce-FUR	Sr	22	45	95	140	6.4
10. Mason Faulkner-WCU	Sr	19	97	25	84	303 15.9	10. Silas Adheke-ETSU	Sr	22	47	84	131	6.0
11. Ross Cummings-MER	Sr	22	116	62	36	330 15.0	11. Sean Conway-VMI	So	23	28	108	136	5.9
12. Jake Stephens-VMI	Jr	23	109	30	91	339 14.7	12. Xavier Cork-WCU	So	23	50	83	133	5.8
13. Clay Mounce-FUR	Sr	22	115	44	33	307 14.0	13. Mason Faulkner-WCU	Sr	19	22	85	107	5.6
14. Noah Gurley-FUR	Jr	22	115	29	47	306 13.9	14. Noah Gurley-FUR	Jr	22	24	97	121	5.5
15. Neftali Alvarez-MER	So	20	94	19	69	276 13.8	15. Jalen Slawson-FUR	Jr	22	25	91	116	5.3
16. Kamdyn Curfman-VMI	So	23	102	67	31	302 13.1	16. Tyler Harris-WCU	So	23	32	86	118	5.1
17. Xavier Cork-WCU	So	23	125	0	51	301 13.1	17. Messiah Jones-WOF	So	18	45	46	91	5.1
18. Leon Ayers III-MER	Jr	22	110	21	37	278 12.6	18. Mike Bothwell-FUR	Jr	22	36	72	108	4.9
19. Matt Halvorsen-WCU	Sr	23	81	74	52	288 12.5	19. Stephen Clark-CIT	So	21	27	72	99	4.7
20. Stefan Kenic-UTC	Sr	24	90	32	78	290 12.1	20. A.J. Caldwell-UTC	Jr	24	12	101	113	4.7
21. Felipe Haase-MER	Jr	22	96	40	31	263 12.0							
22. Fletcher Abee-CIT	So	21	82	53	34	251 12.0							
23. Damari Monsanto-ETSU	Fr	22	92	46	29	259 11.8							
24. Tray Hollowell-WOF	Sr	22	86	55	20	247 11.2							
25. Alex Hunter-FUR	Sr	22	82	55	17	236 10.7							
26. David Sloan-ETSU	Sr	21	75	24	51	225 10.7							
27. Sean Conway-VMI	So	23	81	53	23	238 10.3							
28. A.J. Staton-McCray-SAM	Fr	18	60	27	35	182 10.1							
29. Tyler Moffe-CIT	Sr	18	60	20	35	175 9.7							
30. Maciej Bender-MER	Sr	20	82	0	30	194 9.7							

FIELD GOAL PCT						ASSISTS			
	Cl	G	FGM	FGA	Pct.		Cl	G	No. Avg/G
1. Xavier Cork-WCU	So	23	125	190	.658	1. Tyler Moffe-CIT	Sr	18	85 4.7
2. Leon Ayers III-MER	Jr	22	110	210	.524	2. Mason Faulkner-WCU	Sr	19	88 4.6
3. Hayden Brown-CIT	Jr	20	136	266	.511	3. Neftali Alvarez-MER	So	20	92 4.6
4. Ross Cummings-MER	Sr	22	116	227	.511	4. Storm Murphy-WOF	Sr	22	97 4.4
5. Greg Parham-VMI	Sr	23	154	314	.490	5. David Sloan-ETSU	Sr	21	92 4.4
6. Noah Gurley-FUR	Jr	22	115	240	.479	6. Greg Parham-VMI	Sr	23	91 4.0
Clay Mounce-FUR	Sr	22	115	240	.479	7. Alex Hunter-FUR	Sr	22	82 3.7
8. Storm Murphy-WOF	Sr	22	131	274	.478	8. Isaiah Miller-UNCG	Sr	22	80 3.6
9. Mike Bothwell-FUR	Jr	22	130	274	.474	9. Jake Stephens-VMI	Jr	23	80 3.5
10. Ledarius Brewer-ETSU	Jr	21	128	270	.474	10. Keyshaun Langley-UNCG	So	23	79 3.4
11. Malachi Smith-UTC	So	24	144	315	.457	11. Malachi Smith-UTC	So	24	80 3.3
12. Isaiah Miller-UNCG	Sr	22	172	378	.455	12. Jeff Gary-MER	Jr	22	72 3.3
13. Kaiden Rice-CIT	Sr	21	135	310	.435	13. Ryan Larson-WOF	Jr	19	61 3.2
14. Mason Faulkner-WCU	Sr	19	97	224	.433	14. Richardson Maitre-SAM	Sr	15	47 3.1
15. David Jean-Baptiste-UTC	Sr	20	120	279	.430	15. Felipe Haase-MER	Jr	22	67 3.0



2020-21 Southern Conference  
INDIVIDUAL BASKETBALL STATISTICS  
Through games of Feb 21, 2021 (All games)

FREE THROW PCT		Cl	G	FTM	FTA	Pct.
1.	Stefan Kenic-UTC	Sr	24	78	88	.886
2.	Storm Murphy-WOF	Sr	22	64	76	.842
3.	Mike Bothwell-FUR	Jr	22	62	75	.827
4.	Malachi Smith-UTC	So	24	78	95	.821
5.	Jake Stephens-VMI	Jr	23	91	111	.820
6.	Neftali Alvarez-MER	So	20	69	87	.793
7.	Mason Faulkner-WCU	Sr	19	84	109	.771
8.	Hayden Brown-CIT	Jr	20	97	135	.719

STEALS		Cl	G	No.	Avg/G
1.	Isaiah Miller-UNCG	Sr	22	53	2.4
2.	A.J. Staton-McCray-SAM	Fr	18	30	1.7
3.	David Jean-Baptiste-UTC	Sr	20	32	1.6
4.	Mike Bothwell-FUR	Jr	22	35	1.6
5.	Ledarius Brewer-ETSU	Jr	21	32	1.5
6.	Malachi Smith-UTC	So	24	35	1.5
7.	Neftali Alvarez-MER	So	20	28	1.4
8.	Jeff Gary-MER	Jr	22	30	1.4
9.	Max Klesmit-WOF	Fr	17	21	1.2
10.	Jalen Slawson-FUR	Jr	22	27	1.2
11.	Mason Faulkner-WCU	Sr	19	23	1.2
12.	A.J. Caldwell-UTC	Jr	24	29	1.2
13.	Leon Ayers III-MER	Jr	22	26	1.2
14.	Damari Monsanto-ETSU	Fr	22	25	1.1
15.	Ryan Larson-WOF	Jr	19	21	1.1

3-POINT FG PCT		Cl	G	3FG	FGA	Pct.
1.	Greg Parham-VMI	Sr	23	63	139	.453
2.	Ross Cummings-MER	Sr	22	62	141	.440
3.	Kamdyn Curfman-VMI	So	23	67	158	.424
4.	A.J. Caldwell-UTC	Jr	24	38	92	.413
5.	Sean Conway-VMI	So	23	53	129	.411
6.	Storm Murphy-WOF	Sr	22	64	159	.403
7.	Alex Hunter-FUR	Sr	22	55	137	.401
8.	Ledarius Brewer-ETSU	Jr	21	53	134	.396
9.	Matt Halvorsen-WCU	Sr	23	74	191	.387
10.	David Jean-Baptiste-UTC	Sr	20	54	140	.386
11.	Kaiden Rice-CIT	Sr	21	88	233	.378
12.	Felipe Haase-MER	Jr	22	40	106	.377
13.	Fletcher Abee-CIT	So	21	53	142	.373
14.	Jeff Gary-MER	Jr	22	34	94	.362
15.	Damari Monsanto-ETSU	Fr	22	46	129	.357

3-POINT FG MADE		Cl	G	3FG	Avg/G
1.	Kaiden Rice-CIT	Sr	21	88	4.2
2.	Matt Halvorsen-WCU	Sr	23	74	3.2
3.	Kamdyn Curfman-VMI	So	23	67	2.9
4.	Storm Murphy-WOF	Sr	22	64	2.9
5.	Ross Cummings-MER	Sr	22	62	2.8
6.	Greg Parham-VMI	Sr	23	63	2.7
7.	David Jean-Baptiste-UTC	Sr	20	54	2.7
8.	Ledarius Brewer-ETSU	Jr	21	53	2.5
	Fletcher Abee-CIT	So	21	53	2.5
10.	Alex Hunter-FUR	Sr	22	55	2.5
	Tray Hollowell-WOF	Sr	22	55	2.5
12.	Sean Conway-VMI	So	23	53	2.3
13.	Damari Monsanto-ETSU	Fr	22	46	2.1
14.	Clay Mounce-FUR	Sr	22	44	2.0
15.	Felipe Haase-MER	Jr	22	40	1.8

BLOCKED SHOTS		Cl	G	No.	Avg/G
1.	Hayden Koval-UNCG	Sr	23	53	2.3
2.	Stephen Clark-CIT	So	21	45	2.1
3.	Jake Stephens-VMI	Jr	23	37	1.6
4.	Xavier Cork-WCU	So	23	35	1.5
5.	Maciej Bender-MER	Sr	20	27	1.4
6.	Jalen Slawson-FUR	Jr	22	28	1.3
7.	Noah Gurley-FUR	Jr	22	21	1.0
8.	Jacob Tryon-SAM	Sr	17	15	0.9
9.	Silas Adheke-ETSU	Sr	22	18	0.8
10.	Sam Godwin-WOF	Fr	20	16	0.8
	Myles Lewis-VMI	Sr	20	16	0.8
12.	Tyler Harris-WCU	So	23	15	0.7
13.	Brady Spence-CIT	So	17	11	0.6
14.	Ledarius Brewer-ETSU	Jr	21	12	0.6
15.	Clay Mounce-FUR	Sr	22	12	0.5

ASSIST/TURNOVER RATIO		Cl	G	Ast.	T/O	Ratio
1.	Alex Hunter-FUR	Sr	22	82	29	2.8
2.	Jeff Gary-MER	Jr	22	72	29	2.5
3.	Tyler Mofte-CIT	Sr	18	85	44	1.9
4.	Keyshaun Langley-UNCG	So	23	79	42	1.9
5.	Felipe Haase-MER	Jr	22	67	36	1.9
6.	Ryan Larson-WOF	Jr	19	61	33	1.8
7.	Greg Parham-VMI	Sr	23	91	51	1.8
8.	David Sloan-ETSU	Sr	21	92	54	1.7
9.	Storm Murphy-WOF	Sr	22	97	59	1.6
10.	Richardson Maitre-SAM	Sr	15	47	32	1.5
11.	Mason Faulkner-WCU	Sr	19	88	63	1.4
12.	Jake Stephens-VMI	Jr	23	80	58	1.4
13.	Neftali Alvarez-MER	So	20	92	72	1.3
14.	Isaiah Miller-UNCG	Sr	22	80	64	1.3
15.	Malachi Smith-UTC	So	24	80	72	1.1

2020-21 Southern Conference  
INDIVIDUAL BASKETBALL STATISTICS  
Through games of Feb 21, 2021 (All games)

OFFENSIVE REBOUNDS				
	Cl	G	No.	Avg/G
1. Mohammed Abdulsalam-UNCG	Jr	23	68	3.0
2. Messiah Jones-WOF	So	18	45	2.5
3. Hayden Brown-CIT	Jr	20	47	2.4
4. Xavier Cork-WCU	So	23	50	2.2
5. Silas Adheke-ETSU	Sr	22	47	2.1
6. Sam Godwin-WOF	Fr	20	42	2.1
7. Clay Mounce-FUR	Sr	22	45	2.0
8. Myles Lewis-VMI	Sr	20	38	1.9
9. Kaleb Hunter-UNCG	Jr	21	35	1.7
10. Maciej Bender-MER	Sr	20	33	1.7
11. Damari Monsanto-ETSU	Fr	22	36	1.6
Mike Bothwell-FUR	Jr	22	36	1.6
Vonnie Patterson-ETSU	Sr	22	36	1.6
14. Logan Dye-SAM	Jr	18	28	1.6
15. Malachi Smith-UTC	So	24	36	1.5
Isaiah Miller-UNCG	Sr	22	33	1.5

DEFENSIVE REBOUNDS				
	Cl	G	No.	Avg/G
1. Hayden Brown-CIT	Jr	20	173	8.7
2. Malachi Smith-UTC	So	24	176	7.3
3. Jake Stephens-VMI	Jr	23	152	6.6
4. Felipe Haase-MER	Jr	22	138	6.3
5. Damari Monsanto-ETSU	Fr	22	121	5.5
6. Myles Lewis-VMI	Sr	20	109	5.5
7. Isaiah Miller-UNCG	Sr	22	116	5.3
8. Sean Conway-VMI	So	23	108	4.7
9. Mason Faulkner-WCU	Sr	19	85	4.5
10. Noah Gurley-FUR	Jr	22	97	4.4
11. Clay Mounce-FUR	Sr	22	95	4.3
12. Ryan Larson-WOF	Jr	19	80	4.2
13. A.J. Caldwell-UTC	Jr	24	101	4.2
14. Jalen Slawson-FUR	Jr	22	91	4.1
15. Mohammed Abdulsalam-UNCG	Jr	23	90	3.9

MINUTES PLAYED				
	Cl	G	No.	Avg/G
1. Matt Halvorsen-WCU	Sr	23	846	36.8
2. Malachi Smith-UTC	So	24	861	35.9
3. Mason Faulkner-WCU	Sr	19	667	35.1
4. Storm Murphy-WOF	Sr	22	756	34.4
5. Kaiden Rice-CIT	Sr	21	710	33.8
6. Kamdyn Curfman-VMI	So	23	771	33.5
7. David Jean-Baptiste-UTC	Sr	20	670	33.5
8. Greg Parham-VMI	Sr	23	764	33.2
9. Ross Cummings-MER	Sr	22	727	33.0
10. A.J. Caldwell-UTC	Jr	24	776	32.3

2020-21 Southern Conference  
Conference Team Highs  
Through games of Feb 21, 2021 (All games)

TEAM HIGHS (highest totals made by)

Points	133	Samford vs Belhaven (12/21/20)
	118	Furman vs South Carolina State (12/21/20)
	112	ETSU vs The Citadel (01/30/21)
	111	Wofford vs Carver (11/28/20)
	110	VMI vs The Citadel (01/16/21)
Margin	74 (111-37)	Wofford vs Carver (11/28/20)
	66 (118-52)	Furman vs South Carolina State (12/21/20)
	51 (102-51)	The Citadel vs Carver (12/09/20)
	49 (133-84)	Samford vs Belhaven (12/21/20)
	42 (100-58)	The Citadel vs Toccoa Falls (12/05/20)
	42 (96-54)	ETSU vs Columbia Int'l (12/17/20)
Field goals made	48	Wofford vs Carver (11/28/20)
	47	Samford vs Belhaven (12/21/20)
	42	Furman vs South Carolina State (12/21/20)
	41	VMI vs Camp. Harrodsburg (12/15/20)
	39	Western Carolina at North Carolina A&T (12/12/20)
Field goal attempts	85	UNCG at North Carolina A&T (12/22/20)
	82	UNCG at Coppin State (12/10/20)
	79	UNCG at VMI (02/17/21)
	77	Chattanooga vs Lander (11/25/20)
	75	The Citadel vs Carver (12/09/20)
Field goal percentage	.700 (42-60)	Furman vs South Carolina State (12/21/20)
	.667 (48-72)	Wofford vs Carver (11/28/20)
	.653 (47-72)	Samford vs Belhaven (12/21/20)
	.633 (31-49)	Wofford vs Samford (01/02/21)
	.625 (30-48)	Western Carolina vs Newberry (12/03/20)
3-Pt FG made	22	Samford vs Belhaven (12/21/20)
	21	VMI vs Camp. Harrodsburg (12/15/20)
	21	Furman vs South Carolina State (12/21/20)
	18	The Citadel vs Piedmont (11/25/20)
	18	The Citadel vs Columbia Int'l (12/07/20)
3-Pt FG attempts	42	VMI vs Camp. Harrodsburg (12/15/20)
	40	Samford vs Belhaven (12/21/20)
	40	Furman vs Wofford (02/06/21)
	39	The Citadel vs Piedmont (11/25/20)
	39	Western Carolina vs Piedmont (11/30/20)
	39	Wofford vs USF (12/12/20)
	39	VMI at Samford (12/30/20)
	39	Furman at VMI (01/20/21)
	39	Wofford vs VMI (02/03/21)
	39	VMI vs Samford (02/13/21)
3-Pt percentage	.600 (21-35)	Furman vs South Carolina State (12/21/20)
	.588 (10-17)	VMI vs Chattanooga (01/02/21)
	.571 (16-28)	Wofford vs Samford (01/02/21)
	.563 (18-32)	The Citadel vs Columbia Int'l (12/07/20)
	.550 (22-40)	Samford vs Belhaven (12/21/20)
	.550 (11-20)	Western Carolina vs Newberry (12/03/20)
Free throws made	30	The Citadel at Longwood (12/19/20)
	30	Western Carolina at Mercer (01/16/21)
	27	Furman vs USC Upstate (11/28/20)
	26	Chattanooga at Tennessee State (12/22/20)
	26	VMI vs The Citadel (01/16/21)
	26	ETSU vs The Citadel (01/30/21)
Free throw attempts	38	The Citadel at Longwood (12/19/20)
	36	Western Carolina at Mercer (01/16/21)

	35		Western Carolina at Col. of Charleston (12/18/20)
	34		Furman vs USC Upstate (11/28/20)
	34		Furman at Winthrop (12/19/20)
Free throw percentage	1.000	(6-6)	Chattanooga at UNCG (02/20/21)
	1.000	(4-4)	Wofford vs Mercer (01/30/21)
	.944	(17-18)	Mercer at Georgia Tech (11/27/20)
	.944	(17-18)	VMI at George Mason (12/21/20)
	.944	(17-18)	Chattanooga at The Citadel (01/09/21)
Rebounds	63		UNCG at North Carolina A&T (12/22/20)
	58		The Citadel vs Carver (12/09/20)
	55		Furman vs Southern Wesleyan (12/02/20)
	54		Wofford vs Carver (11/28/20)
	52		Chattanooga vs Lander (11/25/20)
	52		The Citadel vs Columbia Int'l (12/07/20)
	52		UNCG at Coppin State (12/10/20)
	52		VMI vs Samford (02/13/21)
Assists	36		Samford vs Belhaven (12/21/20)
	33		VMI vs Camp. Harrodsburg (12/15/20)
	33		Furman vs South Carolina State (12/21/20)
	26		The Citadel vs Toccoa Falls (12/05/20)
	26		VMI vs Greensboro (12/08/20)
Steals	18		Mercer vs Samford (02/08/21)
	17		The Citadel vs Toccoa Falls (12/05/20)
	15		VMI vs St. Andrews (11/25/20)
	15		UNCG vs VMI (01/30/21)
	14		Wofford vs Carver (11/28/20)
	14		Furman vs Mercer (01/02/21)
Blocked shots	10		The Citadel vs ETSU (02/10/21)
	8		The Citadel vs Furman (01/13/21)
	8		Furman vs UNCG (02/08/21)
	7		The Citadel vs Piedmont (11/25/20)
	7		UNCG vs Little Rock (11/27/20)
	7		UNCG vs Duquesne (12/02/20)
	7		The Citadel vs North Carolina A&T (12/03/20)
	7		Western Carolina vs Newberry (12/03/20)
	7		Mercer vs Southern Wesleyan (12/06/20)
	7		The Citadel vs Presbyterian (12/22/20)
	7		VMI at Samford (12/30/20)
	7		The Citadel vs Chattanooga (01/09/21)
	7		UNCG vs The Citadel (01/18/21)
Turnovers	27		Samford at Mercer (02/08/21)
	25		VMI at Penn State (11/28/20)
	23		ETSU vs Abilene Christian (11/25/20)
	23		Furman at Winthrop (12/19/20)
	22		Mercer at Georgia Southern (12/13/20)
	22		Wofford vs Samford (01/02/21)
Fouls	30		Samford at Belmont (12/05/20)
	30		Samford at Troy (12/16/20)
	29		Mercer vs Western Carolina (01/16/21)
	28		UNCG vs Winthrop (12/01/20)
	27		The Citadel at Longwood (12/19/20)



2020-21 Southern Conference  
Conference Individual Highs  
Through games of Feb 21, 2021 (All games)

INDIVIDUAL PLAYER GAME HIGHS

Points	37		Hayden Brown (The Citadel) vs Chattanooga (01/09/21)
	33		Jake Stephens (VMI) vs The Citadel (01/16/21)
	32		Mike Bothwell (Furman) vs ETSU (01/16/21)
	31		Hayden Brown (The Citadel) vs Columbia Int'l (12/07/20)
	30		Isaiah Miller (UNCG) vs The Citadel (01/18/21)
	30		Ledarrius Brewer (ETSU) vs Wofford (02/13/21)
Field goals made	15		Isaiah Miller (UNCG) vs The Citadel (01/18/21)
	13		Hayden Brown (The Citadel) vs Columbia Int'l (12/07/20)
	12		Jake Stephens (VMI) vs The Citadel (01/16/21)
	11		Isaiah Miller (UNCG) vs Duquesne (12/02/20)
	11		Isaiah Miller (UNCG) at Coppin State (12/10/20)
	11		Mike Bothwell (Furman) vs ETSU (01/16/21)
	11		Isaiah Miller (UNCG) vs Mercer (01/27/21)
	11		Isaiah Miller (UNCG) vs VMI (01/30/21)
	11		Ledarrius Brewer (ETSU) vs Wofford (02/13/21)
Field goal attempts	25		Isaiah Miller (UNCG) at Coppin State (12/10/20)
	25		Isaiah Miller (UNCG) vs The Citadel (01/18/21)
	23		Isaiah Miller (UNCG) at VMI (02/17/21)
	22		Jake Stephens (VMI) vs The Citadel (01/16/21)
	22		Isaiah Miller (UNCG) vs Mercer (01/27/21)
Field goal percentage	1.000	(9-9)	Maciej Bender (Mercer) vs Columbia Int'l (12/05/20)
	1.000	(8-8)	Garrett Hien (Furman) vs Tusculum (11/25/20)
	.889	(8-9)	Logan Dye (Samford) vs Alabama A&M (11/29/20)
	.833	(10-12)	Xavier Cork (Western Carolina) at North Carolina A&T (12/12/20)
	.833	(10-12)	Clay Mounce (Furman) at The Citadel (01/13/21)
3-Pt FG made	9		Kaiden Rice (The Citadel) vs Piedmont (11/25/20)
	7		Matt Halvorsen (Western Carolina) at North Carolina A&T (12/12/20)
	7		Hayden Brown (The Citadel) vs Chattanooga (01/09/21)
	7		Greg Parham (VMI) vs Wofford (01/13/21)
	7		Sean Conway (VMI) vs The Citadel (01/16/21)
	7		Kaiden Rice (The Citadel) at VMI (01/16/21)
	7		Alex Hunter (Furman) vs Samford (02/17/21)
	7		Stefan Kenic (Chattanooga) vs Western Carolina (02/17/21)
3-Pt FG attempts	18		Kaiden Rice (The Citadel) vs Piedmont (11/25/20)
	16		Kaiden Rice (The Citadel) vs North Carolina A&T (12/03/20)
	16		Kaiden Rice (The Citadel) at Wofford (02/17/21)
	15		Tray Hollowell (Wofford) vs USF (12/12/20)
	15		Matt Halvorsen (Western Carolina) at Wofford (01/23/21)
	15		Clay Mounce (Furman) vs Wofford (02/06/21)
3-Pt percentage	1.000	(7-7)	Stefan Kenic (Chattanooga) vs Western Carolina (02/17/21)
	1.000	(5-5)	Tray Hollowell (Wofford) at VMI (01/13/21)
	1.000	(5-5)	Tyler Mofe (The Citadel) vs Wofford (01/27/21)
	.875	(7-8)	Greg Parham (VMI) vs Wofford (01/13/21)
	.833	(5-6)	Jaylon Pugh (Furman) vs Flagler (12/12/20)
	.833	(5-6)	Jonny Lawrence (Furman) vs South Carolina State (12/21/20)
	.833	(5-6)	A.J. Staton-McCray (Samford) vs Belhaven (12/21/20)
	.833	(5-6)	Felipe Haase (Mercer) at UNCG (01/27/21)
Free throws made	16		Mason Faulkner (Western Carolina) at Mercer (01/16/21)
	12		Jake Stephens (VMI) vs Samford (02/13/21)
	11		Hayden Brown (The Citadel) at Longwood (12/19/20)
	11		Stefan Kenic (Chattanooga) at Tennessee State (12/22/20)
	10		Neftali Alvarez (Mercer) at Georgia Tech (11/27/20)
	10		Jake Stephens (VMI) at Gardner-Webb (12/18/20)
	10		Jake Stephens (VMI) at George Mason (12/21/20)
	10		Malachi Smith (Chattanooga) at Tennessee State (12/22/20)

	10	Hayden Brown (The Citadel) vs Chattanooga (01/09/21)
	10	Neftali Alvarez (Mercer) vs Western Carolina (01/16/21)
	10	Xavier Cork (Western Carolina) at Samford (01/18/21)
	10	Neftali Alvarez (Mercer) vs Samford (02/08/21)
Free throw attempts	18	Mason Faulkner (Western Carolina) at Mercer (01/16/21)
	14	Isaiah Miller (UNCG) at Samford (01/14/21)
	14	Neftali Alvarez (Mercer) vs Samford (02/08/21)
	14	Jake Stephens (VMI) vs Samford (02/13/21)
	13	Stefan Kenic (Chattanooga) at Tennessee State (12/22/20)
	13	Neftali Alvarez (Mercer) vs Western Carolina (01/16/21)
Free throw percentage	1.000 (10-10)	Jake Stephens (VMI) at George Mason (12/21/20)
	1.000 (9-9)	Mike Bothwell (Furman) vs USC Upstate (11/28/20)
	1.000 (9-9)	Matt Halvorsen (Western Carolina) at UNC Asheville (11/28/20)
	1.000 (9-9)	Cory Hightower (Western Carolina) at Col. of Charleston (12/18/20)
	1.000 (8-8)	Stefan Kenic (Chattanooga) at UAB (12/19/20)
	1.000 (8-8)	Storm Murphy (Wofford) vs Samford (01/02/21)
	1.000 (8-8)	Ledarius Brewer (ETSU) vs The Citadel (01/30/21)
Rebounds	21	Hayden Brown (The Citadel) vs Columbia Int'l (12/07/20)
	17	Hayden Brown (The Citadel) at Western Carolina (02/01/21)
	16	Hayden Brown (The Citadel) vs Piedmont (11/25/20)
	16	Felipe Haase (Mercer) at Georgia Southern (12/13/20)
	16	Clay Mounce (Furman) at UNCG (02/10/21)
	16	Jake Stephens (VMI) at The Citadel (02/20/21)
Assists	11	Tyler Moffe (The Citadel) vs Presbyterian (12/22/20)
	11	Storm Murphy (Wofford) vs Samford (01/02/21)
	10	Tyler Moffe (The Citadel) vs Western Carolina (02/06/21)
	9	Neftali Alvarez (Mercer) at Georgia Tech (11/27/20)
	9	Jalen Slawson (Furman) at Col. of Charleston (12/05/20)
	9	Keyshaun Langley (UNCG) at North Carolina A&T (12/22/20)
	9	Greg Parham (VMI) vs UNCG (02/17/21)
	9	Storm Murphy (Wofford) vs The Citadel (02/17/21)
Steals	7	Ledarius Brewer (ETSU) vs Western Carolina (12/30/20)
	7	Isaiah Miller (UNCG) vs VMI (01/30/21)
	6	Mike Bothwell (Furman) vs Mercer (01/02/21)
	6	Isaiah Miller (UNCG) at Furman (02/08/21)
	6	Jeff Gary (Mercer) vs Samford (02/08/21)
Blocked shots	7	Hayden Koval (UNCG) vs Little Rock (11/27/20)
	6	Hayden Koval (UNCG) at North Carolina A&T (12/22/20)
	5	Stephen Clark (The Citadel) vs North Carolina A&T (12/03/20)
	5	Xavier Cork (Western Carolina) vs Newberry (12/03/20)
	5	Jake Stephens (VMI) at Samford (12/30/20)
	5	Stephen Clark (The Citadel) vs Chattanooga (01/09/21)
	5	Stephen Clark (The Citadel) vs Furman (01/13/21)
	5	Jalen Slawson (Furman) vs UNCG (02/08/21)
Turnovers	8	David Sloan (ETSU) at Alabama (12/22/20)
	7	Neftali Alvarez (Mercer) vs North Georgia (11/25/20)
	7	Messiah Jones (Wofford) at Richmond (12/07/20)
	7	Storm Murphy (Wofford) vs UNCG (01/06/21)
	6	Noah Gurley (Furman) vs USC Upstate (11/28/20)
	6	Neftali Alvarez (Mercer) vs Southern Wesleyan (12/06/20)
	6	Malachi Smith (Chattanooga) at Bellarmine (12/09/20)
	6	Felipe Haase (Mercer) at Georgia Southern (12/13/20)
	6	Myles Lewis (VMI) vs Hampton (12/13/20)
	6	Storm Murphy (Wofford) at Texas A&M (12/21/20)
	6	Cory Hightower (Western Carolina) at ETSU (12/30/20)
	6	Leon Ayers III (Mercer) at Furman (01/02/21)
	6	Ledarius Brewer (ETSU) at UNCG (01/02/21)
	6	Isaiah Miller (UNCG) vs Wofford (01/09/21)

6	Trey Bonham (VMI) at UNCG (01/30/21)
6	Jalen Slawson (Furman) at Western Carolina (01/30/21)
6	David Sloan (ETSU) at Wofford (02/01/21)
6	Mason Faulkner (Western Carolina) vs Chattanooga (02/03/21)
6	Mike Bothwell (Furman) vs UNCG (02/08/21)
6	Preston Parks (Samford) at Mercer (02/08/21)

2020-21 Southern Conference  
CONFERENCE BASKETBALL STATISTICS  
Through games of Feb 21, 2021 (Conference games only)

SCORING OFFENSE	G	W-L	Pts	Avg/G
1. VMI	14	7-7	1127	80.5
2. The Citadel	14	5-9	1082	77.3
3. Furman	13	9-4	971	74.7
4. Mercer	14	6-8	1041	74.4
5. Wofford	16	11-5	1182	73.9
6. UNCG	15	11-4	1089	72.6
7. ETSU	14	8-6	1011	72.2
8. Chattanooga	15	9-6	1076	71.7
9. Samford	11	2-9	787	71.5
10. Western Carolina	14	2-12	975	69.6

SCORING DEFENSE	G	Pts	Avg/G
1. UNCG	15	1002	66.8
2. ETSU	14	942	67.3
3. Furman	13	903	69.5
4. Wofford	16	1124	70.2
5. Chattanooga	15	1072	71.5
6. Mercer	14	1049	74.9
7. VMI	14	1093	78.1
8. Western Carolina	14	1110	79.3
9. Samford	11	884	80.4
10. The Citadel	14	1162	83.0

SCORING MARGIN	G	Offense	Defense	Margin
1. UNCG	15	72.6	66.8	+5.8
2. Furman	13	74.7	69.5	+5.2
3. ETSU	14	72.2	67.3	+4.9
4. Wofford	16	73.9	70.2	+3.6
5. VMI	14	80.5	78.1	+2.4
6. Chattanooga	15	71.7	71.5	+0.3
7. Mercer	14	74.4	74.9	-0.6
8. The Citadel	14	77.3	83.0	-5.7
9. Samford	11	71.5	80.4	-8.8
10. Western Carolina	14	69.6	79.3	-9.6

FREE THROW PCT	G	FTM	FTA	Pct.
1. Chattanooga	15	179	221	.810
2. Wofford	16	168	220	.764
3. VMI	14	188	249	.755
4. Western Carolina	14	179	245	.731
5. Furman	13	118	165	.715
6. ETSU	14	161	226	.712
7. Mercer	14	151	214	.706
8. The Citadel	14	189	271	.697
9. UNCG	15	146	210	.695
10. Samford	11	126	188	.670

FIELD GOAL PERCENTAGE	G	FGM	FGA	Pct.
1. Mercer	14	388	813	.477
2. Furman	13	367	782	.469
3. Wofford	16	426	917	.465
4. VMI	14	392	846	.463
5. ETSU	14	365	801	.456
6. The Citadel	14	381	858	.444
7. Chattanooga	15	385	879	.438
8. Western Carolina	14	348	804	.433
9. UNCG	15	417	966	.432
10. Samford	11	294	682	.431

FIELD GOAL PCT DEFENSE	G	FGM	FGA	Pct.
1. UNCG	15	350	851	.411
2. VMI	14	406	939	.432
3. ETSU	14	331	744	.445
4. Wofford	16	416	932	.446
5. Furman	13	327	730	.448
6. Chattanooga	15	393	871	.451
7. Samford	11	304	660	.461
8. Mercer	14	385	832	.463
9. The Citadel	14	437	938	.466
10. Western Carolina	14	414	851	.486

3-POINT FG PCT	G	3FGM	3FGA	Pct.
1. ETSU	14	120	308	.390
2. VMI	14	155	398	.389
3. Mercer	14	114	311	.367
4. Wofford	16	162	451	.359
5. Chattanooga	15	127	356	.357
6. The Citadel	14	131	388	.338
7. Furman	13	119	365	.326
8. Western Carolina	14	100	324	.309
9. UNCG	15	109	364	.299
10. Samford	11	73	264	.277

3-POINT FG PCT DEFENSE	G	3FGM	3FGA	Pct.
1. UNCG	15	123	393	.313
2. The Citadel	14	104	329	.316
3. VMI	14	136	407	.334
4. Mercer	14	107	318	.336
5. ETSU	14	121	359	.337
6. Chattanooga	15	119	340	.350
7. Wofford	16	145	412	.352
8. Furman	13	106	300	.353
9. Western Carolina	14	125	347	.360
10. Samford	11	124	324	.383

REBOUNDING OFFENSE	G	Rebounds	Avg/G
1. VMI	14	533	38.1
2. Samford	11	418	38.0
3. UNCG	15	558	37.2
4. The Citadel	14	506	36.1
5. ETSU	14	491	35.1
6. Furman	13	448	34.5
7. Western Carolina	14	476	34.0
8. Wofford	16	533	33.3
9. Mercer	14	459	32.8
10. Chattanooga	15	483	32.2

REBOUNDING DEFENSE	G	Rebounds	Avg/G
1. ETSU	14	433	30.9
2. Furman	13	425	32.7
3. Mercer	14	470	33.6
4. Wofford	16	539	33.7
5. Western Carolina	14	476	34.0
6. Samford	11	393	35.7
7. Chattanooga	15	541	36.1
8. UNCG	15	560	37.3
9. VMI	14	527	37.6
10. The Citadel	14	541	38.6



2020-21 Southern Conference  
CONFERENCE BASKETBALL STATISTICS  
Through games of Feb 21, 2021 (Conference games only)

REBOUNDING MARGIN	G	Team	Avg.	Opp.	Avg.	Margin
1.	ETSU	14	491	35.1	433	30.9 +4.1
2.	Samford	11	418	38.0	393	35.7 +2.3
3.	Furman	13	448	34.5	425	32.7 +1.8
4.	VMI	14	533	38.1	527	37.6 +0.4
5.	Western Carolina	14	476	34.0	476	34.0 +0.0
6.	UNCG	15	558	37.2	560	37.3 -0.1
7.	Wofford	16	533	33.3	539	33.7 -0.4
8.	Mercer	14	459	32.8	470	33.6 -0.8
9.	The Citadel	14	506	36.1	541	38.6 -2.5
10.	Chattanooga	15	483	32.2	541	36.1 -3.9

BLOCKED SHOTS	G	No.	Avg/G
1.	The Citadel	14	70 5.0
2.	UNCG	15	53 3.5
3.	VMI	14	46 3.3
4.	Furman	13	42 3.2
5.	Mercer	14	41 2.9
6.	Western Carolina	14	38 2.7
7.	Samford	11	27 2.5
8.	ETSU	14	30 2.1
9.	Wofford	16	33 2.1
10.	Chattanooga	15	30 2.0

ASSISTS	G	No.	Avg/G
1.	Mercer	14	223 15.9
2.	VMI	14	219 15.6
3.	The Citadel	14	213 15.2
4.	Furman	13	196 15.1
5.	Wofford	16	228 14.3
6.	Samford	11	146 13.3
7.	Western Carolina	14	172 12.3
8.	Chattanooga	15	182 12.1
9.	UNCG	15	179 11.9
10.	ETSU	14	163 11.6

STEALS	G	No.	Avg/G
1.	Furman	13	99 7.6
2.	Samford	11	81 7.4
3.	ETSU	14	103 7.4
4.	UNCG	15	110 7.3
5.	Mercer	14	98 7.0
6.	Wofford	16	103 6.4
7.	Chattanooga	15	95 6.3
8.	VMI	14	68 4.9
9.	Western Carolina	14	64 4.6
10.	The Citadel	14	55 3.9

TURNOVER MARGIN	G	Team	Avg.	Opp.	Avg.	Margin
1.	UNCG	15	144	9.6	220	14.7 +5.1
2.	Chattanooga	15	144	9.6	179	11.9 +2.3
3.	Furman	13	160	12.3	188	14.5 +2.2
4.	ETSU	14	166	11.9	183	13.1 +1.2
5.	Wofford	16	205	12.8	207	12.9 +0.1
6.	Mercer	14	179	12.8	173	12.4 -0.4
7.	Samford	11	182	16.5	156	14.2 -2.4
8.	VMI	14	165	11.8	129	9.2 -2.6
9.	The Citadel	14	172	12.3	133	9.5 -2.8
10.	Western Carolina	14	195	13.9	144	10.3 -3.6

ASSIST/TURNOVER RATIO	G	Ast.	Avg.	T/O	Avg.	Ratio
1.	VMI	14	219	15.6	165	11.8 1.3
2.	Chattanooga	15	182	12.1	144	9.6 1.3
3.	Mercer	14	223	15.9	179	12.8 1.2
4.	UNCG	15	179	11.9	144	9.6 1.2
5.	The Citadel	14	213	15.2	172	12.3 1.2
6.	Furman	13	196	15.1	160	12.3 1.2
7.	Wofford	16	228	14.3	205	12.8 1.1
8.	ETSU	14	163	11.6	166	11.9 1.0
9.	Western Carolina	14	172	12.3	195	13.9 0.9
10.	Samford	11	146	13.3	182	16.5 0.8

OFFENSIVE REBOUNDS	G	No.	Avg/G
1.	UNCG	15	178 11.9
2.	Samford	11	125 11.4
3.	ETSU	14	152 10.9
4.	Furman	13	126 9.7
5.	The Citadel	14	115 8.2
6.	Wofford	16	129 8.1
7.	Western Carolina	14	112 8.0
8.	Mercer	14	108 7.7
	VMI	14	108 7.7
10.	Chattanooga	15	111 7.4

DEFENSIVE REBOUNDS	G	No.	Avg/G
1.	VMI	14	425 30.4
2.	The Citadel	14	391 27.9
3.	Samford	11	293 26.6
4.	Western Carolina	14	364 26.0
5.	UNCG	15	380 25.3
6.	Wofford	16	404 25.3
7.	Mercer	14	351 25.1
8.	Chattanooga	15	372 24.8
9.	Furman	13	322 24.8
10.	ETSU	14	339 24.2

DEFENSIVE REB PCT.	G	D-Reb	Opp. OR	D-Reb%
1.	Western Carolina	14	364	100 .784
2.	Samford	11	293	96 .753
3.	VMI	14	425	141 .751
4.	ETSU	14	339	113 .750
5.	The Citadel	14	391	136 .742
6.	Furman	13	322	113 .740
7.	Chattanooga	15	372	133 .737
8.	Mercer	14	351	126 .736
9.	Wofford	16	404	148 .732
10.	UNCG	15	380	158 .706

OFFENSIVE REB PCT.	G	O-Reb	Opp. DR	O-Reb%
1.	ETSU	14	152	320 .322
2.	UNCG	15	178	402 .307
3.	Samford	11	125	297 .296
4.	Furman	13	126	312 .288
5.	Wofford	16	129	391 .248
6.	Mercer	14	108	344 .239
7.	Western Carolina	14	112	376 .230
8.	The Citadel	14	115	405 .221
9.	VMI	14	108	386 .219
10.	Chattanooga	15	111	408 .214

2020-21 Southern Conference  
CONFERENCE BASKETBALL STATISTICS  
Through games of Feb 21, 2021 (Conference games only)

3-POINT FG MADE	G	No.	Avg/G
1. VMI	14	155	11.1
2. Wofford	16	162	10.1
3. The Citadel	14	131	9.4
4. Furman	13	119	9.2
5. ETSU	14	120	8.6
6. Chattanooga	15	127	8.5
7. Mercer	14	114	8.1
8. UNCG	15	109	7.3
9. Western Carolina	14	100	7.1
10. Samford	11	73	6.6

2020-21 Southern Conference  
CONFERENCE BASKETBALL STATISTICS  
Through games of Feb 21, 2021 (Conference games only)

Team	Conference	Pct.	PF	PA	Overall	Pct.	PF	PA	Current unbeaten streak
UNCG	11-4	.733	72.6	66.8	11-4	.733	72.6	66.8	Furman -- 3
Furman	9-4	.692	74.7	69.5	9-4	.692	74.7	69.5	Wofford -- 2
Wofford	11-5	.688	73.9	70.2	11-5	.688	73.9	70.2	UNCG -- 1
Chattanooga	9-6	.600	71.7	71.5	9-6	.600	71.7	71.5	The Citadel -- 1
ETSU	8-6	.571	72.2	67.3	8-6	.571	72.2	67.3	
VMI	7-7	.500	80.5	78.1	7-7	.500	80.5	78.1	
Mercer	6-8	.429	74.4	74.9	6-8	.429	74.4	74.9	
The Citadel	5-9	.357	77.3	83.0	5-9	.357	77.3	83.0	
Samford	2-9	.182	71.5	80.4	2-9	.182	71.5	80.4	
Western Carolina	2-12	.143	69.6	79.3	2-12	.143	69.6	79.3	

TEAM SUMMARIES	G	PF-PA	Avg score	Margin	FG-FGA	Pct.	3FG-FGA	Pct.	FT-FTA	Pct.	RebF	RebA	Margin
Chattanooga	15	1076-1072	71.7-71.5	+0.3	385-879	.438	127-356	.357	179-221	.810	483	541	-3.9
ETSU	14	1011-942	72.2-67.3	+4.9	365-801	.456	120-308	.390	161-226	.712	491	433	+4.1
Furman	13	971-903	74.7-69.5	+5.2	367-782	.469	119-365	.326	118-165	.715	448	425	+1.8
Mercer	14	1041-1049	74.4-74.9	-0.6	388-813	.477	114-311	.367	151-214	.706	459	470	-0.8
Samford	11	787-884	71.5-80.4	-8.8	294-682	.431	73-264	.277	126-188	.670	418	393	+2.3
The Citadel	14	1082-1162	77.3-83.0	-5.7	381-858	.444	131-388	.338	189-271	.697	506	541	-2.5
UNCG	15	1089-1002	72.6-66.8	+5.8	417-966	.432	109-364	.299	146-210	.695	558	560	-0.1
VMI	14	1127-1093	80.5-78.1	+2.4	392-846	.463	155-398	.389	188-249	.755	533	527	+0.4
Western Carolina	14	975-1110	69.6-79.3	-9.6	348-804	.433	100-324	.309	179-245	.731	476	476	+0.0
Wofford	16	1182-1124	73.9-70.2	+3.6	426-917	.465	162-451	.359	168-220	.764	533	539	-0.4

ATTENDANCE	Home	Average	Away	Average	Neutral	Average	Total	Average
Chattanooga	8-2846	356	7-2041	292	0-0	0	15-4887	326
ETSU	7-4530	647	7-2843	406	0-0	0	14-7373	527
Furman	6-1500	250	7-2104	301	0-0	0	13-3604	277
Mercer	7-6690	956	7-1519	217	0-0	0	14-8209	586
Samford	6-2881	480	5-867	173	0-0	0	11-3748	341
The Citadel	8-3637	455	6-1839	306	0-0	0	14-5476	391
UNCG	7-435	62	8-2984	373	0-0	0	15-3419	228
VMI	7-1038	148	7-3260	466	0-0	0	14-4298	307
Western Carolina	6-0	0	8-4023	503	0-0	0	14-4023	287
Wofford	8-0	0	8-2077	260	0-0	0	16-2077	130
Totals	70-23557	337	70-23557	337	0-0	0	140-47114	337

2020-21 Southern Conference  
INDIVIDUAL BASKETBALL STATISTICS  
Through games of Feb 21, 2021 (Conference games only)

To be ranked, a player must appear in at least 75.0% of their team's games.

SCORING							REBOUNDING						
	Cl	G	FG	3FG	FT	Pts Avg/G		Cl	G	Off	Def	Total	Avg/G
1. Greg Parham-VMI	Sr	14	104	39	40	287 20.5	1. Hayden Brown-CIT	Jr	14	34	124	158	11.3
2. Hayden Brown-CIT	Jr	14	92	15	68	267 19.1	2. Jake Stephens-VMI	Jr	14	17	102	119	8.5
3. Kaiden Rice-CIT	Sr	14	91	55	25	262 18.7	3. Damari Monsanto-ETSU	Fr	14	27	81	108	7.7
4. Isaiah Miller-UNCG	Sr	15	118	5	28	269 17.9	4. Isaiah Miller-UNCG	Sr	15	25	86	111	7.4
5. Storm Murphy-WOF	Sr	16	95	49	46	285 17.8	Malachi Smith-UTC	So	15	21	90	111	7.4
6. Ledarius Brewer-ETSU	Jr	13	85	36	18	224 17.2	6. Clay Mounce-FUR	Sr	13	25	70	95	7.3
7. Jake Stephens-VMI	Jr	14	79	21	59	238 17.0	7. Mohammed Abdulsalam-UNCG	Jr	15	49	57	106	7.1
8. Malachi Smith-UTC	So	15	89	22	43	243 16.2	8. Myles Lewis-VMI	Sr	11	18	57	75	6.8
9. Mason Faulkner-WCU	Sr	12	60	15	54	189 15.8	9. Sean Conway-VMI	So	14	17	78	95	6.8
10. David Jean-Baptiste-UTC	Sr	15	89	40	14	232 15.5	10. Cory Hightower-WCU	Jr	14	15	77	92	6.6
11. Mike Bothwell-FUR	Jr	13	75	15	29	194 14.9	11. Felipe Haase-MER	Jr	14	11	72	83	5.9
12. Ross Cummings-MER	Sr	14	75	38	19	207 14.8	12. Noah Gurley-FUR	Jr	13	16	59	75	5.8
13. Cory Hightower-WCU	Jr	14	75	11	41	202 14.4	13. Silas Adheke-ETSU	Sr	14	37	43	80	5.7
14. Neftali Alvarez-MER	So	12	62	10	38	172 14.3	14. Jalen Slawson-FUR	Jr	13	19	51	70	5.4
15. Clay Mounce-FUR	Sr	13	67	26	17	177 13.6	15. Xavier Cork-WCU	So	14	27	47	74	5.3
16. Damari Monsanto-ETSU	Fr	14	67	32	23	189 13.5	16. Mason Faulkner-WCU	Sr	12	12	51	63	5.3
17. Noah Gurley-FUR	Jr	13	70	15	20	175 13.5	17. Tyler Harris-WCU	So	14	22	47	69	4.9
18. Kamdyn Curfman-VMI	So	14	62	38	21	183 13.1	18. A.J. Staton-McCray-SAM	Fr	11	10	43	53	4.8
19. Leon Ayers III-MER	Jr	14	71	14	24	180 12.9	19. Ryan Larson-WOF	Jr	16	6	71	77	4.8
20. Xavier Cork-WCU	So	14	68	0	28	164 11.7	20. Kaiden Rice-CIT	Sr	14	8	59	67	4.8
21. Felipe Haase-MER	Jr	14	60	24	18	162 11.6							
22. Stefan Kenic-UTC	Sr	15	55	21	41	172 11.5							
23. Alex Hunter-FUR	Sr	13	53	35	7	148 11.4							
24. David Sloan-ETSU	Sr	13	51	14	30	146 11.2							
25. Fletcher Abee-CIT	So	14	51	29	21	152 10.9							
Sean Conway-VMI	So	14	49	37	17	152 10.9							
27. Matt Halvorsen-WCU	Sr	14	43	38	23	147 10.5							
28. Jalen Slawson-FUR	Jr	13	47	11	29	134 10.3							
29. Trey Bonham-VMI	Fr	13	45	16	27	133 10.2							
30. Tray Hollowell-WOF	Sr	16	57	35	13	162 10.1							

FIELD GOAL PCT						ASSISTS			
	Cl	G	FGM	FGA	Pct.		Cl	G	No. Avg/G
1. Ross Cummings-MER	Sr	14	75	145	.517	1. David Sloan-ETSU	Sr	13	59 4.5
2. Leon Ayers III-MER	Jr	14	71	139	.511	2. Mason Faulkner-WCU	Sr	12	54 4.5
3. Hayden Brown-CIT	Jr	14	92	183	.503	3. Storm Murphy-WOF	Sr	16	69 4.3
4. Jake Stephens-VMI	Jr	14	79	160	.494	4. Tyler Moffe-CIT	Sr	14	60 4.3
5. Neftali Alvarez-MER	So	12	62	127	.488	5. Greg Parham-VMI	Sr	14	56 4.0
6. Ledarius Brewer-ETSU	Jr	13	85	175	.486	6. Neftali Alvarez-MER	So	12	46 3.8
7. Noah Gurley-FUR	Jr	13	70	147	.476	7. Alex Hunter-FUR	Sr	13	48 3.7
8. Greg Parham-VMI	Sr	14	104	220	.473	8. Jake Stephens-VMI	Jr	14	51 3.6
9. Malachi Smith-UTC	So	15	89	189	.471	9. Isaiah Miller-UNCG	Sr	15	54 3.6
10. Cory Hightower-WCU	Jr	14	75	161	.466	10. Keyshaun Langley-UNCG	So	15	51 3.4
11. Clay Mounce-FUR	Sr	13	67	144	.465	11. Malachi Smith-UTC	So	15	47 3.1
12. Mike Bothwell-FUR	Jr	13	75	164	.457	12. Ryan Larson-WOF	Jr	16	47 2.9
13. Storm Murphy-WOF	Sr	16	95	210	.452	13. Noah Gurley-FUR	Jr	13	38 2.9
14. David Jean-Baptiste-UTC	Sr	15	89	198	.449	14. Jeff Gary-MER	Jr	14	40 2.9
15. Isaiah Miller-UNCG	Sr	15	118	264	.447	Hayden Brown-CIT	Jr	14	40 2.9

2020-21 Southern Conference  
INDIVIDUAL BASKETBALL STATISTICS  
Through games of Feb 21, 2021 (Conference games only)

FREE THROW PCT					
	Cl	G	FTM	FTA	Pct.
1. Stefan Kenic-UTC	Sr	15	41	44	.932
2. Cory Hightower-WCU	Jr	14	41	48	.854
3. Storm Murphy-WOF	Sr	16	46	54	.852
4. Greg Parham-VMI	Sr	14	40	49	.816
5. Malachi Smith-UTC	So	15	43	54	.796
6. Jake Stephens-VMI	Jr	14	59	75	.787
7. Mason Faulkner-WCU	Sr	12	54	69	.783
8. Neftali Alvarez-MER	So	12	38	51	.745
9. Hayden Brown-CIT	Jr	14	68	99	.687

STEALS				
	Cl	G	No.	Avg/G
1. Isaiah Miller-UNCG	Sr	15	37	2.5
2. A.J. Staton-McCray-SAM	Fr	11	19	1.7
3. Ledarius Brewer-ETSU	Jr	13	21	1.6
4. Jeff Gary-MER	Jr	14	22	1.6
5. Mike Bothwell-FUR	Jr	13	20	1.5
6. Neftali Alvarez-MER	So	12	17	1.4
7. David Jean-Baptiste-UTC	Sr	15	21	1.4
Malachi Smith-UTC	So	15	21	1.4
9. Max Klesmit-WOF	Fr	16	21	1.3
10. Leon Ayers III-MER	Jr	14	18	1.3
Greg Parham-VMI	Sr	14	18	1.3
12. Silas Adheke-ETSU	Sr	14	17	1.2
13. Keyshaun Langley-UNCG	So	15	17	1.1
14. Ryan Larson-WOF	Jr	16	18	1.1
15. Preston Parks-SAM	Sr	11	12	1.1

3-POINT FG PCT					
	Cl	G	3FG	FGA	Pct.
1. Greg Parham-VMI	Sr	14	39	90	.433
2. Ross Cummings-MER	Sr	14	38	88	.432
3. Alex Hunter-FUR	Sr	13	35	83	.422
4. Sean Conway-VMI	So	14	37	89	.416
5. Ledarius Brewer-ETSU	Jr	13	36	87	.414
6. David Jean-Baptiste-UTC	Sr	15	40	100	.400
7. Storm Murphy-WOF	Sr	16	49	123	.398
8. Damari Monsanto-ETSU	Fr	14	32	81	.395
9. Kamdyn Curfman-VMI	So	14	38	102	.373
10. Kaiden Rice-CIT	Sr	14	55	155	.355
11. Felipe Haase-MER	Jr	14	24	68	.353
12. Matt Halvorsen-WCU	Sr	14	38	108	.352
13. Tray Hollowell-WOF	Sr	16	35	101	.347
14. Angelo Allegri-UNCG	Jr	15	25	76	.329
15. Jake Stephens-VMI	Jr	14	21	64	.328

3-POINT FG MADE				
	Cl	G	3FG	Avg/G
1. Kaiden Rice-CIT	Sr	14	55	3.9
2. Storm Murphy-WOF	Sr	16	49	3.1
3. Greg Parham-VMI	Sr	14	39	2.8
4. Ledarius Brewer-ETSU	Jr	13	36	2.8
5. Ross Cummings-MER	Sr	14	38	2.7
Kamdyn Curfman-VMI	So	14	38	2.7
Matt Halvorsen-WCU	Sr	14	38	2.7
8. Alex Hunter-FUR	Sr	13	35	2.7
9. David Jean-Baptiste-UTC	Sr	15	40	2.7
10. Sean Conway-VMI	So	14	37	2.6
11. Damari Monsanto-ETSU	Fr	14	32	2.3
12. Tray Hollowell-WOF	Sr	16	35	2.2
13. Fletcher Abee-CIT	So	14	29	2.1
14. Clay Mounce-FUR	Sr	13	26	2.0
15. Felipe Haase-MER	Jr	14	24	1.7

BLOCKED SHOTS				
	Cl	G	No.	Avg/G
1. Stephen Clark-CIT	So	14	34	2.4
2. Hayden Koval-UNCG	Sr	15	28	1.9
3. Jake Stephens-VMI	Jr	14	22	1.6
4. Jalen Slawson-FUR	Jr	13	16	1.2
5. Xavier Cork-WCU	So	14	14	1.0
6. Sam Godwin-WOF	Fr	14	13	0.9
7. Myles Lewis-VMI	Sr	11	10	0.9
8. Maciej Bender-MER	Sr	12	10	0.8
9. Silas Adheke-ETSU	Sr	14	11	0.8
10. Noah Gurley-FUR	Jr	13	10	0.8
11. Jacob Tryon-SAM	Sr	10	7	0.7
12. Clay Mounce-FUR	Sr	13	9	0.7
13. Jalen Dupree-SAM	Sr	10	6	0.6
14. Messiah Jones-WOF	So	12	7	0.6
15. Derek Webster Jr.-CIT	Sr	14	8	0.6

ASSIST/TURNOVER RATIO					
	Cl	G	Ast.	T/O	Ratio
1. Alex Hunter-FUR	Sr	13	48	15	3.2
2. Keyshaun Langley-UNCG	So	15	51	24	2.1
3. David Sloan-ETSU	Sr	13	59	28	2.1
4. Greg Parham-VMI	Sr	14	56	28	2.0
5. Tyler Moffe-CIT	Sr	14	60	32	1.9
6. Storm Murphy-WOF	Sr	16	69	42	1.6
7. Mason Faulkner-WCU	Sr	12	54	37	1.5
8. Jake Stephens-VMI	Jr	14	51	35	1.5
9. Isaiah Miller-UNCG	Sr	15	54	38	1.4
10. Neftali Alvarez-MER	So	12	46	40	1.2
11. Malachi Smith-UTC	So	15	47	43	1.1

2020-21 Southern Conference  
INDIVIDUAL BASKETBALL STATISTICS  
Through games of Feb 21, 2021 (Conference games only)

OFFENSIVE REBOUNDS	Cl	G	No.	Avg/G
1. Mohammed Abdulsalam-UNCG	Jr	15	49	3.3
2. Silas Adheke-ETSU	Sr	14	37	2.6
3. Hayden Brown-CIT	Jr	14	34	2.4
4. Jalen Dupree-SAM	Sr	10	23	2.3
5. Messiah Jones-WOF	So	12	27	2.3
6. Mike Bothwell-FUR	Jr	13	26	2.0
7. Damari Monsanto-ETSU	Fr	14	27	1.9
Xavier Cork-WCU	So	14	27	1.9
9. Clay Mounce-FUR	Sr	13	25	1.9
10. Vonnie Patterson-ETSU	Sr	14	26	1.9
11. James Glisson III-MER	So	11	20	1.8
12. Isaiah Miller-UNCG	Sr	15	25	1.7
13. Myles Lewis-VMI	Sr	11	18	1.6
Logan Dye-SAM	Jr	11	18	1.6
15. Sam Godwin-WOF	Fr	14	22	1.6
Tyler Harris-WCU	So	14	22	1.6

DEFENSIVE REBOUNDS	Cl	G	No.	Avg/G
1. Hayden Brown-CIT	Jr	14	124	8.9
2. Jake Stephens-VMI	Jr	14	102	7.3
3. Malachi Smith-UTC	So	15	90	6.0
4. Damari Monsanto-ETSU	Fr	14	81	5.8
5. Isaiah Miller-UNCG	Sr	15	86	5.7
6. Sean Conway-VMI	So	14	78	5.6
7. Cory Hightower-WCU	Jr	14	77	5.5
8. Clay Mounce-FUR	Sr	13	70	5.4
9. Myles Lewis-VMI	Sr	11	57	5.2
10. Felipe Haase-MER	Jr	14	72	5.1
11. Noah Gurley-FUR	Jr	13	59	4.5
12. Ryan Larson-WOF	Jr	16	71	4.4
13. Mason Faulkner-WCU	Sr	12	51	4.3
14. Kaiden Rice-CIT	Sr	14	59	4.2
15. Morgan Safford-WOF	Fr	15	60	4.0

MINUTES PLAYED	Cl	G	No.	Avg/G
1. Malachi Smith-UTC	So	15	539	35.9
2. Kamdyn Curfman-VMI	So	14	503	35.9
3. Matt Halvorsen-WCU	Sr	14	501	35.8
4. Greg Parham-VMI	Sr	14	499	35.6
5. Kaiden Rice-CIT	Sr	14	496	35.4
6. Storm Murphy-WOF	Sr	16	559	34.9
7. Ross Cummings-MER	Sr	14	481	34.4
8. Mason Faulkner-WCU	Sr	12	409	34.1
9. Fletcher Abee-CIT	So	14	477	34.1
10. David Jean-Baptiste-UTC	Sr	15	504	33.6

2020-21 Southern Conference  
Conference Team Highs  
Through games of Feb 21, 2021 (Conference games only)

TEAM HIGHS (highest totals made by)

Points	112	ETSU vs The Citadel (01/30/21)
	110	VMI vs The Citadel (01/16/21)
	103	The Citadel at VMI (01/16/21)
	94	Wofford vs Samford (01/02/21)
	94	Furman at The Citadel (01/13/21)
Margin	29 (85-56)	VMI vs Samford (02/13/21)
	28 (112-84)	ETSU vs The Citadel (01/30/21)
	26 (87-61)	VMI vs Western Carolina (01/27/21)
	24 (87-63)	UNCG at Samford (01/14/21)
	24 (80-56)	Wofford at Western Carolina (02/20/21)
Field goals made	38	UNCG vs The Citadel (01/18/21)
	37	Furman at The Citadel (01/13/21)
	37	ETSU vs The Citadel (01/30/21)
	36	VMI vs The Citadel (01/16/21)
	36	Mercer at The Citadel (01/20/21)
Field goal attempts	79	UNCG at VMI (02/17/21)
	73	The Citadel at VMI (01/16/21)
	73	UNCG vs The Citadel (01/18/21)
	73	Furman at VMI (01/20/21)
	73	ETSU at The Citadel (02/10/21)
Field goal percentage	.633 (31-49)	Wofford vs Samford (01/02/21)
	.604 (32-53)	Wofford vs Western Carolina (01/23/21)
	.569 (33-58)	ETSU vs VMI (01/18/21)
	.569 (33-58)	Wofford at Western Carolina (02/20/21)
	.556 (30-54)	Mercer at Furman (01/02/21)
3-Pt FG made	16	Wofford vs Samford (01/02/21)
	16	The Citadel vs Chattanooga (01/09/21)
	16	ETSU vs VMI (01/18/21)
	15	VMI vs Samford (02/13/21)
	14	Wofford at VMI (01/13/21)
	14	The Citadel vs Wofford (01/27/21)
	14	Furman vs Western Carolina (02/13/21)
	14	VMI vs UNCG (02/17/21)
3-Pt FG attempts	40	Furman vs Wofford (02/06/21)
	39	VMI at Samford (12/30/20)
	39	Furman at VMI (01/20/21)
	39	Wofford vs VMI (02/03/21)
	39	VMI vs Samford (02/13/21)
3-Pt percentage	.588 (10-17)	VMI vs Chattanooga (01/02/21)
	.571 (16-28)	Wofford vs Samford (01/02/21)
	.538 (14-26)	Wofford at VMI (01/13/21)
	.533 (16-30)	ETSU vs VMI (01/18/21)
	.522 (12-23)	ETSU vs The Citadel (01/30/21)
	.522 (12-23)	ETSU vs Chattanooga (02/06/21)
Free throws made	30	Western Carolina at Mercer (01/16/21)
	26	VMI vs The Citadel (01/16/21)
	26	ETSU vs The Citadel (01/30/21)
	23	Mercer vs Western Carolina (01/16/21)
	22	The Citadel at VMI (01/16/21)
Free throw attempts	36	Western Carolina at Mercer (01/16/21)
	32	The Citadel at VMI (01/16/21)
	30	Mercer vs Western Carolina (01/16/21)
	30	VMI vs The Citadel (01/16/21)
	30	ETSU vs The Citadel (01/30/21)
	30	The Citadel at ETSU (01/30/21)

Free throw percentage	1.000	(6-6)	Chattanooga at UNCG (02/20/21)
	1.000	(4-4)	Wofford vs Mercer (01/30/21)
	.944	(17-18)	Chattanooga at The Citadel (01/09/21)
	.929	(13-14)	VMI at The Citadel (02/20/21)
	.917	(11-12)	Wofford vs VMI (02/03/21)
Rebounds	52		VMI vs Samford (02/13/21)
	49		Samford at Mercer (02/08/21)
	47		Samford vs UNCG (01/14/21)
	46		Samford vs VMI (12/30/20)
	46		ETSU at UNCG (01/02/21)
Assists	46		Furman vs UNCG (02/08/21)
	23		Wofford at Western Carolina (02/20/21)
	21		Samford vs VMI (12/30/20)
	21		Wofford vs Samford (01/02/21)
	21		Chattanooga vs Samford (01/06/21)
	21		The Citadel vs Chattanooga (01/09/21)
	21		Furman at The Citadel (01/13/21)
	21		VMI vs Western Carolina (01/27/21)
	21		The Citadel vs ETSU (02/10/21)
	21		VMI vs Samford (02/13/21)
Steals	21		VMI vs UNCG (02/17/21)
	18		Mercer vs Samford (02/08/21)
	15		UNCG vs VMI (01/30/21)
	14		Furman vs Mercer (01/02/21)
	13		ETSU vs Western Carolina (12/30/20)
Blocked shots	13		Furman at The Citadel (01/13/21)
	13		Samford vs Western Carolina (01/18/21)
	10		The Citadel vs ETSU (02/10/21)
	8		The Citadel vs Furman (01/13/21)
	8		Furman vs UNCG (02/08/21)
	7		VMI at Samford (12/30/20)
Turnovers	7		The Citadel vs Chattanooga (01/09/21)
	7		UNCG vs The Citadel (01/18/21)
	27		Samford at Mercer (02/08/21)
	22		Wofford vs Samford (01/02/21)
	20		The Citadel vs Furman (01/13/21)
Fouls	20		Samford vs UNCG (01/14/21)
	20		Samford vs Chattanooga (01/20/21)
	20		VMI at UNCG (01/30/21)
	29		Mercer vs Western Carolina (01/16/21)
	25		Samford vs Western Carolina (01/18/21)
	25		Samford at Mercer (02/08/21)
	24		Samford vs UNCG (01/14/21)
	24		VMI vs The Citadel (01/16/21)
	24		ETSU vs The Citadel (01/30/21)



2020-21 Southern Conference  
Conference Individual Highs  
Through games of Feb 21, 2021 (Conference games only)

INDIVIDUAL PLAYER GAME HIGHS

Points	37		Hayden Brown (The Citadel) vs Chattanooga (01/09/21)
	33		Jake Stephens (VMI) vs The Citadel (01/16/21)
	32		Mike Bothwell (Furman) vs ETSU (01/16/21)
	30		Isaiah Miller (UNCG) vs The Citadel (01/18/21)
	30		Ledarius Brewer (ETSU) vs Wofford (02/13/21)
Field goals made	15		Isaiah Miller (UNCG) vs The Citadel (01/18/21)
	12		Jake Stephens (VMI) vs The Citadel (01/16/21)
	11		Mike Bothwell (Furman) vs ETSU (01/16/21)
	11		Isaiah Miller (UNCG) vs Mercer (01/27/21)
	11		Isaiah Miller (UNCG) vs VMI (01/30/21)
	11		Ledarius Brewer (ETSU) vs Wofford (02/13/21)
Field goal attempts	25		Isaiah Miller (UNCG) vs The Citadel (01/18/21)
	23		Isaiah Miller (UNCG) at VMI (02/17/21)
	22		Jake Stephens (VMI) vs The Citadel (01/16/21)
	22		Isaiah Miller (UNCG) vs Mercer (01/27/21)
	21		Noah Gurley (Furman) at The Citadel (01/13/21)
	21		Greg Parham (VMI) at Mercer (01/23/21)
	21		Isaiah Miller (UNCG) vs VMI (01/30/21)
	21		Ledarius Brewer (ETSU) at The Citadel (02/10/21)
Field goal percentage	.833	(10-12)	Clay Mounce (Furman) at The Citadel (01/13/21)
	.818	(9-11)	Ty Brewer (ETSU) vs Western Carolina (12/30/20)
	.800	(8-10)	Alex Hunter (Furman) vs Samford (02/17/21)
	.800	(8-10)	Stefan Kenic (Chattanooga) vs Western Carolina (02/17/21)
	.786	(11-14)	Ledarius Brewer (ETSU) vs Wofford (02/13/21)
3-Pt FG made	7		Hayden Brown (The Citadel) vs Chattanooga (01/09/21)
	7		Greg Parham (VMI) vs Wofford (01/13/21)
	7		Sean Conway (VMI) vs The Citadel (01/16/21)
	7		Kaiden Rice (The Citadel) at VMI (01/16/21)
	7		Alex Hunter (Furman) vs Samford (02/17/21)
	7		Stefan Kenic (Chattanooga) vs Western Carolina (02/17/21)
3-Pt FG attempts	16		Kaiden Rice (The Citadel) at Wofford (02/17/21)
	15		Matt Halvorsen (Western Carolina) at Wofford (01/23/21)
	15		Clay Mounce (Furman) vs Wofford (02/06/21)
	14		Kaiden Rice (The Citadel) at UNCG (01/18/21)
	14		Kaiden Rice (The Citadel) at Chattanooga (02/13/21)
3-Pt percentage	1.000	(7-7)	Stefan Kenic (Chattanooga) vs Western Carolina (02/17/21)
	1.000	(5-5)	Tray Hollowell (Wofford) at VMI (01/13/21)
	1.000	(5-5)	Tyler Mofe (The Citadel) vs Wofford (01/27/21)
	.875	(7-8)	Greg Parham (VMI) vs Wofford (01/13/21)
	.833	(5-6)	Felipe Haase (Mercer) at UNCG (01/27/21)
Free throws made	16		Mason Faulkner (Western Carolina) at Mercer (01/16/21)
	12		Jake Stephens (VMI) vs Samford (02/13/21)
	10		Hayden Brown (The Citadel) vs Chattanooga (01/09/21)
	10		Neftali Alvarez (Mercer) vs Western Carolina (01/16/21)
	10		Xavier Cork (Western Carolina) at Samford (01/18/21)
	10		Neftali Alvarez (Mercer) vs Samford (02/08/21)
Free throw attempts	18		Mason Faulkner (Western Carolina) at Mercer (01/16/21)
	14		Isaiah Miller (UNCG) at Samford (01/14/21)
	14		Neftali Alvarez (Mercer) vs Samford (02/08/21)
	14		Jake Stephens (VMI) vs Samford (02/13/21)
	13		Neftali Alvarez (Mercer) vs Western Carolina (01/16/21)
Free throw percentage	1.000	(8-8)	Storm Murphy (Wofford) vs Samford (01/02/21)
	1.000	(8-8)	Ledarius Brewer (ETSU) vs The Citadel (01/30/21)
	.909	(10-11)	Xavier Cork (Western Carolina) at Samford (01/18/21)
	.889	(16-18)	Mason Faulkner (Western Carolina) at Mercer (01/16/21)

	.889	(8-9)	Mike Bothwell (Furman) vs ETSU (01/16/21)
	.889	(8-9)	Jake Stephens (VMI) vs The Citadel (01/16/21)
	.889	(8-9)	Jake Stephens (VMI) at ETSU (01/18/21)
Rebounds	17		Hayden Brown (The Citadel) at Western Carolina (02/01/21)
	16		Clay Mounce (Furman) at UNCG (02/10/21)
	16		Jake Stephens (VMI) at The Citadel (02/20/21)
	15		Hayden Brown (The Citadel) vs Western Carolina (02/06/21)
	15		Hayden Brown (The Citadel) at Chattanooga (02/13/21)
Assists	11		Storm Murphy (Wofford) vs Samford (01/02/21)
	10		Tyler Moffe (The Citadel) vs Western Carolina (02/06/21)
	9		Greg Parham (VMI) vs UNCG (02/17/21)
	9		Storm Murphy (Wofford) vs The Citadel (02/17/21)
	8		A.J. Caldwell (Chattanooga) vs Samford (01/06/21)
	8		Isaiah Miller (UNCG) at Wofford (01/06/21)
	8		Richardson Maitre (Samford) vs Western Carolina (01/18/21)
	8		Mason Faulkner (Western Carolina) at Wofford (01/23/21)
	8		David Sloan (ETSU) vs Chattanooga (02/06/21)
	8		Ryan Larson (Wofford) at Western Carolina (02/20/21)
Steals	7		Ledarius Brewer (ETSU) vs Western Carolina (12/30/20)
	7		Isaiah Miller (UNCG) vs VMI (01/30/21)
	6		Mike Bothwell (Furman) vs Mercer (01/02/21)
	6		Isaiah Miller (UNCG) at Furman (02/08/21)
	6		Jeff Gary (Mercer) vs Samford (02/08/21)
Blocked shots	5		Jake Stephens (VMI) at Samford (12/30/20)
	5		Stephen Clark (The Citadel) vs Chattanooga (01/09/21)
	5		Stephen Clark (The Citadel) vs Furman (01/13/21)
	5		Jalen Slawson (Furman) vs UNCG (02/08/21)
	4		Hayden Koval (UNCG) vs ETSU (01/02/21)
	4		Messiah Jones (Wofford) vs UNCG (01/06/21)
	4		Hayden Koval (UNCG) at Samford (01/14/21)
	4		Stephen Clark (The Citadel) at ETSU (01/30/21)
	4		Hayden Koval (UNCG) at The Citadel (02/03/21)
	4		Jake Stephens (VMI) at Wofford (02/03/21)
	4		Stephen Clark (The Citadel) vs ETSU (02/10/21)
	4		Stephen Clark (The Citadel) vs VMI (02/20/21)
Turnovers	7		Storm Murphy (Wofford) vs UNCG (01/06/21)
	6		Cory Hightower (Western Carolina) at ETSU (12/30/20)
	6		Leon Ayers III (Mercer) at Furman (01/02/21)
	6		Ledarius Brewer (ETSU) at UNCG (01/02/21)
	6		Isaiah Miller (UNCG) vs Wofford (01/09/21)
	6		Trey Bonham (VMI) at UNCG (01/30/21)
	6		Jalen Slawson (Furman) at Western Carolina (01/30/21)
	6		David Sloan (ETSU) at Wofford (02/01/21)
	6		Mason Faulkner (Western Carolina) vs Chattanooga (02/03/21)
	6		Mike Bothwell (Furman) vs UNCG (02/08/21)
	6		Preston Parks (Samford) at Mercer (02/08/21)