

Southern Conference Men's Basketball

702 North Pine Street, Spartanburg, SC 29303 • 864-591-5100 • Fax: 864-591-3448
Phil Perry, Assistant Commissioner for Media Relations (MBK contact)



2017-18

#SoConHoops

facebook.com/SouthernConference

twitter.com/SoConSports

instagram.com/SouthernConference

2017-18 SoCON MEN'S BASKETBALL STANDINGS — (THROUGH GAMES JAN. 8, 2018)

	Conference					Overall					
	W-L	Pct.	H	A	ST	W-L	Pct.	H	A	N	ST
ETSU	3-0	1.000	0-0	3-0	W3	12-4	.750	6-1	6-3	0-0	W6
Furman	3-0	1.000	2-0	1-0	W3	12-4	.750	8-1	2-3	2-0	W3
UNCG	2-0	1.000	1-0	1-0	W2	11-4	.733	8-1	3-3	0-0	W3
Wofford	2-1	.667	2-0	0-1	W2	10-5	.667	7-1	2-4	1-0	W2
Western Carolina	2-1	.667	0-0	2-1	L1	6-9	.400	2-1	2-7	2-1	L1
Samford	2-1	.667	2-1	0-0	W1	6-10	.375	6-2	0-8	0-0	W1
Mercer	0-2	.000	0-1	0-1	L2	7-8	.467	5-1	1-5	1-2	L2
Chattanooga	0-3	.000	0-2	0-1	L3	6-10	.375	5-4	1-6	0-0	L4
VMI	0-3	.000	0-2	0-1	L3	5-9	.357	4-3	1-6	0-0	L4
The Citadel	0-3	.000	0-1	0-2	L3	5-10	.333	4-3	1-7	0-0	L4

UPCOMING SCHEDULE (ALL TIMES EASTERN)

Jan. 10 (Wednesday)

*Furman at Chattanooga, 7 p.m. ESPN3
*Mercer at Western Carolina, 7 p.m. ESPN3
Harvard at Wofford, 7 p.m. ESPN3

Jan. 11 (Thursday)

*Samford at The Citadel, 6 p.m. ESPN3
*UNCG at ETSU, 7 p.m. ESPN3

Jan. 13 (Saturday)

*Chattanooga at The Citadel, 1 p.m. ESPN3
*VMI at ETSU, 4 p.m. ESPN3
*Samford at Mercer, 4 p.m. ESPN3
*Furman at Wofford, 7 p.m. ESPN3
*UNCG at Western Carolina, 7:30 p.m. ESPN3

Jan. 15 (Monday)

*Chattanooga at Mercer, 7 p.m. Stadium
*VMI at Western Carolina, 7 p.m. ESPN3

Jan. 18 (Thursday)

*ETSU at Furman, 7 p.m. ESPN3
*The Citadel at UNCG, 7 p.m. ESPN3
*Mercer at VMI, 7 p.m. ESPN3
*Wofford at Samford, 8 p.m. ESPN3

Jan. 20 (Saturday)

*The Citadel at VMI, 1 p.m. Stadium
*Western Carolina at ETSU, 4 p.m. ESPN3
*Samford at Furman, 4:30 p.m. ESPN3
*Mercer at UNCG, 5 p.m. ESPN3
*Chattanooga at Wofford, 7 p.m. ESPN3

Jan. 24 (Wednesday)

*Mercer at ETSU, 7 p.m. ESPN3
*Furman at UNCG, 7 p.m. ESPN3
*Samford at Chattanooga, 7 p.m. ESPN3
*Wofford at VMI, 7 p.m. ESPN3

SoCON PLAYER OF THE WEEK

Peter Jurkin, Sr., C ETSU

Jurkin averaged 15.0 points and 6.5 rebounds in just 20.5 minutes per game as the Bucs improved to 12-4 overall and 3-0 in SoCon play with a pair of road wins over league opponents.

A 7-0 sixth-year senior out of Juba, South Sudan, Jurkin opened his week with 15 points, two rebounds and a blocked shot in ETSU's 90-72 win at Samford on Thursday. He was 5-for-6 from the floor and a perfect 5-for-5 from the free-throw line on the night.

At Chattanooga two days later, Jurkin again scored 15 points, this time adding 11 rebounds for his first career double-double. He blocked three shots and went 4-for-8 from the floor and 6-for-7 from the free-throw line as the Bucs rolled to their largest-ever road win over the Mocs, 85-66.

For the week, Jurkin was 9-for-14 from the floor (64.3 percent) and 11-for-12 from the free-throw line (91.7 percent).



CONFERENCE NEWS AND NOTES

• ETSU, Furman and UNCG, who tied for the Southern Conference regular-season title last season, are the lone remaining unbeaten teams in league play this year. That will change Thursday, as the Bucs and Spartans face off in Johnson City, Tennessee.

• Four SoCon teams appear in the CollegeInsider.com Mid-Major Top 25 for the second straight week, tied with the West Coast Conference for the most schools in the poll. ETSU (5) and Furman (6) each made huge jumps this week to move into the top 10, while Wofford (17) and UNCG (18) are both inside the top 20.

• With 14 league games in the books so far, just four have been decided by four points or fewer. The other 10 games were decided by an average of 22.5 points per game. Furman's average victory margin in its three SoCon games is 24.3 points per contest, an even more impressive number given that its last game was decided by just three points.

• ETSU has won six straight and 10 of its last 11 games, with the lone loss a 68-66 setback at No. 10 Xavier on Dec. 16. In that game, the Bucs led by 22 points midway through the second half. Facing a three-game road swing to open SoCon play, the Bucs won all three by large margins, dropping Mercer by 19, Samford by 18 and Chattanooga by 19.

• With its wins over The Citadel and Mercer last week, Furman has posted a 19-1 home record versus SoCon foes since the start of the 2015-16 season. The Paladins, who have won eight of nine overall, have also scored 100 points four times this season, their most games surpassing the century mark since 1978-79.

• Wofford has won seven of its last eight games, with its lone loss in that span a 71-67 setback at UNCG. The Terriers, who notably knocked off Georgia Tech and No. 5 North Carolina in their recent run, host Ivy League preseason favorite Harvard on Wednesday to close out their nonconference slate.

• UNCG has opened Southern Conference play 2-0 for the first time since the 2004-05 season. The Spartans have won seven of their last eight games overall.

• Samford guards Justin Coleman and Josh Sharkey are ranked No. 1 and No. 2 in the SoCon in assists this season. Coleman currently leads the conference in both assists (87) and assists per game (5.4), while Sharkey is ranked second in the league in both assists (64) and assists per outing (4.6).

• VMI opened its conference slate at home against Furman, followed by a road game at Wofford and a home game against UNCG. The Keydets visit ETSU on Saturday, meaning they face the top four SoCon teams by winning percentage to open league play.

• ETSU's Desonta Bradford and Chattanooga's Makinde London are the only two players in the league to rank in the top 10 in both scoring and rebounding this year. Bradford is sixth in the league in scoring (14.1 ppg) and 10th in rebounding (5.6 rpg), while London is seventh in scoring (13.5) and third in rebounding (7.5).

• Western Carolina's next win will move coach Larry Hunter into a tie for 12th in SoCon history in career victories with 187. He would share that mark with SoCon Hall of Famer Everett Case of NC State (1946-53).

CONFERENCE NEWS AND NOTES

Coaching milestones coming up

Three league coaches are approaching career win milestones. Mercer coach Bob Hoffman is nearing his 500th career victory, as he is currently 497-293 in his 24-year career. One hundred eighty-five of those wins have come at the helm for the Bears. Western Carolina coach Larry Hunter is also closing in on some historic wins. Two more wins would move him into sole possession of 12th in SoCon history with 188 victories in the league, while he needs five more to reach 700 overall for his career. He is 695-443 in 38 years on the sidelines. Finally, UNCG coach Wes Miller needs six wins to reach 100 for his career. He is 94-106 in seven seasons as a head coach.

Wofford's Magee among national leaders

Wofford's Fletcher Magee has scored in double figures in 60 consecutive contests, good for the second-longest active streak in NCAA Division I, according to research by STATS. Magee leads DI in made 3-pointers (69), 3-point field-goal percentage (55.2) and free-throw percentage (40-for-40) this season and is second in made 3s per game (4.60) and ninth in points per game (23.3).

Ten wins before the New Year

For the second consecutive year, three SoCon teams had 10 wins at the turn of the calendar. This season, ETSU, Furman and UNCG were each 10-4 after games of Dec. 31. In 2016-17, it was ETSU, Samford and Chattanooga each with at least 10 wins before the New Year. Prior to last year, the league hadn't had three teams reach double digits in wins prior to January in at least 20 seasons, according to available research.

Sharpshooting Bulldogs

The Citadel finished second in Division I with 397 made 3-pointers last season, a SoCon record. The Bulldogs are on pace for 369 3-pointers this season, which would be second in SoCon history. If it reaches that mark, The Citadel will have accomplished the top three 3-point totals in league history in the last three seasons, as it previously set the SoCon record with 363 in 2015-16.

The SoCon vs. the ACC

Wofford's 79-75 win over No. 5 North Carolina on Dec. 20 gave the SoCon three wins over Atlantic Coast Conference schools in a season for the first time since 2001-02. Also this year, Wofford has beaten Georgia Tech (63-60 on Dec. 6) and UNCG has beaten NC State (81-76 on Dec. 16).

Close encounters

Southern Conference teams are 8-6 this season in nonconference games that have been decided by one possession or have gone into overtime. League teams have gone 41-44 in those games since the start of the 2013-14 season.

One-possession games

Southern Conference teams played 90 league games during the 2016-17 regular season. Sixteen games (18 percent) were decided by one possession or went into overtime. Just three SoCon games out of 14 this season have been decided by one possession (21 percent).

- In 2016, the league had 21 of 90 (23 percent) conference games decided by one possession.
- In 2015, the league had 23 of 90 (26 percent) conference games decided by one possession.
- In 2014, the league had 17 of 88 (19 percent) conference games decided by one possession.

New faces

Two new head coaches joined the league in 2017-18. Bob Richey takes over at Furman after six seasons on the Paladin coaching staff, while Lamont Paris assumes the lead role at Chattanooga after spending the previous seven years as an assistant at Wisconsin.

Postseason experience

Four teams reached postseason play last season. ETSU won the SoCon Championship and the league's automatic bid to the NCAA tournament, where it fell in the first round to Florida. UNCG made its first NIT appearance since 2002, falling to Syracuse, while Furman and Samford participated in the Collegelinsider.com Tournament, with the Paladins reaching the semifinals.

Southern Conference Championship presented by General Shale

The 2018 Southern Conference Men's Basketball Championship presented by General Shale will take place March 2-5 at the U.S. Cellular Center in Asheville, North Carolina.

SoCon COACHING RECORDS

Coach, school	Career (yrs.)	School (yrs.)	SoCon (yrs.)
Duggar Baucom, The Citadel	178-212 (13)	27-53 (3)	14-43 (4)
Steve Forbes, ETSU	63-24 (3)	Same	31-8 (3)
Bob Richey, Furman	12-5 (1)	Same	3-0 (1)
Bob Hoffman, Mercer	497-293 (24)	185-138 (10)	29-27 (4)
Wes Miller, UNCG	94-106 (7)	Same	55-50 (7)
Scott Padgett, Samford	53-64 (4)	Same	20-37 (4)
Lamont Paris, Chattanooga	6-10 (1)	Same	0-3 (1)
Dan Earl, VMI	20-54 (3)	Same	7-32 (3)
Larry Hunter, Western Carolina	695-443 (38)	186-219 (13)	106-111 (13)
Mike Young, Wofford	259-231 (16)	Same	147-118 (16)

SoCon RECORD BOOK

Most victories at SoCon school

1. 447	Bob McKillop, DAV	1992-2014
2. 259	Mike Young, WOF	2002-present
3. 243	Mack McCarthy, UTC	1985-97
	Burton Shipley, MD	1923-47
5. 230	Bill Reinhart, GW	1935-42; 49-66
6. 226	Eddie Cameron, Duke	1928-42
	Bobby Cremins, APP, CofC	1975-81; 2006-12
8. 223	Lyles Alley, FUR	1945-49; 50-66
9. 213	Les Robinson, CIT, ETSU	1974-90
10. 205	Murray Greason, WF	1935-53
11. 194	Norman Shepard, UNC, DAV	1923-24; 37-49
12. 187	Everett Case, NCSU	1946-53
13. 186	Larry Hunter, WCU	2005-present
14. 176	Lefty Driesell, DAV	1960-69

Career 3-point percentage (min. 120 made)

Pct.	3FG-3FGA		
1. 49.3	223-452	Keith Jennings, ETSU	1989-91
2. 46.9	272-580	Fletcher Magee, WOF	2015-pr.
3. 45.2	126-279	Alan Puckett, CIT	1999-02
4. 45.1	123-273	D. Denzel-Dyson, SAM	2016-pr.
5. 45.0	146-324	Shawn Reid, FUT	1984-88
6. 44.7	159-356	Brandon Born, UTC	1991-95
7. 44.5	154-346	Derek Rucker, DAV	1985-88
8. 44.0	131-298	David Donerlson, WCU	1989-90
9. 43.5	244-561	Francis Alonso, UNCG	2015-pr.
10. 43.4	190-438	Peter Anderer, DAV	2000-03

Career 3-point field goals made

1. 414	Stephen Curry, DAV	2006-09
2. 396	Andrew Goudelock, CofC	2007-11
3. 358	Donald Sims, APP	2007-11
4. 312	Karl Cochran, WOF	2011-15
5. 299	Ian Chadwick, WOF	1997-01
6. 295	Zach Urbanus, CIT	2007-11
7. 278	Jake Robinson, WCU	2006-10
8. 273	Eric Webb, FUR	2004-07
9. 272	Fletcher Magee, WOF	2015-pr.
10. 270	D.J. Thompson, APP	2003-06

244 Francis Alonso, UNCG 2015-pr.

Career free-throw percentage (min. 200 made)

Pct.	FT-FTA		
1. 92.2	235-255	Fletcher Magee, WOF	2015-pr.
2. 89.3	358-401	Nik Cochran, DAV	2009-13
3. 89.2	545-611	Donald Sims, APP	2007-11
4. 88.9	281-316	Chad Copeland, UTC	1993-94
5. 87.6	479-857	Stephen Curry, DAV	2007-09
6. 86.9	239-275	Francis Alonso, UNCG	2015-pr.
7. 86.6	214-247	Johnny Mitchell, VMI	1967-69
8. 86.4	260-301	Greg White, MAR	1978-81
9. 86.1	490-569	Keith Jennings, ETSU	1988-91
10. 85.6	554-647	Greg Dennis, WCU	1979-82

Career assists

1. 983	Keith Jennings, ETSU	1988-91
2. 701	Greg White, MAR	1978-81
3. 668	Guilherme Da Luz, FUR	2000-03
4. 663	Jason Richards, DAV	2004-08
5. 647	Casey Rogers, WCU	1999-02
6. 646	Ali Ton, DAV	1995-98
7. 638	Tyson Patterson, APP	1996-00
8. 584	Courtney Eldridge, UNCG	1999-02
9. 542	Chris Alpert, DAV	1992-96
10. 538	Keegan Bell, UTC	2009-12

514 Christen Cunningham, SAM 2014-pr.

ACTIVE SoCON LEADERS

Points scored

1,620	Devin Sibley, Furman, Sr.
1,405	Fletcher Magee, Wofford, Jr.
1,283	Christen Cunningham, Samford, Sr.
1,239	Francis Alonso, UNCG, Jr.
1,033	Daniel Fowler, Furman, Sr.

Points scored per game

18.02	Ria'n Holland, Mercer, Sr.
17.56	Fletcher Magee, Wofford, Jr.
15.62	Demetrius Denzel-Dyson, Samford, Sr.
14.75	Francis Alonso, UNCG, Jr.
13.73	Devin Sibley, Furman, Sr.

Field-goal percentage (min. 240 made)

.585	Cameron Jackson, Wofford, Sr.
.580	Wyatt Walker, Samford, Jr.
.484	Demetrius Denzel-Dyson, Samford, Sr.
.479	Devin Sibley, Furman, Sr.
.476	Fletcher Magee, Wofford, Jr.

3-point field goals made

272	Fletcher Magee, Wofford, Jr.	(9)
244	Francis Alonso, UNCG, Jr.	
193	Devin Sibley, Furman, Sr.	
155	Geoff Beans, Furman, Sr.	
153	Matt Frierson, The Citadel, Jr.	
153	Marvin Smith, UNCG, Sr.	

3-point field-goal percentage (min. 120 made)

.469	Fletcher Magee, Wofford, Jr.	(2)
.451	Demetrius Denzel-Dyson, Samford, Sr.	(4)
.435	Francis Alonso, UNCG, Jr.	(9)
.395	Devin Sibley, Furman, Sr.	
.394	Jordan Strawberry, Mercer, Sr.	

Free-throw percentage (min. 110 made)

.922	Fletcher Magee, Wofford, Jr.	(1)
.869	Francis Alonso, UNCG, Jr.	(6)
.850	Demetre Rivers, Mercer, Sr.	
.840	Jordan Strawberry, Mercer, Sr.	
.836	Ria'n Holland, Mercer, Sr.	

Rebounds

705	Stephon Jelks, Mercer, Sr.
531	Wyatt Walker, Samford, Jr.
464	Daniel Fowler, Furman, Sr.
457	Marvin Smith, UNCG, Sr.
447	Matt Rafferty, Furman, Jr.

Rebounds per game (min. 280 rebounds)

7.81	Wyatt Walker, Samford, Jr.
7.57	James Dickey, UNCG, So.
6.77	Matt Rafferty, Furman, Jr.
6.29	Stephon Jelks, Mercer, Sr.
5.39	Marc Gosselin, Western Carolina, Jr.

Blocked shots

110	Zane Najdawi, The Citadel, Jr.
90	Fred Iruafemi, VMI, Sr.
74	James Dickey, UNCG, So.
65	Cameron Jackson, Wofford, Sr.
61	Peter Jurkin, ETSU, Sr.

Steals

134	Daniel Fowler, Furman, Sr.
112	Desonta Bradford, ETSU, Sr.
109	John Davis, Furman, Sr.
108	Christen Cunningham, Samford, Sr.
96	Devin Peterson, Western Carolina, Sr.

Assists

514	Christen Cunningham, Samford, Sr.
385	Jordan Strawberry, Mercer, Sr.
314	Daniel Fowler, Furman, Sr.
285	Desonta Bradford, ETSU, Sr.
238	Devin Peterson, Western Carolina, Sr.

Assists per game (min. 150 assists)

4.67	Christen Cunningham, Samford, Sr.
4.28	Josh Sharkey, Samford, So.
3.38	Jordan Strawberry, Mercer, Sr.
3.25	Frankie Johnson, The Citadel, So.
2.99	Demetrius Troy, UNCG, Jr.

(Number in parentheses indicates SoCon career rank)

TRIPLE THREATS

Four of the most accurate and prolific 3-point shooters in SoCon history are active in the league this season, and two of them are just juniors – Wofford's Fletcher Magee and UNCG's Francis Alonso. Mercer senior Ria'n Holland, who is in his second season in the SoCon, is also on pace to make his mark in the league record book, and Samford senior Demetrius Denzel-Dyson, also in his second year of action in the league, just entered the top 10 in career 3-point percentage in the SoCon.

• Magee currently leads NCAA Division I with 69 made 3-pointers and is second with 4.60 per game. Alonso's 57 3s are good for ninth, while his 3.80 per game are good for eighth.

• Magee's 3-point percentage is 55.2 this season (leads DI), which would be good for second in a single season in SoCon history behind SoCon Hall of Famer Keith Jennings of ETSU if he maintains his current pace. Holland, currently third in DI with a 53.4 3-point percentage, is on pace to rank fourth in a season in SoCon history, should Magee also maintain his pace.

Single-season 3-point percentage, SoCon history
 59.2 Keith Jennings, ETSU 1990-91
 54.2 Quentin Moore, Western Carolina 1983-84
 52.7 Joe Stafford, Western Carolina 1995-96

• Magee is second in SoCon annals with a career 3-point percentage of 46.9, while Denzel-Dyson's four makes vs. Western Carolina on Saturday pushed him past the threshold for inclusion and put him fourth all-time at 45.1 percent (see chart on previous page). UNCG's Alonso is ninth in league lore at 43.5 percent.

• Magee has 272 career 3s, good for ninth in SoCon history (see chart on previous page). Alonso (244) is on pace to move into the top 10 later this season.

• If Magee were to continue his current pace of 4.60 made 3s per game this season, he would finish the year with at least 350 for his career, putting him fourth in league annals behind Davidson's Stephen Curry (414), College of Charleston's Andrew Goudelock (396) and Appalachian State's Donald Sims (358). At 3.80 per game, Alonso is on pace to finish the season with at least 308, putting him just behind Wofford's Karl Cochran, who is currently fourth at 312.

• With at least 17 Wofford games left on the schedule, Magee is on pace to finish with at least 147 3-pointers this season, a total that would trail only Curry's NCAA-record 162 in 2007-08 in SoCon history. If Magee were to finish at 147, that would be good for a tie fifth in NCAA DI single-season history.

Single-season 3-pointers, SoCon history
 162 Stephen Curry, Davidson 2007-08
 135 Stephen McDowell, Chattanooga 2008-09
 131 Andrew Goudelock, Col. of Charleston 2010-11
 130 Keith Veney, Marshall 1996-97
 130 Stephen Curry, Davidson 2008-09

Single-season 3-pointers, NCAA DI history
 162 Stephen Curry, Davidson 2007-08
 158 Darrin Fitzgerald, Butler 1986-87
 155 Akeem Richmond, East Carolina 2013-14
 152 Freddie Banks, UNLV 1986-87
 147 Three players tied

SoCON PLAYERS OF THE WEEK

Nov. 14.....	Ria'n Holland, Sr., G, Mercer
Nov. 21.....	Fletcher Magee, Jr., G, Wofford
Nov. 28.....	Devin Sibley, Sr., G, Furman
Dec. 5.....	Francis Alonso, Jr., G, UNCG
Dec. 12.....	Fletcher Magee, Jr., G, Wofford
Dec. 19.....	Marvin Smith, Sr., F, UNCG
Jan. 2.....	Cameron Jackson, Jr., F, Wofford
Jan. 9.....	Peter Jurkin, Sr., C, ETSU
Jan. 16.....	
Jan. 23.....	
Jan. 30.....	
Feb. 6.....	
Feb. 13.....	
Feb. 20.....	
Feb. 27.....	

SoCON PLAYERS OF THE MONTH

November.....	Fletcher Magee, Jr., G, Wofford
December.....	Fletcher Magee, Jr., G, Wofford
January.....	
February.....	

Preseason predictions

The Mercer Bears were the preseason favorites to win the league in balloting of the SoCon's 10 head coaches, while Furman was the media's pick to win the conference in 2017-18. The Paladins' Devin Sibley, the defending SoCon Player of the Year, was the preseason selection to win that award again in 2017-18.

Preseason Player of the Year

Devin Sibley, Sr., G, Furman

Preseason All-Southern Conference Team

Preston Parks, So., G, The Citadel
 Desonta Bradford, Sr., G, ETSU
 Daniel Fowler, Sr., G, Furman
 Devin Sibley, Sr., G, Furman
 Ria'n Holland, Sr., G, Mercer
 Francis Alonso, Jr., G, UNCG
 Demetrius Denzel-Dyson, Sr., F, Samford
 Wyatt Walker, Jr., C, Samford
 Cameron Jackson, Jr., F, Wofford
 Fletcher Magee, Jr., G, Wofford

Coaches poll	Media poll
Team (1st)	Team (1st)
1. Mercer (4)	1. Furman (8)
2. Samford (3)	2. Samford (4)
3. Furman (1)	3. UNCG (4)
4. ETSU (2)	4. ETSU (4)
5. UNCG	5. Wofford (2)
6. Wofford	6. Mercer (2)
7. The Citadel	7. Chattanooga
Chattanooga	8. The Citadel
9. Western Carolina	9. Western Carolina
10. VMI	10. VMI

SoCon Specialty Stats Leaders

30-point games	Ovr.	SoCon
Francis Alonso, UNCG.....	3	0
Devin Sibley, FUR.....	8	1
Fletcher Magee, WOF.....	3	0
Ria'n Holland, MER.....	2	0

20-point games	Ovr.	SoCon
Fletcher Magee, WOF.....	11	2
Devin Sibley, FUR.....	8	1
Ria'n Holland, MER.....	6	0
Francis Alonso, UNCG.....	5	1
Makinde London, UTC.....	5	1
Demetrius Denzel-Dyson, SAM.....	4	1
Desonta Bradford, ETSU.....	3	0
Bubba Parham, VMI.....	3	1
Jalan McCloud, ETSU.....	2	1
John Davis III, FUR.....	2	0
Justin Coleman, SAM.....	2	1
Alex Thompson, SAM.....	2	0
Randy Chatman, UTC.....	2	0
Austin Vereen, VMI.....	2	0
Mike Amius, WCU.....	2	1
Hayden Brown, CIT.....	1	0
Matt Frierson, CIT.....	1	0
Zane Najdawi, CIT.....	1	0
Preston Parks, CIT.....	1	0
Tariq Simmons, CIT.....	1	0
Quayson Williams, CIT.....	1	0
Bo Hodges, ETSU.....	1	0
Devontavius Payne, ETSU.....	1	0
Daniel Fowler, FUR.....	1	1
Jordan Lyons, FUR.....	1	1
Matt Rafferty, FUR.....	1	0
Stephon Jelks, MER.....	1	0
Desmond Ringer, MER.....	1	1
Demetre Rivers, MER.....	1	0
Jordan Strawberry, MER.....	1	0
Nat Dixon, UTC.....	1	1
Matt Halvorsen, WCU.....	1	1
Deriece Parks, WCU.....	1	0
Devin Peterson, WCU.....	1	0
Marcus Thomas, WCU.....	1	0
Nathan Hoover, WOF.....	1	1
Cameron Jackson, WOF.....	1	0

10-rebound games	Ovr.	SoCon
Matt Rafferty, FUR.....	5	1
James Dickey, UNCG.....	4	0
David Burrell, ETSU.....	3	0
Stephon Jelks, MER.....	3	0
Marc Gosselin, WCU.....	3	1
Cameron Jackson, WOF.....	3	1
Desonta Bradford, ETSU.....	2	0
Peter Jurkin, ETSU.....	2	1
Devin Sibley, FUR.....	2	1
Makinde London, UTC.....	2	0
Derek Webster Jr., CIT.....	1	0
Mladen Armus, ETSU.....	1	0
Jalen Williams, FUR.....	1	0
Desmond Ringer, MER.....	1	1
Jordan Strawberry, MER.....	1	0
Kyrin Galloway, UNCG.....	1	0
Jordy Kuiper, UNCG.....	1	0
Marvin Smith, UNCG.....	1	0
Eric Adams, SAM.....	1	0
Demetrius Denzel-Dyson, SAM.....	1	0
James Lewis Jr., UTC.....	1	0
Tyler Creammer, VMI.....	1	0
Keve Aluma, WOF.....	1	0

Double-doubles	Ovr.	SoCon
Matt Rafferty, FUR.....	4	1
Desonta Bradford, ETSU.....	2	0
Devin Sibley, FUR.....	2	1
Stephon Jelks, MER.....	2	0
Marc Gosselin, WCU.....	2	0
Cameron Jackson, WOF.....	2	1
Derek Webster Jr., CIT.....	1	0
David Burrell, ETSU.....	1	0
Peter Jurkin, ETSU.....	1	1
Desmond Ringer, MER.....	1	1
James Dickey, UNCG.....	1	0
Marvin Smith, UNCG.....	1	0
Eric Adams, SAM.....	1	0
Justin Coleman, SAM.....	1	0
Demetrius Denzel-Dyson, SAM.....	1	0
Rodney Chatman, UTC.....	1	0
James Lewis Jr., UTC.....	1	0
Makinde London, UTC.....	1	0
Tyler Creammer, VMI.....	1	0

10+ assists	Ovr.	SoCon
Rodney Chatman, UTC.....	1	0
Justin Coleman, SAM.....	1	0

MID-MAJOR TOP 25

The Southern Conference has four teams ranked in the Colleg Insider.com Mid-Major Top 25 this week, tied for the most with the West Coast Conference. ETSU and Furman moved into the top 10 this week, each making huge jumps. The Bucs leapt 11 spots to No. 5, while Furman is up five spots to No. 6. Wofford and UNCG are also in the top 20, at Nos. 17 and 18, respectively.

Colleg Insider.com Mid-Major Top 25				
Rank	School (1st-place votes)	Record	Points	Previous
1.	Gonzaga (27)	14-3	771	1
2.	Saint Mary's (4)	15-2	748	2
3.	New Mexico State	13-3	668	5
4.	Louisiana	14-3	647	8
5.	ETSU	12-4	558	16
6.	Furman	12-4	551	11
7.	South Dakota State	14-5	546	15
8.	BYU	13-4	544	6
9.	Missouri State	13-4	482	9
10.	Charleston	11-5	423	3
11.	Stephen F. Austin	13-3	418	12
12.	Loyola Chicago	12-4	400	7
13.	Towson	12-5	378	14
14.	South Dakota	14-5	345	10
15.	UC Santa Barbara	12-4	272	13
16.	UT Arlington	11-6	249	17
17.	Wofford	10-5	245	18
18.	UNCG	11-4	242	20
19.	San Diego	12-4	218	19
20.	Murray State	12-3	217	24
21.	Vermont	11-5	191	NR
22.	Georgia Southern	12-5	145	23
23.	Albany	12-5	134	4
24.	Northern Kentucky	11-5	122	NR
25.	Buffalo	10-5	76	NR

DECEMBER TO REMEMBER

It was a December to remember for the SoCon, which proved it can be a force on the national stage with a few big wins and several more near upsets. A time line of significant performances:

Dec. 2: Mercer takes Memphis to double overtime on the road before succumbing, 83-81. Jordan Strawberry's 3-point attempt at the buzzer goes long for the Bears.

Dec. 5: Samford, decimated by injuries this season, also flirts with knocking off the Tigers, falling 65-64 in Memphis. The Bulldogs hold a 64-60 lead with 18 seconds to go but see Memphis get a layup with 11 seconds left and a three-point play with 2.5 ticks left to steal the win.

Dec. 6: Wofford's Fletcher Magee hits a step-back 3-pointer with 1.9 seconds left to cap a 36-point effort as the Terriers down Georgia Tech, 63-60, for their first signature win in Jerry Richardson Indoor Stadium.

Dec. 16: UNCG picks up its first-ever win over NC State and just its third over an ACC opponent as the Spartans get 17 points from Francis Alonso and a double-double from Marvin Smith in an 81-76 win in Raleigh.

Dec. 16: That same day, ETSU has No. 10 Xavier on the ropes, leading by 22 early in the second half before seeing the Musketeers rally for the 68-66 win.

Dec. 19: Mercer nearly pulls off a miraculous comeback against Alabama, rallying from an eight-point deficit with 27 seconds left to put up what would have been a game-winning 3-pointer at the buzzer. Ria'n Holland's attempt is off the mark as the Crimson Tide escape, 80-79.

Dec. 20: Wofford picks up what might be the biggest upset of the season nationally, shocking No. 5 North Carolina, 79-75. The Terriers never trail in the second half and get 27 points from Fletcher Magee.

Dec. 20: At the same time Wofford is dropping UNC, Furman is putting a scare into No. 21 Tennessee, as the squads are tied at 61 in the final minute before the Vols finish the game on a 5-0 run. Devin Sibley has 22 points but is the only Paladin in double digits.

THE SoCON vs. RANKED TEAMS

Wofford's 79-75 win over No. 5 North Carolina on Dec. 20 was its first ever over a ranked opponent and the SoCon's first over a top-25 team since College of Charleston beat No. 21 Baylor on Nov. 24, 2012, by a score of 63-59. It was the league's first win over a top-five opponent since CofC beat No. 3 North Carolina on Dec. 5, 1998.

Southern Conference ranked wins since 1997-98				
SoCon	Opp.	Score	Date	
Wofford	#5 North Carolina	79-75	12/20/17	
Col. of Charleston	#21 Baylor	63-59	11/24/12	
Davidson	#12 Kansas	80-74	12/19/11	
Col. of Charleston	#9 North Carolina	82-79 (OT)	1/4/10	
#23 Davidson	#24 Gonzaga	82-76	3/21/08	
#23 Davidson	#8 Georgetown	74-70	3/23/08	
#23 Davidson	#6 Wisconsin	73-56	3/28/08	
Col. of Charleston	#3 North Carolina	66-64	12/5/98	

SoCON vs. OTHER CONFERENCES

America East (1-1)

11/24 Furman 78, New Hampshire 64
(Nashville, Tenn.)
12/2 UMBC 98, The Citadel 72

American Athletic (0-4)

11/10 UCF 88, Mercer 79
11/13 #12 Cincinnati 102, Western Carolina 51
12/2 Memphis 83, Mercer 81 (2OT)
12/5 Memphis 65, Samford 64

Atlantic 10 (1-5)

11/14 Duquesne 77, VMI 61
11/21 Massachusetts 85, Western Carolina 76
11/29 ETSU 82, Fordham 77
12/5 Davidson 74, VMI 51
12/17 La Salle 95, Mercer 85
12/22 VCU 75, VMI 65

Atlantic Coast (3-9)

11/10 Virginia 60, UNCG 48
11/10 NC State 102, VMI 67
11/10 Clemson 85, Western Carolina 57
11/12 Virginia Tech 132, The Citadel 93
11/20 #1 Duke 92, Furman 63
11/24 Wake Forest 81, UNCG 75
11/24 Florida State 113, The Citadel 78
12/6 #11 North Carolina 104, Western Carolina 61
12/6 Wofford 63, Georgia Tech 60
12/9 Clemson 81, Samford 59
12/16 UNCG 81, NC State 76
12/20 Wofford 79, #5 North Carolina 75

Atlantic Sun (2-1)

11/19 Wofford 86, North Florida 83
12/21 Kennesaw State 71, Samford 66
12/28 Mercer 89, Kennesaw State 56

Big 12 (0-1)

11/22 Texas Tech 79, Wofford 56

Big East (0-2)

11/18 Butler 82, Furman 65
12/16 #10 Xavier 68, ETSU 66

Big South (10-7)

11/17 Mercer 63, Liberty 48
11/18 VMI 78, Presbyterian 58
11/18 The Citadel 79, High Point 77
11/21 UNCG 71, Longwood 40
11/26 UNC Asheville 85, Wofford 65
11/28 Presbyterian 74, UNCG 72
11/28 VMI 76, Charleston Southern 68
11/29 Winthrop 93, Furman 74
12/2 UNCG 75, Liberty 73 (3OT)
12/2 Radford 63, VMI 50
12/5 Furman 83, UNC Asheville 72
12/9 VMI 81, Longwood 70
12/14 Campbell 87, The Citadel 77
12/17 Wofford 70, High Point 57
(Asheville, N.C.)
12/17 Western Carolina 76, UNC Asheville 72
(Asheville, N.C.)
12/19 UNC Asheville 67, UNCG 60
12/19 High Point 72, Western Carolina 61

Big Ten (0-2)

11/19 #14 Minnesota 92, Western Carolina 64
12/19 Ohio State 94, The Citadel 65

Colonial (8-1)

11/14 Furman 76, Elon 67
11/18 Mercer 78, Drexel 59
(Lynchburg, Va.)
11/20 UNCG 79, Delaware 66
11/25 Furman 78, Northeastern 67
(Nashville, Tenn.)
11/30 College of Charleston 69, Western Carolina 60
12/5 The Citadel 84, James Madison 82
12/7 UNCG 75, Elon 44
12/13 UNCG 71, UNCW 58
12/17 Furman 90, UNCW 84

Conference USA (1-2)

11/13 UAB 89, Chattanooga 47
12/5 Marshall 70, Chattanooga 66
12/10 Chattanooga 64, Charlotte 50

Horizon (2-1)

11/10 Northern Kentucky 81, ETSU 63
12/6 ETSU 84, Northern Kentucky 71
12/19 ETSU 81, Detroit Mercy 73

Ivy (0-0)

1/10 Harvard at Wofford, 7 p.m.

Metro Atlantic (0-1)

12/1 Marist 100, The Citadel 91

Mid-American (0-1)

11/28 Akron 75, Chattanooga 70

Mid-Eastern Athletic (4-1)

11/13 ETSU 76, Savannah State 61
11/15 North Carolina A&T 92, The Citadel 73
11/20 ETSU 81, Delaware State 57
12/9 Furman 101, South Carolina State 72
12/9 Mercer 82, Florida A&M 64

Missouri Valley (0-2)

11/19 Loyola Chicago 88, Samford 67
11/21 Valparaiso 88, Samford 67

Mountain West (0-1)

11/10 Wyoming 84, Chattanooga 65

Non-Division I (22-0)

11/10 The Citadel 109, Oglethorpe 73
11/10 Furman 101, Bob Jones 48
11/12 Mercer 110, Toccoa Falls 43
11/12 Wofford 103, Washington & Lee 66
11/15 UNCG 82, North Carolina Wesleyan 48
(Fleming Gymnasium)
11/15 Western Carolina 76, Hiwassee 57
11/16 Chattanooga 94, Hiwassee 46
11/17 UNCG 95, Ferrum 43
(at Fleming Gymnasium)
11/18 Wofford 96, Bob Jones 65
11/21 The Citadel 116, Trinity Baptist 66
11/21 VMI 81, Ohio Valley 66
11/25 Chattanooga 95, Tennessee Wesleyan 60
11/26 Mercer 90, Hiwassee 53
12/9 Wofford 104, Johnson & Wales 45
12/10 ETSU 94, Hiwassee 48
12/14 Furman 103, Montreat 47
12/14 VMI 90, Southern Wesleyan 52
12/15 Samford 98, Thomas University 51
12/16 The Citadel 110, Point 66
12/18 Samford 99, Asbury 70
12/21 UNCG 85, Southeastern 67
12/28 ETSU 84, Tusculum 65
1/25 Southern Wesleyan at Western Carolina, 7 p.m.

Ohio Valley (3-3)

11/21 Jacksonville State 77, Chattanooga 75 (OT)
12/2 Furman 64, Tennessee Tech 50
12/2 Chattanooga 66, UT Martin 63
12/3 Jacksonville State 89, Samford 58
12/17 Tennessee Tech 82, Chattanooga 76
12/21 Chattanooga 70, Jacksonville State 67

Pac-12 (0-2)

11/16 California 79, Wofford 65
11/19 Colorado 79, Mercer 70
(Lynchburg, Va.)

Patriot (0-1)

11/25 American 69, VMI 64

America East.....	1-1
American Athletic.....	0-4
Atlantic 10.....	1-5
Atlantic Coast.....	3-9
Atlantic Sun.....	2-1
Big 12.....	0-1
Big East.....	0-2
Big South.....	10-7
Big Ten.....	0-2
Colonial.....	8-1
Conference USA.....	1-2
Horizon.....	2-1
Ivy.....	0-0
Metro Atlantic.....	0-1
Mid-American.....	0-1
Mid-Eastern Athletic.....	4-1
Missouri Valley.....	0-2
Mountain West.....	0-1
Non-Division I.....	22-0
Ohio Valley.....	3-3
Pac-12.....	0-2
Patriot.....	0-1
Southeastern.....	0-7
Southland.....	0-1
Southwestern Athletic.....	5-0
Summit.....	1-0
Sun Belt.....	3-3
Total.....	66-59
Home.....	48-11
Away.....	12-45
Neutral.....	6-3
vs. Top 25.....	1-6

Southeastern (0-7)

11/10 South Carolina 73, Wofford 52
11/10 Arkansas 95, Samford 56
11/16 LSU 105, Samford 86
11/17 #7 Kentucky 78, ETSU 61
11/29 Tennessee 84, Mercer 60
12/19 Alabama 80, Mercer 79
(Huntsville, Ala.)
12/20 #21 Tennessee 66, Furman 61

Southland (0-1)

11/24 Southeastern Louisiana 77, Samford 71

Southwestern Athletic (5-0)

11/13 Samford 87, Alabama A&M 68
11/14 Mercer 86, Jackson State 58
11/20 Chattanooga 67, Alabama State 50
11/25 Western Carolina 82, Alabama A&M 72
(Niagara University, N.Y.)
11/26 Samford 83, Mississippi Valley State 70

Summit (1-0)

11/25 ETSU 83, Fort Wayne 73


Sun Belt (3-3)

11/22 Troy 73, ETSU 65
11/24 UT Arlington 89, Western Carolina 65
(Niagara University, N.Y.)
11/29 Wofford 87, Coastal Carolina 81
12/4 Western Carolina 72, Appalachian State 71
12/22 ETSU 79, Georgia Southern 59
12/23 Georgia State 71, Chattanooga 48

Home teams underlined

All times Eastern

2017-18 SoCon BASKETBALL SCHEDULES




The Citadel

(5-10, 0-3 SoCon)

N10	OGLETHORPE# (SDN)	W, 109-73
N12	at Virginia Tech (ACC Network Extra)	L, 93-132
N15	at North Carolina A&T (Lock TV)	L, 73-92
N18	at High Point (Big South Network)	W, 79-77
N21	TRINITY BAPTIST# (SDN)	W, 116-66
N24	at Florida State# (ACC Network Extra)	L, 78-113
D1	MARIST% (ESPN3)	L, 91-100
D2	UMBC% (ESPN3)	L, 72-98
D5	JAMES MADISON (ESPN3)	W, 84-82
D14	at Campbell (Big South Network)	L, 77-87
D16	POINT (SDN)	W, 110-66
D19	at Ohio State (Big Ten Network)	L, 65-94
D30	*WESTERN CAROLINA (ESPN3)	L, 79-81
J4	*at Furman (ESPN3)	L, 67-107
J6	*at Wofford (ESPN3)	L, 92-109
J11	*SAMFORD (ESPN3)	6 p.m.
J13	*CHATTANOOGA (ESPN3)	1 p.m.
J18	*at UNCG (ESPN3)	7 p.m.
J20	*at VMI (Stadium)	1 p.m.
J27	*at Mercer (ESPN3)	4 p.m.
J29	*ETSU (ESPN3)	6 p.m.
F1	*WOFFORD (ESPN3)	6 p.m.
F3	*FURMAN (ESPN3)	1 p.m.
F8	*at Chattanooga (ESPN3)	7 p.m.
F10	*at Samford (ESPN3)	8 p.m.
F15	*UNCG (ESPN3)	6 p.m.
F17	*VMI (ESPN3)	1 p.m.
F20	*at ETSU (ESPN3)	7 p.m.
F23	*MERCER (ESPN3)	6 p.m.
F25	*at Western Carolina (ESPN3)	2 p.m.
M2-5	at SoCon Championship (Asheville, N.C.)	

* - Southern Conference game
- Jamaica Classic (campus sites)
% - The Bulldog Bash (Charleston, S.C.)




ETSU

(12-4, 3-0 SoCon)

N10	at Northern Kentucky (ESPN3)	L, 63-81
N13	at Savannah State	W, 76-61
N17	at No. 7 Kentucky# (SEC Network)	L, 61-78
N20	DELAWARE STATE# (ESPN3)	W, 81-57
N22	TROY# (ESPN3)	L, 65-73
N25	FORT WAYNE# (ESPN3)	W, 83-73
N29	at Fordham (A-10 Network)	W, 82-77
D6	NORTHERN KENTUCKY (ESPN3)	W, 84-71
D10	HIWASSEE (ESPN3)	W, 94-48
D16	at No. 10 Xavier (Fox Regional)	L, 66-68
D19	at Detroit Mercy (ESPN3)	W, 81-73
D22	GEORGIA SOUTHERN (ESPN3)	W, 79-59
D28	TUSCULUM (ESPN3)	W, 84-65
D31	*at Mercer (ESPN3)	W, 74-55
J4	*at Samford (ESPN3)	W, 90-72
J6	*at Chattanooga (ESPN3)	W, 85-66
J11	*UNCG (ESPN3)	7 p.m.
J13	*VMI (ESPN3)	4 p.m.
J18	*at Furman (ESPN3)	7 p.m.
J20	*WESTERN CAROLINA (ESPN3)	4 p.m.
J24	*MERCER (ESPN3)	7 p.m.
J27	*at Wofford (ESPN3)	7 p.m.
J29	*at The Citadel (ESPN3)	6 p.m.
F1	*SAMFORD (ESPN3)	7 p.m.
F3	*CHATTANOOGA (ESPN3)	4 p.m.
F10	*at VMI (ESPN3)	1 p.m.
F12	*at UNCG (ESPN3)	7 p.m.
F17	*at Western Carolina (ESPN3)	2 p.m.
F20	*THE CITADEL (ESPN3)	7 p.m.
F23	*WOFFORD (ESPN3)	7 p.m.
F25	*FURMAN (ESPN3)	2 p.m.
M2-5	at SoCon Championship (Asheville, N.C.)	

* - Southern Conference game
- Adolph Rupp Classic (campus sites)



Furman

(12-4, 3-0 SoCon)

N10	BOB JONES (SDN)	W, 101-48
N14	ELON (ESPN3)	W, 76-67
N18	at Butler# (Fox Sports 2)	L, 65-82
N20	at No. 1 Duke# (ACC Network Extra)	L, 63-92
N24	vs. New Hampshire^	W, 78-64
N25	vs. Northeastern^	W, 78-67
N29	WINTHROP (ESPN3)	L, 74-93
D2	TENNESSEE TECH (ESPN3)	W, 64-50
D5	UNC ASHEVILLE (ESPN3)	W, 83-72
D9	SOUTH CAROLINA STATE (ESPN3)	W, 101-72
D14	MONTREAT (ESPN3)	W, 103-47
D17	at UNCW (CAA.TV)	W, 90-84
D20	at No. 21 Tennessee (SEC Network)	L, 61-66
D30	*at VMI (ESPN3)	W, 87-57
J4	*THE CITADEL (ESPN3)	W, 107-67
J6	*MERCER (ESPN3)	W, 74-71
J10	*at Chattanooga (ESPN3)	7 p.m.
J13	*at Wofford (ESPN3)	7 p.m.
J18	*ETSU (ESPN3)	7 p.m.
J20	*SAMFORD (ESPN3)	4:30 p.m.
J24	*at UNCG (ESPN3)	7 p.m.
J27	*WESTERN CAROLINA (ESPN3)	4 p.m.
F1	*at Mercer (ESPN3)	7:30 p.m.
F3	*at The Citadel (ESPN3)	1 p.m.
F7	*UNCG (ESPN3)	7 p.m.
F10	*WOFFORD (ESPN3)	4:30 p.m.
F15	*CHATTANOOGA (ESPN3)	7 p.m.
F17	*at Samford (ESPN3)	2 p.m.
F20	*VMI (ESPN3)	7 p.m.
F23	*at Western Carolina (ESPN3)	7 p.m.
F25	*at ETSU (ESPN3)	2 p.m.
M2-5	at SoCon Championship (Asheville, N.C.)	

* - Southern Conference game
PK80-Phil Knight Invitational (campus sites)
^ PK80-Phil Knight Invitational (Nashville, Tenn.)




Mercer

(7-8, 0-2 SoCon)

N10	at UCF (ESPN3)	L, 79-88
N12	TOCCOA FALLS (ESPN3)	W, 110-43
N14	JACKSON STATE (ESPN3)	W, 86-58
N17	at Liberty# (FloHoops.com)	W, 63-48
N18	vs. Drexel# (FloHoops.com)	W, 78-59
N19	vs. Colorado# (FloHoops.com)	L, 70-79
N26	HIWASSEE (ESPN3)	W, 90-53
N29	at Tennessee (SEC Network+)	L, 60-84
D2	at Memphis (ESPN3)	L, 81-83 (2OT)
D9	FLORIDA A&M (ESPN3)	W, 82-64
D17	at La Salle (A-10 Network)	L, 85-95
D19	vs. Alabama^ (SEC Network)	L, 79-80
D28	KENNESAW STATE (ESPN3)	W, 89-56
D31	*ETSU (ESPN3)	L, 55-74
J6	*at Furman (ESPN3)	L, 71-74
J10	*at Western Carolina (ESPN3)	7 p.m.
J13	*SAMFORD (ESPN3)	4 p.m.
J15	*CHATTANOOGA (Stadium)	7 p.m.
J18	*at VMI (ESPN3)	7 p.m.
J20	*at UNCG (ESPN3)	5 p.m.
J24	*at ETSU (ESPN3)	7 p.m.
J27	*THE CITADEL (ESPN3)	4 p.m.
F1	*FURMAN (ESPN3)	7:30 p.m.
F3	*WOFFORD (ESPN3)	4:40 p.m.
F10	*at Chattanooga (ESPN3)	5 p.m.
F12	*at Samford (ESPN3)	8 p.m.
F15	*VMI (ESPN3)	7 p.m.
F17	*UNCG (ESPN3)	4 p.m.
F20	*WESTERN CAROLINA (ESPN3)	7 p.m.
F23	*at The Citadel (ESPN3)	6 p.m.
F25	*at Wofford (ESPN3)	7 p.m.
M2-5	at SoCon Championship (Asheville, N.C.)	

* - Southern Conference game
- U.S. Virgin Islands Paradise Jam (Lynchburg, Va.)
^ - Huntsville, Ala.




UNCG

(11-4, 2-0 SoCon)

N10	at Virginia (ACC Network Extra)	L, 48-60
N15	NORTH CAROLINA WESLEYAN#& (SDN)	W, 82-48
N17	FERRUM#&, (SDN)	W, 95-43
N20	DELAWARE# (ESPN3)	W, 79-66
N21	LONGWOOD# (ESPN3)	W, 71-40
N24	at Wake Forest (ACC Network Extra)	L, 75-81
N28	at Presbyterian (Big South Network)	L, 72-74
D2	at Liberty (ESPN3/Big South Network)	W, 76-75 (3OT)
D7	ELON (ESPN3)	W, 75-44
D13	UNCW (ESPN3)	W, 71-58
D16	at NC State (Fox Sports South)	W, 81-76
D19	UNC ASHEVILLE (ESPN3)	L, 60-67
D21	SOUTHEASTERN& (SDN)	W, 85-67
D30	*WOFFORD (ESPN3)	W, 71-67
J6	*at VMI (ESPN3)	W, 63-61
J11	*at ETSU (ESPN3)	7 p.m.
J13	*at Western Carolina (ESPN3)	7:30 p.m.
J18	*THE CITADEL (ESPN3)	7 p.m.
J20	*MERCER (ESPN3)	5 p.m.
J24	*FURMAN (ESPN3)	7 p.m.
J27	*at Samford (ESPN3)	8 p.m.
J29	*at Chattanooga (ESPN3)	7 p.m.
F1	*VMI (ESPN3)	7 p.m.
F7	*at Furman (ESPN3)	7 p.m.
F10	*WESTERN CAROLINA& (ESPN3)	5 p.m.
F12	*ETSU (ESPN3)	7 p.m.
F15	*at The Citadel (ESPN3)	6 p.m.
F17	*at Mercer (ESPN3)	4 p.m.
F20	*at Wofford (ESPN3)	7 p.m.
F23	*CHATTANOOGA (ESPN3)	7 p.m.
F25	*SAMFORD (Stadium)	4 p.m.
M2-5	at SoCon Championship (Asheville, N.C.)	

* - Southern Conference game
- UNCG Showcase (Greensboro, N.C.)
& - Fleming Gymnasium



Samford

(6-10, 2-1 SoCon)

N10	at Arkansas (SEC Network Plus)	L, 56-95
N13	ALABAMA A&M (SDN)	W, 87-68
N16	at LSU (SEC Network Plus)	L, 86-105
N19	at Loyola Chicago# (ESPN3)	L, 67-88
N21	at Valparaiso# (ESPN3)	L, 67-88
N24	SOUTHEASTERN LOUISIANA# (ESPN3)	L, 71-77
N26	MISSISSIPPI VALLEY STATE# (ESPN3)	W, 83-70
D3	at Jacksonville State (OVC Digital Network)	L, 58-89
D5	at Memphis (ESPN3)	L, 64-65
D9	at Clemson (ACC Network Extra)	L, 59-81
D15	THOMAS UNIVERSITY (ESPN3)	W, 98-51
D18	ASBURY (ESPN3)	W, 99-70
D21	at Kennesaw State (ESPN3)	L, 66-71
D30	*CHATTANOOGA (ESPN3)	W, 73-56
J4	*ETSU (ESPN3)	L, 72-90
J6	*WESTERN CAROLINA (ESPN3)	W, 85-71
J11	*at The Citadel (ESPN3)	6 p.m.
J13	*at Mercer (ESPN3)	4 p.m.
J18	*WOFFORD (ESPN3)	8 p.m.
J20	*at Furman (ESPN3)	4:30 p.m.
J24	*at Chattanooga (ESPN3)	7 p.m.
J27	*UNCG (ESPN3)	8 p.m.
J29	*VMI (ESPN3)	8 p.m.
F1	*at ETSU (ESPN3)	7 p.m.
F3	*at Western Carolina (ESPN3)	7:30 p.m.
F7	*at Wofford (ESPN3)	7 p.m.
F10	*THE CITADEL (ESPN3)	8 p.m.
F12	*MERCER (ESPN3)	8 p.m.
F17	*FURMAN (ESPN3)	2 p.m.
F23	*at VMI (ESPN3)	7 p.m.
F25	*at UNCG (Stadium)	4 p.m.
M2-5	at SoCon Championship (Asheville, N.C.)	

* - Southern Conference game
- Savannah Invitational (campus sites)

2017-18 SoCon BASKETBALL SCHEDULES



Chattanooga (6-10, 0-3 SoCon)

N10	at Wyoming# (Mountain West Network)	L, 65-74
N13	at UAB#	L, 47-89
N16	HIWASSEE (ESPN3)	W, 94-46
N20	#ALABAMA STATE (ESPN3)	W, 67-50
N21	#JACKSONVILLE STATE (ESPN3)	L, 75-77 (OT)
N25	TENNESSEE WESLEYAN (ESPN3)	W, 95-60
N28	at Akron (ESPN3)	L, 70-75
D2	UT MARTIN (ESPN3)	W, 66-63
D5	at Marshall (CUSA.TV)	L, 66-70
D10	CHARLOTTE (ESPN3)	W, 64-50
D17	at Tennessee Tech	L, 76-82
D21	at Jacksonville State	W, 70-67
D23	GEORGIA STATE (ESPN3)	L, 48-71
D30	*at Samford (ESPN3)	L, 56-73
J4	*WESTERN CAROLINA (ESPN3)	L, 63-75
J6	*ETSU (ESPN3)	L, 66-85
J10	*FURMAN (ESPN3)	7 p.m.
J13	*at The Citadel (ESPN3)	1 p.m.
J15	*at Mercer (Stadium)	7 p.m.
J20	*at Wofford (ESPN3)	7 p.m.
J24	*SAMFORD (ESPN3)	7 p.m.
J27	*VMI (ESPN3)	5 p.m.
J29	*UNCG (ESPN3)	7 p.m.
F1	*at Western Carolina (ESPN3)	7:30 p.m.
F3	*at ETSU (ESPN3)	4 p.m.
F8	*THE CITADEL (ESPN3)	7 p.m.
F10	*MERCER (ESPN3)	5 p.m.
F15	*at Furman (ESPN3)	7 p.m.
F17	*WOFFORD (ESPN3)	5 p.m.
F23	*at UNCG (ESPN3)	7 p.m.
F25	*at VMI (ESPN3)	1 p.m.
M2-5	at SoCon Championship (Asheville, N.C.)	

* - Southern Conference game
- Cayman Islands Classic (campus sites)



VMI (5-9, 0-3 SoCon)

N10	at NC State (ACC Network Extra)	L, 67-102
N14	at Duquesne (Atlantic-10 Network)	L, 61-77
N18	PRESBYTERIAN (ESPN3)	W, 78-58
N21	OHIO VALLEY (ESPN3)	W, 81-66
N25	at American (Patriot League Network)	L, 64-69
N28	at Charleston Southern (Big South Network)	W, 76-68
D2	RADFORD (ESPN3)	L, 50-63
D5	at Davidson (A-10 Network)	L, 51-74
D9	LONGWOOD (ESPN3)	W, 81-70
D14	SOUTHERN WESLEYAN (ESPN3)	W, 90-52
D22	at VCU (CBS 6 Richmond)	L, 65-75
D30	*FURMAN (ESPN3)	L, 57-87
J4	*at Wofford (ESPN3)	L, 53-92
J6	*UNCG (ESPN3)	L, 61-63
J13	*at ETSU (ESPN3)	4 p.m.
J15	*at Western Carolina (ESPN3)	7 p.m.
J18	*MERCER (ESPN3)	7 p.m.
J20	*THE CITADEL (Stadium)	1 p.m.
J24	*WOFFORD (ESPN3)	7 p.m.
J27	*at Chattanooga (ESPN3)	5 p.m.
J29	*at Samford (ESPN3)	8 p.m.
F1	*at UNCG (ESPN3)	7 p.m.
F8	*WESTERN CAROLINA (ESPN3)	7 p.m.
F10	*ETSU (ESPN3)	1 p.m.
F15	*at Mercer (ESPN3)	7 p.m.
F17	*at The Citadel (ESPN3)	1 p.m.
F20	*at Furman (ESPN3)	7 p.m.
F23	*SAMFORD (ESPN3)	7 p.m.
F25	*CHATTANOOGA (ESPN3)	1 p.m.
M2-5	at SoCon Championship (Asheville, N.C.)	

* - Southern Conference game



Western Carolina (6-9, 2-1 SoCon)

N10	at Clemson (ACC Network Extra)	L, 57-85
N13	at No. 12 Cincinnati (ESPN3)	L, 51-102
N15	HIWASSEE	W, 76-57
N19	at No. 14 Minnesota# (Fox Sports 1)	L, 64-92
N21	at Massachusetts#	L, 76-85
N24	vs. UT-Arlington^	L, 65-89
N25	vs. Alabama A&M^	W, 82-72
N30	at College of Charleston (CAA.TV)	L, 60-69
D4	APPALACHIAN STATE (ESPN3)	W, 72-71
D6	at No. 11 North Carolina (Fox Sports South)	L, 61-104
D8	SOUTHERN WESLEYAN	ppd. (1/25)
D17	vs. UNC Asheville% (Big South Network)	W, 76-72
D19	HIGH POINT (ESPN3)	L, 61-72
D30	*at The Citadel (ESPN3)	W, 81-79
J4	*at Chattanooga (ESPN3)	W, 75-63
J6	*at Samford (ESPN3)	L, 71-85
J10	*MERCER (ESPN3)	7 p.m.
J13	*UNCG (ESPN3)	7:30 p.m.
J15	*VMI (ESPN3)	7 p.m.
J20	*at ETSU (ESPN3)	4 p.m.
J25	SOUTHERN WESLEYAN	7 p.m.
J27	*at Furman (ESPN3)	4 p.m.
J29	*at Wofford (Stadium)	7 p.m.
F1	*CHATTANOOGA (ESPN3)	7:30 p.m.
F3	*SAMFORD (ESPN3)	7:30 p.m.
F8	*at VMI (ESPN3)	7 p.m.
F10	*at UNCG (at Fleming Gymnasium) (ESPN3)	5 p.m.
F15	*WOFFORD (ESPN3)	7:30 p.m.
F17	*ETSU (ESPN3)	2 p.m.
F20	*at Mercer (ESPN3)	7 p.m.
F23	*FURMAN (ESPN3)	7 p.m.
F25	*THE CITADEL (ESPN3)	2 p.m.
M2-5	at SoCon Championship (Asheville, N.C.)	

* - Southern Conference game
- Barclays Center Classic (campus sites)
^ - Barclays Center Classic (Niagara University, N.Y.)
% - Mountain Invitational (U.S. Cellular Center, Asheville, N.C.)



Wofford (10-5, 2-1 SoCon)

WOFFORD

N10	SOUTH CAROLINA (WMYA My 40/ESPN3)	L, 52-73
N12	WASHINGTON & LEE# (SDN)	W, 103-66
N16	at California# (Pac-12 Networks)	L, 65-79
N18	BOB JONES# (SDN)	W, 96-65
N19	NORTH FLORIDA# (ESPN3)	W, 86-83
N22	at Texas Tech (Fox Sports Southwest Plus)	L, 56-79
N26	at UNC Asheville (Big South Network)	L, 65-85
N29	at Coastal Carolina (Chant Vision)	W, 87-81
D6	GEORGIA TECH (ESPN3)	W, 63-60
D9	JOHNSON & WALES (SDN)	W, 104-45
D17	vs. High Point% (Big South Network)	W, 70-57
D20	at No. 5 North Carolina (ESPN2)	W, 79-75
D30	*at UNCG (ESPN3)	L, 67-71
J4	*VMI (ESPN3)	W, 92-53
J6	*THE CITADEL (ESPN3)	W, 109-92
J10	HARVARD (ESPN3)	7 p.m.
J13	*FURMAN (ESPN3)	7 p.m.
J18	*at Samford (ESPN3)	8 p.m.
J20	*CHATTANOOGA (ESPN3)	7 p.m.
J24	*at VMI (ESPN3)	7 p.m.
J27	*ETSU (ESPN3)	7 p.m.
J29	*WESTERN CAROLINA (Stadium)	7 p.m.
F1	*at The Citadel (ESPN3)	6 p.m.
F3	*at Mercer (ESPN3)	4:40 p.m.
F7	*SAMFORD (ESPN3)	7 p.m.
F10	*at Furman (ESPN3)	4:30 p.m.
F15	*at Western Carolina (ESPN3)	7:30 p.m.
F17	*at Chattanooga (ESPN3)	5 p.m.
F20	*UNCG (ESPN3)	7 p.m.
F23	*at ETSU (ESPN3)	7 p.m.
F25	*MERCER (ESPN3)	7 p.m.
M2-5	at SoCon Championship (Asheville, N.C.)	

* - Southern Conference game
- Maui on the Mainland (campus sites)
% - Mountain Invitational (U.S. Cellular Center, Asheville, N.C.)

Southern Conference men's basketball media relations information

The Citadel (CitadelSports.com)

Milledge Austin (maustin7@citadel.edu)
Office: 843-953-6567

ETSU (ETSUBucs.com)

Michael White (whitem@etsu.edu)
Office: 423-439-4220

Furman (FurmanPaladins.com)

Jordan Caskey (jordan.caskey@furman.edu)
Office: 864-294-3065

Mercer (MercerBears.com)

Will Tharp (tharp_wb@mercer.edu)
Office: 478-301-5218

UNCG (UNCGSpartans.com)

Matt McCollester (matt.mccollester@uncg.edu)
Office: 336-334-5615

Samford (SamfordSports.com)

Zac Schrieber (zdschrie@samford.edu)
Office: 205-726-2802

Chattanooga (GoMocs.com)

Jim Horten (jameshorten@utc.edu)
Office: 423-425-2350

VMI (VMIKeydets.com)

Wade Branner (brannerwh@vmi.edu)
Office: 540-464-7515

Western Carolina (CatamountSports.com)

Sean Forrester (stforrester@email.wcu.edu)
Office: 828-227-2655

Wofford (WoffordTerriers.com)

Hannah Bradley (bradleyhm@wofford.edu)
Office: 864-597-4092

Southern Conference (SoConSports.com)

Phil Perry (pperry@socon.org)
Office: 864-591-5100 // Cell: 864-525-5174

2017-18 Southern Conference
CONFERENCE BASKETBALL STATISTICS
through games of Jan 8, 2018 (All games)

SCORING OFFENSE	G	W-L	Pts	Avg/G
1. The Citadel	15	5-10	1285	85.7
2. Furman	16	12-4	1305	81.6
3. Wofford	15	10-5	1194	79.6
4. Mercer	15	7-8	1178	78.5
5. ETSU	16	12-4	1248	78.0
6. Samford	16	6-10	1191	74.4
7. UNCG	15	11-4	1104	73.6
8. Western Carolina	15	6-9	1028	68.5
9. Chattanooga	16	6-10	1088	68.0
10. VMI	14	5-9	935	66.8

SCORING DEFENSE	G	Pts	Avg/G
1. UNCG	15	927	61.8
2. ETSU	16	1077	67.3
3. Furman	16	1099	68.7
4. Chattanooga	16	1107	69.2
5. Mercer	15	1038	69.2
6. Wofford	15	1064	70.9
7. VMI	14	1016	72.6
8. Samford	16	1235	77.2
9. Western Carolina	15	1197	79.8
10. The Citadel	15	1377	91.8

SCORING MARGIN	G	Offense	Defense	Margin
1. Furman	16	81.6	68.7	+12.9
2. UNCG	15	73.6	61.8	+11.8
3. ETSU	16	78.0	67.3	+10.7
4. Mercer	15	78.5	69.2	+9.3
5. Wofford	15	79.6	70.9	+8.7
6. Chattanooga	16	68.0	69.2	-1.2
7. Samford	16	74.4	77.2	-2.8
8. VMI	14	66.8	72.6	-5.8
9. The Citadel	15	85.7	91.8	-6.1
10. Western Carolina	15	68.5	79.8	-11.3

FREE THROW PCT	G	FTM	FTA	Pct.
1. Wofford	15	185	239	.774
2. Mercer	15	241	325	.742
3. VMI	14	185	251	.737
4. Samford	16	198	275	.720
5. Furman	16	202	282	.716
6. ETSU	16	232	329	.705
7. Chattanooga	16	201	293	.686
8. UNCG	15	165	241	.685
9. Western Carolina	15	182	277	.657
10. The Citadel	15	196	301	.651

FIELD GOAL PERCENTAGE	G	FGM	FGA	Pct.
1. Wofford	15	421	854	.493
2. Mercer	15	399	827	.482
3. ETSU	16	448	944	.475
4. Samford	16	428	912	.469
5. Furman	16	465	1001	.465
6. UNCG	15	394	882	.447
7. Chattanooga	16	374	871	.429
8. VMI	14	323	772	.418
9. The Citadel	15	455	1096	.415
10. Western Carolina	15	364	921	.395

FIELD GOAL PCT DEFENSE	G	FGM	FGA	Pct.
1. UNCG	15	309	747	.414
2. ETSU	16	380	912	.417
3. Furman	16	410	948	.432
4. Mercer	15	361	820	.440
5. VMI	14	361	799	.452
6. Wofford	15	368	814	.452
7. Chattanooga	16	416	887	.469
8. Samford	16	447	929	.481
9. Western Carolina	15	409	846	.483
10. The Citadel	15	507	1039	.488

3-POINT FG PCT	G	3FGM	3FGA	Pct.
1. Wofford	15	167	371	.450
2. Mercer	15	139	328	.424
3. UNCG	15	151	414	.365
4. Samford	16	137	376	.364
5. Furman	16	173	483	.358
6. Chattanooga	16	139	389	.357
7. Western Carolina	15	118	342	.345
8. ETSU	16	120	351	.342
9. The Citadel	15	179	527	.340
10. VMI	14	104	307	.339

3-POINT FG PCT DEFENSE	G	3FGM	3FGA	Pct.
1. Furman	16	104	350	.297
2. UNCG	15	88	294	.299
3. ETSU	16	120	370	.324
4. Chattanooga	16	82	251	.327
5. VMI	14	104	299	.348
6. Samford	16	145	411	.353
7. Mercer	15	131	365	.359
8. The Citadel	15	158	432	.366
9. Wofford	15	123	329	.374
10. Western Carolina	15	130	338	.385

REBOUNDING OFFENSE	G	Rebounds	Avg/G
1. The Citadel	15	577	38.5
2. ETSU	16	590	36.9
3. UNCG	15	548	36.5
4. Furman	16	580	36.2
5. Western Carolina	15	526	35.1
6. Mercer	15	512	34.1
7. VMI	14	470	33.6
8. Chattanooga	16	519	32.4
9. Wofford	15	479	31.9
10. Samford	16	499	31.2

REBOUNDING DEFENSE	G	Rebounds	Avg/G
1. Mercer	15	444	29.6
2. UNCG	15	457	30.5
3. Wofford	15	469	31.3
4. Samford	16	536	33.5
5. ETSU	16	547	34.2
6. Chattanooga	16	549	34.3
7. VMI	14	492	35.1
8. Furman	16	578	36.1
9. Western Carolina	15	581	38.7
10. The Citadel	15	703	46.9

2017-18 Southern Conference
CONFERENCE BASKETBALL STATISTICS
through games of Jan 8, 2018 (All games)

REBOUNDING MARGIN	G	Team	Avg.	Opp.	Avg.	Margin
1. UNCG	15	548	36.5	457	30.5	+6.1
2. Mercer	15	512	34.1	444	29.6	+4.5
3. ETSU	16	590	36.9	547	34.2	+2.7
4. Wofford	15	479	31.9	469	31.3	+0.7
5. Furman	16	580	36.2	578	36.1	+0.1
6. VMI	14	470	33.6	492	35.1	-1.6
7. Chattanooga	16	519	32.4	549	34.3	-1.9
8. Samford	16	499	31.2	536	33.5	-2.3
9. Western Carolina	15	526	35.1	581	38.7	-3.7
10. The Citadel	15	577	38.5	703	46.9	-8.4

BLOCKED SHOTS	G	No.	Avg/G
1. ETSU	16	63	3.9
2. UNCG	15	46	3.1
3. The Citadel	15	42	2.8
4. Western Carolina	15	38	2.5
5. Furman	16	40	2.5
6. Wofford	15	37	2.5
7. VMI	14	32	2.3
8. Chattanooga	16	35	2.2
9. Samford	16	30	1.9
10. Mercer	15	27	1.8

ASSISTS	G	No.	Avg/G
1. The Citadel	15	260	17.3
2. Furman	16	271	16.9
3. Samford	16	254	15.9
4. Wofford	15	237	15.8
5. Mercer	15	234	15.6
6. ETSU	16	239	14.9
7. Chattanooga	16	222	13.9
8. UNCG	15	207	13.8
9. Western Carolina	15	202	13.5
10. VMI	14	187	13.4

STEALS	G	No.	Avg/G
1. The Citadel	15	171	11.4
2. UNCG	15	136	9.1
3. ETSU	16	138	8.6
4. Furman	16	137	8.6
5. Western Carolina	15	124	8.3
6. VMI	14	101	7.2
7. Samford	16	113	7.1
8. Wofford	15	105	7.0
9. Mercer	15	89	5.9
10. Chattanooga	16	78	4.9

TURNOVER MARGIN	G	Team	Avg.	Opp.	Avg.	Margin
1. The Citadel	15	234	15.6	302	20.1	+4.5
2. Furman	16	202	12.6	264	16.5	+3.9
3. ETSU	16	211	13.2	263	16.4	+3.3
4. UNCG	15	222	14.8	249	16.6	+1.8
5. Wofford	15	196	13.1	221	14.7	+1.7
6. Mercer	15	194	12.9	204	13.6	+0.7
7. Western Carolina	15	228	15.2	236	15.7	+0.5
8. Samford	16	227	14.2	230	14.4	+0.2
9. Chattanooga	16	230	14.4	227	14.2	-0.2
10. VMI	14	221	15.8	196	14.0	-1.8

ASSIST/TURNOVER RATIO	G	Ast.	Avg.	T/O	Avg.	Ratio
1. Furman	16	271	16.9	202	12.6	1.3
2. Wofford	15	237	15.8	196	13.1	1.2
3. Mercer	15	234	15.6	194	12.9	1.2
4. ETSU	16	239	14.9	211	13.2	1.1
5. Samford	16	254	15.9	227	14.2	1.1
6. The Citadel	15	260	17.3	234	15.6	1.1
7. Chattanooga	16	222	13.9	230	14.4	1.0
8. UNCG	15	207	13.8	222	14.8	0.9
9. Western Carolina	15	202	13.5	228	15.2	0.9
10. VMI	14	187	13.4	221	15.8	0.8

OFFENSIVE REBOUNDS	G	No.	Avg/G
1. The Citadel	15	193	12.9
Western Carolina	15	193	12.9
3. UNCG	15	175	11.7
4. ETSU	16	174	10.9
5. Furman	16	173	10.8
6. Samford	16	158	9.9
7. Mercer	15	148	9.9
8. Chattanooga	16	142	8.9
9. VMI	14	123	8.8
10. Wofford	15	116	7.7

DEFENSIVE REBOUNDS	G	No.	Avg/G
1. ETSU	16	416	26.0
2. The Citadel	15	384	25.6
3. Furman	16	407	25.4
4. UNCG	15	373	24.9
5. VMI	14	347	24.8
6. Mercer	15	364	24.3
7. Wofford	15	363	24.2
8. Chattanooga	16	377	23.6
9. Western Carolina	15	333	22.2
10. Samford	16	341	21.3

DEFENSIVE REB PCT.	G	D-Reb	Opp. OR	D-Reb%
1. UNCG	15	373	105	.780
2. Wofford	15	363	122	.748
3. Chattanooga	16	377	136	.735
4. Mercer	15	364	134	.731
5. VMI	14	347	131	.726
6. ETSU	16	416	173	.706
7. Furman	16	407	175	.699
8. Western Carolina	15	333	162	.673
9. Samford	16	341	171	.666
10. The Citadel	15	384	200	.658

OFFENSIVE REB PCT.	G	O-Reb	Opp. DR	O-Reb%
1. UNCG	15	175	352	.332
2. Mercer	15	148	310	.323
3. ETSU	16	174	374	.318
4. Western Carolina	15	193	419	.315
5. Samford	16	158	365	.302
6. Furman	16	173	403	.300
7. The Citadel	15	193	503	.277
8. Chattanooga	16	142	413	.256
9. VMI	14	123	361	.254
10. Wofford	15	116	347	.251

2017-18 Southern Conference
CONFERENCE BASKETBALL STATISTICS
through games of Jan 8, 2018 (All games)

3-POINT FG MADE	G	No.	Avg/G
1. The Citadel	15	179	11.9
2. Wofford	15	167	11.1
3. Furman	16	173	10.8
4. UNCG	15	151	10.1
5. Mercer	15	139	9.3
6. Chattanooga	16	139	8.7
7. Samford	16	137	8.6
8. Western Carolina	15	118	7.9
9. ETSU	16	120	7.5
10. VMI	14	104	7.4

2017-18 Southern Conference
CONFERENCE BASKETBALL STATISTICS
through games of Jan 8, 2018 (All games)

Team	Conference	Pct.	PF	PA	Overall	Pct.	PF	PA	Current unbeaten streak
Furman	3-0	1.000	89.3	65.0	12-4	.750	81.6	68.7	ETSU -- 6
ETSU	3-0	1.000	83.0	64.3	12-4	.750	78.0	67.3	UNCG -- 3
UNCG	2-0	1.000	67.0	64.0	11-4	.733	73.6	61.8	Furman -- 3
Wofford	2-1	.667	89.3	72.0	10-5	.667	79.6	70.9	Wofford -- 2
Western Carolina	2-1	.667	75.7	75.7	6-9	.400	68.5	79.8	Samford -- 1
Samford	2-1	.667	76.7	72.3	6-10	.375	74.4	77.2	
Mercer	0-2	.000	63.0	74.0	7-8	.467	78.5	69.2	
Chattanooga	0-3	.000	61.7	77.7	6-10	.375	68.0	69.2	
VMI	0-3	.000	57.0	80.7	5-9	.357	66.8	72.6	
The Citadel	0-3	.000	79.3	99.0	5-10	.333	85.7	91.8	

TEAM SUMMARIES	G	PF-PA	Avg score	Margin	FG-FGA	Pct.	3FG-FGA	Pct.	FT-FTA	Pct.	RebF	RebA	Margin
Chattanooga	16	1088-1107	68.0-69.2	-1.2	374-871	.429	139-389	.357	201-293	.686	519	549	-1.9
ETSU	16	1248-1077	78.0-67.3	+10.7	448-944	.475	120-351	.342	232-329	.705	590	547	+2.7
Furman	16	1305-1099	81.6-68.7	+12.9	465-1001	.465	173-483	.358	202-282	.716	580	578	+0.1
Mercer	15	1178-1038	78.5-69.2	+9.3	399-827	.482	139-328	.424	241-325	.742	512	444	+4.5
Samford	16	1191-1235	74.4-77.2	-2.7	428-912	.469	137-376	.364	198-275	.720	499	536	-2.3
The Citadel	15	1285-1377	85.7-91.8	-6.1	455-1096	.415	179-527	.340	196-301	.651	577	703	-8.4
UNCG	15	1104-927	73.6-61.8	+11.8	394-882	.447	151-414	.365	165-241	.685	548	457	+6.1
VMI	14	935-1016	66.8-72.6	-5.8	323-772	.418	104-307	.339	185-251	.737	470	492	-1.6
Western Carolina	15	1028-1197	68.5-79.8	-11.3	364-921	.395	118-342	.345	182-277	.657	526	581	-3.7
Wofford	15	1194-1064	79.6-70.9	+8.7	421-854	.493	167-371	.450	185-239	.774	479	469	+0.7

ATTENDANCE	Home	Average	Away	Average	Neutral	Average	Total	Average
Chattanooga	9-26966	2996	7-18455	2636	0-0	0	16-45421	2839
ETSU	7-23604	3372	9-45609	5068	0-0	0	16-69213	4326
Furman	9-12811	1423	5-35109	7022	2-400	200	16-48320	3020
Mercer	6-17576	2929	6-27175	4529	3-5901	1967	15-50652	3377
Samford	8-7289	911	8-39716	4964	0-0	0	16-47005	2938
The Citadel	7-3262	466	8-35561	4445	0-0	0	15-38823	2588
UNCG	9-18164	2018	6-37717	6286	0-0	0	15-55881	3725
VMI	7-8722	1246	7-26931	3847	0-0	0	14-35653	2547
Western Carolina	3-5296	1765	9-50274	5586	3-2265	755	15-57835	3856
Wofford	8-14659	1832	6-34834	5806	1-1423	1423	15-50916	3394
Totals	73-138349	1895	71-351381	4949	9-9989	1110	153-499719	3266

2017-18 Southern Conference
INDIVIDUAL BASKETBALL STATISTICS
through games of Jan 8, 2018 (All games)

To be ranked, a player must appear in at least 75.0% of their team's games.

SCORING							REBOUNDING						
	Cl	G	FG	3FG	FT	Pts Avg/G		Cl	G	Off	Def	Total	Avg/G
1. Fletcher Magee-WOF	Jr	15	120	69	40	349 23.3	1. James Dickey-UNCG	So	14	49	71	120	8.6
2. Ria'n Holland-MER	Sr	12	76	39	51	242 20.2	2. Matt Rafferty-FUR	Jr	16	43	87	130	8.1
3. Francis Alonso-UNCG	Jr	15	87	57	45	276 18.4	3. Makinde London-UTC	Jr	15	21	92	113	7.5
4. Devin Sibley-FUR	Sr	16	97	34	28	256 16.0	4. Stephon Jelks-MER	Sr	15	23	84	107	7.1
5. D. Denzel-Dyson-SAM	Sr	16	75	37	45	232 14.5	5. Cameron Jackson-WOF	Jr	14	33	65	98	7.0
6. Desonta Bradford-ETSU	Sr	16	79	21	46	225 14.1	6. Eric Adams-SAM	Sr	16	50	47	97	6.1
7. Makinde London-UTC	Jr	15	69	28	36	202 13.5	7. James Lewis, Jr.-UTC	Fr	13	34	44	78	6.0
8. Bubba Parham-VMI	Fr	14	57	26	44	184 13.1	8. Tyler Creammer-VMI	So	14	31	52	83	5.9
9. Nat Dixon-UTC	Jr	16	65	34	44	208 13.0	9. Marc Gosselin-WCU	Jr	15	25	59	84	5.6
10. Justin Coleman-SAM	Jr	16	74	24	31	203 12.7	10. Desonta Bradford-ETSU	Sr	16	13	76	89	5.6
11. Cameron Jackson-WOF	Jr	14	75	0	25	175 12.5	11. Jordy Kuiper-UNCG	Sr	15	28	54	82	5.5
12. Daniel Fowler-FUR	Sr	16	66	32	29	193 12.1	12. David Burrell-ETSU	Sr	15	26	53	79	5.3
13. Tariq Simmons-CIT	Fr	15	71	23	15	180 12.0	Peter Jurkin-ETSU	Sr	15	18	61	79	5.3
14. John Davis-FUR	Sr	16	69	19	31	188 11.8	14. Mike Amius-WCU	Jr	15	30	46	76	5.1
15. Rodney Chatman-UTC	So	16	62	24	36	184 11.5	15. Mladen Armus-ETSU	Fr	16	38	43	81	5.1
16. Mike Amius-WCU	Jr	15	63	0	46	172 11.5	16. D. Denzel-Dyson-SAM	Sr	16	20	56	76	4.8
17. Jalan McCloud-ETSU	Sr	16	67	8	40	182 11.4	17. Marvin Smith-UNCG	Sr	15	23	48	71	4.7
18. Alex Thompson-SAM	Sr	16	65	20	31	181 11.3	18. Nat Dixon-UTC	Jr	16	16	58	74	4.6
Matt Rafferty-FUR	Jr	16	73	8	27	181 11.3	19. Kyrin Galloway-UNCG	So	15	22	46	68	4.5
20. Matt Frierson-CIT	Jr	15	53	47	14	167 11.1	20. Devin Sibley-FUR	Sr	16	7	65	72	4.5
21. Marvin Smith-UNCG	Sr	15	53	28	29	163 10.9							
22. Deriece Parks-WCU	Sr	15	54	34	16	158 10.5							
23. Austin Vereen-VMI	Jr	14	43	29	28	143 10.2							
24. Nathan Hoover-WOF	So	15	49	32	22	152 10.1							
25. Demetre Rivers-MER	Sr	15	47	20	37	151 10.1							
26. Stephon Jelks-MER	Sr	15	53	21	22	149 9.9							
27. Matt Halvorsen-WCU	Fr	15	42	35	26	145 9.7							
28. Kaelon Harris-CIT	So	15	44	14	39	141 9.4							
Devontavius Payne-ETSU	Sr	15	52	30	7	141 9.4							
30. Peter Jurkin-ETSU	Sr	15	47	4	39	137 9.1							

FIELD GOAL PCT						ASSISTS			
	Cl	G	FGM	FGA	Pct.		Cl	G	No. Avg/G
1. Matt Rafferty-FUR	Jr	16	73	113	.646	1. Justin Coleman-SAM	Jr	16	87 5.4
2. Bo Hodges-ETSU	Fr	15	49	78	.628	2. Josh Sharkey-SAM	So	14	64 4.6
3. Cameron Jackson-WOF	Jr	14	75	125	.600	3. Keith Smith-VMI	So	14	59 4.2
4. Stephon Jelks-MER	Sr	15	53	90	.589	4. Rodney Chatman-UTC	So	16	64 4.0
5. Peter Jurkin-ETSU	Sr	15	47	82	.573	5. Jalan McCloud-ETSU	Sr	16	63 3.9
6. Fletcher Magee-WOF	Jr	15	120	214	.561	6. Jordan Strawberry-MER	Sr	15	57 3.8
7. Ria'n Holland-MER	Sr	12	76	142	.535	7. Storm Murphy-WOF	Fr	15	55 3.7
8. Isaiah Miller-UNCG	Fr	15	47	89	.528	8. Demetrius Troy-UNCG	Jr	15	52 3.5
9. Mike Amius-WCU	Jr	15	63	122	.516	9. Desonta Bradford-ETSU	Sr	16	52 3.3
10. James Lewis, Jr.-UTC	Fr	13	41	80	.513	10. Devin Peterson-WCU	Sr	14	45 3.2
11. Desmond Ringer-MER	Sr	15	45	88	.511	11. Ria'n Holland-MER	Sr	12	37 3.1
12. James Dickey-UNCG	So	14	48	95	.505	12. Matt Rafferty-FUR	Jr	16	48 3.0
13. Devin Sibley-FUR	Sr	16	97	194	.500	13. Daniel Fowler-FUR	Sr	16	47 2.9
Tyler Creammer-VMI	So	14	48	96	.500	14. Tariq Simmons-CIT	Fr	15	43 2.9
15. Demetre Rivers-MER	Sr	15	47	97	.485	Marcus Cohen-MER	Fr	15	43 2.9
						Francis Alonso-UNCG	Jr	15	43 2.9

2017-18 Southern Conference
INDIVIDUAL BASKETBALL STATISTICS
through games of Jan 8, 2018 (All games)

FREE THROW PCT					
	Cl	G	FTM	FTA	Pct.
1. Fletcher Magee-WOF	Jr	15	40	40	1.000
2. Peter Jurkin-ETSU	Sr	15	39	44	.886
3. Francis Alonso-UNCG	Jr	15	45	51	.882
4. Demetre Rivers-MER	Sr	15	37	42	.881
5. Bubba Parham-VMI	Fr	14	44	52	.846
6. Desmond Ringer-MER	Sr	15	32	38	.842
7. Austin Vereen-VMI	Jr	14	28	34	.824
8. Ria'n Holland-MER	Sr	12	51	62	.823
9. Nat Dixon-UTC	Jr	16	44	57	.772
10. Jalan McCloud-ETSU	Sr	16	40	54	.741
11. James Lewis, Jr.-UTC	Fr	13	36	49	.735
12. Josh Sharkey-SAM	So	14	31	43	.721
13. D. Denzel-Dyson-SAM	Sr	16	45	63	.714
14. Mike Amius-WCU	Jr	15	46	66	.697
15. Rodney Chatman-UTC	So	16	36	52	.692

STEALS				
	Cl	G	No.	Avg/G
1. Cameron Jackson-WOF	Jr	14	28	2.0
2. John Davis-FUR	Sr	16	28	1.8
Desonta Bradford-ETSU	Sr	16	28	1.8
4. Keith Smith-VMI	So	14	23	1.6
5. Matt Rafferty-FUR	Jr	16	26	1.6
6. Daniel Fowler-FUR	Sr	16	25	1.6
7. Josh Sharkey-SAM	So	14	21	1.5
Ria'n Holland-MER	Sr	12	18	1.5
9. Isaiah Miller-UNCG	Fr	15	22	1.5
10. Jalan McCloud-ETSU	Sr	16	23	1.4
11. Matt Frierson-CIT	Jr	15	21	1.4
12. Desmond Johnson-WCU	Fr	14	19	1.4
13. Demetrius Troy-UNCG	Jr	15	20	1.3
Frankie Johnson-CIT	So	15	20	1.3
15. Justin Coleman-SAM	Jr	16	21	1.3
Eric Adams-SAM	Sr	16	21	1.3

3-POINT FG PCT					
	Cl	G	3FG	FGA	Pct.
1. Fletcher Magee-WOF	Jr	15	69	125	.552
2. Ria'n Holland-MER	Sr	12	39	73	.534
3. Stephon Jelks-MER	Sr	15	21	40	.525
4. Jason Williams-ETSU	So	15	17	34	.500
5. Austin Vereen-VMI	Jr	14	29	61	.475
6. Triston Chambers-SAM	So	16	27	59	.458
7. Francis Alonso-UNCG	Jr	15	57	125	.456
8. D. Denzel-Dyson-SAM	Sr	16	37	86	.430
9. Daniel Fowler-FUR	Sr	16	32	75	.427
10. Nathan Hoover-WOF	So	15	32	76	.421
11. Nat Dixon-UTC	Jr	16	34	81	.420
12. Devin Sibley-FUR	Sr	16	34	82	.415
13. Kanayo Obi-Rapu-ETSU	Jr	16	17	42	.405
14. Alex Reed-CIT	Fr	15	18	45	.400
15. Matt Frierson-CIT	Jr	15	47	122	.385

3-POINT FG MADE				
	Cl	G	3FG	Avg/G
1. Fletcher Magee-WOF	Jr	15	69	4.6
2. Francis Alonso-UNCG	Jr	15	57	3.8
3. Ria'n Holland-MER	Sr	12	39	3.3
4. Matt Frierson-CIT	Jr	15	47	3.1
5. Matt Halvorsen-WCU	Fr	15	35	2.3
6. D. Denzel-Dyson-SAM	Sr	16	37	2.3
7. Deriece Parks-WCU	Sr	15	34	2.3
8. Nathan Hoover-WOF	So	15	32	2.1
9. Nat Dixon-UTC	Jr	16	34	2.1
Devin Sibley-FUR	Sr	16	34	2.1
11. Austin Vereen-VMI	Jr	14	29	2.1
12. Daniel Fowler-FUR	Sr	16	32	2.0
Devontavius Payne-ETSU	Sr	15	30	2.0
14. Jordan Lyons-FUR	So	16	31	1.9
15. Makale Foreman-UTC	So	16	30	1.9

BLOCKED SHOTS				
	Cl	G	No.	Avg/G
1. James Dickey-UNCG	So	14	31	2.2
2. Peter Jurkin-ETSU	Sr	15	22	1.5
3. Cameron Jackson-WOF	Jr	14	20	1.4
4. Eric Adams-SAM	Sr	16	19	1.2
5. Fred Iruafemi-VMI	Sr	14	15	1.1
6. Matt Rafferty-FUR	Jr	16	15	0.9
7. Makinde London-UTC	Jr	15	14	0.9
8. Zane Najdawi-CIT	Jr	14	12	0.9
9. David Burrell-ETSU	Sr	15	11	0.7
Mike Amius-WCU	Jr	15	11	0.7
11. Marc Gosselin-WCU	Jr	15	9	0.6
12. Mladen Armus-ETSU	Fr	16	9	0.6
13. Rob Johnson-CIT	Fr	15	8	0.5
14. Tyler Creammer-VMI	So	14	7	0.5
15. Bo Hodges-ETSU	Fr	15	7	0.5

ASSIST/TURNOVER RATIO					
	Cl	G	Ast.	T/O	Ratio
1. Matt Rafferty-FUR	Jr	16	48	14	3.4
2. Devin Peterson-WCU	Sr	14	45	18	2.5
3. Jordan Strawberry-MER	Sr	15	57	24	2.4
4. Storm Murphy-WOF	Fr	15	55	24	2.3
5. Justin Coleman-SAM	Jr	16	87	41	2.1
6. Jalan McCloud-ETSU	Sr	16	63	32	2.0
7. Ria'n Holland-MER	Sr	12	37	19	1.9
8. Keith Smith-VMI	So	14	59	35	1.7
9. Demetrius Troy-UNCG	Jr	15	52	33	1.6
10. Rodney Chatman-UTC	So	16	64	42	1.5
11. Josh Sharkey-SAM	So	14	64	44	1.5
12. Desonta Bradford-ETSU	Sr	16	52	39	1.3

2017-18 Southern Conference
INDIVIDUAL BASKETBALL STATISTICS
through games of Jan 8, 2018 (All games)

OFFENSIVE REBOUNDS	Cl	G	No.	Avg/G
1. James Dickey-UNCG	So	14	49	3.5
2. Eric Adams-SAM	Sr	16	50	3.1
3. Matt Rafferty-FUR	Jr	16	43	2.7
4. James Lewis, Jr.-UTC	Fr	13	34	2.6
5. Mladen Armus-ETSU	Fr	16	38	2.4
6. Cameron Jackson-WOF	Jr	14	33	2.4
7. Tyler Creammer-VMI	So	14	31	2.2
8. Mike Amius-WCU	Jr	15	30	2.0
9. Jordy Kuiper-UNCG	Sr	15	28	1.9
10. Daniel Fowler-FUR	Sr	16	28	1.8
11. David Burrell-ETSU	Sr	15	26	1.7
Desmond Ringer-MER	Sr	15	26	1.7
13. Jalen Williams-FUR	So	16	27	1.7
14. Marc Gosselin-WCU	Jr	15	25	1.7
15. Stephon Jelks-MER	Sr	15	23	1.5
Marvin Smith-UNCG	Sr	15	23	1.5
Kaelon Harris-CIT	So	15	23	1.5

DEFENSIVE REBOUNDS	Cl	G	No.	Avg/G
1. Makinde London-UTC	Jr	15	92	6.1
2. Stephon Jelks-MER	Sr	15	84	5.6
3. Matt Rafferty-FUR	Jr	16	87	5.4
4. James Dickey-UNCG	So	14	71	5.1
5. Desonta Bradford-ETSU	Sr	16	76	4.8
6. Cameron Jackson-WOF	Jr	14	65	4.6
7. Peter Jurkin-ETSU	Sr	15	61	4.1
8. Devin Sibley-FUR	Sr	16	65	4.1
9. Marc Gosselin-WCU	Jr	15	59	3.9
10. Tyler Creammer-VMI	So	14	52	3.7
11. Nat Dixon-UTC	Jr	16	58	3.6
12. Jordy Kuiper-UNCG	Sr	15	54	3.6
13. David Burrell-ETSU	Sr	15	53	3.5
14. D. Denzel-Dyson-SAM	Sr	16	56	3.5
Bubba Parham-VMI	Fr	14	49	3.5

MINUTES PLAYED	Cl	G	No.	Avg/G
1. Nat Dixon-UTC	Jr	16	554	34.6
2. Makale Foreman-UTC	So	16	538	33.6
3. Fletcher Magee-WOF	Jr	15	484	32.3
4. Ria'n Holland-MER	Sr	12	382	31.8
5. Desonta Bradford-ETSU	Sr	16	500	31.3
6. Justin Coleman-SAM	Jr	16	479	29.9
7. D. Denzel-Dyson-SAM	Sr	16	474	29.6
8. Rodney Chatman-UTC	So	16	472	29.5
9. Francis Alonso-UNCG	Jr	15	437	29.1
10. James Dickey-UNCG	So	14	404	28.9

2017-18 Southern Conference
Conference Team Highs
through games of Jan 8, 2018 (All games)

TEAM HIGHS (highest totals made by)

Points	116	The Citadel vs Trinity Baptist (11/21/17)
	110	Mercer vs Toccoa Falls (11/12/17)
	110	The Citadel vs Point University (12/16/17)
	109	The Citadel vs Oglethorpe (11/10/17)
	109	Wofford vs The Citadel (01/06/18)
Margin	67 (110-43)	Mercer vs Toccoa Falls (11/12/17)
	59 (104-45)	Wofford vs Johnson & Wales (12/09/17)
	56 (103-47)	Furman vs Montreat (12/14/17)
	53 (101-48)	Furman vs Bob Jones (11/10/17)
	52 (95-43)	UNCG vs Ferrum (11/17/17)
Field goals made	45	The Citadel vs Trinity Baptist (11/21/17)
	41	The Citadel vs Oglethorpe (11/10/17)
	39	Mercer vs Toccoa Falls (11/12/17)
	39	Furman vs Montreat (12/14/17)
	39	Furman vs The Citadel (01/04/18)
Field goal attempts	87	The Citadel vs Oglethorpe (11/10/17)
	79	The Citadel at North Carolina A&T (11/15/17)
	79	Western Carolina vs Hiwassee (11/15/17)
	79	The Citadel vs Trinity Baptist (11/21/17)
	79	The Citadel vs Marist (12/01/17)
Field goal percentage	.632 (36-57)	Wofford vs Johnson & Wales (12/09/17)
	.617 (29-47)	Samford vs Chattanooga (12/30/17)
	.608 (31-51)	ETSU at Samford (01/04/18)
	.603 (35-58)	Mercer vs Kennesaw State (12/28/17)
	.596 (31-52)	ETSU vs Northern Kentucky (12/06/17)
3-Pt FG made	21	The Citadel vs Oglethorpe (11/10/17)
	20	Wofford vs Johnson & Wales (12/09/17)
	17	Furman vs The Citadel (01/04/18)
	16	Furman vs Bob Jones (11/10/17)
	16	Samford vs Miss. Valley State (11/26/17)
3-Pt FG attempts	47	The Citadel vs Oglethorpe (11/10/17)
	44	The Citadel vs Western Carolina (12/30/17)
	43	The Citadel at Ohio State (12/19/17)
	42	The Citadel vs Marist (12/01/17)
	41	UNCG at Liberty (12/02/17)
3-Pt percentage	.609 (14-23)	Western Carolina vs Alabama A&M (11/25/17)
	.591 (13-22)	Wofford vs VMI (01/04/18)
	.588 (20-34)	Wofford vs Johnson & Wales (12/09/17)
	.560 (14-25)	Wofford at Coastal Carolina (11/29/17)
	.556 (10-18)	Mercer vs Kennesaw State (12/28/17)
Free throws made	.556 (10-18)	ETSU at Mercer (12/31/17)
	29	Wofford vs The Citadel (01/06/18)
	28	ETSU vs Fort Wayne (11/25/17)
	27	VMI at NC State (11/10/17)
	25	Furman vs Winthrop (11/29/17)
Free throw attempts	24	Western Carolina at Massachusetts (11/21/17)
	24	Samford vs Thomas University (12/15/17)
	37	Samford vs Thomas University (12/15/17)
	37	Wofford vs The Citadel (01/06/18)
	35	VMI at NC State (11/10/17)
	35	Western Carolina at The Citadel (12/30/17)
	33	ETSU vs Fort Wayne (11/25/17)
	33	The Citadel vs Western Carolina (12/30/17)

	33	The Citadel at Wofford (01/06/18)
Free throw percentage	1.000 (7-7)	Wofford vs VMI (01/04/18)
	1.000 (6-6)	The Citadel vs Oglethorpe (11/10/17)
	.923 (12-13)	VMI at VCU (12/22/17)
	.889 (16-18)	Wofford at North Carolina (12/20/17)
	.882 (15-17)	Chattanooga at Marshall (12/05/17)
Rebounds	56	Western Carolina at The Citadel (12/30/17)
	54	Western Carolina vs Hiwassee (11/15/17)
	52	Furman vs Montreat (12/14/17)
	51	UNCG at Liberty (12/02/17)
	50	The Citadel vs Oglethorpe (11/10/17)
	50	Furman vs Bob Jones (11/10/17)
	50	The Citadel vs Western Carolina (12/30/17)
Assists	32	The Citadel vs Trinity Baptist (11/21/17)
	31	Furman vs The Citadel (01/04/18)
	28	Mercer vs Toccoa Falls (11/12/17)
	27	The Citadel vs Oglethorpe (11/10/17)
	27	Wofford vs Bob Jones (11/18/17)
	27	Furman vs Montreat (12/14/17)
Steals	25	The Citadel vs Trinity Baptist (11/21/17)
	22	ETSU vs Hiwassee (12/10/17)
	17	The Citadel vs Oglethorpe (11/10/17)
	17	UNCG vs Ferrum (11/17/17)
	17	The Citadel vs Point University (12/16/17)
	17	The Citadel at Wofford (01/06/18)
Blocked shots	9	ETSU at Xavier (12/16/17)
	7	UNCG vs N.C. Wesleyan (11/15/17)
	7	UNCG vs Delaware (11/20/17)
	7	Mercer vs Hiwassee (11/26/17)
	7	ETSU vs Northern Kentucky (12/06/17)
	7	UNCG vs UNCW (12/13/17)
	7	Wofford at North Carolina (12/20/17)
Turnovers	24	VMI at Duquesne (11/14/17)
	22	Western Carolina at Cincinnati (11/13/17)
	22	Samford at Clemson (12/09/17)
	22	The Citadel vs Western Carolina (12/30/17)
	21	VMI at NC State (11/10/17)
	21	Wofford at Texas Tech (11/22/17)
Fouls	33	UNCG at Liberty (12/02/17)
	30	Western Carolina at Minnesota (11/19/17)
	29	The Citadel at Virginia Tech (11/12/17)
	28	Mercer at UCF (11/10/17)
	28	The Citadel vs Western Carolina (12/30/17)

2017-18 Southern Conference
Conference Individual Highs
through games of Jan 8, 2018 (All games)

INDIVIDUAL PLAYER GAME HIGHS

Points	36		Francis Alonso (UNCG) at Liberty (12/02/17)
	36		Fletcher Magee (Wofford) vs Georgia Tech (12/06/17)
	33		Ria'n Holland (Mercer) at La Salle (12/17/17)
	32		Fletcher Magee (Wofford) at California (11/16/17)
	32		Francis Alonso (UNCG) vs Delaware (11/20/17)
Field goals made	12		Zane Najdawi (The Citadel) vs Trinity Baptist (11/21/17)
	12		Fletcher Magee (Wofford) vs Georgia Tech (12/06/17)
	12		Justin Coleman (Samford) vs Chattanooga (12/30/17)
	12		Mike Amius (Western Carolina) at Chattanooga (01/04/18)
	11		Cameron Jackson (Wofford) vs North Florida (11/19/17)
	11		Fletcher Magee (Wofford) vs North Florida (11/19/17)
	11		Francis Alonso (UNCG) at Wake Forest (11/24/17)
	11		Alex Thompson (Samford) vs Asbury (12/18/17)
Field goal attempts	31		Francis Alonso (UNCG) at Liberty (12/02/17)
	23		Fletcher Magee (Wofford) at North Carolina (12/20/17)
	22		Fletcher Magee (Wofford) vs Georgia Tech (12/06/17)
	20		Makinde London (Chattanooga) at Marshall (12/05/17)
	19		Devontavius Payne (ETSU) at Savannah State (11/13/17)
	19		Devin Sibley (Furman) vs Elon (11/14/17)
	19		Fletcher Magee (Wofford) vs North Florida (11/19/17)
	19		Ria'n Holland (Mercer) at La Salle (12/17/17)
	19		Fletcher Magee (Wofford) at UNCG (12/30/17)
Field goal percentage	.900	(9-10)	Hayden Brown (The Citadel) at Virginia Tech (11/12/17)
	.900	(9-10)	D. Denzel-Dyson (Samford) vs Southeastern La. (11/24/17)
	.889	(8-9)	Matt Rafferty (Furman) vs UNC Asheville (12/05/17)
	.889	(8-9)	Bo Hodges (ETSU) vs Hiwassee (12/10/17)
	.818	(9-11)	James Dickey (UNCG) at Presbyterian (11/28/17)
	.818	(9-11)	Devin Sibley (Furman) at UNCW (12/17/17)
	.818	(9-11)	Fletcher Magee (Wofford) vs VMI (01/04/18)
3-Pt FG made	8		Francis Alonso (UNCG) vs Delaware (11/20/17)
	8		Fletcher Magee (Wofford) vs Georgia Tech (12/06/17)
	7		Fletcher Magee (Wofford) at California (11/16/17)
	7		Francis Alonso (UNCG) at Wake Forest (11/24/17)
	7		Francis Alonso (UNCG) at Liberty (12/02/17)
3-Pt FG attempts	19		Francis Alonso (UNCG) at Liberty (12/02/17)
	14		Devontavius Payne (ETSU) at Savannah State (11/13/17)
	14		Matt Frierson (The Citadel) vs Marist (12/01/17)
	14		Fletcher Magee (Wofford) vs Georgia Tech (12/06/17)
	14		Matt Halvorsen (Western Carolina) at Samford (01/06/18)
3-Pt percentage	1.000	(5-5)	D. Denzel-Dyson (Samford) vs Southeastern La. (11/24/17)
	1.000	(5-5)	Fletcher Magee (Wofford) at Coastal Carolina (11/29/17)
	.833	(5-6)	Preston Parks (The Citadel) vs Oglethorpe (11/10/17)
	.800	(8-10)	Francis Alonso (UNCG) vs Delaware (11/20/17)
	.750	(6-8)	Deriece Parks (Western Carolina) vs Appalachian State (12/04/17)
	.750	(6-8)	Ria'n Holland (Mercer) vs Florida A&M (12/09/17)
	.750	(6-8)	Fletcher Magee (Wofford) vs VMI (01/04/18)
Free throws made	12		Bubba Parham (VMI) at NC State (11/10/17)
	11		Ria'n Holland (Mercer) at UCF (11/10/17)
	10		Desonta Bradford (ETSU) vs Fort Wayne (11/25/17)
	10		Mike Amius (Western Carolina) at Col. of Charleston (11/30/17)
	10		Trevor Stumpe (Wofford) vs The Citadel (01/06/18)
Free throw attempts	12		Bubba Parham (VMI) at NC State (11/10/17)
	12		Desonta Bradford (ETSU) vs Fort Wayne (11/25/17)
	12		Mike Amius (Western Carolina) at Col. of Charleston (11/30/17)
	12		Trevor Stumpe (Wofford) vs The Citadel (01/06/18)

	11	Ria'n Holland (Mercer) at UCF (11/10/17)
	11	Makinde London (Chattanooga) vs Jacksonville State (11/21/17)
	11	Desonta Bradford (ETSU) at Fordham (11/29/17)
	11	Francis Alonso (UNCG) at Liberty (12/02/17)
	11	Josh Sharkey (Samford) vs Thomas University (12/15/17)
	11	Joshua Phillips (Chattanooga) vs ETSU (01/06/18)
Free throw percentage	1.000 (12-12)	Bubba Parham (VMI) at NC State (11/10/17)
	1.000 (11-11)	Ria'n Holland (Mercer) at UCF (11/10/17)
	1.000 (8-8)	Matt Halvorsen (Western Carolina) vs Appalachian State (12/04/17)
	1.000 (8-8)	Desmond Ringer (Mercer) at Furman (01/06/18)
	.900 (9-10)	Demetre Rivers (Mercer) vs Alabama (12/19/17)
Rebounds	18	Makinde London (Chattanooga) at Marshall (12/05/17)
	16	Matt Rafferty (Furman) vs Bob Jones (11/10/17)
	14	Matt Rafferty (Furman) vs Tennessee Tech (12/02/17)
	14	James Dickey (UNCG) at Liberty (12/02/17)
	13	Jordan Strawberry (Mercer) at Liberty (11/17/17)
	13	James Dickey (UNCG) at Presbyterian (11/28/17)
	13	Cameron Jackson (Wofford) vs The Citadel (01/06/18)
Assists	14	Rodney Chatman (Chattanooga) at Jacksonville State (12/21/17)
	10	Justin Coleman (Samford) vs Miss. Valley State (11/26/17)
	9	Justin Coleman (Samford) vs Alabama A&M (11/13/17)
	9	Keith Smith (VMI) vs Presbyterian (11/18/17)
	9	Preston Parks (The Citadel) vs Trinity Baptist (11/21/17)
	9	Christen Cunningham (Samford) vs Southeastern La. (11/24/17)
	9	Justin Coleman (Samford) vs Asbury (12/18/17)
	9	Jermaine Long (ETSU) at Samford (01/04/18)
	9	Josh Sharkey (Samford) vs ETSU (01/04/18)
	9	Justin Coleman (Samford) vs Western Carolina (01/06/18)
Steals	8	Desmond Johnson (Western Carolina) at The Citadel (12/30/17)
	6	Marcus Cohen (Mercer) vs Toccoa Falls (11/12/17)
	6	Cameron Jackson (Wofford) vs Washington & Lee (11/12/17)
	5	Ria'n Holland (Mercer) vs Jackson State (11/14/17)
	5	Frankie Johnson (The Citadel) vs Trinity Baptist (11/21/17)
	5	Matt Rafferty (Furman) vs Tennessee Tech (12/02/17)
	5	Isaiah Miller (UNCG) at Liberty (12/02/17)
	5	Matt Frierson (The Citadel) vs Point University (12/16/17)
	5	Jalan McCloud (ETSU) vs Tusculum (12/28/17)
	5	Quayson Williams (The Citadel) at Wofford (01/06/18)
Blocked shots	6	Cameron Jackson (Wofford) at North Carolina (12/20/17)
	6	Zane Najdawi (The Citadel) vs Western Carolina (12/30/17)
	5	James Dickey (UNCG) vs Longwood (11/21/17)
	5	James Dickey (UNCG) vs UNCW (12/13/17)
	5	Peter Jurkin (ETSU) at Xavier (12/16/17)
Turnovers	8	Frankie Johnson (The Citadel) vs Western Carolina (12/30/17)
	7	James Dickey (UNCG) vs UNCW (12/13/17)
	7	Keith Smith (VMI) at VCU (12/22/17)
	6	Josh Sharkey (Samford) at Arkansas (11/10/17)
	6	Desonta Bradford (ETSU) at Savannah State (11/13/17)
	6	Christen Cunningham (Samford) vs Southeastern La. (11/24/17)
	6	Rodney Chatman (Chattanooga) at Marshall (12/05/17)
	6	Josh Sharkey (Samford) at Clemson (12/09/17)
	6	Desmond Ringer (Mercer) vs Alabama (12/19/17)
	6	D. Denzel-Dyson (Samford) vs Chattanooga (12/30/17)
	6	Makinde London (Chattanooga) at Samford (12/30/17)
	6	Quayson Williams (The Citadel) at Furman (01/04/18)

2017-18 Southern Conference
CONFERENCE BASKETBALL STATISTICS
through games of Jan 8, 2018 (Conference games only)

SCORING OFFENSE	G	W-L	Pts	Avg/G
1. Furman	3	3-0	268	89.3
Wofford	3	2-1	268	89.3
3. ETSU	3	3-0	249	83.0
4. The Citadel	3	0-3	238	79.3
5. Samford	3	2-1	230	76.7
6. Western Carolina	3	2-1	227	75.7
7. UNCG	2	2-0	134	67.0
8. Mercer	2	0-2	126	63.0
9. Chattanooga	3	0-3	185	61.7
10. VMI	3	0-3	171	57.0

SCORING DEFENSE	G	Pts	Avg/G
1. UNCG	2	128	64.0
2. ETSU	3	193	64.3
3. Furman	3	195	65.0
4. Wofford	3	216	72.0
5. Samford	3	217	72.3
6. Mercer	2	148	74.0
7. Western Carolina	3	227	75.7
8. Chattanooga	3	233	77.7
9. VMI	3	242	80.7
10. The Citadel	3	297	99.0

SCORING MARGIN	G	Offense	Defense	Margin
1. Furman	3	89.3	65.0	+24.3
2. ETSU	3	83.0	64.3	+18.7
3. Wofford	3	89.3	72.0	+17.3
4. Samford	3	76.7	72.3	+4.3
5. UNCG	2	67.0	64.0	+3.0
6. Western Carolina	3	75.7	75.7	+0.0
7. Mercer	2	63.0	74.0	-11.0
8. Chattanooga	3	61.7	77.7	-16.0
9. The Citadel	3	79.3	99.0	-19.7
10. VMI	3	57.0	80.7	-23.7

FREE THROW PCT	G	FTM	FTA	Pct.
1. UNCG	2	24	30	.800
Samford	3	48	60	.800
3. Wofford	3	41	53	.774
4. VMI	3	36	50	.720
5. Mercer	2	23	32	.719
6. ETSU	3	35	49	.714
7. Western Carolina	3	47	68	.691
8. Furman	3	37	61	.607
9. The Citadel	3	46	84	.548
10. Chattanooga	3	25	47	.532

FIELD GOAL PERCENTAGE	G	FGM	FGA	Pct.
1. ETSU	3	93	161	.578
2. Samford	3	81	151	.536
3. Wofford	3	94	177	.531
4. Furman	3	95	184	.516
5. Mercer	2	47	104	.452
6. UNCG	2	46	109	.422
7. Western Carolina	3	80	199	.402
8. Chattanooga	3	67	169	.396
9. The Citadel	3	77	201	.383
10. VMI	3	56	154	.364

FIELD GOAL PCT DEFENSE	G	FGM	FGA	Pct.
1. Furman	3	68	173	.393
2. ETSU	3	69	166	.416
3. Wofford	3	73	175	.417
4. UNCG	2	44	103	.427
5. Samford	3	77	172	.448
6. Western Carolina	3	73	161	.453
7. The Citadel	3	99	209	.474
8. VMI	3	89	179	.497
9. Mercer	2	54	103	.524
10. Chattanooga	3	90	168	.536

3-POINT FG PCT	G	3FGM	3FGA	Pct.
1. Wofford	3	39	78	.500
2. ETSU	3	28	57	.491
3. Furman	3	41	99	.414
4. Samford	3	20	54	.370
5. VMI	3	23	63	.365
6. UNCG	2	18	51	.353
7. The Citadel	3	38	117	.325
8. Chattanooga	3	26	83	.313
9. Western Carolina	3	20	69	.290
10. Mercer	2	9	32	.281

3-POINT FG PCT DEFENSE	G	3FGM	3FGA	Pct.
1. ETSU	3	17	55	.309
2. Chattanooga	3	15	46	.326
3. Furman	3	24	73	.329
4. Western Carolina	3	32	93	.344
5. Wofford	3	31	88	.352
6. The Citadel	3	35	90	.389
Samford	3	35	90	.389
8. Mercer	2	18	46	.391
9. UNCG	2	19	45	.422
10. VMI	3	36	77	.468

REBOUNDING OFFENSE	G	Rebounds	Avg/G
1. Western Carolina	3	130	43.3
2. The Citadel	3	127	42.3
3. Wofford	3	113	37.7
4. UNCG	2	71	35.5
5. Furman	3	106	35.3
6. Mercer	2	69	34.5
7. ETSU	3	98	32.7
8. Samford	3	94	31.3
9. VMI	3	88	29.3
10. Chattanooga	3	79	26.3

REBOUNDING DEFENSE	G	Rebounds	Avg/G
1. Mercer	2	50	25.0
2. Samford	3	87	29.0
3. ETSU	3	88	29.3
4. UNCG	2	59	29.5
5. Wofford	3	93	31.0
6. Western Carolina	3	107	35.7
7. Furman	3	109	36.3
8. VMI	3	114	38.0
9. Chattanooga	3	119	39.7
10. The Citadel	3	149	49.7

2017-18 Southern Conference
CONFERENCE BASKETBALL STATISTICS
through games of Jan 8, 2018 (Conference games only)

REBOUNDING MARGIN	G	Team	Avg.	Opp.	Avg.	Margin
1.	2	Mercer	69	34.5	50	25.0 +9.5
2.	3	Western Carolina	130	43.3	107	35.7 +7.7
3.	3	Wofford	113	37.7	93	31.0 +6.7
4.	2	UNCG	71	35.5	59	29.5 +6.0
5.	3	ETSU	98	32.7	88	29.3 +3.3
6.	3	Samford	94	31.3	87	29.0 +2.3
7.	3	Furman	106	35.3	109	36.3 -1.0
8.	3	The Citadel	127	42.3	149	49.7 -7.3
9.	3	VMI	88	29.3	114	38.0 -8.7
10.	3	Chattanooga	79	26.3	119	39.7 -13.3

BLOCKED SHOTS	G	No.	Avg/G
1.	3	ETSU	12 4.0
2.	3	Furman	10 3.3
	3	Chattanooga	10 3.3
4.	2	UNCG	6 3.0
	3	The Citadel	9 3.0
6.	3	Wofford	8 2.7
7.	3	Western Carolina	7 2.3
8.	2	Mercer	4 2.0
9.	3	VMI	5 1.7
	3	Samford	5 1.7

ASSISTS	G	No.	Avg/G
1.	3	Furman	66 22.0
2.	3	ETSU	56 18.7
3.	3	Wofford	50 16.7
4.	3	Samford	48 16.0
5.	3	The Citadel	47 15.7
6.	3	Chattanooga	41 13.7
7.	3	Western Carolina	39 13.0
	2	UNCG	26 13.0
9.	3	VMI	33 11.0
10.	2	Mercer	19 9.5

STEALS	G	No.	Avg/G
1.	3	Western Carolina	32 10.7
	3	The Citadel	32 10.7
3.	3	Furman	27 9.0
4.	3	ETSU	24 8.0
5.	3	Samford	23 7.7
6.	3	Wofford	21 7.0
7.	3	Chattanooga	20 6.7
8.	3	VMI	16 5.3
9.	2	UNCG	10 5.0
10.	2	Mercer	8 4.0

TURNOVER MARGIN	G	Team	Avg.	Opp.	Avg.	Margin
1.	3	Furman	37	12.3	54	18.0 +5.7
2.	3	ETSU	41	13.7	46	15.3 +1.7
3.	3	Chattanooga	43	14.3	47	15.7 +1.3
	3	Western Carolina	47	15.7	51	17.0 +1.3
5.	3	Wofford	45	15.0	46	15.3 +0.3
6.	3	The Citadel	55	18.3	55	18.3 +0.0
7.	2	UNCG	27	13.5	26	13.0 -0.5
8.	3	Samford	50	16.7	45	15.0 -1.7
9.	3	VMI	52	17.3	39	13.0 -4.3
10.	2	Mercer	34	17.0	22	11.0 -6.0

ASSIST/TURNOVER RATIO	G	Ast.	Avg.	T/O	Avg.	Ratio
1.	3	Furman	66	22.0	37	12.3 1.8
2.	3	ETSU	56	18.7	41	13.7 1.4
3.	3	Wofford	50	16.7	45	15.0 1.1
4.	2	UNCG	26	13.0	27	13.5 1.0
5.	3	Samford	48	16.0	50	16.7 1.0
6.	3	Chattanooga	41	13.7	43	14.3 1.0
7.	3	The Citadel	47	15.7	55	18.3 0.9
8.	3	Western Carolina	39	13.0	47	15.7 0.8
9.	3	VMI	33	11.0	52	17.3 0.6
10.	2	Mercer	19	9.5	34	17.0 0.6

OFFENSIVE REBOUNDS	G	No.	Avg/G
1.	3	Western Carolina	53 17.7
2.	3	The Citadel	42 14.0
3.	2	Mercer	27 13.5
4.	2	UNCG	22 11.0
5.	3	Chattanooga	31 10.3
6.	3	Wofford	29 9.7
7.	3	Furman	27 9.0
8.	3	Samford	25 8.3
9.	3	ETSU	24 8.0
10.	3	VMI	21 7.0

DEFENSIVE REBOUNDS	G	No.	Avg/G
1.	3	The Citadel	85 28.3
2.	3	Wofford	84 28.0
3.	3	Furman	79 26.3
4.	3	Western Carolina	77 25.7
5.	3	ETSU	74 24.7
6.	2	UNCG	49 24.5
7.	3	Samford	69 23.0
8.	3	VMI	67 22.3
9.	2	Mercer	42 21.0
10.	3	Chattanooga	48 16.0

DEFENSIVE REB PCT.	G	D-Reb	Opp. OR	D-Reb%
1.	2	UNCG	49	16 .754
2.	3	Wofford	84	30 .737
	2	Mercer	42	15 .737
4.	3	Western Carolina	77	30 .720
5.	3	Furman	79	32 .712
6.	3	VMI	67	28 .705
7.	3	Samford	69	34 .670
8.	3	ETSU	74	37 .667
9.	3	The Citadel	85	45 .654
10.	3	Chattanooga	48	34 .585

OFFENSIVE REB PCT.	G	O-Reb	Opp. DR	O-Reb%
1.	2	Mercer	27	35 .435
2.	3	Western Carolina	53	77 .408
3.	2	UNCG	22	43 .338
4.	3	Samford	25	53 .321
5.	3	ETSU	24	51 .320
6.	3	Wofford	29	63 .315
7.	3	The Citadel	42	104 .288
8.	3	Chattanooga	31	85 .267
9.	3	Furman	27	77 .260
10.	3	VMI	21	86 .196

2017-18 Southern Conference
CONFERENCE BASKETBALL STATISTICS
through games of Jan 8, 2018 (Conference games only)

3-POINT FG MADE	G	No.	Avg/G
1. Furman	3	41	13.7
2. Wofford	3	39	13.0
3. The Citadel	3	38	12.7
4. ETSU	3	28	9.3
5. UNCG	2	18	9.0
6. Chattanooga	3	26	8.7
7. VMI	3	23	7.7
8. Western Carolina	3	20	6.7
Samford	3	20	6.7
10. Mercer	2	9	4.5

2017-18 Southern Conference
CONFERENCE BASKETBALL STATISTICS
through games of Jan 8, 2018 (Conference games only)

Team	Conference	Pct.	PF	PA	Overall	Pct.	PF	PA	Current unbeaten streak
Furman	3-0	1.000	89.3	65.0	3-0	1.000	89.3	65.0	ETSU -- 3
ETSU	3-0	1.000	83.0	64.3	3-0	1.000	83.0	64.3	Furman -- 3
UNCG	2-0	1.000	67.0	64.0	2-0	1.000	67.0	64.0	Wofford -- 2
Wofford	2-1	.667	89.3	72.0	2-1	.667	89.3	72.0	UNCG -- 2
Samford	2-1	.667	76.7	72.3	2-1	.667	76.7	72.3	Samford -- 1
Western Carolina	2-1	.667	75.7	75.7	2-1	.667	75.7	75.7	
Mercer	0-2	.000	63.0	74.0	0-2	.000	63.0	74.0	
The Citadel	0-3	.000	79.3	99.0	0-3	.000	79.3	99.0	
Chattanooga	0-3	.000	61.7	77.7	0-3	.000	61.7	77.7	
VMI	0-3	.000	57.0	80.7	0-3	.000	57.0	80.7	

TEAM SUMMARIES	G	PF-PA	Avg score	Margin	FG-FGA	Pct.	3FG-FGA	Pct.	FT-FTA	Pct.	RebF	RebA	Margin
Chattanooga	3	185-233	61.7-77.7	-16.0	67-169	.396	26-83	.313	25-47	.532	79	119	-13.3
ETSU	3	249-193	83.0-64.3	+18.7	93-161	.578	28-57	.491	35-49	.714	98	88	+3.3
Furman	3	268-195	89.3-65.0	+24.3	95-184	.516	41-99	.414	37-61	.607	106	109	-1.0
Mercer	2	126-148	63.0-74.0	-11.0	47-104	.452	9-32	.281	23-32	.719	69	50	+9.5
Samford	3	230-217	76.7-72.3	+4.3	81-151	.536	20-54	.370	48-60	.800	94	87	+2.3
The Citadel	3	238-297	79.3-99.0	-19.7	77-201	.383	38-117	.325	46-84	.548	127	149	-7.3
UNCG	2	134-128	67.0-64.0	+3.0	46-109	.422	18-51	.353	24-30	.800	71	59	+6.0
VMI	3	171-242	57.0-80.7	-23.7	56-154	.364	23-63	.365	36-50	.720	88	114	-8.7
Western Carolina	3	227-227	75.7-75.7	+0.0	80-199	.402	20-69	.290	47-68	.691	130	107	+7.7
Wofford	3	268-216	89.3-72.0	+17.3	94-177	.531	39-78	.500	41-53	.774	113	93	+6.7

ATTENDANCE	Home	Average	Away	Average	Neutral	Average	Total	Average
Chattanooga	2-8288	4144	1-1067	1067	0-0	0	3-9355	3118
ETSU	0-0	0	3-8407	2802	0-0	0	3-8407	2802
Furman	2-3511	1756	1-637	637	0-0	0	3-4148	1383
Mercer	1-3069	3069	1-2002	2002	0-0	0	2-5071	2536
Samford	3-2848	949	0-0	0	0-0	0	3-2848	949
The Citadel	1-546	546	2-4587	2294	0-0	0	3-5133	1711
UNCG	1-2420	2420	1-571	571	0-0	0	2-2991	1496
VMI	2-1208	604	1-1879	1879	0-0	0	3-3087	1029
Western Carolina	0-0	0	3-5277	1759	0-0	0	3-5277	1759
Wofford	2-4957	2478	1-2420	2420	0-0	0	3-7377	2459
Totals	14-26847	1918	14-26847	1918	0-0	0	28-53694	1918

2017-18 Southern Conference
INDIVIDUAL BASKETBALL STATISTICS
through games of Jan 8, 2018 (Conference games only)

To be ranked, a player must appear in at least 75.0% of their team's games.

SCORING							REBOUNDING						
	Cl	G	FG	3FG	FT	Pts Avg/G		Cl	G	Off	Def	Total	Avg/G
1. Francis Alonso-UNCG	Jr	2	13	9	10	45 22.5	1. Desmond Ringer-MER	Sr	2	10	9	19	9.5
2. Fletcher Magee-WOF	Jr	3	18	13	8	57 19.0	2. Matt Rafferty-FUR	Jr	3	11	15	26	8.7
3. Mike Amius-WCU	Jr	3	21	0	10	52 17.3	Cameron Jackson-WOF	Jr	3	11	15	26	8.7
4. Trevor Stumpe-WOF	So	3	16	7	12	51 17.0	4. James Dickey-UNCG	So	2	9	7	16	8.0
Bubba Parham-VMI	Fr	3	17	9	8	51 17.0	5. Makinde London-UTC	Jr	3	5	15	20	6.7
6. Jordan Lyons-FUR	So	3	14	12	9	49 16.3	6. Marc Gosselin-WCU	Jr	3	5	14	19	6.3
7. Desmond Ringer-MER	Sr	2	12	0	8	32 16.0	Peter Jurkin-ETSU	Sr	3	4	15	19	6.3
8. Justin Coleman-SAM	Jr	3	16	1	14	47 15.7	8. Eric Adams-SAM	Sr	3	8	10	18	6.0
9. Devin Sibley-FUR	Sr	3	18	6	4	46 15.3	Austin Vereen-VMI	Jr	3	3	15	18	6.0
10. Daniel Fowler-FUR	Sr	3	14	9	7	44 14.7	Kaelon Harris-CIT	So	3	8	10	18	6.0
11. Desonta Bradford-ETSU	Sr	3	17	4	5	43 14.3	Stephon Jelks-MER	Sr	2	3	9	12	6.0
12. Makinde London-UTC	Jr	3	17	5	3	42 14.0	12. Deriece Parks-WCU	Sr	3	5	12	17	5.7
13. Alex Thompson-SAM	Sr	3	14	3	10	41 13.7	13. Trevor Stumpe-WOF	So	3	6	10	16	5.3
Nat Dixon-UTC	Jr	3	13	9	6	41 13.7	Derrick Brooks-WOF	Sr	3	4	12	16	5.3
15. Austin Vereen-VMI	Jr	3	12	9	7	40 13.3	Mike Amius-WCU	Jr	3	6	10	16	5.3
Quayson Williams-CIT	Jr	3	13	9	5	40 13.3	16. Maurice Smith-WCU	So	3	5	10	15	5.0
17. Cameron Jackson-WOF	Jr	3	18	0	3	39 13.0	Marvin Smith-UNCG	Sr	2	3	7	10	5.0
18. Peter Jurkin-ETSU	Sr	3	12	1	13	38 12.7	Demetre Rivers-MER	Sr	2	3	7	10	5.0
19. James Dickey-UNCG	So	2	9	0	7	25 12.5	19. Hayden Brown-CIT	Fr	3	2	12	14	4.7
20. Jalan McCloud-ETSU	Sr	3	14	5	4	37 12.3	Devin Sibley-FUR	Sr	3	1	13	14	4.7
Matt Frierson-CIT	Jr	3	11	11	4	37 12.3							
22. Rodney Chatman-UTC	So	3	13	7	2	35 11.7							
23. Ria'n Holland-MER	Sr	2	9	1	4	23 11.5							
24. Triston Chambers-SAM	So	3	11	8	3	33 11.0							
25. Joshua Phillips-UTC	Sr	3	13	0	6	32 10.7							
26. Bo Hodges-ETSU	Fr	3	12	3	4	31 10.3							
D. Denzel-Dyson-SAM	Sr	3	10	6	5	31 10.3							
Matt Rafferty-FUR	Jr	3	13	1	4	31 10.3							
29. Desmond Johnson-WCU	Fr	3	12	1	5	30 10.0							
Zane Najdawi-CIT	Jr	3	11	6	2	30 10.0							

FIELD GOAL PCT						ASSISTS			
	Cl	G	FGM	FGA	Pct.		Cl	G	No. Avg/G
1. Eric Adams-SAM	Sr	3	11	13	.846	1. Josh Sharkey-SAM	So	3	21 7.0
2. Cameron Jackson-WOF	Jr	3	18	24	.750	2. Justin Coleman-SAM	Jr	3	20 6.7
3. Mladen Armus-ETSU	Fr	3	11	15	.733	3. Jermaine Long-ETSU	Sr	3	15 5.0
4. Bo Hodges-ETSU	Fr	3	12	18	.667	Jalan McCloud-ETSU	Sr	3	15 5.0
5. Matt Rafferty-FUR	Jr	3	13	20	.650	5. Ria'n Holland-MER	Sr	2	9 4.5
6. Desmond Ringer-MER	Sr	2	12	19	.632	Demetrius Troy-UNCG	Jr	2	9 4.5
7. Marcus Cohen-MER	Fr	2	8	13	.615	7. Rodney Chatman-UTC	So	3	12 4.0
8. Triston Chambers-SAM	So	3	11	18	.611	Daniel Fowler-FUR	Sr	3	12 4.0
9. Desonta Bradford-ETSU	Sr	3	17	28	.607	Desonta Bradford-ETSU	Sr	3	12 4.0
10. Peter Jurkin-ETSU	Sr	3	12	20	.600	10. Deriece Parks-WCU	Sr	3	11 3.7
11. Zane Najdawi-CIT	Jr	3	11	19	.579	Storm Murphy-WOF	Fr	3	11 3.7
12. Storm Murphy-WOF	Fr	3	9	16	.563	Matt Rafferty-FUR	Jr	3	11 3.7
13. John Davis-FUR	Sr	3	10	18	.556	13. Andrew Brown-FUR	Jr	3	10 3.3
14. Mike Amius-WCU	Jr	3	21	38	.553	Keith Smith-VMI	So	3	10 3.3
15. Bubba Parham-VMI	Fr	3	17	32	.531	Devin Sibley-FUR	Sr	3	10 3.3

2017-18 Southern Conference
INDIVIDUAL BASKETBALL STATISTICS
through games of Jan 8, 2018 (Conference games only)

FREE THROW PCT					
	Cl	G	FTM	FTA	Pct.
1. Jordan Lyons-FUR	So	3	9	9	1.000
Desmond Ringer-MER	Sr	2	8	8	1.000
Fletcher Magee-WOF	Jr	3	8	8	1.000
4. Justin Coleman-SAM	Jr	3	14	15	.933
5. Peter Jurkin-ETSU	Sr	3	13	14	.929
6. Francis Alonso-UNCG	Jr	2	10	11	.909
Alex Thompson-SAM	Sr	3	10	11	.909
8. Daniel Fowler-FUR	Sr	3	7	8	.875
9. Trevor Stumpe-WOF	So	3	12	14	.857
10. Bubba Parham-VMI	Fr	3	8	10	.800
Demetre Rivers-MER	Sr	2	4	5	.800
12. Austin Vereen-VMI	Jr	3	7	9	.778
James Dickey-UNCG	So	2	7	9	.778
14. Devin Peterson-WCU	Sr	3	6	8	.750
Marvin Smith-UNCG	Sr	2	6	8	.750
Deriece Parks-WCU	Sr	3	6	8	.750
Josh Sharkey-SAM	So	3	6	8	.750

STEALS				
	Cl	G	No.	Avg/G
1. Desmond Johnson-WCU	Fr	3	10	3.3
2. Quayson Williams-CIT	Jr	3	9	3.0
3. Mike Amius-WCU	Jr	3	7	2.3
John Davis-FUR	Sr	3	7	2.3
5. Daniel Fowler-FUR	Sr	3	6	2.0
David Jean-Baptiste-UTC	Fr	3	6	2.0
Jalan McCloud-ETSU	Sr	3	6	2.0
Demetre Rivers-MER	Sr	2	4	2.0
9. Desonta Bradford-ETSU	Sr	3	5	1.7
Alex Reed-CIT	Fr	3	5	1.7
Cameron Jackson-WOF	Jr	3	5	1.7
Hayden Brown-CIT	Fr	3	5	1.7
Josh Sharkey-SAM	So	3	5	1.7
Bo Hodges-ETSU	Fr	3	5	1.7
15. James Dickey-UNCG	So	2	3	1.5

3-POINT FG PCT					
	Cl	G	3FG	FGA	Pct.
1. Jermaine Long-ETSU	Sr	3	3	3	1.000
2. Bo Hodges-ETSU	Fr	3	3	4	.750
3. David Burrell-ETSU	Sr	3	4	6	.667
4. Triston Chambers-SAM	So	3	8	13	.615
5. Fletcher Magee-WOF	Jr	3	13	23	.565
6. Garrett Collins-UNCG	Sr	2	5	9	.556
7. Zane Najdawi-CIT	Jr	3	6	11	.545
8. Austin Vereen-VMI	Jr	3	9	17	.529
Bubba Parham-VMI	Fr	3	9	17	.529
10. Jordan Lyons-FUR	So	3	12	24	.500
Quayson Williams-CIT	Jr	3	9	18	.500
Nathan Hoover-WOF	So	3	5	10	.500
Jalan McCloud-ETSU	Sr	3	5	10	.500
Malik Massey-UNCG	So	2	2	4	.500
Stephon Jelks-MER	Sr	2	2	4	.500

3-POINT FG MADE				
	Cl	G	3FG	Avg/G
1. Francis Alonso-UNCG	Jr	2	9	4.5
2. Fletcher Magee-WOF	Jr	3	13	4.3
3. Jordan Lyons-FUR	So	3	12	4.0
4. Matt Frierson-CIT	Jr	3	11	3.7
5. Bubba Parham-VMI	Fr	3	9	3.0
Daniel Fowler-FUR	Sr	3	9	3.0
Quayson Williams-CIT	Jr	3	9	3.0
Nat Dixon-UTC	Jr	3	9	3.0
Austin Vereen-VMI	Jr	3	9	3.0
10. Triston Chambers-SAM	So	3	8	2.7
11. Garrett Collins-UNCG	Sr	2	5	2.5
12. Matt Halvorsen-WCU	Fr	3	7	2.3
Trevor Stumpe-WOF	So	3	7	2.3
Rodney Chatman-UTC	So	3	7	2.3
15. Zane Najdawi-CIT	Jr	3	6	2.0
Devin Sibley-FUR	Sr	3	6	2.0
D. Denzel-Dyson-SAM	Sr	3	6	2.0

BLOCKED SHOTS				
	Cl	G	No.	Avg/G
1. Zane Najdawi-CIT	Jr	3	8	2.7
2. James Dickey-UNCG	So	2	5	2.5
3. Peter Jurkin-ETSU	Sr	3	6	2.0
Cameron Jackson-WOF	Jr	3	6	2.0
5. Matt Rafferty-FUR	Jr	3	5	1.7
Eric Adams-SAM	Sr	3	5	1.7
7. Makinde London-UTC	Jr	3	4	1.3
8. Joshua Phillips-UTC	Sr	3	3	1.0
Fred Iruafemi-VMI	Sr	3	3	1.0
Cory Kilby-MER	Jr	2	2	1.0
11. Jalen Williams-FUR	So	3	2	0.7
Desmond Johnson-WCU	Fr	3	2	0.7
David Burrell-ETSU	Sr	3	2	0.7
Marc Gosselin-WCU	Jr	3	2	0.7
Nat Dixon-UTC	Jr	3	2	0.7
Bo Hodges-ETSU	Fr	3	2	0.7

ASSIST/TURNOVER RATIO					
	Cl	G	Ast.	T/O	Ratio
1. Daniel Fowler-FUR	Sr	3	12	3	4.0
2. Jermaine Long-ETSU	Sr	3	15	4	3.8
3. Matt Rafferty-FUR	Jr	3	11	3	3.7
4. Andrew Brown-FUR	Jr	3	10	3	3.3
5. Josh Sharkey-SAM	So	3	21	7	3.0
Demetrius Troy-UNCG	Jr	2	9	3	3.0
7. Jalan McCloud-ETSU	Sr	3	15	6	2.5
8. Justin Coleman-SAM	Jr	3	20	10	2.0
9. Trevor Stumpe-WOF	So	3	9	5	1.8
10. Rodney Chatman-UTC	So	3	12	7	1.7
11. Storm Murphy-WOF	Fr	3	11	7	1.6
12. Ria'n Holland-MER	Sr	2	9	7	1.3
13. Desonta Bradford-ETSU	Sr	3	12	10	1.2
Marcus Cohen-MER	Fr	2	6	5	1.2
15. Deriece Parks-WCU	Sr	3	11	10	1.1

2017-18 Southern Conference
INDIVIDUAL BASKETBALL STATISTICS
through games of Jan 8, 2018 (Conference games only)

OFFENSIVE REBOUNDS	Cl	G	No.	Avg/G
1. Desmond Ringer-MER	Sr	2	10	5.0
2. James Dickey-UNCG	So	2	9	4.5
3. Matt Rafferty-FUR	Jr	3	11	3.7
Cameron Jackson-WOF	Jr	3	11	3.7
5. Kaelon Harris-CIT	So	3	8	2.7
Eric Adams-SAM	Sr	3	8	2.7
Haboubacar Mutombo-WCU	Sr	3	8	2.7
8. Joshua Phillips-UTC	Sr	3	6	2.0
Tyler Creamer-VMI	So	3	6	2.0
Trevor Stumpe-WOF	So	3	6	2.0
Leandro Allende-CIT	So	3	6	2.0
Mike Amius-WCU	Jr	3	6	2.0
13. Deriece Parks-WCU	Sr	3	5	1.7
Mladen Armus-ETSU	Fr	3	5	1.7
Maurice Smith-WCU	So	3	5	1.7
Marc Gosselin-WCU	Jr	3	5	1.7
Makinde London-UTC	Jr	3	5	1.7
Jonathan Bryant II-UTC	Fr	3	5	1.7

DEFENSIVE REBOUNDS	Cl	G	No.	Avg/G
1. Matt Rafferty-FUR	Jr	3	15	5.0
Cameron Jackson-WOF	Jr	3	15	5.0
Peter Jurkin-ETSU	Sr	3	15	5.0
Austin Vereen-VMI	Jr	3	15	5.0
Makinde London-UTC	Jr	3	15	5.0
6. Marc Gosselin-WCU	Jr	3	14	4.7
7. Desmond Ringer-MER	Sr	2	9	4.5
Stephon Jelks-MER	Sr	2	9	4.5
9. Devin Sibley-FUR	Sr	3	13	4.3
10. Derrick Brooks-WOF	Sr	3	12	4.0
Hayden Brown-CIT	Fr	3	12	4.0
David Burrell-ETSU	Sr	3	12	4.0
Deriece Parks-WCU	Sr	3	12	4.0
14. Bo Hodges-ETSU	Fr	3	11	3.7
15. Marvin Smith-UNCG	Sr	2	7	3.5
Demetre Rivers-MER	Sr	2	7	3.5
James Dickey-UNCG	So	2	7	3.5
Francis Alonso-UNCG	Jr	2	7	3.5

MINUTES PLAYED	Cl	G	No.	Avg/G
1. Ria'n Holland-MER	Sr	2	77	38.5
2. Makale Foreman-UTC	So	3	114	38.0
3. Nat Dixon-UTC	Jr	3	110	36.7
4. Demetre Rivers-MER	Sr	2	67	33.5
5. Desonta Bradford-ETSU	Sr	3	98	32.7
6. Francis Alonso-UNCG	Jr	2	65	32.5
7. Rodney Chatman-UTC	So	3	97	32.3
8. Justin Coleman-SAM	Jr	3	95	31.7
9. Deriece Parks-WCU	Sr	3	93	31.0
10. Austin Vereen-VMI	Jr	3	92	30.7

2017-18 Southern Conference
Conference Team Highs
through games of Jan 8, 2018 (Conference games only)

TEAM HIGHS (highest totals made by)

Points	109	Wofford vs The Citadel (01/06/18)
	107	Furman vs The Citadel (01/04/18)
	92	Wofford vs VMI (01/04/18)
	92	The Citadel at Wofford (01/06/18)
	90	ETSU at Samford (01/04/18)
Margin	40 (107-67)	Furman vs The Citadel (01/04/18)
	39 (92-53)	Wofford vs VMI (01/04/18)
	30 (87-57)	Furman at VMI (12/30/17)
	19 (74-55)	ETSU at Mercer (12/31/17)
	19 (85-66)	ETSU at Chattanooga (01/06/18)
Field goals made	39	Furman vs The Citadel (01/04/18)
	36	Wofford vs VMI (01/04/18)
	33	ETSU at Chattanooga (01/06/18)
	33	Wofford vs The Citadel (01/06/18)
	31	Furman at VMI (12/30/17)
	31	ETSU at Samford (01/04/18)
Field goal attempts	76	Western Carolina at The Citadel (12/30/17)
	75	The Citadel at Wofford (01/06/18)
	71	Furman vs The Citadel (01/04/18)
	63	The Citadel vs Western Carolina (12/30/17)
	63	The Citadel at Furman (01/04/18)
Field goal percentage	.617 (29-47)	Samford vs Chattanooga (12/30/17)
	.608 (31-51)	ETSU at Samford (01/04/18)
	.590 (36-61)	Wofford vs VMI (01/04/18)
	.569 (29-51)	ETSU at Mercer (12/31/17)
	.559 (33-59)	ETSU at Chattanooga (01/06/18)
3-Pt FG made	17	Furman vs The Citadel (01/04/18)
	16	Furman at VMI (12/30/17)
	14	Wofford vs The Citadel (01/06/18)
	13	The Citadel vs Western Carolina (12/30/17)
	13	Wofford vs VMI (01/04/18)
	13	The Citadel at Wofford (01/06/18)
3-Pt FG attempts	44	The Citadel vs Western Carolina (12/30/17)
	40	Furman vs The Citadel (01/04/18)
	40	The Citadel at Wofford (01/06/18)
	36	Chattanooga at Samford (12/30/17)
	34	Western Carolina at Samford (01/06/18)
3-Pt percentage	.591 (13-22)	Wofford vs VMI (01/04/18)
	.556 (10-18)	ETSU at Mercer (12/31/17)
	.550 (11-20)	ETSU at Samford (01/04/18)
	.526 (10-19)	Samford vs Western Carolina (01/06/18)
	.516 (16-31)	Furman at VMI (12/30/17)
Free throws made	29	Wofford vs The Citadel (01/06/18)
	23	Western Carolina at The Citadel (12/30/17)
	23	Samford vs Western Carolina (01/06/18)
	19	The Citadel at Wofford (01/06/18)
	18	The Citadel vs Western Carolina (12/30/17)
Free throw attempts	37	Wofford vs The Citadel (01/06/18)
	35	Western Carolina at The Citadel (12/30/17)
	33	The Citadel vs Western Carolina (12/30/17)
	33	The Citadel at Wofford (01/06/18)
	29	Samford vs Western Carolina (01/06/18)
Free throw percentage	1.000 (7-7)	Wofford vs VMI (01/04/18)
	.857 (12-14)	VMI vs Furman (12/30/17)
	.857 (12-14)	UNCG at VMI (01/06/18)

	.846	(11-13)	Samford vs Chattanooga (12/30/17)
	.824	(14-17)	Mercer at Furman (01/06/18)
Rebounds	56		Western Carolina at The Citadel (12/30/17)
	50		The Citadel vs Western Carolina (12/30/17)
	48		Wofford vs The Citadel (01/06/18)
	45		Furman vs The Citadel (01/04/18)
	43		Western Carolina at Chattanooga (01/04/18)
	43		UNCG at VMI (01/06/18)
Assists	31		Furman vs The Citadel (01/04/18)
	24		ETSU at Samford (01/04/18)
	20		Furman at VMI (12/30/17)
	19		Western Carolina at Samford (01/06/18)
	19		Wofford vs The Citadel (01/06/18)
Steals	17		The Citadel at Wofford (01/06/18)
	12		Western Carolina at The Citadel (12/30/17)
	12		Western Carolina at Chattanooga (01/04/18)
	10		Samford vs Chattanooga (12/30/17)
	10		ETSU at Mercer (12/31/17)
	10		Furman vs Mercer (01/06/18)
Blocked shots	6		The Citadel vs Western Carolina (12/30/17)
	5		ETSU at Chattanooga (01/06/18)
	4		UNCG vs Wofford (12/30/17)
	4		Furman at VMI (12/30/17)
	4		ETSU at Mercer (12/31/17)
	4		Furman vs The Citadel (01/04/18)
	4		Chattanooga vs Western Carolina (01/04/18)
Turnovers	22		The Citadel vs Western Carolina (12/30/17)
	20		Samford vs Chattanooga (12/30/17)
	20		VMI vs Furman (12/30/17)
	20		VMI at Wofford (01/04/18)
	20		Wofford vs The Citadel (01/06/18)
Fouls	28		The Citadel vs Western Carolina (12/30/17)
	26		Western Carolina at The Citadel (12/30/17)
	26		The Citadel at Wofford (01/06/18)
	24		ETSU at Chattanooga (01/06/18)
	24		Wofford vs The Citadel (01/06/18)

2017-18 Southern Conference
Conference Individual Highs
through games of Jan 8, 2018 (Conference games only)

INDIVIDUAL PLAYER GAME HIGHS

Points	28		Justin Coleman (Samford) vs Chattanooga (12/30/17)
	27		Mike Amius (Western Carolina) at Chattanooga (01/04/18)
	26		Francis Alonso (UNCG) vs Wofford (12/30/17)
	26		Devin Sibley (Furman) vs The Citadel (01/04/18)
	25		Fletcher Magee (Wofford) vs VMI (01/04/18)
Field goals made	12		Justin Coleman (Samford) vs Chattanooga (12/30/17)
	12		Mike Amius (Western Carolina) at Chattanooga (01/04/18)
	10		Devin Sibley (Furman) vs The Citadel (01/04/18)
	9		Makinde London (Chattanooga) vs Western Carolina (01/04/18)
	9		Fletcher Magee (Wofford) vs VMI (01/04/18)
Field goal attempts	19		Fletcher Magee (Wofford) at UNCG (12/30/17)
	17		Tariq Simmons (The Citadel) vs Western Carolina (12/30/17)
	16		Justin Coleman (Samford) vs Chattanooga (12/30/17)
	16		Francis Alonso (UNCG) vs Wofford (12/30/17)
	16		Devin Sibley (Furman) vs The Citadel (01/04/18)
	16		Mike Amius (Western Carolina) at Chattanooga (01/04/18)
	16		Makinde London (Chattanooga) vs Western Carolina (01/04/18)
Field goal percentage	.818	(9-11)	Fletcher Magee (Wofford) vs VMI (01/04/18)
	.750	(12-16)	Justin Coleman (Samford) vs Chattanooga (12/30/17)
	.750	(12-16)	Mike Amius (Western Carolina) at Chattanooga (01/04/18)
	.667	(8-12)	Jalan McCloud (ETSU) at Mercer (12/31/17)
	.625	(10-16)	Devin Sibley (Furman) vs The Citadel (01/04/18)
3-Pt FG made	6		Francis Alonso (UNCG) vs Wofford (12/30/17)
	6		Fletcher Magee (Wofford) at UNCG (12/30/17)
	6		Fletcher Magee (Wofford) vs VMI (01/04/18)
	6		Matt Halvorsen (Western Carolina) at Samford (01/06/18)
	5		Matt Frierson (The Citadel) vs Western Carolina (12/30/17)
	5		Rodney Chatman (Chattanooga) at Samford (12/30/17)
	5		Bubba Parham (VMI) vs Furman (12/30/17)
	5		Jordan Lyons (Furman) at VMI (12/30/17)
	5		Quayson Williams (The Citadel) at Furman (01/04/18)
	5		Jordan Lyons (Furman) vs The Citadel (01/04/18)
	5		Triston Chambers (Samford) vs Western Carolina (01/06/18)
	5		Nathan Hoover (Wofford) vs The Citadel (01/06/18)
3-Pt FG attempts	14		Matt Halvorsen (Western Carolina) at Samford (01/06/18)
	13		Matt Frierson (The Citadel) vs Western Carolina (12/30/17)
	13		Fletcher Magee (Wofford) at UNCG (12/30/17)
	12		Matt Frierson (The Citadel) at Wofford (01/06/18)
	11		Deriece Parks (Western Carolina) at Samford (01/06/18)
3-Pt percentage	.750	(6-8)	Fletcher Magee (Wofford) vs VMI (01/04/18)
	.714	(5-7)	Quayson Williams (The Citadel) at Furman (01/04/18)
	.714	(5-7)	Triston Chambers (Samford) vs Western Carolina (01/06/18)
	.625	(5-8)	Jordan Lyons (Furman) at VMI (12/30/17)
	.625	(5-8)	Nathan Hoover (Wofford) vs The Citadel (01/06/18)
Free throws made	10		Trevor Stumpe (Wofford) vs The Citadel (01/06/18)
	8		Desmond Ringer (Mercer) at Furman (01/06/18)
	7		Alex Reed (The Citadel) vs Western Carolina (12/30/17)
	7		Hayden Brown (The Citadel) vs Western Carolina (12/30/17)
	7		Justin Coleman (Samford) vs Western Carolina (01/06/18)
Free throw attempts	12		Trevor Stumpe (Wofford) vs The Citadel (01/06/18)
	11		Joshua Phillips (Chattanooga) vs ETSU (01/06/18)
	9		Alex Reed (The Citadel) vs Western Carolina (12/30/17)
	9		Hayden Brown (The Citadel) vs Western Carolina (12/30/17)
	9		Nat Dixon (Chattanooga) vs ETSU (01/06/18)
Free throw percentage	1.000	(8-8)	Desmond Ringer (Mercer) at Furman (01/06/18)

	.833	(10-12)	Trevor Stumpe (Wofford) vs The Citadel (01/06/18)
Rebounds	13		Cameron Jackson (Wofford) vs The Citadel (01/06/18)
	12		Desmond Ringer (Mercer) vs ETSU (12/31/17)
	11		Marc Gosselin (Western Carolina) at The Citadel (12/30/17)
	11		Matt Rafferty (Furman) vs The Citadel (01/04/18)
Assists	11		Peter Jurkin (ETSU) at Chattanooga (01/06/18)
	9		Josh Sharkey (Samford) vs ETSU (01/04/18)
	9		Jermaine Long (ETSU) at Samford (01/04/18)
	9		Justin Coleman (Samford) vs Western Carolina (01/06/18)
	7		Makale Foreman (Chattanooga) at Samford (12/30/17)
	7		Storm Murphy (Wofford) at UNCG (12/30/17)
	7		Demetrius Troy (UNCG) vs Wofford (12/30/17)
	7		Matt Rafferty (Furman) vs The Citadel (01/04/18)
	7		Deriece Parks (Western Carolina) at Samford (01/06/18)
Steals	8		Desmond Johnson (Western Carolina) at The Citadel (12/30/17)
	5		Quayson Williams (The Citadel) at Wofford (01/06/18)
	4		Mike Amius (Western Carolina) at Chattanooga (01/04/18)
	3		Ashley Williams (Western Carolina) at The Citadel (12/30/17)
	3		Justin Coleman (Samford) vs Chattanooga (12/30/17)
	3		Clay Mounce (Furman) at VMI (12/30/17)
	3		John Davis (Furman) vs The Citadel (01/04/18)
	3		Desonta Bradford (ETSU) at Samford (01/04/18)
	3		Nathan Hoover (Wofford) vs VMI (01/04/18)
	3		Trevor Stumpe (Wofford) vs VMI (01/04/18)
	3		Matt Rafferty (Furman) vs Mercer (01/06/18)
	3		Jalan McCloud (ETSU) at Chattanooga (01/06/18)
	3		Alex Reed (The Citadel) at Wofford (01/06/18)
Blocked shots	6		Zane Najdawi (The Citadel) vs Western Carolina (12/30/17)
	3		Eric Adams (Samford) vs Chattanooga (12/30/17)
	3		James Dickey (UNCG) vs Wofford (12/30/17)
	3		Cameron Jackson (Wofford) at UNCG (12/30/17)
	3		Matt Rafferty (Furman) at VMI (12/30/17)
	3		Peter Jurkin (ETSU) at Chattanooga (01/06/18)
Turnovers	8		Frankie Johnson (The Citadel) vs Western Carolina (12/30/17)
	6		D. Denzel-Dyson (Samford) vs Chattanooga (12/30/17)
	6		Makinde London (Chattanooga) at Samford (12/30/17)
	6		Quayson Williams (The Citadel) at Furman (01/04/18)
	5		Jordan Strawberry (Mercer) vs ETSU (12/31/17)
	5		Devin Sibley (Furman) vs The Citadel (01/04/18)
	5		Desonta Bradford (ETSU) at Samford (01/04/18)
	5		Ria'n Holland (Mercer) at Furman (01/06/18)
	5		Makinde London (Chattanooga) vs ETSU (01/06/18)
	5		Keith Smith (VMI) vs UNCG (01/06/18)