
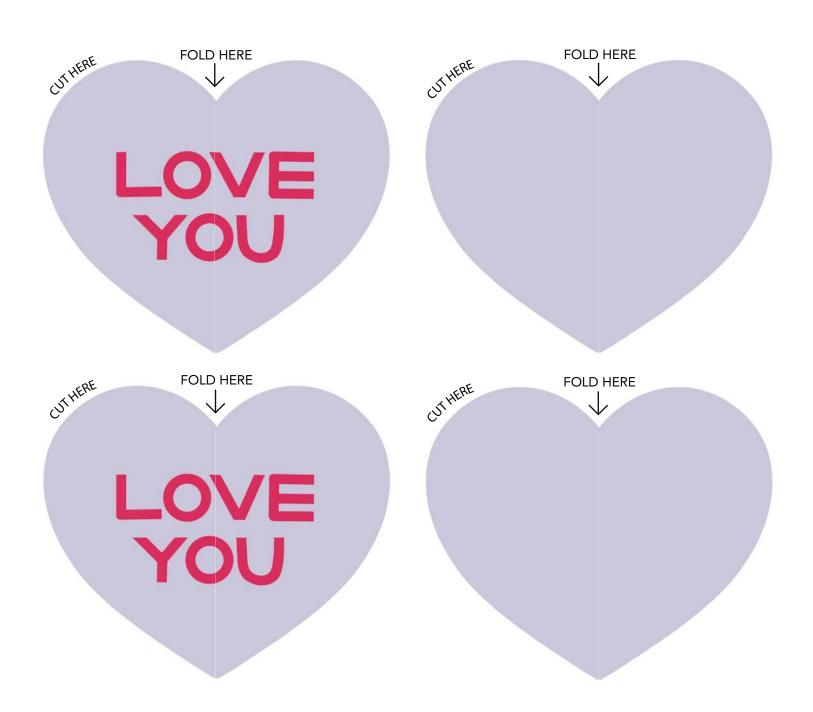
Print out the hearts below and fold each one in half. Tape the four folded hearts together to create a 3D version. Hang or toss them around the room individually, or connect them to a string to hang as a garland.



Print out the hearts below and fold each one in half. Tape the four folded hearts together to create a 3D version. Hang or toss them around the room individually, or connect them to a string to hang as a garland.



Print out the hearts below and fold each one in half. Tape the four folded hearts together to create a 3D version. Hang or toss them around the room individually, or connect them to a string to hang as a garland.



Print out the hearts below and fold each one in half. Tape the four folded hearts together to create a 3D version. Hang or toss them around the room individually, or connect them to a string to hang as a garland.

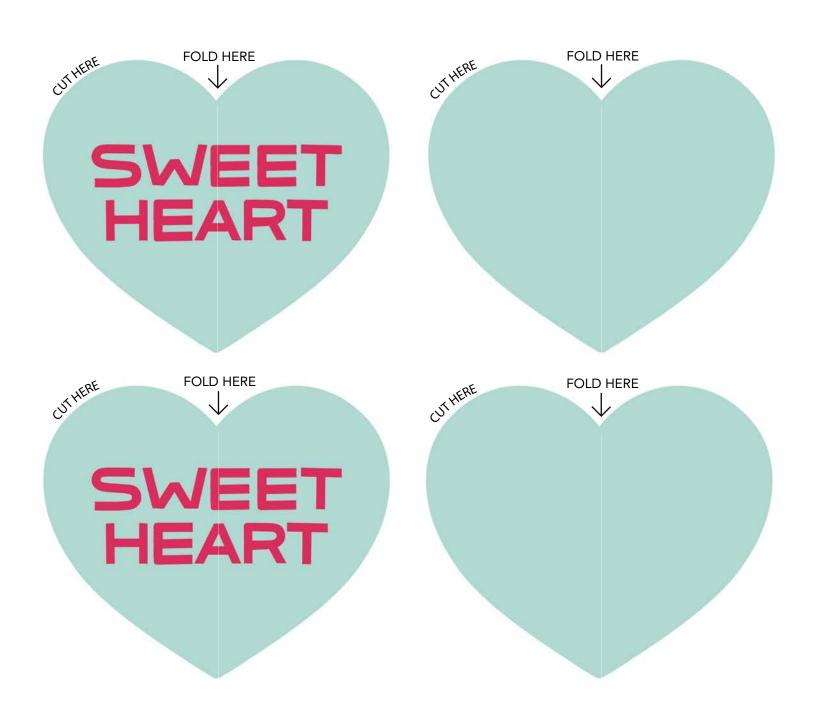


PHOTO INSTRUCTIONS

Print out the hearts below and fold each one in half. Tape the four folded hearts together to create a 3D version. Hang or toss them around the room individually, or connect them to a string to hang as a garland.





