


PIZZA S FRACTIONS



Step 1: Print and cut out the pizza pictures.







Only Cheese




Pepperoni and Mushrooms




Pepperoni




Mushrooms




Olives and Green Peppers



Pepperoni and Olives



Mushrooms and Green Peppers



Pepperoni, Mushrooms, Olives and Green Peppers







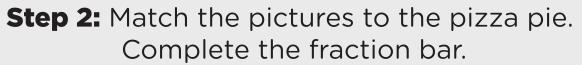
PIZZA FRACTIONS








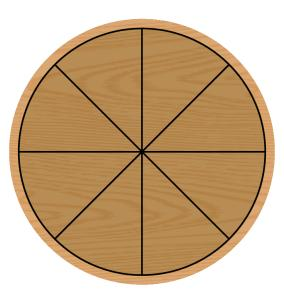




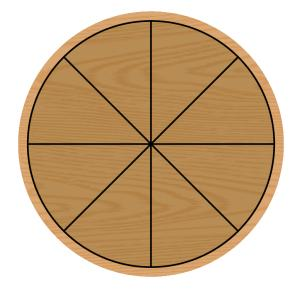




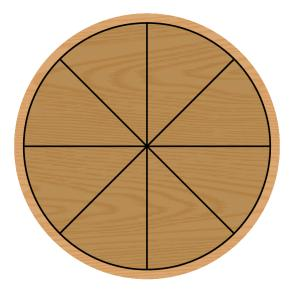
1. There is cheese and pepperoni on — of my pizza.



2. There is cheese and mushrooms on __ of my pizza.



3. There is only cheese on — of my pizza.



4. There is cheese, mushrooms, and pepperoni on — of my pizza.







PIZZA FRACTIONS



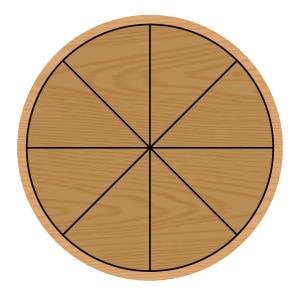




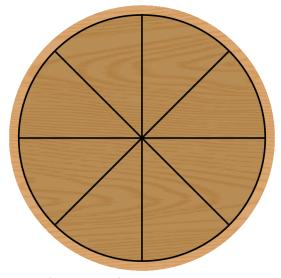


Step 2: Match the pictures to the pizza pie. Complete the fraction bar.

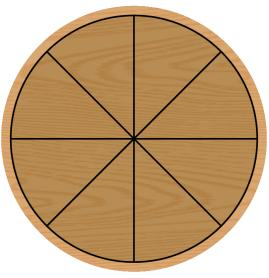




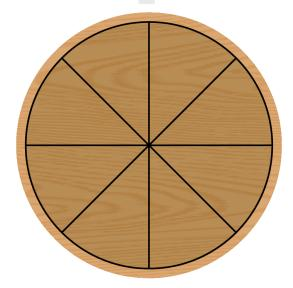
5. There is cheese, olives, and green peppers on — of my pizza.



7. There is cheese, pepperoni, and olives on — of my pizza.



6. There is cheese, pepperoni, mushrooms, olives, and green peppers on __ of my pizza.



8. There is cheese, mushrooms, and green peppers on — of my pizza.

