



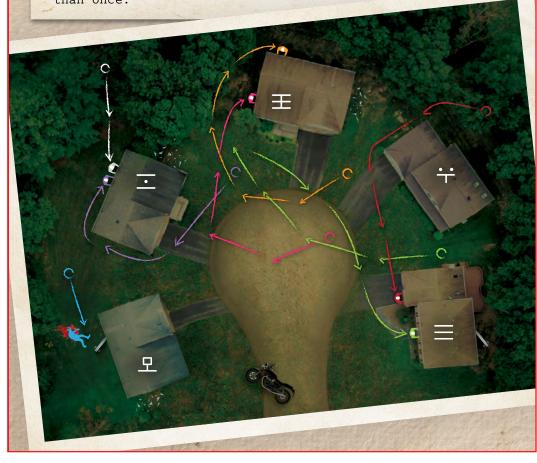
### MISSING PERSON

One of our people went missing in the woods near The Collective. We found his motorcycle but lost the trail after that.




#### Can you help us find the cabin he is hiding in?


- The colored circles are where we picked up that walker's tracks. The lines show their movement.
- -Walkers followed him as long as they could see him. One of them was killed.
- Every cabin has a front door, back door and one window.
- If he entered a cabin using a door, he closed it.
- If he exited, he left it open.
- If he went in or out of a window, broken glass would be shown. He never passed through the same window or door more than once.













## ALL IN GOOD ORDER



How to fix this mysterious key? Solve the puzzles. Find the pieces.


You must solve these puzzles first.


Each of these puzzles gives you a piece of the key:

WHISPERERS	MISSING	CODED	ENCRYPTED
(P7)	PERSON (P8)	MESSAGE (P9)	(P10)
		Land on I	احجبس

Complete all steps in order before loading the teeth into the key.

- 1. The key has no symbols on either end.
- 2.  $\square$  &  $\square$  are neighbors with  $\square$ .
- 3. P10 & •• are neighbors.
- 4.  $\pm$  touches P7.
- 5. There are two teeth between  $\mathbf{P}$  & P9.
- 6. P8 cannot touch the smallest piece.
- 7. The longest tooth is the first.
- 8. Everything left of  $\perp$  is discarded.



















				6	
ABOUT THE MAIN DOOR	276	PN	94	NO	BN7
	turn	line	pull	right	circle
	L	нЗ	22	J	CC
THE BIG, RED DIAL IS TRICKY.	or	each	next	up	first
	RF	44!	Р3	93G	GQ
	down	lift	except	number	left
FIND THE SERIAL NUMBER THAT HOLDS THE KEY.	7	VJ	LZ	D	Н4
	before	one	after	fold	then
	8K	6	3C	R1	739
	if	and	letter	third	to
					100



#### SUBMERSION SEQUENCE

Clean water is necessary for the survival of our people. Help test the purity of these samples from specific dates, so we know they are safe.

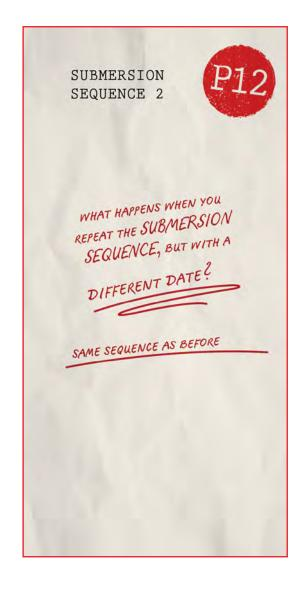


#### Scientific Method:

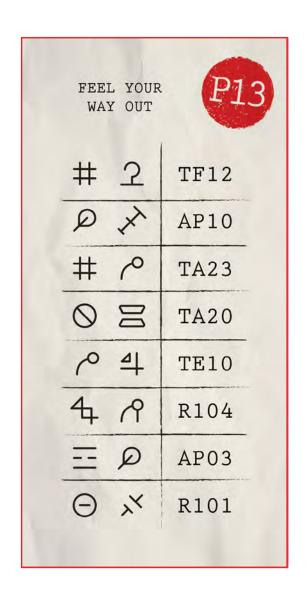
- YOU NEED TO FIND THE STARTING LEVEL 1. Fill graduated cylinder with water.
- 2. Submerge the Yellow Rod into the water a number of units as specified in the Submersion Sequence. Make sure the rod units are completely below the water's surface level.
- 3. Cross check the water surface level against the color bar.
- 4. Repeat steps 2 and 3 for each digit in the sequence.

Submersion Sequence: 4 2 5 1 7











WE ARE LEAVING THIS LIFELINE IN CASE SOME POOR SOULS FELL INTO THE COLLECTIVE'S TRAP AND NEEDED A WAY OUT. WE TOOK THEIR RIDICULOUS TESTS AND LIVED IN THEIR MANIPULATIVE, EXPLOITATIVE AND DELUSIONAL COMMUNITY. THEN, WE FOUND THERE WAS A DIFFERENT WAY. A BETTER COMMUNITY. HERE IS A MAP TO THE UNDERGROUND TUNNELS AND INSTRUCTIONS FOR FINDING THE KEY TO GET OUT. YOU BETTER HURRY. THIS PLACE IS GOING TO FEEL THE FULL FORCE OF OUR POWER, IF IT HASN'T HAPPENED ALREADY. GOOD LUCK TO YOU. IF YOU SURVIVE, FIND GEORGIE.

#### STEP ONE - FIND THE ANSWERS

P12 \_\_\_\_

P13 \_\_\_\_

P14 \_\_\_\_

P15 \_\_\_\_

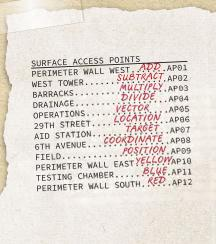
P16 \_\_\_\_

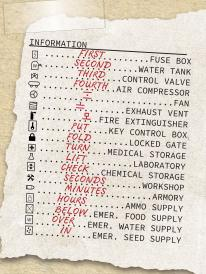
CHECK THE TUNNEL MAP

THIS PATH LEADS TO YOUR ESCAPE BUT THE WAY OUT IS LOCKED

YOU STILL NEED THE KEY

STEP TWO - WHAT DOES THE TUNNEL MAP SHOW?






STEP THREE - DECIPHER MY MESSAGE TO FIND YOUR INSTRUCTIONS

"LIFT MAIN DOOR, \_

AND TRY AGAIN."



# IMPORTANT TO WHOEVER FINDS THIS: MY TIME IS UP AND THEY RE ON THEIR WAY. MAYBE MY NOTES WILL GET YOU FURTHER THAN I DID. THERE ARE TWO LOCKS: THE BIG, RED ONE ON THE STEEL DOOR AND A SMALLER ONE ON AN OLD, SCRATCHED BOX. I LEFT YOU SOME NOTES. These don't need to be solved in any order. Switch puzzles if you get stuck. Divide and conquer to survive! MAIN DOOR It's a strong lock. Brute force won't work. You need three numbers from these puzzles for the combination: HARVEST (P1) HERD CONTROL (P2) \_ CIRCUIT BOARD (P3) OLD BOX Look around the room for a small box with a bike lock. You'll need to figure out the three letters from these puzzles: SUBMERSION SEQUENCE (P4) WHAT? WIND FOR WATER (P5) ('M FINDING SYMBOLS, NOT LETTERS. WHERE ARE THE LETTERS? SCAVENGER'S HUNT (P6)

