

We are more digitally connected at home than ever before. Many of us not only have smartphones and smart devices but smart homes as well. Gadgets such as 'personal assistant' devices and smart speakers and cameras are increasingly popular. Our kids may have newer phones than we do and may be more likely to know the ins and outs of their devices better as well! All this connectivity has its benefits, but we MUST also be aware of the risks.

Today's Connected Home — The Facts and the Risks:


Top Threats to the Home A cyber attacker can target anyone's

home - no one is invulnerable. Most homes have WiFi, and an increasing number of families own multiple smart devices. Home network security is an issue you can't afford to ignore!

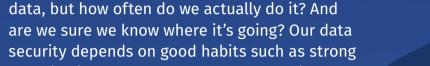
Did You Know? Identity theft during 2020



be at risk of a cyberattack and that your smart devices are secure right out of the box²







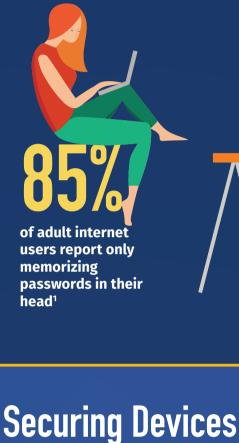
organization of our passwords and consistent backups.

Most of us know that we need to back up our





Did You Know?





challenges striking an appropriate balance between security and accessibility.

Did You Know?

Because tweens and teens often spend so much time on their digital devices, parents often face



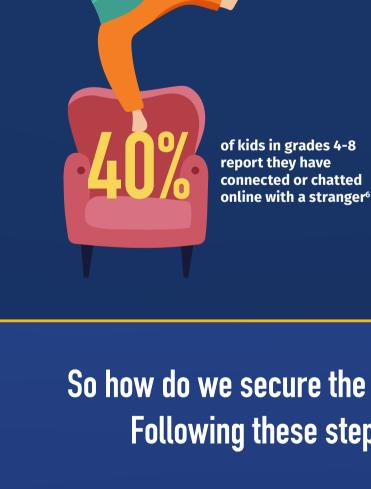
Balancing Your Children's Privacy

of all teens use at least one messaging app regularly3



When they log onto their devices, our children and teens face numerous risks, including cyberbullying

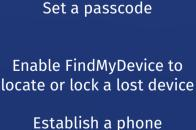
and potential exposure to online predators.





Did You Know?

Tips for Securing Tips for Securing Tips for Securing Android Devices Kindles/eReaders: iOS Devices:



Create backups – leverage Google and your Network

number/email that can be

used to validate your

information, known as a

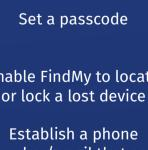
trusted device

Service Provider

Enable the lock screen by setting a passcode Enable FindMy to locate or lock a lost device Update your personal

> address in case the device is lost

Enable FindMy to locate number/email that can information to include your name and email be used to validate your



Create backups – leverage iCloud or iTunes

iCloud information,

known as a trusted

device

Another crucial step is to secure your home WiFi network. Make sure you change

Securing Your WiFi Network the network's NAME first – don't leave it as 'Admin' or use your last name. Also,

but outsiders won't easily guess.



Stay alert to keep your connected family and home secure - for peace of mind today, tomorrow, and in the years ahead.

• OUCH! Newsletter: Got Backups? • Cybersecurity & Infrastruture Security Agency: Security Tip (ST15-002) Home Network Security

Additional Resources:

Citations:

• OUCH! Newsletter: Securing Mobile Devices

1. Smith, A. (2017) Jan. 26 "2. Password management and mobile security." Pew Research Center. 2. (2020, Nov. 3) "Security Tip (ST15-002) Home Network Security: What is home network security and why should I care?" Cybersecurity & Infrastructure Security

Agency.

4. Yev (2020, June 18) "Daily Backups Hit an All Time High." Backblaze. 5. Piper Sandler & Co. (2021) "Taking Stock With Teens – Fall 2020 Survey." 6. (March 2019) "Children's Internet Usage Study." Center for Cyber Safety and Education. 7. Anderson, M. (2018, Sept. 27) "A Majority of Teens Have Experienced Some Form of Cyberbullying." Pew Research Center.

3. Butt, A. (2021, January 7) "101 Mobile Marketing Statistics and Trends for 2020." Quoracreative.